Morphettville SA



Race 6: Sportsbet Same Race Multi Handicap - 1200m

25 January 2025 - 3:23PM

Track Rating: Good 4, Weather: Fine, Rail Position: True



Section Field Time	s						Overall 1:10.10 (0:13.73)	L1000 0:56.37 (0:11.23)	L800 0:45.14 (0:11.00)	L600 0:34.15 (0:11.23)	L400 0:22.92 (0:11.22)	L200 0:11.69 (0:11.69)		
Position	#	Horse/Jockey	Barrier	Top Speed [km/h]	Fastest Section	First 400m							Margin	Distance Travelled From Winner [m]
1	3	COOL MAGNUM	11	67.1	0:10.98	0:24.96	1:10.10	0:56.12 [4]	0:45.14 [2]	0:34.15 [1]	0:22.90 [2]	0:11.68 [2]	1:10.10	
		Zoe Lloyd		1000-800	1000-800		(0:13.98)	(0:10.98)	(0:10.99)	(0:11.25)	(0:11.22)	(0:11.68)		
2	5	THREE RINGS	2	66.9	0:11.07	0:25.34	1:10.13	0:55.91 [5]	0:44.79 [5]	0:33.72 [5]	0:22.64 [6]	0:11.52 [5]	0.16L	-1
		Alana Livesey		1000-800	800-600		(0:14.22)	(0:11.12)	(0:11.07)	(0:11.08)	(0:11.12)	(0:11.52)		
3	4	TEXAN WINDSTORM	9	66.4	0:11.05	0:24.95	1:10.26	0:56.54 [1]	0:45.31 [1]	0:34.26 [2]	0:23.08 [1]	0:11.86 [1]	0.99L	-2
		Manoel Nunes		800-600	800-600		(0:13.72)	(0:11.23)	(0:11.05)	(0:11.18)	(0:11.22)	(0:11.86)		
4	12	FINE FUTURE	12	68.1	0:10.99	0:25.84	1:10.31	0:55.71 [9]	0:44.47 [9]	0:33.17 [9]	0:22.16 [9]	0:11.17 [7]	1.32L	-1
		Matthew Chadwick		400-200	400-200		(0:14.60)	(0:11.24)	(0:11.30)	(0:11.01)	(0:10.99)	(0:11.17)		
5	10	KINETIC JEWEL	3	66.7	0:11.08	0:24.97	1:10.40	0:56.51 [2]	0:45.43 [3]	0:34.35 [3]	0:23.13 [3]	0:11.83 [3]	1.9L	+0
		Taylor Johnstone		1000-800	1000-800		(0:13.89)	(0:11.08)	(0:11.08)	(0:11.22)	(0:11.30)	(0:11.83)		
6	2	WILLYBEAFACTOR	1	67.1	0:11.05	0:25.18	1:10.42	0:56.46 [3]	0:45.24 [4]	0:34.19 [4]	0:23.14 [4]	0:11.83 [4]	2.01L	-3
		Caitlin Tootell		800-600	800-600		(0:13.96)	(0:11.22)	(0:11.05)	(0:11.05)	(0:11.31)	(0:11.83)		
7	7	JAZZ AFFAIR	8	67.3	0:10.89	0:25.54	1:10.44	0:55.90 [6]	0:44.90 [6]	0:33.85 [6]	0:22.96 [5]	0:11.66 [6]	2.13L	+0
		Jake Toeroek		800-600	600-400		(0:14.54)	(0:11.00)	(0:11.05)	(0:10.89)	(0:11.30)	(0:11.66)		
8	11	GIVE SOME LIP	4	66.0	0:11.10	0:25.65	1:10.78	0:56.23 [7]	0:45.13 [7]	0:33.86 [8]	0:22.73 [8]	0:11.60 [8]	4.26L	-2
		Rochelle Milnes		600-400	1000-800		(0:14.55)	(0:11.10)	(0:11.27)	(0:11.13)	(0:11.13)	(0:11.60)		
9	6	EUREKA'S VICTORY	13	67.2	0:11.11	0:25.67	1:10.97	0:56.42 [8]	0:45.30 [8]	0:34.10 [7]	0:22.99 [7]	0:11.70 [9]	5.43L	+0
		Caitlin Jones		1000-800	600-400		(0:14.55)	(0:11.12)	(0:11.20)	(0:11.11)	(0:11.28)	(0:11.70)		
10	9	FANMALIA	5	66.7	0:10.94	0:26.10	1:11.13	0:56.18 [10]	0:45.03 [10]	0:33.74 [10]	0:22.80 [10]	0:11.79 [10]	6.42L	-2
		Teagan Voorham		800-600	600-400		(0:14.95)	(0:11.15)	(0:11.28)	(0:10.94)	(0:11.01)	(0:11.79)		

Scratched: The Great Baby (#1), Declared (#8), Sutadamu (#13)

Report Created: Sat 25 January 2025 16:10:23 GMT+11 (Note: Timing is based on positional data)

Position in running at each section and finish

-:--- No data available at this section No data available NA

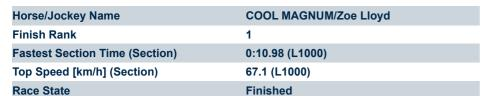
Background shading for fastest section

Saddle cloth number **DNF** Did not finish

DNT Did not track



Page 1/11





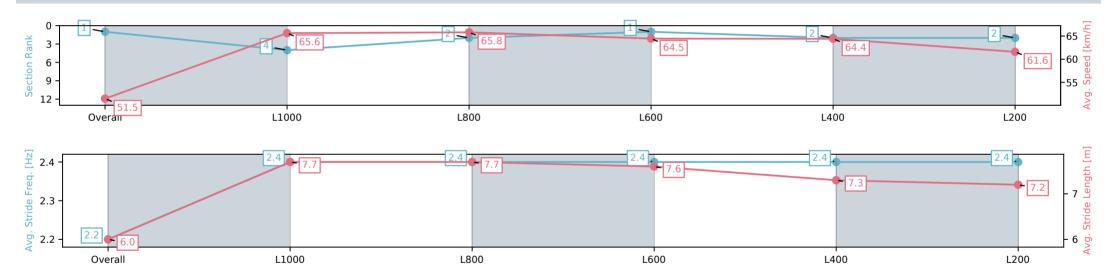
Race 6: Sportsbet Same Race Multi Handicap - 1200m

25 January 2025 - 3:23PM



Track Rating: Good 4, Weather: Fine, Rail Position: True

Section	Overall	L1000	L800	L600	L400	L200
Section Times	1:10.10 [1] (0:13.98)	0:56.12 [4] (0:10.98)	0:45.14 [2] (0:10.99)	0:34.15 [1] (0:11.25)	0:22.90 [2] (0:11.22)	0:11.68 [2] (0:11.68)
Average Speed [km/h]	51.5	65.6	65.8	64.5	64.4	61.6
Top Speed [km/h]	65.3	66.8	67.1	66.0	65.4	63.7
Avg. Dist. to Rail [m]	5.9	2.3	1.6	1.6	2.4	1.7
Avg. Stride Freq. [Hz]	2.2	2.4	2.4	2.4	2.4	2.4
Avg. Stride Length [m]	6.0	7.7	7.7	7.6	7.3	7.2





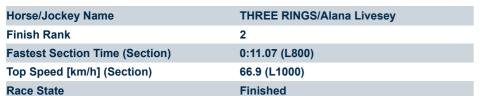
[] Ranking at each section and finish

:--.- No data available at this section

NA No data available



Page 2/11





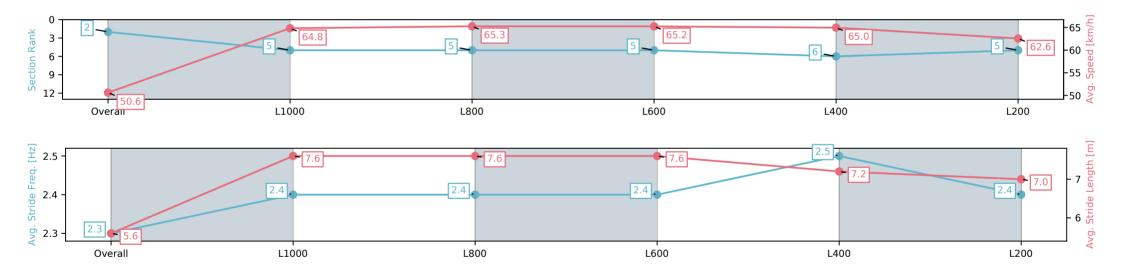
Race 6: Sportsbet Same Race Multi Handicap - 1200m

25 January 2025 - 3:23PM



Track Rating: Good 4, Weather: Fine, Rail Position: True

Section	Overall	L1000	L800	L600	L400	L200
Section Times	1:10.13 [2] (0:14.22)	0:55.91 [5] (0:11.12)	0:44.79 [5] (0:11.07)	0:33.72 [5] (0:11.08)	0:22.64 [6] (0:11.12)	0:11.52 [5] (0:11.52)
Average Speed [km/h]	50.6	64.8	65.3	65.2	65.0	62.6
Top Speed [km/h]	65.2	66.2	66.9	66.4	65.5	64.8
Avg. Dist. to Rail [m]	3.8	2.4	1.5	0.8	3.2	4.6
Avg. Stride Freq. [Hz]	2.3	2.4	2.4	2.4	2.5	2.4
Avg. Stride Length [m]	5.6	7.6	7.6	7.6	7.2	7.0





] Ranking at each section and finish

:--.- No data available at this section



Horse/Jockey Name	TEXAN WINDSTORM/Manoel Nunes
Finish Rank	3
Fastest Section Time (Section)	0:11.05 (L800)
Top Speed [km/h] (Section)	66.4 (L800)
Race State	Finished



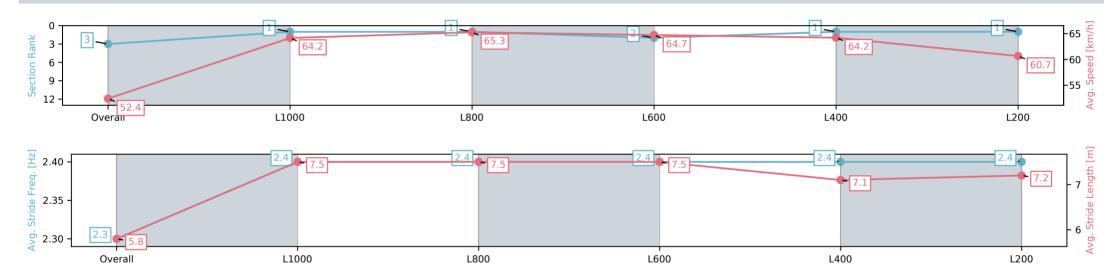
Race 6: Sportsbet Same Race Multi Handicap - 1200m

25 January 2025 - 3:23PM



Track Rating: Good 4, Weather: Fine, Rail Position: True

Section	Overall	L1000	L800	L600	L400	L200
Section Times	1:10.26 [3] (0:13.72)	0:56.54 [1] (0:11.23)	0:45.31 [1] (0:11.05)	0:34.26 [2] (0:11.18)	0:23.08 [1] (0:11.22)	0:11.86 [1] (0:11.86)
Average Speed [km/h]	52.4	64.2	65.3	64.7	64.2	60.7
Top Speed [km/h]	65.8	65.8	66.4	66.4	64.9	63.5
Avg. Dist. to Rail [m]	5.7	1.5	0.8	1.0	0.9	0.9
Avg. Stride Freq. [Hz]	2.3	2.4	2.4	2.4	2.4	2.4
Avg. Stride Length [m]	5.8	7.5	7.5	7.5	7.1	7.2





[] Ranking at each section and finish

:--.- No data available at this section

NA No data available



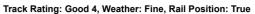
Page 4/11

Horse/Jockey Name	FINE FUTURE/Matthew Chadwick
Finish Rank	4
Fastest Section Time (Section)	0:10.99 (L400)
Top Speed [km/h] (Section)	68.1 (L400)
Pace State	Finished



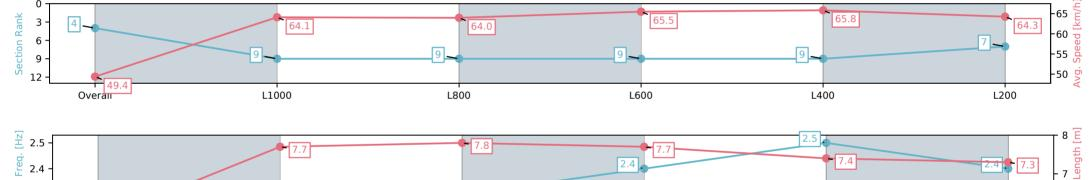
Race 6: Sportsbet Same Race Multi Handicap - 1200m

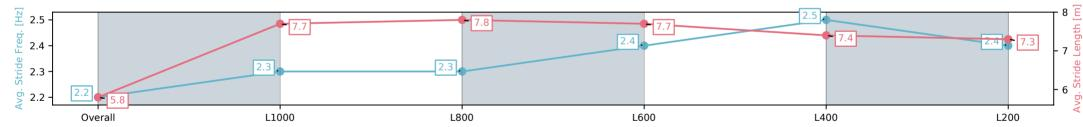
25 January 2025 - 3:23PM





Section	Overall	L1000	L800	L600	L400	L200
Section Times	1:10.31 [4] (0:14.60)	0:55.71 [9] (0:11.24)	0:44.47 [9] (0:11.30)	0:33.17 [9] (0:11.01)	0:22.16 [9] (0:10.99)	0:11.17 [7] (0:11.17)
Average Speed [km/h]	49.4	64.1	64.0	65.5	65.8	64.3
Top Speed [km/h]	63.6	65.2	66.6	66.8	68.0	68.1
Avg. Dist. to Rail [m]	6.6	2.0	1.2	0.6	2.3	4.0
Avg. Stride Freq. [Hz]	2.2	2.3	2.3	2.4	2.5	2.4
Avg. Stride Length [m]	5.8	7.7	7.8	7.7	7.4	7.3



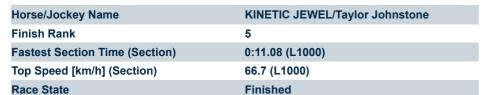




Ranking at each section and finish

:--.- No data available at this section







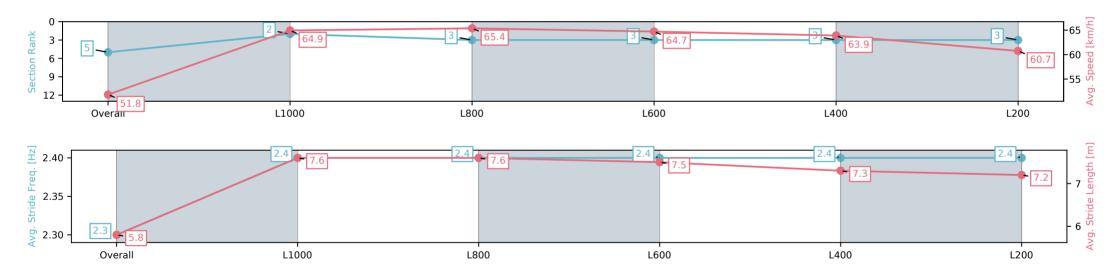
Race 6: Sportsbet Same Race Multi Handicap - 1200m

25 January 2025 - 3:23PM



Track Rating: Good 4, Weather: Fine, Rail Position: True

Section	Overall	L1000	L800	L600	L400	L200
Section Times	1:10.40 [5] (0:13.89)	0:56.51 [2] (0:11.08)	0:45.43 [3] (0:11.08)	0:34.35 [3] (0:11.22)	0:23.13 [3] (0:11.30)	0:11.83 [3] (0:11.83)
Average Speed [km/h]	51.8	64.9	65.4	64.7	63.9	60.7
Top Speed [km/h]	65.8	66.3	66.7	65.9	65.3	63.7
Avg. Dist. to Rail [m]	4.3	2.3	1.4	1.6	2.7	2.6
Avg. Stride Freq. [Hz]	2.3	2.4	2.4	2.4	2.4	2.4
Avg. Stride Length [m]	5.8	7.6	7.6	7.5	7.3	7.2





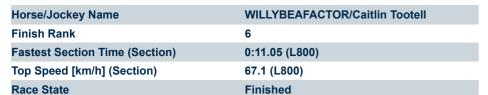
] Ranking at each section and finish

:--.- No data available at this section

NA No data available



Page 6/11





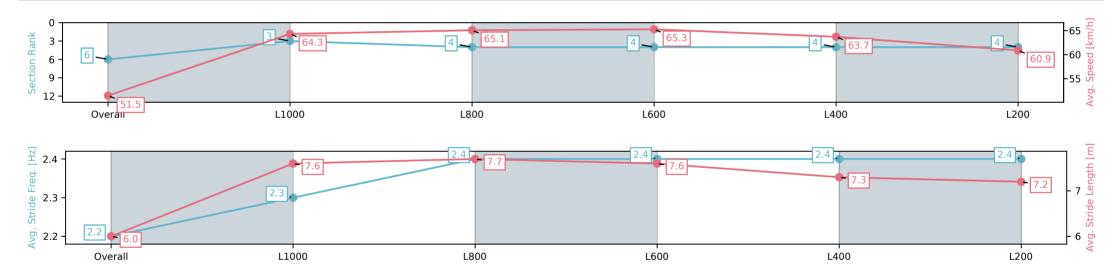
Race 6: Sportsbet Same Race Multi Handicap - 1200m

25 January 2025 - 3:23PM



Track Rating: Good 4, Weather: Fine, Rail Position: True

Section	Overall	L1000	L800	L600	L400	L200
Section Times	1:10.42 [6] (0:13.96)	0:56.46 [3] (0:11.22)	0:45.24 [4] (0:11.05)	0:34.19 [4] (0:11.05)	0:23.14 [4] (0:11.31)	0:11.83 [4] (0:11.83)
Average Speed [km/h]	51.5	64.3	65.1	65.3	63.7	60.9
Top Speed [km/h]	65.2	65.7	66.8	67.1	64.9	64.4
Avg. Dist. to Rail [m]	1.5	0.2	0.3	0.7	1.1	1.7
Avg. Stride Freq. [Hz]	2.2	2.3	2.4	2.4	2.4	2.4
Avg. Stride Length [m]	6.0	7.6	7.7	7.6	7.3	7.2

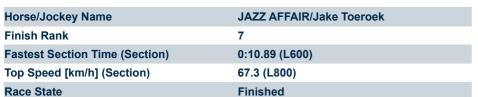




] Ranking at each section and finish

:--.- No data available at this section







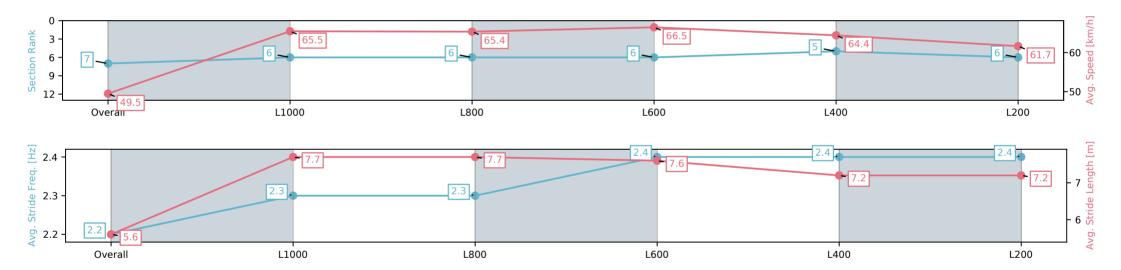
Race 6: Sportsbet Same Race Multi Handicap - 1200m

25 January 2025 - 3:23PM





Section	Overall	L1000	L800	L600	L400	L200
Section Times	1:10.44 [7] (0:14.54)	0:55.90 [6] (0:11.00)	0:44.90 [6] (0:11.05)	0:33.85 [6] (0:10.89)	0:22.96 [5] (0:11.30)	0:11.66 [6] (0:11.66)
Average Speed [km/h]	49.5	65.5	65.4	66.5	64.4	61.7
Top Speed [km/h]	65.9	66.6	66.6	67.3	66.5	64.9
Avg. Dist. to Rail [m]	6.1	2.3	0.9	1.6	6.7	6.6
Avg. Stride Freq. [Hz]	2.2	2.3	2.3	2.4	2.4	2.4
Avg. Stride Length [m]	5.6	7.7	7.7	7.6	7.2	7.2

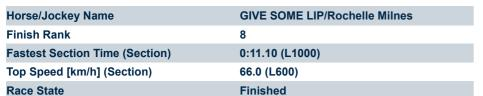




] Ranking at each section and finish

:--.- No data available at this section

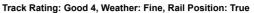






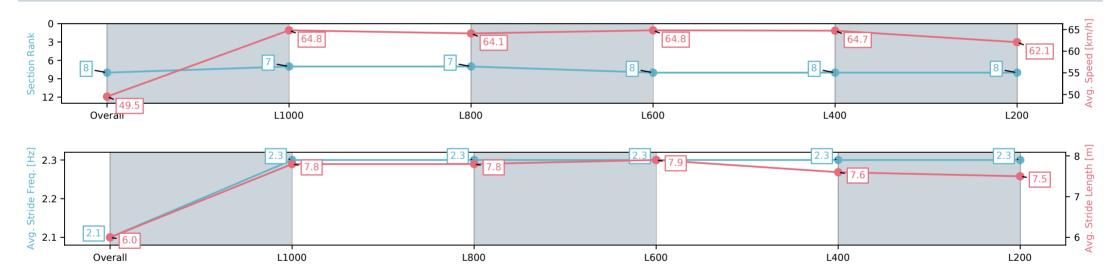
Race 6: Sportsbet Same Race Multi Handicap - 1200m

25 January 2025 - 3:23PM





Section Overall L1000 L800 L600 L400 Section Times 1:10.78 [8] (0:14.55) 0:56.23 [7] (0:11.10) 0:45.13 [7] (0:11.27) 0:33.86 [8] (0:22.73 [8] (0:11.13) Average Speed [km/h] 49.5 64.8 64.1 64.8 64.7 Top Speed [km/h] 64.8 65.7 64.9 65.4 66.0	L200
Average Speed [km/h] 49.5 (0:11.10) (0:11.27) (0:11.13) (0:11.13) 64.8 64.7	
	0:11.60 [8] (0:11.60)
Top Speed [km/h] 64.8 65.7 64.9 65.4 66.0	62.1
	65.6
Avg. Dist. to Rail [m] 4.7 1.5 0.8 0.4 0.9	0.6
Avg. Stride Freq. [Hz] 2.1 2.3 2.3 2.3 2.3	2.3
Avg. Stride Length [m] 6.0 7.8 7.8 7.9 7.6	7.5





Ranking at each section and finish

:--.- No data available at this section



Horse/Jockey Name	EUREKA'S VICTORY/Caitlin Jones
Finish Rank	9
Fastest Section Time (Section)	0:11.11 (L600)
Top Speed [km/h] (Section)	67.2 (L1000)
Race State	Finished



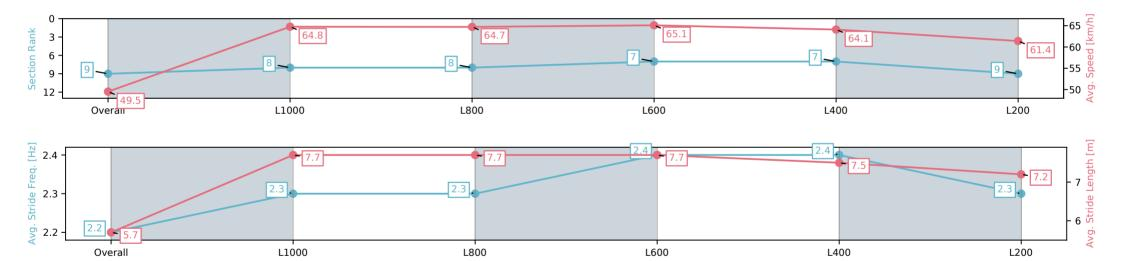
Race 6: Sportsbet Same Race Multi Handicap - 1200m

25 January 2025 - 3:23PM



Track Rating: Good 4, Weather: Fine, Rail Position: True

Section	Overall	L1000	L800	L600	L400	L200
Section Times	1:10.97 [9] (0:14.55)	0:56.42 [8] (0:11.12)	0:45.30 [8] (0:11.20)	0:34.10 [7] (0:11.11)	0:22.99 [7] (0:11.28)	0:11.70 [9] (0:11.70)
Average Speed [km/h]	49.5	64.8	64.7	65.1	64.1	61.4
Top Speed [km/h]	65.6	65.7	67.2	66.3	65.6	63.4
Avg. Dist. to Rail [m]	7.9	2.9	1.9	1.1	3.2	5.1
Avg. Stride Freq. [Hz]	2.2	2.3	2.3	2.4	2.4	2.3
Avg. Stride Length [m]	5.7	7.7	7.7	7.7	7.5	7.2





Ranking at each section and finish

:--.- No data available at this section



Horse/Jockey Name	FANMALIA/Teagan Voorham			
Finish Rank	10			
Fastest Section Time (Section)	0:10.94 (L600)			
Top Speed [km/h] (Section)	66.7 (L800)			
Pace State	Finished			



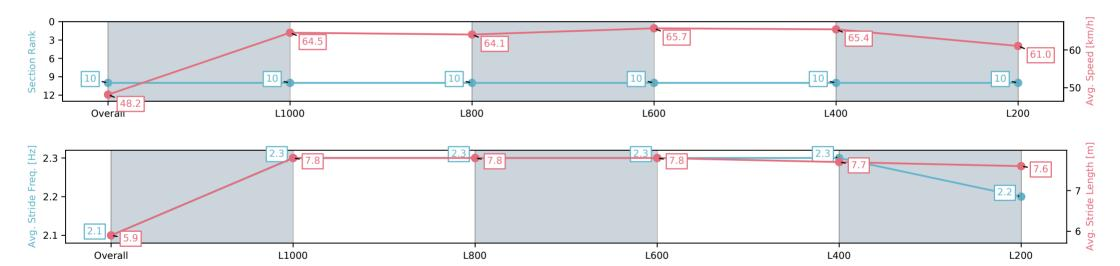
Race 6: Sportsbet Same Race Multi Handicap - 1200m

25 January 2025 - 3:23PM



Track Rating: Good 4, Weather: Fine, Rail Position: True

Section	Overall	L1000	L800	L600	L400	L200
Section Times	1:11.13 [10] (0:14.95)	0:56.18 [10] (0:11.15)	0:45.03 [10] (0:11.28)	0:33.74 [10] (0:10.94)	0:22.80 [10] (0:11.01)	0:11.79 [10] (0:11.79)
Average Speed [km/h]	48.2	64.5	64.1	65.7	65.4	61.0
Top Speed [km/h]	64.5	65.4	66.1	66.7	66.4	65.1
Avg. Dist. to Rail [m]	5.5	2.8	1.2	0.3	0.6	0.9
Avg. Stride Freq. [Hz]	2.1	2.3	2.3	2.3	2.3	2.2
Avg. Stride Length [m]	5.9	7.8	7.8	7.8	7.7	7.6





[] Ranking at each section and finish

:--.- No data available at this section

