Morphettville SA



Race 8: Adelaide Galvanising Industries Christmas Handicap - 1200m

28 December 2024 - 4:43PM

Track Rating: Good 4, Weather: Overcast, Rail Position: +11m Entire; Sectional 615m



Section Field Time	es						Overall 1:09.60 (0:13.10)	L1000 0:56.50 (0:10.57)	L800 0:45.92 (0:10.85)	L600 0:35.07 (0:11.08)	L400 0:23.99 (0:11.57)	L200 0:12.41 (0:12.41)		
Position	#	Horse/Jockey	Barrier	Top Speed [km/h]	Fastest Section	First 400m							Margin	Distance Travelled From Winner [m]
1	4	DUBAI POET	1	69.8	0:10.64	0:24.05	1:09.60	0:56.19 [4]	0:45.55 [4]	0:34.53 [5]	0:23.53 [5]	0:12.23 [2]	1:09.60	
		Todd Pannell		1200-1000	1000-800		(0:13.41)	(0:10.64)	(0:11.02)	(0:11.00)	(0:11.30)	(0:12.23)		
2	5	GRINZINGER PRINCE	13	68.0	0:10.82	0:24.79	1:09.69	0:55.72 [9]	0:44.90 [9]	0:33.97 [9]	0:23.10 [8]	0:12.04 [6]	0.53L	+5
		Emily Finnegan		800-600	1000-800		(0:13.97)	(0:10.82)	(0:10.93)	(0:10.87)	(0:11.06)	(0:12.04)		
3	10	STRUCK BY	2	69.8	0:10.61	0:24.12	1:09.75	0:56.24 [5]	0:45.63 [5]	0:34.70 [4]	0:23.70 [4]	0:12.36 [3]	0.89L	+0
		Taylor Johnstone		1200-1000	1000-800		(0:13.51)	(0:10.61)	(0:10.93)	(0:11.00)	(0:11.34)	(0:12.36)		
4	16	TIFFANY VALENTINE	14	69.1	0:10.85	0:25.32	1:09.84	0:55.52 [13]	0:44.52 [14]	0:33.54 [14]	0:22.58 [13]	0:11.73 [12]	1.46L	+8
		Alana Kelly		600-400	400-200		(0:14.32)	(0:11.00)	(0:10.98)	(0:10.96)	(0:10.85)	(0:11.73)		
5	11	PRAIRIE FLOWER	7	67.9	0:10.82	0:25.06	1:09.86	0:55.64 [12]	0:44.80 [11]	0:33.92 [10]	0:23.10 [10]	0:12.09 [8]	1.61L	+1
		Kayla Crowther		1000-800	600-400		(0:14.22)	(0:10.84)	(0:10.88)	(0:10.82)	(0:11.01)	(0:12.09)		
6	7	JACKS ON ICE	4	70.4	0:10.57	0:23.67	1:09.88	0:56.79 [1]	0:46.21 [1]	0:35.35 [1]	0:24.28 [1]	0:12.69 [1]	1.73L	-2
		Manoel Nunes		1200-1000	1000-800		(0:13.09)	(0:10.57)	(0:10.86)	(0:11.07)	(0:11.59)	(0:12.69)		
7	2	RUBAMOS	5	68.2	0:10.68	0:24.41	1:09.97	0:56.24 [7]	0:45.56 [6]	0:34.62 [6]	0:23.57 [7]	0:12.09 [10]	2.31L	-2
		Jason Holder		1200-1000	1000-800		(0:13.73)	(0:10.68)	(0:10.94)	(0:11.05)	(0:11.48)	(0:12.09)		
8	3	CELSIUS STAR	11	67.5	0:10.89	0:24.66	1:10.00	0:56.23 [8]	0:45.34 [8]	0:34.31 [8]	0:23.27 [9]	0:12.19 [9]	2.46L	+4
		Dom Tourneur		1200-1000	1000-800		(0:13.77)	(0:10.89)	(0:11.03)	(0:11.04)	(0:11.08)	(0:12.19)		
9	13	WIGGUM	10	68.9	0:10.82	0:25.27	1:10.11	0:55.66 [14]	0:44.84 [13]	0:33.85 [13]	0:22.99 [11]	0:12.02 [11]	3.19L	+4
		Teagan Voorham		800-600	1000-800		(0:14.45)	(0:10.82)	(0:10.99)	(0:10.86)	(0:10.97)	(0:12.02)		
10	8	PICARGO	6	67.8	0:10.79	0:24.42	1:10.20	0:56.57 [6]	0:45.78 [7]	0:34.79 [7]	0:23.81 [6]	0:12.50 [7]	3.71L	-1
		Alana Livesey		1200-1000	1000-800		(0:13.63)	(0:10.79)	(0:10.99)	(0:10.98)	(0:11.31)	(0:12.50)		

Scratched: Bossy Nic (#9), Sixteen Reasons (#12)

Report Created: Sat 28 December 2024 17:46:39 GMT+11 (Note: Timing is based on positional data)

[] Position in running at each section and finish

-:--.- No data available at this section NA No data available

Background shading for fastest section

Saddle cloth number

DNF Did not finishDNT Did not track



Morphettville SA



Race 8: Adelaide Galvanising Industries Christmas Handicap - 1200m

28 December 2024 - 4:43PM

Track Rating: Good 4, Weather: Overcast, Rail Position: +11m Entire; Sectional 615m



Section Field Time	es						Overall 1:09.60 (0:13.10)	L1000 0:56.50 (0:10.57)	L800 0:45.92 (0:10.85)	L600 0:35.07 (0:11.08)	L400 0:23.99 (0:11.57)	L200 0:12.41 (0:12.41)		
Position	#	Horse/Jockey	Barrier	Top Speed [km/h]	Fastest Section	First 400m							Margin	Distance Travelled From Winner [m]
11	14	EPISODIC	9	67.2	0:10.87	0:25.02	1:10.28	0:56.13 [11]	0:45.26 [10]	0:34.20 [11]	0:23.14 [12]	0:12.02 [13]	4.25L	+5
		Ben Price		800-600	1000-800		(0:14.15)	(0:10.87)	(0:11.06)	(0:11.06)	(0:11.12)	(0:12.02)		
12	1	PRESS DOWN	8	69.9	0:10.59	0:23.85	1:10.37	0:57.11 [2]	0:46.52 [2]	0:35.59 [2]	0:24.48 [2]	0:12.79 [5]	4.81L	+1
		Neil Farley		1200-1000	1000-800		(0:13.26)	(0:10.59)	(0:10.93)	(0:11.11)	(0:11.69)	(0:12.79)		
13	15	ZEBELLA	12	70.6	0:10.55	0:23.90	1:10.58	0:57.23 [3]	0:46.68 [3]	0:35.76 [3]	0:24.60 [3]	0:13.05 [4]	6.11L	+3
		Jessica Tzaferis		1200-1000	1000-800		(0:13.35)	(0:10.55)	(0:10.92)	(0:11.16)	(0:11.55)	(0:13.05)		
14	6	SILENT SURRENTE	3	66.6	0:11.04	0:25.17	1:10.95	0:56.82 [10]	0:45.78 [12]	0:34.74 [12]	0:23.49 [14]	0:12.04 [14]	8.4L	+0
		Rochelle Milnes		1000-800	1000-800		(0:14.13)	(0:11.04)	(0:11.04)	(0:11.25)	(0:11.45)	(0:12.04)		

Scratched: Bossy Nic (#9), Sixteen Reasons (#12)

Report Created: Sat 28 December 2024 17:46:39 GMT+11 (Note: Timing is based on positional data)

[] Position in running at each section and finish ----- No data available at this section

-:--- No data available at NA No data available

No data available
Background shading for fastest section

Saddle cloth number

DNF Did not finish

DNT Did not track



Page 2/16

Horse/Jockey Name DUBAI POET/Todd Pannell Finish Rank 1



Top Speed [km/h] (Section) 69.8 (Overall)

Race State Finished

Fastest Section Time (Section)



Morphettville SA - Professional

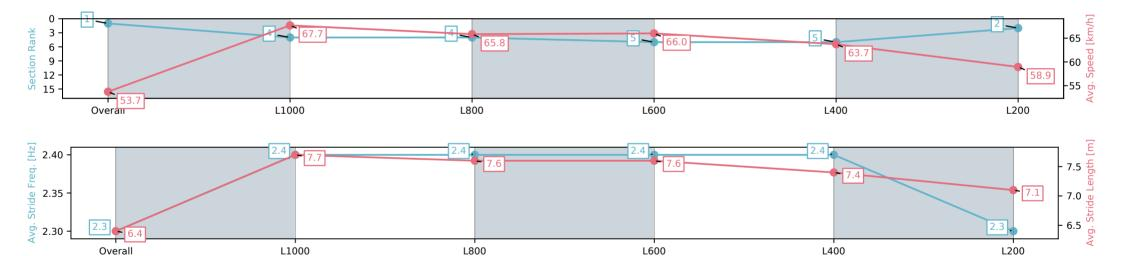
Race 8: Adelaide Galvanising Industries Christmas Handicap - 1200m



28 December 2024 - 4:43PM

Track Rating: Good 4, Weather: Overcast, Rail Position: +11m Entire; Sectional 615m

Section	Overall	L1000	L800	L600	L400	L200
Section Times	1:09.60 [1] (0:13.41)	0:56.19 [4] (0:10.64)	0:45.55 [4] (0:11.02)	0:34.53 [5] (0:11.00)	0:23.53 [5] (0:11.30)	0:12.23 [2] (0:12.23)
Average Speed [km/h]	53.7	67.7	65.8	66.0	63.7	58.9
Top Speed [km/h]	69.8	69.3	67.6	67.2	65.1	62.0
Avg. Dist. to Rail [m]	1.1	1.1	2.0	1.6	1.7	3.2
Avg. Stride Freq. [Hz]	2.3	2.4	2.4	2.4	2.4	2.3
Avg. Stride Length [m]	6.4	7.7	7.6	7.6	7.4	7.1





[] Ranking at each section and finish

:--.- No data available at this section



Horse/Jockey Name GRINZINGER PRINCE/Emily Finnegan

Finish Rank 2

Fastest Section Time (Section) 0:10.82 (L1000)

Top Speed [km/h] (Section) 68.0 (L800)

Race State Finished



Morphettville SA - Professional

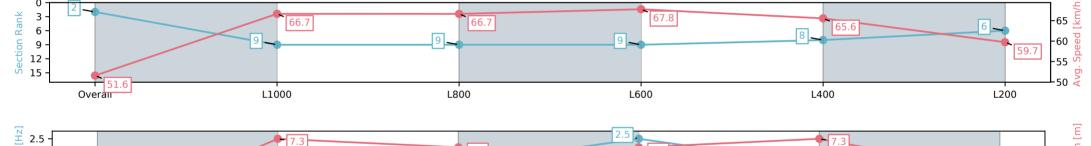
Race 8: Adelaide Galvanising Industries Christmas Handicap - 1200m

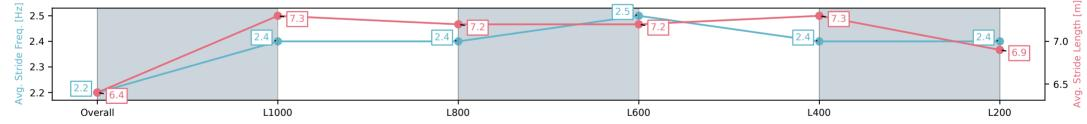


28 December 2024 - 4:43PM

Track Rating: Good 4, Weather: Overcast, Rail Position: +11m Entire; Sectional 615m

Section	Overall	L1000	L800	L600	L400	L200
Section Times	1:09.69 [2] (0:13.97)	0:55.72 [9] (0:10.82)	0:44.90 [9] (0:10.93)	0:33.97 [9] (0:10.87)	0:23.10 [8] (0:11.06)	0:12.04 [6] (0:12.04)
Average Speed [km/h]	51.6	66.7	66.7	67.8	65.6	59.7
Top Speed [km/h]	66.3	68.0	67.2	68.0	66.8	62.8
Avg. Dist. to Rail [m]	9.5	3.5	3.3	4.4	6.5	7.8
Avg. Stride Freq. [Hz]	2.2	2.4	2.4	2.5	2.4	2.4
Avg. Stride Length [m]	6.4	7.3	7.2	7.2	7.3	6.9







[] Ranking at each section and finish

:--.- No data available at this section



Horse/Jockey Name STRUCK BY/Taylor Johnstone

Finish Rank 3

Fastest Section Time (Section) 0:10.61 (L1000)

Top Speed [km/h] (Section) 69.8 (Overall)

Race State Finished



Morphettville SA - Professional

Race 8: Adelaide Galvanising Industries Christmas Handicap - 1200m

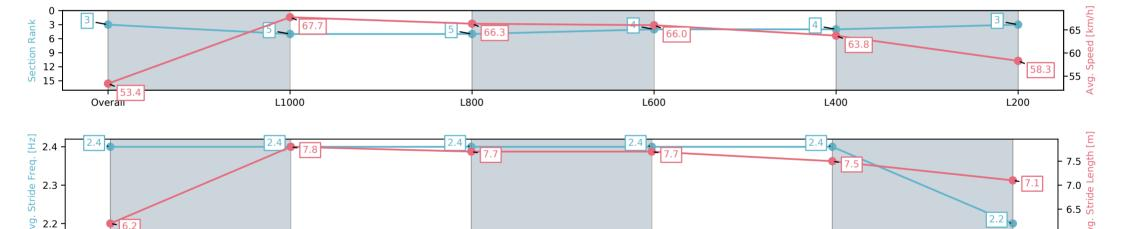


28 December 2024 - 4:43PM

Track Rating: Good 4, Weather: Overcast, Rail Position: +11m Entire; Sectional 615m

L400

Section	Overall	L1000	L800	L600	L400	L200
Section Times	1:09.75 [3] (0:13.51)	0:56.24 [5] (0:10.61)	0:45.63 [5] (0:10.93)	0:34.70 [4] (0:11.00)	0:23.70 [4] (0:11.34)	0:12.36 [3] (0:12.36)
Average Speed [km/h]	53.4	67.7	66.3	66.0	63.8	58.3
Top Speed [km/h]	69.3	69.8	67.2	66.9	65.4	61.5
Avg. Dist. to Rail [m]	2.1	1.7	1.5	1.9	4.7	5.5
Avg. Stride Freq. [Hz]	2.4	2.4	2.4	2.4	2.4	2.2
Avg. Stride Length [m]	6.2	7.8	7.7	7.7	7.5	7.1



L600

L800



L1000

] Ranking at each section and finish

:--.- No data available at this section

Overall

NA No data available



L200

Horse/Jockey Name **TIFFANY VALENTINE/Alana Kelly**

Finish Rank 4

0:10.85 (L400) **Fastest Section Time (Section)**

Top Speed [km/h] (Section) 69.1 (L600)

Finished Race State



Morphettville SA - Professional


Race 8: Adelaide Galvanising Industries Christmas Handicap - 1200m

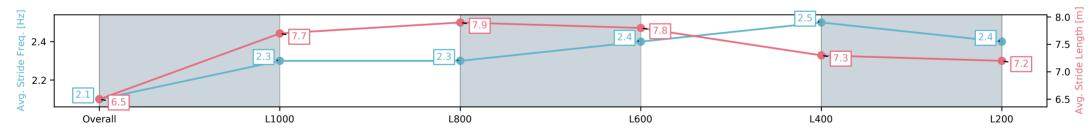


28 December 2024 - 4:43PM

Track Rating: Good 4, Weather: Overcast, Rail Position: +11m Entire; Sectional 615m

Section	Overall	L1000	L800	L600	L400	L200
Section Times	1:09.84 [4] (0:14.32)	0:55.52 [13] (0:11.00)	0:44.52 [14] (0:10.98)	0:33.54 [14] (0:10.96)	0:22.58 [13] (0:10.85)	0:11.73 [12] (0:11.73)
Average Speed [km/h]	50.4	65.4	66.8	67.6	67.1	61.3
Top Speed [km/h]	64.2	66.6	68.3	69.0	69.1	65.6
Avg. Dist. to Rail [m]	10.2	4.1	4.4	6.1	8.3	10.2
Avg. Stride Freq. [Hz]	2.1	2.3	2.3	2.4	2.5	2.4
Avg. Stride Length [m]	6.5	7.7	7.9	7.8	7.3	7.2







Ranking at each section and finish

No data available at this section



Horse/Jockey Name PRAIRIE FLOWER/Kayla Crowther

Finish Rank 5

Fastest Section Time (Section) 0:10.82 (L600)

Top Speed [km/h] (Section) 67.9 (L1000)

Race State Finished



Morphettville SA - Professional

Race 8: Adelaide Galvanising Industries Christmas Handicap - 1200m



28 December 2024 - 4:43PM

Track Rating: Good 4, Weather: Overcast, Rail Position: +11m Entire; Sectional 615m

Section	Overall	L1000	L800	L600	L400	L200
Section Times	1:09.86 [5] (0:14.22)	0:55.64 [12] (0:10.84)	0:44.80 [11] (0:10.88)	0:33.92 [10] (0:10.82)	0:23.10 [10] (0:11.01)	0:12.09 [8] (0:12.09)
Average Speed [km/h]	50.6	66.4	66.5	67.4	65.7	59.5
Top Speed [km/h]	65.4	67.9	67.9	67.8	67.1	63.3
Avg. Dist. to Rail [m]	5.3	1.5	1.5	2.1	5.8	7.4
Avg. Stride Freq. [Hz]	2.2	2.5	2.5	2.5	2.6	2.4
Avg. Stride Length [m]	6.2	7.4	7.4	7.4	7.0	6.9







Ranking at each section and finish

No data available at this section



JACKS ON ICE/Manoel Nunes

Horse/Jockey Name JACKS
Finish Rank 6

Fastest Section Time (Section) 0:10.57 (L1000)

Top Speed [km/h] (Section) 70.4 (Overall)

Race State Finished



Morphettville SA - Professional


Race 8: Adelaide Galvanising Industries Christmas Handicap - 1200m




28 December 2024 - 4:43PM

Track Rating: Good 4, Weather: Overcast, Rail Position: +11m Entire; Sectional 615m

Section	Overall	L1000	L800	L600	L400	L200
Section Times	1:09.88 [6] (0:13.09)	0:56.79 [1] (0:10.57)	0:46.21 [1] (0:10.86)	0:35.35 [1] (0:11.07)	0:24.28 [1] (0:11.59)	0:12.69 [1] (0:12.69)
Average Speed [km/h]	55.0	68.0	66.5	65.3	62.2	56.7
Top Speed [km/h]	70.4	69.7	67.3	65.5	63.4	59.8
Avg. Dist. to Rail [m]	3.4	1.1	0.7	0.6	0.6	0.9
Avg. Stride Freq. [Hz]	2.4	2.4	2.4	2.4	2.4	2.3
Avg. Stride Length [m]	6.0	7.4	7.3	7.3	7.3	6.9







[] Ranking at each section and finish

:--.- No data available at this section



Horse/Jockey Name RUBAMOS/Jason Holder Finish Rank 7

Fastest Section Time (Section) 0:10.68 (L1000)

Top Speed [km/h] (Section) 68.2 (Overall)

Race State Finished



Morphettville SA - Professional

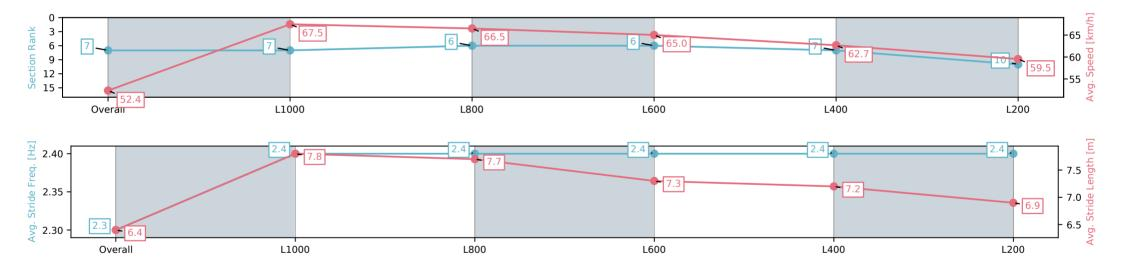
Race 8: Adelaide Galvanising Industries Christmas Handicap - 1200m



28 December 2024 - 4:43PM

Track Rating: Good 4, Weather: Overcast, Rail Position: +11m Entire; Sectional 615m

Section	Overall	L1000	L800	L600	L400	L200
Section Times	1:09.97 [7] (0:13.73)	0:56.24 [7] (0:10.68)	0:45.56 [6] (0:10.94)	0:34.62 [6] (0:11.05)	0:23.57 [7] (0:11.48)	0:12.09 [10] (0:12.09)
Average Speed [km/h]	52.4	67.5	66.5	65.0	62.7	59.5
Top Speed [km/h]	68.2	67.9	67.0	66.1	65.0	62.7
Avg. Dist. to Rail [m]	3.7	2.3	2.5	0.7	1.1	1.5
Avg. Stride Freq. [Hz]	2.3	2.4	2.4	2.4	2.4	2.4
Avg. Stride Length [m]	6.4	7.8	7.7	7.3	7.2	6.9





] Ranking at each section and finish

:--.- No data available at this section



Horse/Jockey Name **CELSIUS STAR/Dom Tourneur**

Finish Rank 8

Fastest Section Time (Section) 0:10.89 (L1000)

Top Speed [km/h] (Section) 67.5 (Overall)

Race State Finished



Morphettville SA - Professional

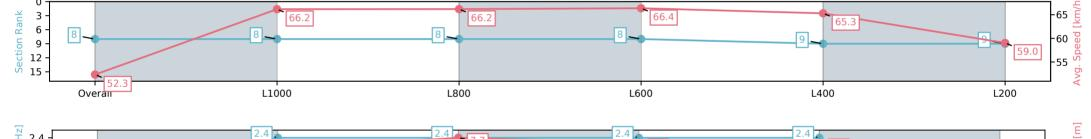
Race 8: Adelaide Galvanising Industries Christmas Handicap - 1200m



28 December 2024 - 4:43PM

Track Rating: Good 4, Weather: Overcast, Rail Position: +11m Entire; Sectional 615m

Section	Overall	L1000	L800	L600	L400	L200
Section Times	1:10.00 [8] (0:13.77)	0:56.23 [8] (0:10.89)	0:45.34 [8] (0:11.03)	0:34.31 [8] (0:11.04)	0:23.27 [9] (0:11.08)	0:12.19 [9] (0:12.19)
Average Speed [km/h]	52.3	66.2	66.2	66.4	65.3	59.0
Top Speed [km/h]	65.5	67.5	66.9	67.3	67.4	63.9
Avg. Dist. to Rail [m]	8.2	2.7	3.5	3.6	4.9	6.3
Avg. Stride Freq. [Hz]	2.3	2.4	2.4	2.4	2.4	2.2
Avg. Stride Length [m]	6.3	7.5	7.7	7.6	7.6	7.4







Ranking at each section and finish

No data available at this section



Horse/Jockey Name WIGGUM/Teagan Voorham Finish Rank 9 Fastest Section Time (Section) 0:10.82 (L1000)

68.9 (L800)

Finished



Morphettville SA - Professional

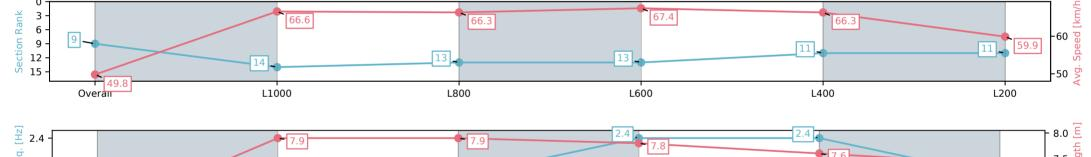
Race 8: Adelaide Galvanising Industries Christmas Handicap - 1200m

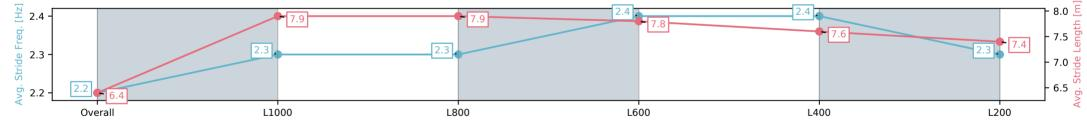


28 December 2024 - 4:43PM

Track Rating: Good 4, Weather: Overcast, Rail Position: +11m Entire; Sectional 615m

Section	Overall	L1000	L800	L600	L400	L200
Section Times	1:10.11 [9] (0:14.45)	0:55.66 [14] (0:10.82)	0:44.84 [13] (0:10.99)	0:33.85 [13] (0:10.86)	0:22.99 [11] (0:10.97)	0:12.02 [11] (0:12.02)
Average Speed [km/h]	49.8	66.6	66.3	67.4	66.3	59.9
Top Speed [km/h]	64.1	67.5	67.1	68.9	68.3	63.8
Avg. Dist. to Rail [m]	7.4	3.1	2.8	3.8	6.2	5.9
Avg. Stride Freq. [Hz]	2.2	2.3	2.3	2.4	2.4	2.3
Avg. Stride Length [m]	6.4	7.9	7.9	7.8	7.6	7.4







[] Ranking at each section and finish

:--.- No data available at this section

Top Speed [km/h] (Section)

Race State



Horse/Jockey Name PICARGO/Alana Livesey Finish Rank 10

Fastest Section Time (Section) 0:10.79 (L1000)

Top Speed [km/h] (Section) 67.8 (Overall)

Race State Finished



Morphettville SA - Professional

Race 8: Adelaide Galvanising Industries Christmas Handicap - 1200m

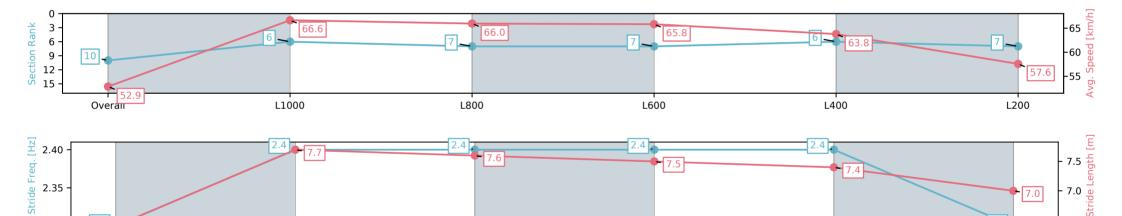


28 December 2024 - 4:43PM

Track Rating: Good 4, Weather: Overcast, Rail Position: +11m Entire; Sectional 615m

L400

Section	Overall	L1000	L800	L600	L400	L200
Section Times	1:10.20 [10] (0:13.63)	0:56.57 [6] (0:10.79)	0:45.78 [7] (0:10.99)	0:34.79 [7] (0:10.98)	0:23.81 [6] (0:11.31)	0:12.50 [7] (0:12.50)
Average Speed [km/h]	52.9	66.6	66.0	65.8	63.8	57.6
Top Speed [km/h]	67.8	67.2	66.6	66.4	65.1	60.7
Avg. Dist. to Rail [m]	5.4	2.8	1.7	0.8	0.8	0.4
Avg. Stride Freq. [Hz]	2.3	2.4	2.4	2.4	2.4	2.3
Avg. Stride Length [m]	6.4	7.7	7.6	7.5	7.4	7.0



L600

L800



L1000

[] Ranking at each section and finish

Overall

:--.- No data available at this section

NA No data available

2.30



2.3

L200

Horse/Jockey Name EPISODIC/Ben Price Finish Rank 11 Fastest Section Time (Section) 0:10.87 (L1000) Top Speed [km/h] (Section) 67.2 (L800)

Finished



Morphettville SA - Professional

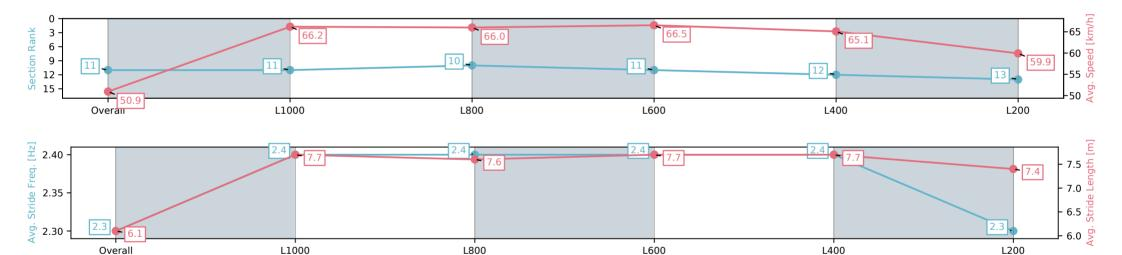
Race 8: Adelaide Galvanising Industries Christmas Handicap - 1200m



28 December 2024 - 4:43PM

Track Rating: Good 4, Weather: Overcast, Rail Position: +11m Entire; Sectional 615m

Section	Overall	L1000	L800	L600	L400	L200
Section Times	1:10.28 [11] (0:14.15)	0:56.13 [11] (0:10.87)	0:45.26 [10] (0:11.06)	0:34.20 [11] (0:11.06)	0:23.14 [12] (0:11.12)	0:12.02 [13] (0:12.02)
Average Speed [km/h]	50.9	66.2	66.0	66.5	65.1	59.9
Top Speed [km/h]	65.6	67.1	66.8	67.2	66.0	64.0
Avg. Dist. to Rail [m]	6.7	3.1	3.5	4.2	4.5	4.3
Avg. Stride Freq. [Hz]	2.3	2.4	2.4	2.4	2.4	2.3
Avg. Stride Length [m]	6.1	7.7	7.6	7.7	7.7	7.4





[] Ranking at each section and finish

:--.- No data available at this section

NA No data available

Race State



Horse/Jockey Name PRESS DOWN/Neil Farley Finish Rank 12



Top Speed [km/h] (Section) 69.9 (Overall)

Race State Finished



Morphettville SA - Professional

Race 8: Adelaide Galvanising Industries Christmas Handicap - 1200m

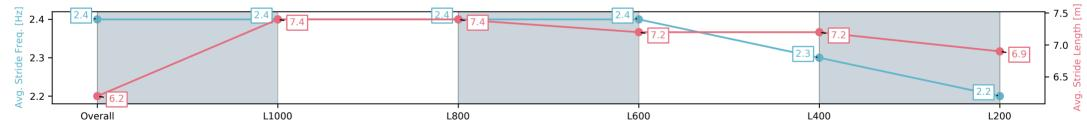


28 December 2024 - 4:43PM

Track Rating: Good 4, Weather: Overcast, Rail Position: +11m Entire; Sectional 615m

Section	Overall	L1000	L800	L600	L400	L200
Section Times	1:10.37 [12] (0:13.26)	0:57.11 [2] (0:10.59)	0:46.52 [2] (0:10.93)	0:35.59 [2] (0:11.11)	0:24.48 [2] (0:11.69)	0:12.79 [5] (0:12.79)
Average Speed [km/h]	54.5	67.8	66.3	65.5	61.8	56.3
Top Speed [km/h]	69.9	69.1	67.2	66.3	64.1	59.7
Avg. Dist. to Rail [m]	7.3	2.6	1.7	2.3	3.5	4.3
Avg. Stride Freq. [Hz]	2.4	2.4	2.4	2.4	2.3	2.2
Avg. Stride Length [m]	6.2	7.4	7.4	7.2	7.2	6.9







[] Ranking at each section and finish

:--.- No data available at this section



Horse/Jockey Name **ZEBELLA/Jessica Tzaferis**

Finish Rank 13

Fastest Section Time (Section) 0:10.55 (L1000)

Top Speed [km/h] (Section) 70.6 (Overall)

Finished Race State



Morphettville SA - Professional

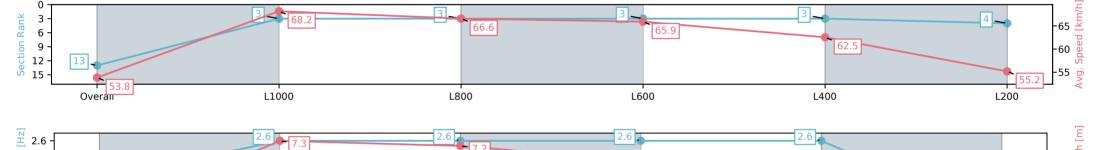
Race 8: Adelaide Galvanising Industries Christmas Handicap - 1200m

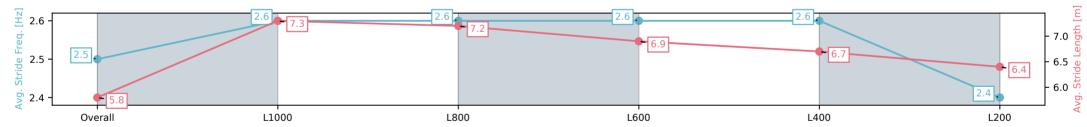


28 December 2024 - 4:43PM

Track Rating: Good 4, Weather: Overcast, Rail Position: +11m Entire; Sectional 615m

Section	Overall	L1000	L800	L600	L400	L200
Section Times	1:10.58 [13] (0:13.35)	0:57.23 [3] (0:10.55)	0:46.68 [3] (0:10.92)	0:35.76 [3] (0:11.16)	0:24.60 [3] (0:11.55)	0:13.05 [4] (0:13.05)
Average Speed [km/h]	53.8	68.2	66.6	65.9	62.5	55.2
Top Speed [km/h]	70.6	70.1	67.2	67.0	64.7	60.6
Avg. Dist. to Rail [m]	9.3	3.1	2.5	3.9	3.9	4.0
Avg. Stride Freq. [Hz]	2.5	2.6	2.6	2.6	2.6	2.4
Avg. Stride Length [m]	5.8	7.3	7.2	6.9	6.7	6.4







Ranking at each section and finish

No data available at this section



Horse/Jockey Name SILENT SURRENTE/Rochelle Milnes

Finish Rank 14

Fastest Section Time (Section) 0:11.04 (L1000)

Top Speed [km/h] (Section) 66.6 (L1000)

Race State Finished



Morphettville SA - Professional

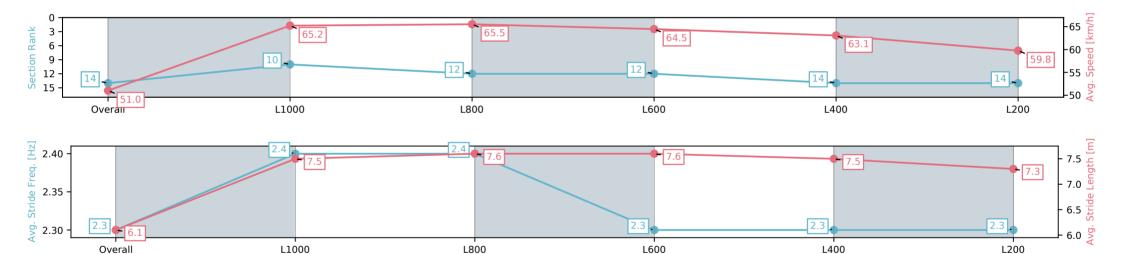
Race 8: Adelaide Galvanising Industries Christmas Handicap - 1200m



28 December 2024 - 4:43PM

Track Rating: Good 4, Weather: Overcast, Rail Position: +11m Entire; Sectional 615m

Section	Overall	L1000	L800	L600	L400	L200
Section Times	1:10.95 [14] (0:14.13)	0:56.82 [10] (0:11.04)	0:45.78 [12] (0:11.04)	0:34.74 [12] (0:11.25)	0:23.49 [14] (0:11.45)	0:12.04 [14] (0:12.04)
Average Speed [km/h]	51.0	65.2	65.5	64.5	63.1	59.8
Top Speed [km/h]	66.5	66.2	66.6	65.7	64.0	61.6
Avg. Dist. to Rail [m]	3.3	2.2	1.7	1.4	2.6	3.6
Avg. Stride Freq. [Hz]	2.3	2.4	2.4	2.3	2.3	2.3
Avg. Stride Length [m]	6.1	7.5	7.6	7.6	7.5	7.3





[] Ranking at each section and finish

:--.- No data available at this section

