Morphettville Parks SA



26 December 2024 - 2:08PM





| Section Field Time | s | | | | | | Overall 0:59.24 (0:14.23) | L800 0:45.01 (0:11.02) | L600 0:33.99 (0:11.53) | L400 0:22.46 (0:11.14) | L200 0:11.32 (0:11.32) | | |
|-----------------------|---|-------------------|---------|---------------------|--------------------|---------------|---------------------------------|------------------------------|------------------------------|------------------------------|------------------------------|---------|--|
| Position | # | Horse/Jockey | Barrier | Top Speed [km/h] | Fastest Section | First 400m | | | | | | Margin | Distance Travelled From Winner [m] |
| 1 | 1 | DYER | 1 | 67.9 | 0:11.03 | 0:25.25 | 0:59.24 | 0:45.02 [1] | 0:33.99 [1] | 0:22.46 [1] | 0:11.33 [1] | 0:59.24 | |
| | | Alan Lai | | 1000-800 | 800-600 | | (0:14.22) | (0:11.03) | (0:11.53) | (0:11.13) | (0:11.33) | | |
| 2 | 3 | SECRET WONDER | 3 | 68.2 | 0:11.03 | 0:25.67 | 0:59.45 | 0:44.84 [4] | 0:33.78 [5] | 0:22.38 [4] | 0:11.35 [3] | 1.49L | -1 |
| | | Jake Toeroek | | 1000-800 | 400-200 | | (0:14.61) | (0:11.06) | (0:11.40) | (0:11.03) | (0:11.35) | | |
| 3 | 7 | MADAM JEANETTE | 2 | 68.2 | 0:11.05 | 0:25.49 | 0:59.46 | 0:45.11 [2] | 0:33.97 [2] | 0:22.47 [2] | 0:11.42 [2] | 1.55L | +2 |
| | | Brooke King | | 1000-800 | 400-200 | | (0:14.35) | (0:11.14) | (0:11.50) | (0:11.05) | (0:11.42) | | |
| 4 | 6 | TEARDROP ROTATION | 5 | 68.4 | 0:10.95 | 0:25.77 | 0:59.51 | 0:44.73 [5] | 0:33.74 [6] | 0:22.16 [6] | 0:11.21 [6] | 1.91L | +2 |
| | | Felicity Atkinson | | 1000-800 | 400-200 | | (0:14.78) | (0:10.99) | (0:11.57) | (0:10.95) | (0:11.21) | | |
| 5 | 5 | ANGEL TORQUE | 7 | 69.5 | 0:10.80 | 0:25.65 | 0:59.55 | 0:44.70 [6] | 0:33.90 [4] | 0:22.53 [3] | 0:11.44 [4] | 2.18L | +5 |
| | | Tala Hutchinson | | 1000-800 | 800-600 | | (0:14.85) | (0:10.80) | (0:11.37) | (0:11.09) | (0:11.44) | | |
| 6 | 4 | COSMIC RIDE | 4 | 67.7 | 0:11.10 | 0:25.59 | 0:59.78 | 0:45.29 [3] | 0:34.19 [3] | 0:22.64 [5] | 0:11.49 [5] | 3.75L | +1 |
| | | Manoel Nunes | | 1000-800 | 800-600 | | (0:14.49) | (0:11.10) | (0:11.55) | (0:11.15) | (0:11.49) | | |

Scratched: Purfect Line (#2), Mangalica (#8)

Report Created: Thu 26 December 2024 14:54:43 GMT+11 (Note: Timing is based on positional data)

Position in running at each section and finish

-:--- No data available at this section No data available

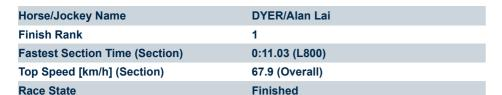
NA

Background shading for fastest section

DNF Did not finish **DNT** Did not track

Saddle cloth number







Race 3: Quayclean Handicap - 1000m

26 December 2024 - 2:08PM

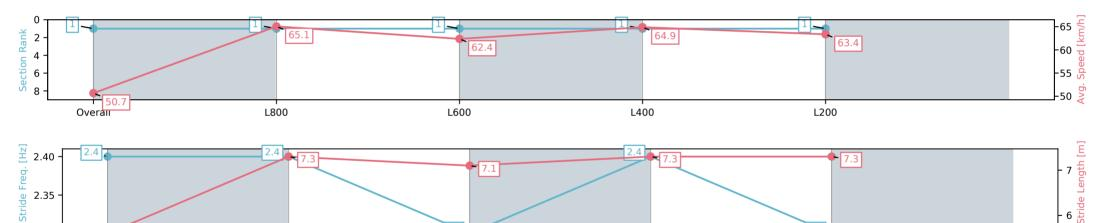


Track Rating: Good 4, Weather: Fine, Rail Position: +9m 1000m-400m, +7m Remainder

2.3

L200

| Section | Overall | L800 | L600 | L400 | L200 |
|------------------------|--------------------------|--------------------------|--------------------------|--------------------------|--------------------------|
| Section Times | 0:59.24 [1] (0:14.22) | 0:45.02 [1] (0:11.03) | 0:33.99 [1] (0:11.53) | 0:22.46 [1] (0:11.13) | 0:11.33 [1] (0:11.33) |
| Average Speed [km/h] | 50.7 | 65.1 | 62.4 | 64.9 | 63.4 |
| Top Speed [km/h] | 67.9 | 67.9 | 63.1 | 65.7 | 64.9 |
| Avg. Dist. to Rail [m] | 2.6 | 0.5 | 0.9 | 0.7 | 0.3 |
| Avg. Stride Freq. [Hz] | 2.4 | 2.4 | 2.3 | 2.4 | 2.3 |
| Avg. Stride Length [m] | 5.6 | 7.3 | 7.1 | 7.3 | 7.3 |



L400

2.3

L600



L800

[] Ranking at each section and finish

Overall

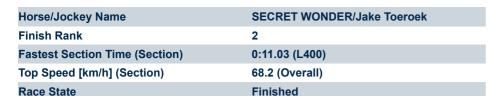
:--.- No data available at this section

NA No data available

2.30



Page 2/7





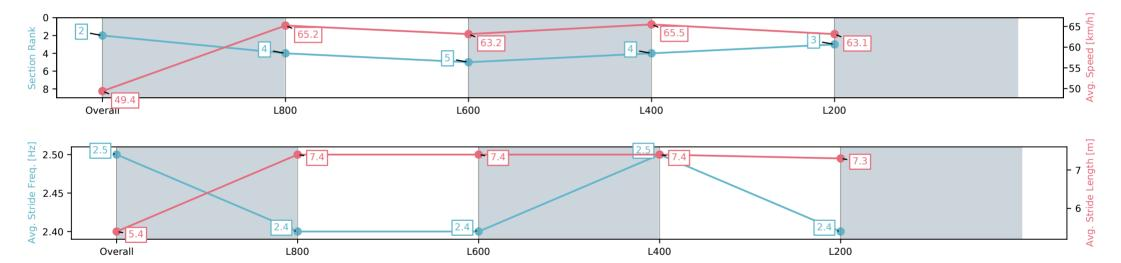
Race 3: Quayclean Handicap - 1000m





Track Rating: Good 4, Weather: Fine, Rail Position: +9m 1000m-400m, +7m Remainder

| Section | Overall | L800 | L600 | L400 | L200 |
|------------------------|--------------------------|--------------------------|--------------------------|--------------------------|--------------------------|
| Section Times | 0:59.45 [2] (0:14.61) | 0:44.84 [4] (0:11.06) | 0:33.78 [5] (0:11.40) | 0:22.38 [4] (0:11.03) | 0:11.35 [3] (0:11.35) |
| Average Speed [km/h] | 49.4 | 65.2 | 63.2 | 65.5 | 63.1 |
| Top Speed [km/h] | 68.2 | 68.2 | 64.7 | 66.8 | 65.6 |
| Avg. Dist. to Rail [m] | 6.4 | 1.6 | 0.6 | 1.2 | 1.9 |
| Avg. Stride Freq. [Hz] | 2.5 | 2.4 | 2.4 | 2.5 | 2.4 |
| Avg. Stride Length [m] | 5.4 | 7.4 | 7.4 | 7.4 | 7.3 |

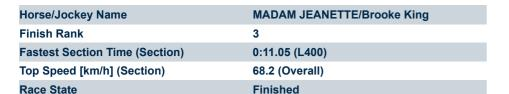




[] Ranking at each section and finish

:--.- No data available at this section







Race 3: Quayclean Handicap - 1000m

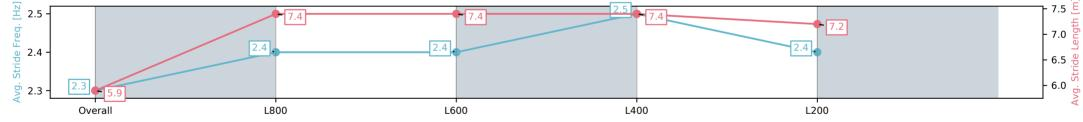




Track Rating: Good 4, Weather: Fine, Rail Position: +9m 1000m-400m, +7m Remainder

| Section | Overall | L800 | L600 | L400 | L200 |
|------------------------|--------------------------|--------------------------|--------------------------|--------------------------|--------------------------|
| Section Times | 0:59.46 [3] (0:14.35) | 0:45.11 [2] (0:11.14) | 0:33.97 [2] (0:11.50) | 0:22.47 [2] (0:11.05) | 0:11.42 [2] (0:11.42) |
| Average Speed [km/h] | 50.2 | 64.9 | 63.1 | 65.5 | 62.8 |
| Top Speed [km/h] | 68.2 | 67.5 | 64.1 | 66.8 | 65.8 |
| Avg. Dist. to Rail [m] | 5.3 | 2.5 | 1.3 | 2.3 | 2.8 |
| Avg. Stride Freq. [Hz] | 2.3 | 2.4 | 2.4 | 2.5 | 2.4 |
| Avg. Stride Length [m] | 5.9 | 7.4 | 7.4 | 7.4 | 7.2 |



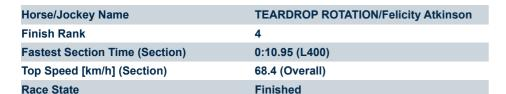




] Ranking at each section and finish

:--.- No data available at this section







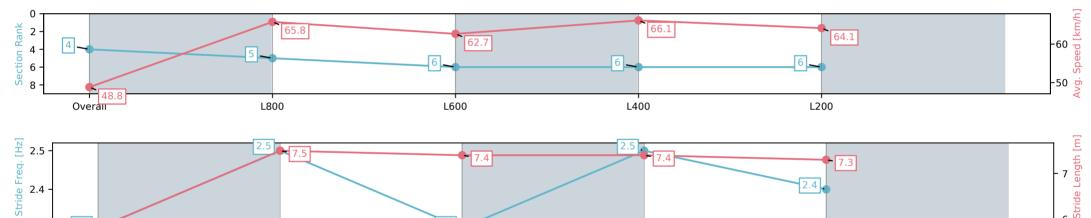
Race 3: Quayclean Handicap - 1000m

26 December 2024 - 2:08PM



Track Rating: Good 4, Weather: Fine, Rail Position: +9m 1000m-400m, +7m Remainder

| Section | Overall | L800 | L600 | L400 | L200 |
|------------------------|--------------------------|--------------------------|--------------------------|--------------------------|--------------------------|
| Section Times | 0:59.51 [4] (0:14.78) | 0:44.73 [5] (0:10.99) | 0:33.74 [6] (0:11.57) | 0:22.16 [6] (0:10.95) | 0:11.21 [6] (0:11.21) |
| Average Speed [km/h] | 48.8 | 65.8 | 62.7 | 66.1 | 64.1 |
| Top Speed [km/h] | 67.4 | 68.4 | 65.8 | 66.8 | 66.1 |
| Avg. Dist. to Rail [m] | 5.8 | 1.9 | 1.2 | 4.2 | 6.6 |
| Avg. Stride Freq. [Hz] | 2.3 | 2.5 | 2.3 | 2.5 | 2.4 |
| Avg. Stride Length [m] | 5.8 | 7.5 | 7.4 | 7.4 | 7.3 |



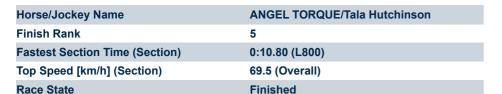


Report Created: Thu 26 December 2024 14:54:46 GMT+11 (Note: Timing is based on positional data)

Ranking at each section and finish

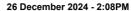
-:--.- No data available at this section







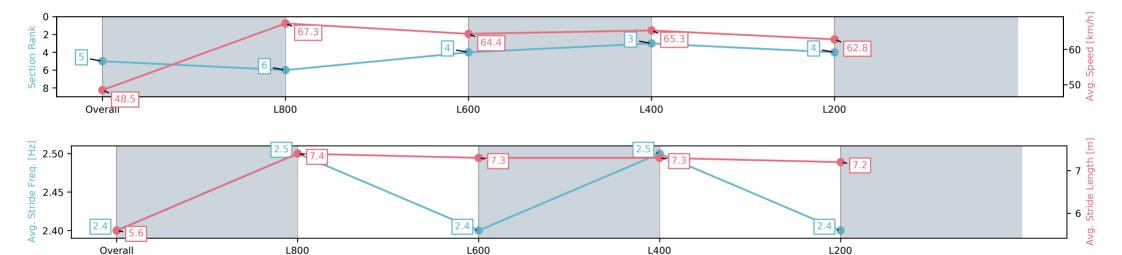
Race 3: Quayclean Handicap - 1000m





Track Rating: Good 4, Weather: Fine, Rail Position: +9m 1000m-400m, +7m Remainder

| Section | Overall | L800 | L600 | L400 | L200 |
|------------------------|--------------------------|--------------------------|--------------------------|--------------------------|--------------------------|
| Section Times | 0:59.55 [5] (0:14.85) | 0:44.70 [6] (0:10.80) | 0:33.90 [4] (0:11.37) | 0:22.53 [3] (0:11.09) | 0:11.44 [4] (0:11.44) |
| Average Speed [km/h] | 48.5 | 67.3 | 64.4 | 65.3 | 62.8 |
| Top Speed [km/h] | 68.5 | 69.5 | 65.5 | 65.9 | 64.5 |
| Avg. Dist. to Rail [m] | 7.0 | 3.1 | 2.8 | 3.9 | 5.3 |
| Avg. Stride Freq. [Hz] | 2.4 | 2.5 | 2.4 | 2.5 | 2.4 |
| Avg. Stride Length [m] | 5.6 | 7.4 | 7.3 | 7.3 | 7.2 |

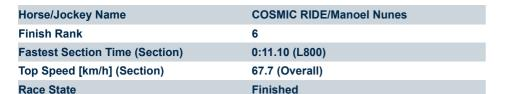




[] Ranking at each section and finish

:--.- No data available at this section







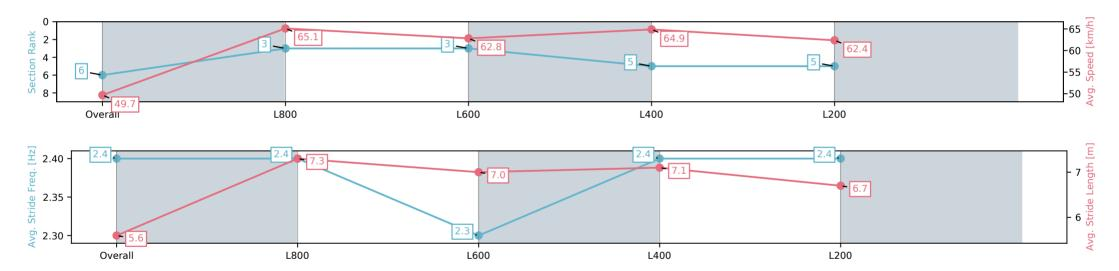
Race 3: Quayclean Handicap - 1000m

26 December 2024 - 2:08PM



Track Rating: Good 4, Weather: Fine, Rail Position: +9m 1000m-400m, +7m Remainder

| Section | Overall | L800 | L600 | L400 | L200 |
|------------------------|--------------------------|--------------------------|--------------------------|--------------------------|--------------------------|
| Section Times | 0:59.78 [6] (0:14.49) | 0:45.29 [3] (0:11.10) | 0:34.19 [3] (0:11.55) | 0:22.64 [5] (0:11.15) | 0:11.49 [5] (0:11.49) |
| Average Speed [km/h] | 49.7 | 65.1 | 62.8 | 64.9 | 62.4 |
| Top Speed [km/h] | 67.3 | 67.7 | 64.6 | 65.3 | 64.6 |
| Avg. Dist. to Rail [m] | 5.8 | 2.2 | 1.1 | 2.3 | 3.3 |
| Avg. Stride Freq. [Hz] | 2.4 | 2.4 | 2.3 | 2.4 | 2.4 |
| Avg. Stride Length [m] | 5.6 | 7.3 | 7.0 | 7.1 | 6.7 |





Ranking at each section and finish

:--.- No data available at this section

