Morphettville SA



Race 4: Hahn Fillies & Mares Rating 0 - 62 Handicap - 1200m 13 December 2024 - 4:50PM

Track Rating: Good 4, Weather: Fine, Rail Position: +11m Entire



| Section Field Time | s | | | | | | Overall 1:10.48 (0:13.93) | L1000 0:56.55 (0:11.09) | L800 0:45.47 (0:11.36) | L600 0:34.11 (0:11.22) | L400 0:22.89 (0:11.23) | L200 0:11.66 (0:11.66) | | |
|-----------------------|---|------------------|---------|---------------------|--------------------|---------------|---------------------------------|-------------------------------|------------------------------|------------------------------|------------------------------|------------------------------|---------|--|
| Position | # | Horse/Jockey | Barrier | Top Speed [km/h] | Fastest Section | First 400m | | | | | | | Margin | Distance Travelled From Winner [m] |
| 1 | 4 | MISS REMSKI | 1 | 66.1 | 0:11.07 | 0:25.14 | 1:10.48 | 0:56.41 [2] | 0:45.34 [2] | 0:34.10 [2] | 0:22.89 [1] | 0:11.66 [1] | 1:10.48 | |
| | | Teagan Voorham | | 1200-1000 | 1000-800 | | (0:14.07) | (0:11.07) | (0:11.24) | (0:11.21) | (0:11.23) | (0:11.66) | | |
| 2 | 6 | MERCHELLE | 3 | 66.1 | 0:11.14 | 0:25.23 | 1:10.51 | 0:56.43 [3] | 0:45.28 [4] | 0:33.90 [4] | 0:22.66 [4] | 0:11.52 [3] | 0.2L | -2 |
| | | Manoel Nunes | | 600-400 | 400-200 | | (0:14.08) | (0:11.15) | (0:11.38) | (0:11.24) | (0:11.14) | (0:11.52) | | |
| 3 | 3 | IRISH MIST | 8 | 67.5 | 0:11.09 | 0:25.01 | 1:10.55 | 0:56.63 [1] | 0:45.54 [1] | 0:34.14 [3] | 0:22.91 [2] | 0:11.68 [2] | 0.46L | -4 |
| | | Taylor Johnstone | | 1200-1000 | 1000-800 | | (0:13.92) | (0:11.09) | (0:11.40) | (0:11.23) | (0:11.23) | (0:11.68) | | |
| 4 | 5 | LISELLE'S LUCK | 4 | 67.1 | 0:10.95 | 0:25.52 | 1:10.63 | 0:56.32 [5] | 0:45.11 [6] | 0:33.59 [6] | 0:22.49 [6] | 0:11.54 [5] | 0.96L | -1 |
| | | Matthew Chadwick | | 600-400 | 400-200 | | (0:14.31) | (0:11.21) | (0:11.52) | (0:11.10) | (0:10.95) | (0:11.54) | | |
| 5 | 7 | LOCA BELLA | 7 | 66.9 | 0:11.03 | 0:25.48 | 1:10.77 | 0:56.32 [6] | 0:45.29 [5] | 0:33.82 [5] | 0:22.65 [5] | 0:11.60 [6] | 1.84L | -4 |
| | | Jason Holder | | 600-400 | 1000-800 | | (0:14.45) | (0:11.03) | (0:11.47) | (0:11.17) | (0:11.05) | (0:11.60) | | |
| 6 | 2 | GILMORE | 6 | 68.0 | 0:10.98 | 0:25.67 | 1:11.18 | 0:56.53 [7] | 0:45.51 [7] | 0:33.99 [7] | 0:23.01 [7] | 0:12.00 [7] | 4.43L | +1 |
| | | Emily Finnegan | | 800-600 | 600-400 | | (0:14.65) | (0:11.02) | (0:11.52) | (0:10.98) | (0:11.01) | (0:12.00) | | |
| 7 | 8 | EXALTED KATE | 2 | 67.2 | 0:11.03 | 0:25.15 | 1:11.19 | 0:57.07 [4] | 0:46.04 [3] | 0:34.82 [1] | 0:23.46 [3] | 0:12.15 [4] | 4.48L | +0 |
| | | Brooke King | | 1200-1000 | 1000-800 | | (0:14.12) | (0:11.03) | (0:11.22) | (0:11.36) | (0:11.31) | (0:12.15) | | |
| 8 | 1 | AMELIA VALENTINA | 5 | 66.7 | 0:11.00 | 0:25.72 | 1:11.24 | 0:56.52 [8] | 0:45.52 [8] | 0:34.00 [8] | 0:22.84 [8] | 0:11.83 [8] | 4.76L | -4 |
| | | Jacob Opperman | | 600-400 | 1000-800 | | (0:14.72) | (0:11.00) | (0:11.52) | (0:11.16) | (0:11.01) | (0:11.83) | | |

Report Created: Fri 13 December 2024 17:39:27 GMT+11 (Note: Timing is based on positional data)

[] Position in running at each section and finish ---- No data available at this section

NA No data available

Background shading for fastest section

Saddle cloth number

DNF Did not finish

DNT Did not track



Horse/Jockey Name MISS REMSKI/Teagan Voorham Finish Rank 1 Fastest Section Time (Section) Top Speed [km/h] (Section) 66.1 (Overall)

Finished



Morphettville SA - Professional

Race 4: Hahn Fillies & Mares Rating 0 - 62 Handicap - 1200m

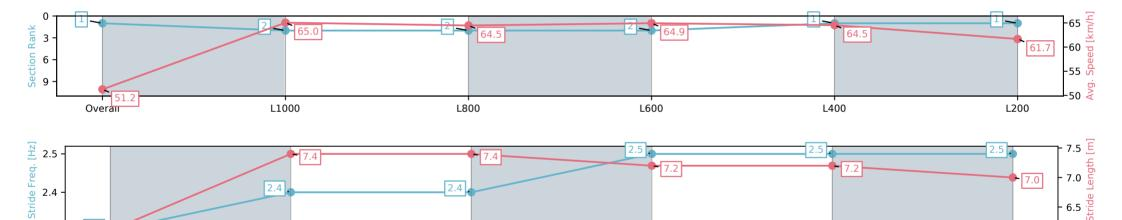


13 December 2024 - 4:50PM

Track Rating: Good 4, Weather: Fine, Rail Position: +11m Entire

L400

| Section | Overall | L1000 | L800 | L600 | L400 | L200 |
|------------------------|--------------------------|--------------------------|--------------------------|--------------------------|--------------------------|--------------------------|
| Section Times | 1:10.48 [1] (0:14.07) | 0:56.41 [2] (0:11.07) | 0:45.34 [2] (0:11.24) | 0:34.10 [2] (0:11.21) | 0:22.89 [1] (0:11.23) | 0:11.66 [1] (0:11.66) |
| Average Speed [km/h] | 51.2 | 65.0 | 64.5 | 64.9 | 64.5 | 61.7 |
| Top Speed [km/h] | 66.0 | 66.1 | 65.3 | 66.1 | 65.2 | 63.6 |
| Avg. Dist. to Rail [m] | 1.2 | 1.0 | 1.4 | 2.3 | 4.7 | 3.9 |
| Avg. Stride Freq. [Hz] | 2.3 | 2.4 | 2.4 | 2.5 | 2.5 | 2.5 |
| Avg. Stride Length [m] | 6.1 | 7.4 | 7.4 | 7.2 | 7.2 | 7.0 |



L600

L800



L1000

[] Ranking at each section and finish

:--.- No data available at this section

Overall

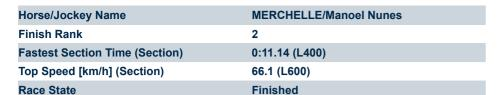
NA No data available

Race State



Page 2/9

L200





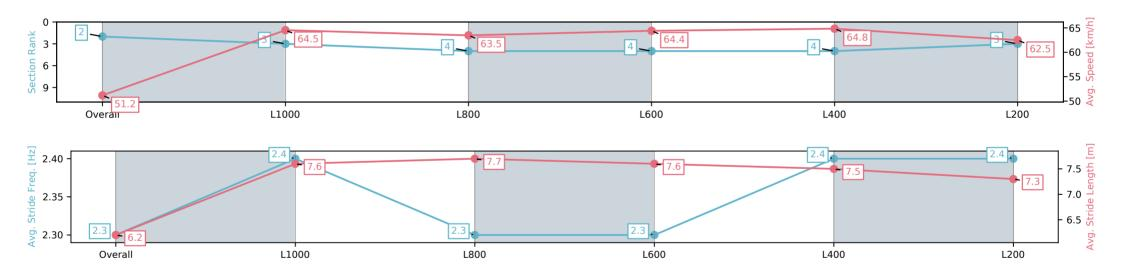
Race 4: Hahn Fillies & Mares Rating 0 - 62 Handicap - 1200m



13 December 2024 - 4:50PM

Track Rating: Good 4, Weather: Fine, Rail Position: +11m Entire

| Section | Overall | L1000 | L800 | L600 | L400 | L200 |
|------------------------|--------------------------|--------------------------|--------------------------|--------------------------|--------------------------|--------------------------|
| Section Times | 1:10.51 [2] (0:14.08) | 0:56.43 [3] (0:11.15) | 0:45.28 [4] (0:11.38) | 0:33.90 [4] (0:11.24) | 0:22.66 [4] (0:11.14) | 0:11.52 [3] (0:11.52) |
| Average Speed [km/h] | 51.2 | 64.5 | 63.5 | 64.4 | 64.8 | 62.5 |
| Top Speed [km/h] | 64.8 | 65.6 | 64.6 | 65.4 | 66.1 | 65.1 |
| Avg. Dist. to Rail [m] | 3.2 | 2.3 | 1.1 | 1.0 | 3.2 | 2.4 |
| Avg. Stride Freq. [Hz] | 2.3 | 2.4 | 2.3 | 2.3 | 2.4 | 2.4 |
| Avg. Stride Length [m] | 6.2 | 7.6 | 7.7 | 7.6 | 7.5 | 7.3 |





] Ranking at each section and finish

:--.- No data available at this section



Horse/Jockey Name IRISH MIST/Taylor Johnstone Finish Rank 3 Fastest Section Time (Section) 0:11.09 (L1000) Top Speed [km/h] (Section) 67.5 (Overall)

Finished



Morphettville SA - Professional

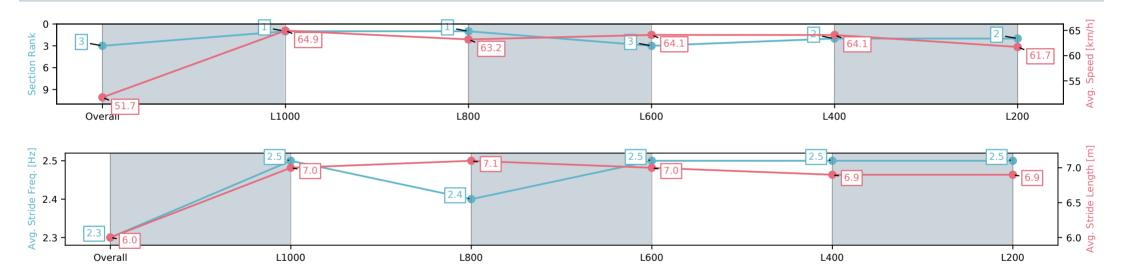
Race 4: Hahn Fillies & Mares Rating 0 - 62 Handicap - 1200m



13 December 2024 - 4:50PM

Track Rating: Good 4, Weather: Fine, Rail Position: +11m Entire

| Section | Overall | L1000 | L800 | L600 | L400 | L200 |
|------------------------|--------------------------|--------------------------|--------------------------|--------------------------|--------------------------|--------------------------|
| Section Times | 1:10.55 [3] (0:13.92) | 0:56.63 [1] (0:11.09) | 0:45.54 [1] (0:11.40) | 0:34.14 [3] (0:11.23) | 0:22.91 [2] (0:11.23) | 0:11.68 [2] (0:11.68) |
| Average Speed [km/h] | 51.7 | 64.9 | 63.2 | 64.1 | 64.1 | 61.7 |
| Top Speed [km/h] | 67.5 | 67.0 | 64.5 | 64.6 | 64.6 | 63.7 |
| Avg. Dist. to Rail [m] | 6.3 | 2.3 | 0.2 | 0.1 | 0.6 | 0.4 |
| Avg. Stride Freq. [Hz] | 2.3 | 2.5 | 2.4 | 2.5 | 2.5 | 2.5 |
| Avg. Stride Length [m] | 6.0 | 7.0 | 7.1 | 7.0 | 6.9 | 6.9 |





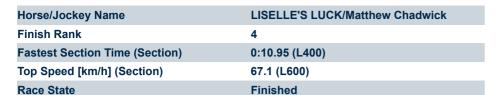
] Ranking at each section and finish

:--.- No data available at this section

NA No data available

Race State







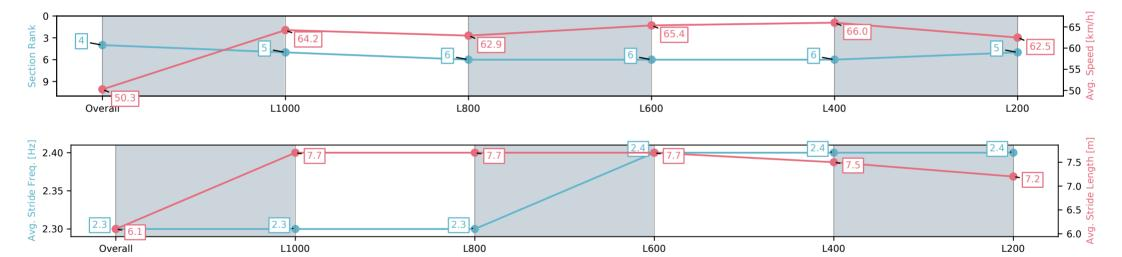
Race 4: Hahn Fillies & Mares Rating 0 - 62 Handicap - 1200m



13 December 2024 - 4:50PM

Track Rating: Good 4, Weather: Fine, Rail Position: +11m Entire

| Section | Overall | L1000 | L800 | L600 | L400 | L200 |
|------------------------|--------------------------|--------------------------|--------------------------|--------------------------|--------------------------|--------------------------|
| Section Times | 1:10.63 [4] (0:14.31) | 0:56.32 [5] (0:11.21) | 0:45.11 [6] (0:11.52) | 0:33.59 [6] (0:11.10) | 0:22.49 [6] (0:10.95) | 0:11.54 [5] (0:11.54) |
| Average Speed [km/h] | 50.3 | 64.2 | 62.9 | 65.4 | 66.0 | 62.5 |
| Top Speed [km/h] | 63.7 | 66.0 | 64.3 | 67.0 | 67.1 | 64.2 |
| Avg. Dist. to Rail [m] | 4.2 | 2.7 | 1.4 | 1.6 | 4.4 | 4.3 |
| Avg. Stride Freq. [Hz] | 2.3 | 2.3 | 2.3 | 2.4 | 2.4 | 2.4 |
| Avg. Stride Length [m] | 6.1 | 7.7 | 7.7 | 7.7 | 7.5 | 7.2 |

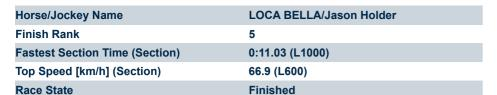




] Ranking at each section and finish

:--.- No data available at this section







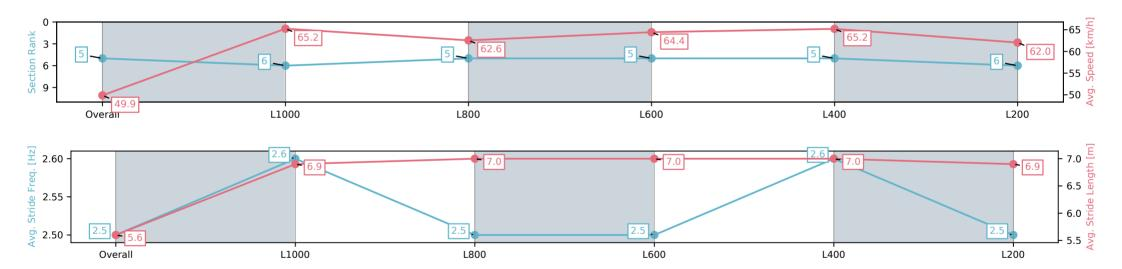
Race 4: Hahn Fillies & Mares Rating 0 - 62 Handicap - 1200m



13 December 2024 - 4:50PM

Track Rating: Good 4, Weather: Fine, Rail Position: +11m Entire

| Section | Overall | L1000 | L800 | L600 | L400 | L200 |
|------------------------|--------------------------|--------------------------|--------------------------|--------------------------|--------------------------|--------------------------|
| Section Times | 1:10.77 [5] (0:14.45) | 0:56.32 [6] (0:11.03) | 0:45.29 [5] (0:11.47) | 0:33.82 [5] (0:11.17) | 0:22.65 [5] (0:11.05) | 0:11.60 [6] (0:11.60) |
| Average Speed [km/h] | 49.9 | 65.2 | 62.6 | 64.4 | 65.2 | 62.0 |
| Top Speed [km/h] | 65.7 | 66.1 | 63.6 | 65.0 | 66.9 | 65.6 |
| Avg. Dist. to Rail [m] | 4.8 | 0.9 | 0.9 | 0.6 | 1.8 | 2.5 |
| Avg. Stride Freq. [Hz] | 2.5 | 2.6 | 2.5 | 2.5 | 2.6 | 2.5 |
| Avg. Stride Length [m] | 5.6 | 6.9 | 7.0 | 7.0 | 7.0 | 6.9 |

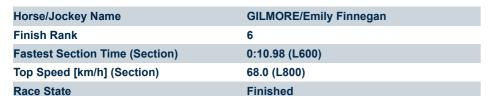




] Ranking at each section and finish

:--.- No data available at this section







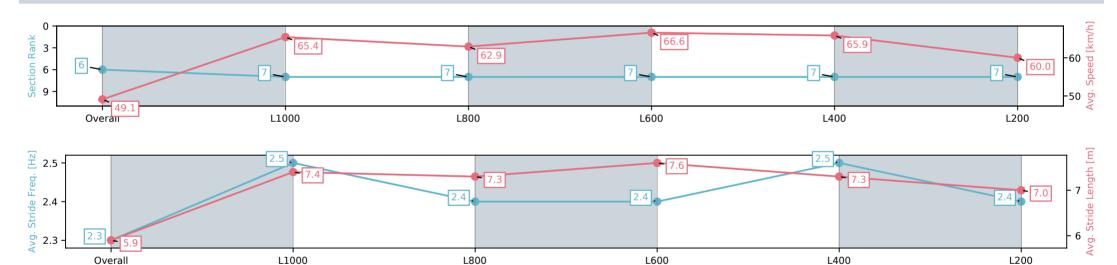
Race 4: Hahn Fillies & Mares Rating 0 - 62 Handicap - 1200m



13 December 2024 - 4:50PM

Track Rating: Good 4, Weather: Fine, Rail Position: +11m Entire

| Section | Overall | L1000 | L800 | L600 | L400 | L200 |
|------------------------|--------------------------|--------------------------|--------------------------|--------------------------|--------------------------|--------------------------|
| Section Times | 1:11.18 [6] (0:14.65) | 0:56.53 [7] (0:11.02) | 0:45.51 [7] (0:11.52) | 0:33.99 [7] (0:10.98) | 0:23.01 [7] (0:11.01) | 0:12.00 [7] (0:12.00) |
| Average Speed [km/h] | 49.1 | 65.4 | 62.9 | 66.6 | 65.9 | 60.0 |
| Top Speed [km/h] | 65.7 | 67.2 | 64.9 | 68.0 | 66.8 | 65.9 |
| Avg. Dist. to Rail [m] | 4.3 | 2.5 | 2.1 | 3.1 | 6.9 | 5.9 |
| Avg. Stride Freq. [Hz] | 2.3 | 2.5 | 2.4 | 2.4 | 2.5 | 2.4 |
| Avg. Stride Length [m] | 5.9 | 7.4 | 7.3 | 7.6 | 7.3 | 7.0 |

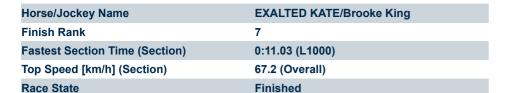




] Ranking at each section and finish

:--.- No data available at this section







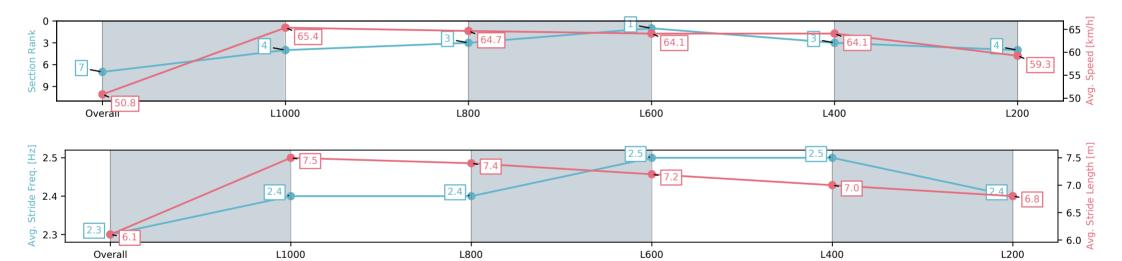
Race 4: Hahn Fillies & Mares Rating 0 - 62 Handicap - 1200m



13 December 2024 - 4:50PM

Track Rating: Good 4, Weather: Fine, Rail Position: +11m Entire

| Section | Overall | L1000 | L800 | L600 | L400 | L200 |
|------------------------|--------------------------|--------------------------|--------------------------|--------------------------|--------------------------|--------------------------|
| Section Times | 1:11.19 [7] (0:14.12) | 0:57.07 [4] (0:11.03) | 0:46.04 [3] (0:11.22) | 0:34.82 [1] (0:11.36) | 0:23.46 [3] (0:11.31) | 0:12.15 [4] (0:12.15) |
| Average Speed [km/h] | 50.8 | 65.4 | 64.7 | 64.1 | 64.1 | 59.3 |
| Top Speed [km/h] | 67.2 | 67.2 | 66.6 | 66.5 | 65.6 | 63.3 |
| Avg. Dist. to Rail [m] | 1.5 | 2.2 | 1.6 | 2.3 | 5.1 | 3.8 |
| Avg. Stride Freq. [Hz] | 2.3 | 2.4 | 2.4 | 2.5 | 2.5 | 2.4 |
| Avg. Stride Length [m] | 6.1 | 7.5 | 7.4 | 7.2 | 7.0 | 6.8 |

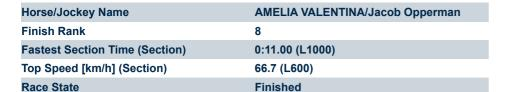




] Ranking at each section and finish

:--.- No data available at this section







Race 4: Hahn Fillies & Mares Rating 0 - 62 Handicap - 1200m

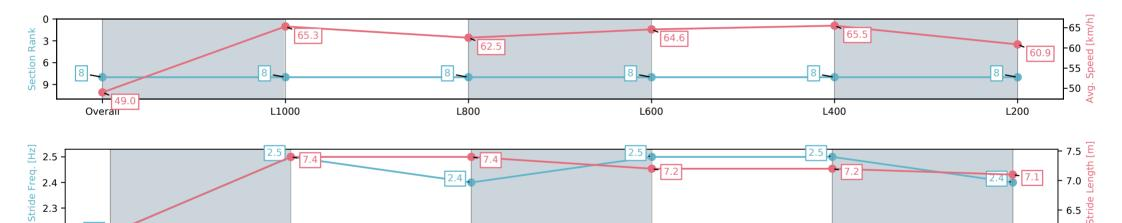


13 December 2024 - 4:50PM

Track Rating: Good 4, Weather: Fine, Rail Position: +11m Entire

L400

| Section | Overall | L1000 | L800 | L600 | L400 | L200 |
|------------------------|--------------------------|--------------------------|--------------------------|--------------------------|--------------------------|--------------------------|
| Section Times | 1:11.24 [8] (0:14.72) | 0:56.52 [8] (0:11.00) | 0:45.52 [8] (0:11.52) | 0:34.00 [8] (0:11.16) | 0:22.84 [8] (0:11.01) | 0:11.83 [8] (0:11.83) |
| Average Speed [km/h] | 49.0 | 65.3 | 62.5 | 64.6 | 65.5 | 60.9 |
| Top Speed [km/h] | 66.0 | 66.5 | 64.2 | 65.8 | 66.7 | 63.9 |
| Avg. Dist. to Rail [m] | 3.6 | 1.0 | 0.4 | 0.4 | 2.0 | 2.2 |
| Avg. Stride Freq. [Hz] | 2.2 | 2.5 | 2.4 | 2.5 | 2.5 | 2.4 |
| Avg. Stride Length [m] | 6.1 | 7.4 | 7.4 | 7.2 | 7.2 | 7.1 |



L600

L800



L1000

] Ranking at each section and finish

:--.- No data available at this section

Overall

NA No data available



L200

Page 9/9