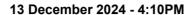
Morphettville SA

Race 3: Canadian Club Class One Handicap - 1050m



Track Rating: Good 4, Weather: Fine, Rail Position: +11m Entire



Section Field Time	s						Overall 1:01.84 (0:05.62)	L1000 0:56.22 (0:10.57)	L800 0:45.64 (0:10.51)	L600 0:35.14 (0:11.23)	L400 0:23.90 (0:11.66)	L200 0:12.24 (0:12.24)		
Position	#	Horse/Jockey	Barrier	Top Speed [km/h]	Fastest Section	First 400m							Margin	Distance Travelled From Winner [m]
1	2	FINE FUTURE	3	70.2	0:10.46	0:24.52	1:01.84	0:55.92 [6]	0:45.13 [7]	0:34.67 [5]	0:23.68 [5]	0:12.23 [2]	1:01.84	
		Jacob Opperman		1200-1000	800-600		(0:05.92)	(0:10.79)	(0:10.46)	(0:10.99)	(0:11.45)	(0:12.23)		
2	8	INTACTO	5	70.6	0:10.49	0:24.57	1:01.93	0:55.97 [7]	0:45.23 [6]	0:34.74 [6]	0:23.73 [6]	0:12.18 [5]	0.58L	+4
		Alana Livesey		1200-1000	800-600		(0:05.96)	(0:10.74)	(0:10.49)	(0:11.01)	(0:11.55)	(0:12.18)		
3	3	KINDRA PARK	4	70.1	0:10.55	0:24.49	1:02.09	0:56.39 [3]	0:45.55 [4]	0:35.00 [4]	0:24.05 [4]	0:12.38 [3]	1.57L	+0
		Caitlin Tootell		800-600	800-600		(0:05.70)	(0:10.84)	(0:10.55)	(0:10.95)	(0:11.67)	(0:12.38)		
4	6	LUNESSA	2	71.6	0:10.52	0:24.02	1:02.14	0:56.53 [1]	0:45.94 [1]	0:35.42 [2]	0:24.18 [2]	0:12.55 [1]	1.89L	+5
		Lachlan Neindorf		1200-1000	800-600		(0:05.61)	(0:10.59)	(0:10.52)	(0:11.24)	(0:11.63)	(0:12.55)		
5	9	JAMAICAN GOLD	6	70.0	0:10.61	0:24.67	1:02.40	0:56.59 [5]	0:45.75 [5]	0:35.14 [7]	0:24.18 [7]	0:12.41 [7]	3.5L	+4
		Teagan Voorham		1200-1000	800-600		(0:05.81)	(0:10.84)	(0:10.61)	(0:10.96)	(0:11.77)	(0:12.41)		
6	7	OUR DIVINYL	9	68.8	0:10.66	0:25.53	1:02.42	0:56.35 [8]	0:44.90 [9]	0:34.24 [9]	0:23.37 [9]	0:12.07 [9]	3.61L	+2
		Taylor Johnstone		1000-800	800-600		(0:06.07)	(0:11.45)	(0:10.66)	(0:10.87)	(0:11.30)	(0:12.07)		
7	4	ZE BIRDS'N'ZEBEES	1	71.6	0:10.47	0:24.02	1:02.53	0:56.84 [2]	0:46.30 [2]	0:35.83 [1]	0:24.59 [1]	0:12.81 [4]	4.29L	+0
		Brooke King		1200-1000	800-600		(0:05.69)	(0:10.54)	(0:10.47)	(0:11.24)	(0:11.78)	(0:12.81)		
8	5	COLORADO CRUZ	7	71.1	0:10.53	0:24.19	1:02.76	0:57.02 [4]	0:46.49 [3]	0:35.93 [3]	0:24.73 [3]	0:12.83 [6]	5.72L	+4
		Callan Murray		1200-1000	1000-800		(0:05.74)	(0:10.53)	(0:10.56)	(0:11.20)	(0:11.90)	(0:12.83)		
9	10	GILDED LADY	8	70.6	0:10.48	0:24.94	1:02.93	0:56.74 [9]	0:45.86 [8]	0:35.38 [8]	0:24.21 [8]	0:12.63 [8]	6.83L	+0
		Sairyn Fawke		1200-1000	800-600		(0:06.19)	(0:10.88)	(0:10.48)	(0:11.17)	(0:11.57)	(0:12.63)		
10	1	I AM MASON	10	67.3	0:10.79	0:26.35	1:03.31	0:56.99 [10]	0:45.13 [10]	0:34.34 [10]	0:23.53 [10]	0:12.26 [10]	9.17L	+0
		Isaac Sit		1000-800	800-600		(0:06.32)	(0:11.86)	(0:10.79)	(0:10.81)	(0:11.27)	(0:12.26)		

Report Created: Fri 13 December 2024 16:59:38 GMT+11 (Note: Timing is based on positional data)

Position in running at each section and finish

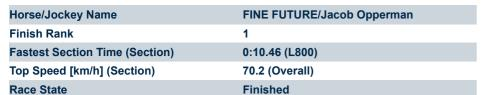
RACINGSA

-:--- No data available at this section No data available NA

Background shading for fastest section

Saddle cloth number **DNF** Did not finish **DNT** Did not track







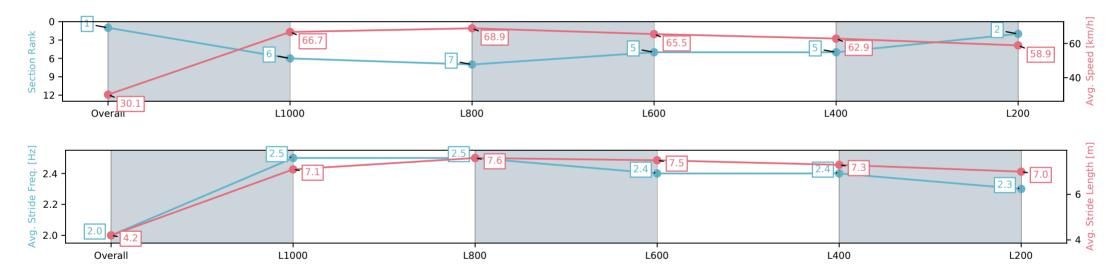
Race 3: Canadian Club Class One Handicap - 1050m

13 December 2024 - 4:10PM

Track Rating: Good 4, Weather: Fine, Rail Position: +11m Entire



Section	Overall	L1000	L800	L600	L400	L200
Section Times	1:01.84 [1] (0:05.92)	0:55.92 [6] (0:10.79)	0:45.13 [7] (0:10.46)	0:34.67 [5] (0:10.99)	0:23.68 [5] (0:11.45)	0:12.23 [2] (0:12.23)
Average Speed [km/h]	30.1	66.7	68.9	65.5	62.9	58.9
Top Speed [km/h]	57.7	70.2	69.9	67.8	63.9	62.4
Avg. Dist. to Rail [m]	5.0	1.1	0.3	0.5	1.3	1.1
Avg. Stride Freq. [Hz]	2.0	2.5	2.5	2.4	2.4	2.3
Avg. Stride Length [m]	4.2	7.1	7.6	7.5	7.3	7.0

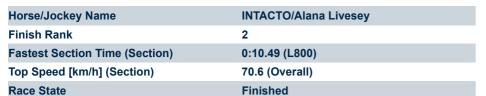




] Ranking at each section and finish

:--.- No data available at this section







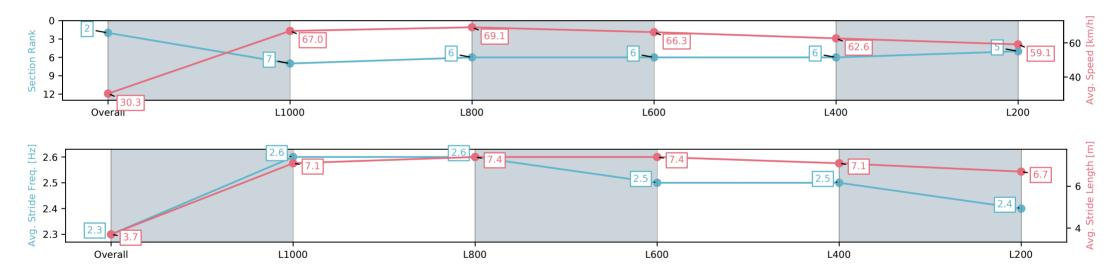
Race 3: Canadian Club Class One Handicap - 1050m

13 December 2024 - 4:10PM





Overall	L1000	L800	L600	L400	L200
1:01.93 [2] (0:05.96)	0:55.97 [7] (0:10.74)	0:45.23 [6] (0:10.49)	0:34.74 [6] (0:11.01)	0:23.73 [6] (0:11.55)	0:12.18 [5] (0:12.18)
30.3	67.0	69.1	66.3	62.6	59.1
56.6	70.6	70.1	69.5	63.6	62.2
5.2	1.6	1.5	2.4	5.2	5.0
2.3	2.6	2.6	2.5	2.5	2.4
3.7	7.1	7.4	7.4	7.1	6.7
	1:01.93 [2] (0:05.96) 30.3 56.6 5.2 2.3	1:01.93 [2] 0:55.97 [7] (0:05.96) (0:10.74) 30.3 67.0 56.6 70.6 5.2 1.6 2.3 2.6	1:01.93 [2] 0:55.97 [7] 0:45.23 [6] (0:05.96) (0:10.74) (0:10.49) 30.3 67.0 69.1 56.6 70.6 70.1 5.2 1.6 1.5 2.3 2.6 2.6	1:01.93 [2] 0:55.97 [7] 0:45.23 [6] 0:34.74 [6] (0:05.96) (0:10.74) (0:10.49) (0:11.01) 30.3 67.0 69.1 66.3 56.6 70.6 70.1 69.5 5.2 1.6 1.5 2.4 2.3 2.6 2.6 2.5	1:01.93 [2] 0:55.97 [7] 0:45.23 [6] 0:34.74 [6] 0:23.73 [6] (0:05.96) (0:10.74) (0:10.49) (0:11.01) (0:11.55) 30.3 67.0 69.1 66.3 62.6 56.6 70.6 70.1 69.5 63.6 5.2 1.6 1.5 2.4 5.2 2.3 2.6 2.6 2.5 2.5

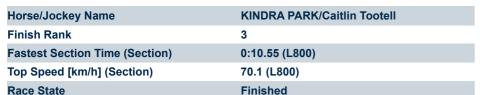




] Ranking at each section and finish

:--.- No data available at this section







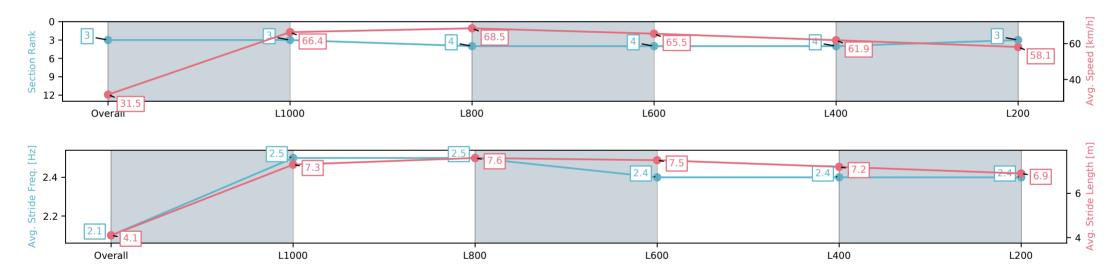
Race 3: Canadian Club Class One Handicap - 1050m

13 December 2024 - 4:10PM

Track Rating: Good 4, Weather: Fine, Rail Position: +11m Entire



Section	Overall	L1000	L800	L600	L400	L200
Section Times	1:02.09 [3] (0:05.70)	0:56.39 [3] (0:10.84)	0:45.55 [4] (0:10.55)	0:35.00 [4] (0:10.95)	0:24.05 [4] (0:11.67)	0:12.38 [3] (0:12.38)
Average Speed [km/h]	31.5	66.4	68.5	65.5	61.9	58.1
Top Speed [km/h]	57.5	70.0	70.0	70.1	63.0	61.2
Avg. Dist. to Rail [m]	5.5	2.1	1.1	0.7	2.5	3.5
Avg. Stride Freq. [Hz]	2.1	2.5	2.5	2.4	2.4	2.4
Avg. Stride Length [m]	4.1	7.3	7.6	7.5	7.2	6.9

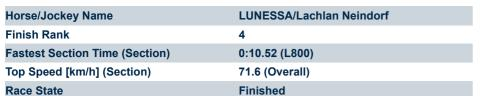




] Ranking at each section and finish

:--.- No data available at this section







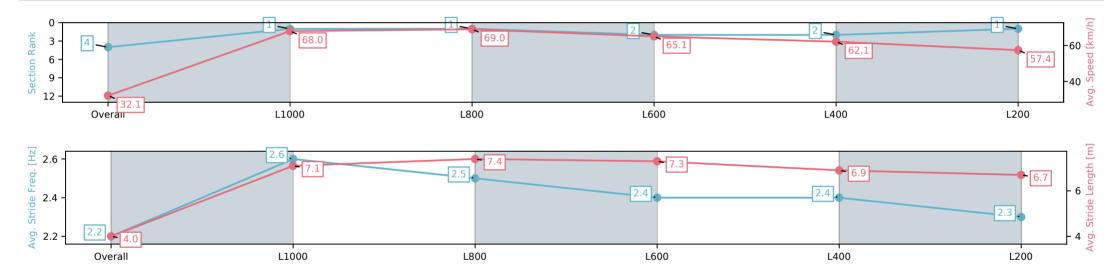
Race 3: Canadian Club Class One Handicap - 1050m

13 December 2024 - 4:10PM

Track Rating: Good 4, Weather: Fine, Rail Position: +11m Entire



Section Overall L1000 L800 L600 L400 L200 Section Times 1:02.14 [4] (0:05.61) 0:56.53 [1] (0:10.59) 0:45.94 [1] (0:10.52) 0:35.42 [2] (0:11.24) 0:24.18 [2] (0:11.63) 0:12.55 [1] (0:12.55) Average Speed [km/h] 32.1 68.0 69.0 65.1 62.1 57.4 Top Speed [km/h] 58.3 71.6 71.3 66.7 63.9 60.5 Avg. Dist. to Rail [m] 3.8 1.2 1.8 3.1 4.3 4.9 Avg. Stride Freq. [Hz] 2.2 2.6 2.5 2.4 2.4 2.3 Avg. Stride Length [m] 4.0 7.1 7.4 7.3 6.9 6.7							
Section Times (0:05.61) (0:10.59) (0:10.52) (0:11.24) (0:11.63) (0:12.55) Average Speed [km/h] 32.1 68.0 69.0 65.1 62.1 57.4 Top Speed [km/h] 58.3 71.6 71.3 66.7 63.9 60.5 Avg. Dist. to Rail [m] 3.8 1.2 1.8 3.1 4.3 4.9 Avg. Stride Freq. [Hz] 2.2 2.6 2.5 2.4 2.4 2.4 2.3	Section	Overall	L1000	L800	L600	L400	L200
Top Speed [km/h] 58.3 71.6 71.3 66.7 63.9 60.5 Avg. Dist. to Rail [m] 3.8 1.2 1.8 3.1 4.3 4.9 Avg. Stride Freq. [Hz] 2.2 2.6 2.5 2.4 2.4 2.3	Section Times						
Avg. Dist. to Rail [m] 3.8 1.2 1.8 3.1 4.3 4.9 Avg. Stride Freq. [Hz] 2.2 2.6 2.5 2.4 2.4 2.3	Average Speed [km/h]	32.1	68.0	69.0	65.1	62.1	57.4
Avg. Stride Freq. [Hz] 2.2 2.6 2.5 2.4 2.4 2.3	Top Speed [km/h]	58.3	71.6	71.3	66.7	63.9	60.5
	Avg. Dist. to Rail [m]	3.8	1.2	1.8	3.1	4.3	4.9
Avg. Stride Length [m] 4.0 7.1 7.4 7.3 6.9 6.7	Avg. Stride Freq. [Hz]	2.2	2.6	2.5	2.4	2.4	2.3
	Avg. Stride Length [m]	4.0	7.1	7.4	7.3	6.9	6.7

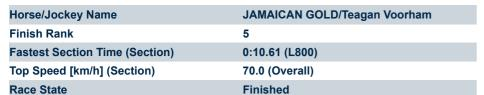




] Ranking at each section and finish

:--.- No data available at this section







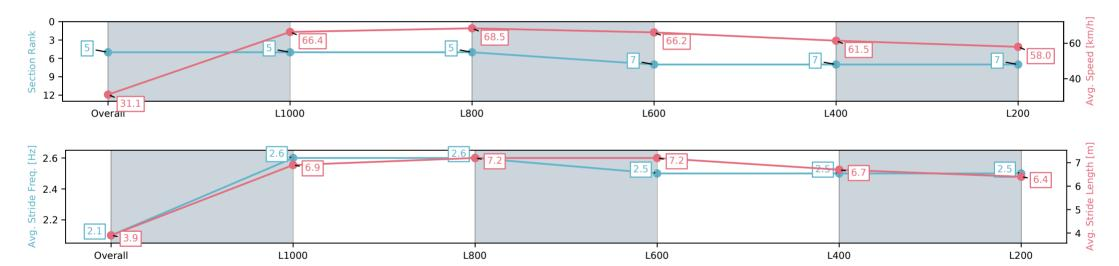
Race 3: Canadian Club Class One Handicap - 1050m

13 December 2024 - 4:10PM



Track Rating: Good 4, Weather: Fine, Rail Position: +11m Entire

Section Overall L1000 L800 L600 L400 L200 Section Times 1:02.40 [5] (0:05.81) 0:56.59 [5] (0:10.84) 0:45.75 [5] (0:10.61) 0:35.14 [7] (0:10.96) 0:24.18 [7] (0:11.77) 0:12.41 [7] (0:12.41) Average Speed [km/h] 31.1 66.4 68.5 66.2 61.5 58.0 Top Speed [km/h] 55.5 70.0 69.6 67.2 64.4 60.8 Avg. Dist. to Rail [m] 6.3 2.0 1.8 1.4 6.2 8.4 Avg. Stride Freq. [Hz] 2.1 2.6 2.6 2.5 2.5 2.5 Avg. Stride Length [m] 3.9 6.9 7.2 7.2 6.7 6.4							
Section Times (0:05.81) (0:10.84) (0:10.61) (0:10.96) (0:11.77) (0:12.41) Average Speed [km/h] 31.1 66.4 68.5 66.2 61.5 58.0 Top Speed [km/h] 55.5 70.0 69.6 67.2 64.4 60.8 Avg. Dist. to Rail [m] 6.3 2.0 1.8 1.4 6.2 8.4 Avg. Stride Freq. [Hz] 2.1 2.6 2.6 2.5 2.5 2.5	Section	Overall	L1000	L800	L600	L400	L200
Top Speed [km/h] 55.5 70.0 69.6 67.2 64.4 60.8 Avg. Dist. to Rail [m] 6.3 2.0 1.8 1.4 6.2 8.4 Avg. Stride Freq. [Hz] 2.1 2.6 2.6 2.5 2.5 2.5	Section Times						
Avg. Dist. to Rail [m] 6.3 2.0 1.8 1.4 6.2 8.4 Avg. Stride Freq. [Hz] 2.1 2.6 2.6 2.5 2.5 2.5 2.5	Average Speed [km/h]	31.1	66.4	68.5	66.2	61.5	58.0
Avg. Stride Freq. [Hz] 2.1 2.6 2.6 2.5 2.5 2.5	Top Speed [km/h]	55.5	70.0	69.6	67.2	64.4	60.8
	Avg. Dist. to Rail [m]	6.3	2.0	1.8	1.4	6.2	8.4
Avg. Stride Length [m] 3.9 6.9 7.2 7.2 6.7 6.4	Avg. Stride Freq. [Hz]	2.1	2.6	2.6	2.5	2.5	2.5
	Avg. Stride Length [m]	3.9	6.9	7.2	7.2	6.7	6.4





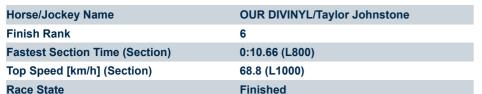
] Ranking at each section and finish

:--.- No data available at this section

NA No data available



Page 6/11





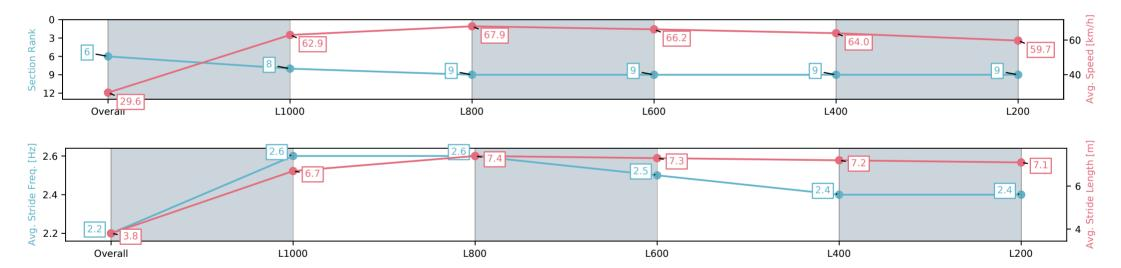
Race 3: Canadian Club Class One Handicap - 1050m

13 December 2024 - 4:10PM

Track Rating: Good 4, Weather: Fine, Rail Position: +11m Entire



Section	Overall	L1000	L800	L600	L400	L200
Section Times	1:02.42 [6] (0:06.07)	0:56.35 [8] (0:11.45)	0:44.90 [9] (0:10.66)	0:34.24 [9] (0:10.87)	0:23.37 [9] (0:11.30)	0:12.07 [9] (0:12.07)
Average Speed [km/h]	29.6	62.9	67.9	66.2	64.0	59.7
Top Speed [km/h]	53.1	68.6	68.8	67.5	64.9	64.2
Avg. Dist. to Rail [m]	9.9	3.9	1.3	0.3	4.3	5.1
Avg. Stride Freq. [Hz]	2.2	2.6	2.6	2.5	2.4	2.4
Avg. Stride Length [m]	3.8	6.7	7.4	7.3	7.2	7.1

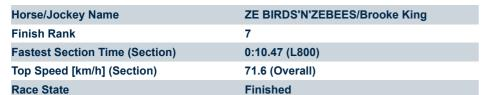




] Ranking at each section and finish

:--.- No data available at this section







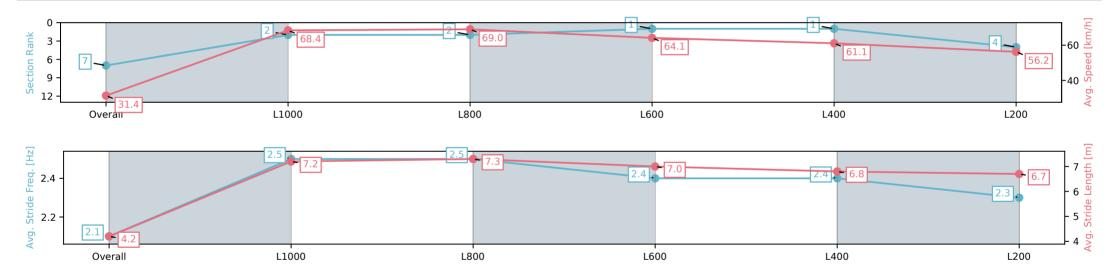
Race 3: Canadian Club Class One Handicap - 1050m

13 December 2024 - 4:10PM

Track Rating: Good 4, Weather: Fine, Rail Position: +11m Entire



Section	Overall	L1000	L800	L600	L400	L200
Section Times	1:02.53 [7] (0:05.69)	0:56.84 [2] (0:10.54)	0:46.30 [2] (0:10.47)	0:35.83 [1] (0:11.24)	0:24.59 [1] (0:11.78)	0:12.81 [4] (0:12.81)
Average Speed [km/h]	31.4	68.4	69.0	64.1	61.1	56.2
Top Speed [km/h]	59.6	71.6	71.6	66.4	62.6	60.1
Avg. Dist. to Rail [m]	2.9	1.0	0.6	0.2	1.4	1.3
Avg. Stride Freq. [Hz]	2.1	2.5	2.5	2.4	2.4	2.3
Avg. Stride Length [m]	4.2	7.2	7.3	7.0	6.8	6.7

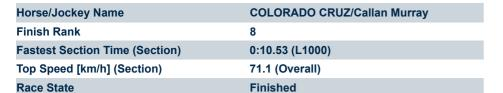




] Ranking at each section and finish

:--.- No data available at this section







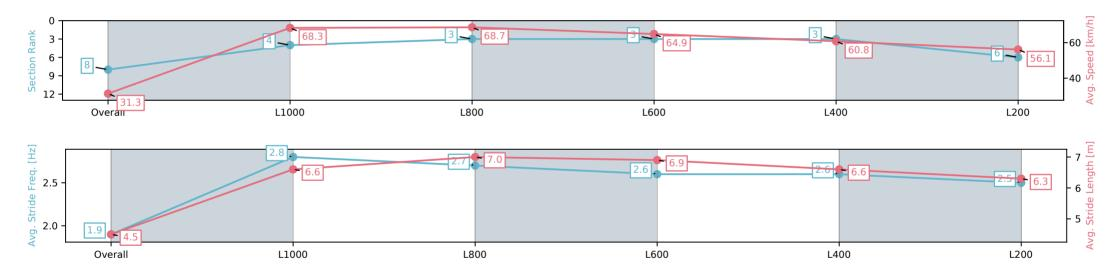
Race 3: Canadian Club Class One Handicap - 1050m

13 December 2024 - 4:10PM

Track Rating: Good 4, Weather: Fine, Rail Position: +11m Entire



Section	Overall	L1000	L800	L600	L400	L200
Section Times	1:02.76 [8] (0:05.74)	0:57.02 [4] (0:10.53)	0:46.49 [3] (0:10.56)	0:35.93 [3] (0:11.20)	0:24.73 [3] (0:11.90)	0:12.83 [6] (0:12.83)
Average Speed [km/h]	31.3	68.3	68.7	64.9	60.8	56.1
Top Speed [km/h]	59.5	71.1	70.9	67.2	63.1	58.6
Avg. Dist. to Rail [m]	7.5	3.3	1.6	1.7	3.9	5.2
Avg. Stride Freq. [Hz]	1.9	2.8	2.7	2.6	2.6	2.5
Avg. Stride Length [m]	4.5	6.6	7.0	6.9	6.6	6.3

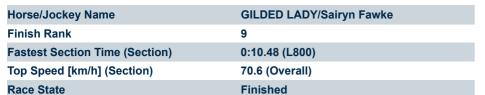




] Ranking at each section and finish

:--.- No data available at this section







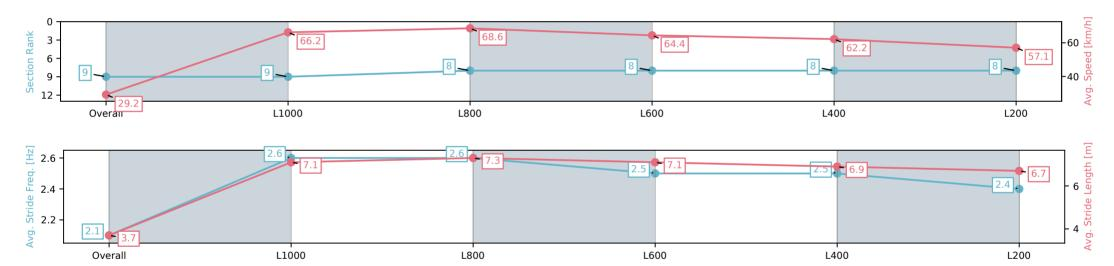
Race 3: Canadian Club Class One Handicap - 1050m

13 December 2024 - 4:10PM

Track Rating: Good 4, Weather: Fine, Rail Position: +11m Entire



Overall	L1000	L800	L600	L400	L200
1:02.93 [9] (0:06.19)	0:56.74 [9] (0:10.88)	0:45.86 [8] (0:10.48)	0:35.38 [8] (0:11.17)	0:24.21 [8] (0:11.57)	0:12.63 [8] (0:12.63)
29.2	66.2	68.6	64.4	62.2	57.1
54.9	70.6	70.5	67.8	63.2	61.5
7.7	0.6	0.3	0.5	1.9	2.3
2.1	2.6	2.6	2.5	2.5	2.4
3.7	7.1	7.3	7.1	6.9	6.7
	1:02.93 [9] (0:06.19) 29.2 54.9 7.7 2.1	1:02.93 [9] 0:56.74 [9] (0:06.19) (0:10.88) 29.2 66.2 54.9 70.6 7.7 0.6 2.1 2.6	1:02.93 [9] 0:56.74 [9] 0:45.86 [8] (0:06.19) (0:10.88) (0:10.48) 29.2 66.2 68.6 54.9 70.6 70.5 7.7 0.6 0.3 2.1 2.6 2.6	1:02.93 [9] 0:56.74 [9] 0:45.86 [8] 0:35.38 [8] (0:06.19) (0:10.88) (0:10.48) (0:11.17) 29.2 66.2 68.6 64.4 54.9 70.6 70.5 67.8 7.7 0.6 0.3 0.5 2.1 2.6 2.6 2.5	1:02.93 [9] 0:56.74 [9] 0:45.86 [8] 0:35.38 [8] 0:24.21 [8] (0:06.19) (0:10.88) (0:10.48) (0:11.17) (0:11.57) 29.2 66.2 68.6 64.4 62.2 54.9 70.6 70.5 67.8 63.2 7.7 0.6 0.3 0.5 1.9 2.1 2.6 2.6 2.5 2.5

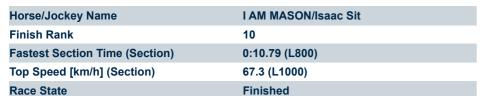




] Ranking at each section and finish

:--.- No data available at this section







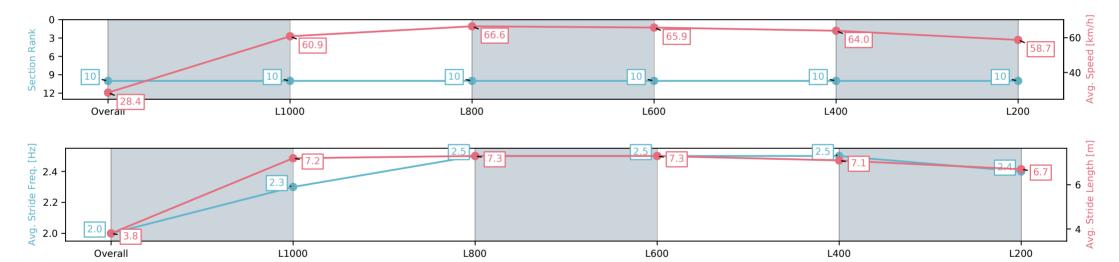
Race 3: Canadian Club Class One Handicap - 1050m

13 December 2024 - 4:10PM

Track Rating: Good 4, Weather: Fine, Rail Position: +11m Entire



Section	Overall	L1000	L800	L600	L400	L200
Section Times	1:03.31 [10] (0:06.32)	0:56.99 [10] (0:11.86)	0:45.13 [10] (0:10.79)	0:34.34 [10] (0:10.81)	0:23.53 [10] (0:11.27)	0:12.26 [10] (0:12.26)
Average Speed [km/h]	28.4	60.9	66.6	65.9	64.0	58.7
Top Speed [km/h]	51.4	64.9	67.3	66.8	65.3	62.9
Avg. Dist. to Rail [m]	10.0	3.8	0.6	2.2	6.5	12.0
Avg. Stride Freq. [Hz]	2.0	2.3	2.5	2.5	2.5	2.4
Avg. Stride Length [m]	3.8	7.2	7.3	7.3	7.1	6.7





] Ranking at each section and finish

:--.- No data available at this section

