Morphettville SA



Race 2: The Fotobase Group Maiden Plate - 1200m

13 December 2024 - 3:30PM

Track Rating: Good 4, Weather: Fine, Rail Position: +11m Entire



Section Field Time	es						Overall 1:10.32 (0:13.60)	L1000 0:56.71 (0:10.57)	L800 0:46.13 (0:10.86)	L600 0:35.27 (0:11.12)	L400 0:24.15 (0:11.66)	L200 0:12.49 (0:12.49)		
Position	#	Horse/Jockey	Barrier	Top Speed [km/h]	Fastest Section	First 400m							Margin	Distance Travelled From Winner [m]
1	1	BAD DETECTIVE	4	69.1	0:10.60	0:24.23	1:10.32	0:56.69 [3]	0:46.09 [3]	0:35.20 [3]	0:24.02 [3]	0:12.28 [3]	1:10.32	
		Emily Finnegan		1200-1000	1000-800		(0:13.63)	(0:10.60)	(0:10.89)	(0:11.18)	(0:11.74)	(0:12.28)		
2	5	BROWN NOSE DAY GAL	3	69.2	0:10.54	0:24.50	1:10.45	0:56.49 [7]	0:45.95 [8]	0:34.91 [8]	0:23.54 [8]	0:12.02 [5]	0.79L	-2
		Brooke King		1200-1000	1000-800		(0:13.96)	(0:10.54)	(0:11.04)	(0:11.37)	(0:11.52)	(0:12.02)		
3	8	GREENIDGE	6	69.8	0:10.62	0:24.22	1:10.47	0:56.87 [1]	0:46.25 [2]	0:35.43 [1]	0:24.28 [2]	0:12.65 [1]	0.93L	-2
		Jacob Opperman		1200-1000	1000-800		(0:13.60)	(0:10.62)	(0:10.82)	(0:11.15)	(0:11.63)	(0:12.65)		
4	12	THE INDIGO FALCON	7	69.4	0:10.53	0:24.38	1:10.85	0:57.00 [6]	0:46.47 [5]	0:35.52 [4]	0:24.23 [4]	0:12.52 [4]	3.31L	+1
		Alan Lai		1200-1000	1000-800		(0:13.85)	(0:10.53)	(0:10.95)	(0:11.28)	(0:11.71)	(0:12.52)		
5	7	FANCY SHOULDER	8	69.0	0:10.56	0:24.18	1:10.96	0:57.35 [2]	0:46.78 [1]	0:35.87 [2]	0:24.80 [1]	0:13.04 [2]	3.97L	-3
		Felicity Atkinson		1200-1000	1000-800		(0:13.61)	(0:10.56)	(0:10.91)	(0:11.07)	(0:11.76)	(0:13.04)		
6	3	SWISSTA	11	69.8	0:10.41	0:24.54	1:11.01	0:56.88 [9]	0:46.47 [9]	0:35.50 [7]	0:24.31 [5]	0:12.51 [6]	4.28L	+1
		Sairyn Fawke		1200-1000	1000-800		(0:14.13)	(0:10.41)	(0:10.97)	(0:11.19)	(0:11.80)	(0:12.51)		
7	9	MISS RUBICK	1	68.0	0:10.76	0:25.12	1:11.39	0:57.03 [11]	0:46.27 [11]	0:35.25 [11]	0:23.79 [11]	0:12.28 [8]	6.69L	+2
		Matthew Chadwick		1200-1000	1000-800		(0:14.36)	(0:10.76)	(0:11.02)	(0:11.46)	(0:11.51)	(0:12.28)		
8	6	CALL OUT FEE	10	71.4	0:10.28	0:24.42	1:11.74	0:57.61 [10]	0:47.32 [6]	0:36.36 [6]	0:24.94 [6]	0:12.77 [7]	8.85L	+5
		Monika Wolanin		1200-1000	1000-800		(0:14.13)	(0:10.28)	(0:10.96)	(0:11.42)	(0:12.17)	(0:12.77)		
9	10	PETITE PUISSANCE	9	68.5	0:10.67	0:24.79	1:13.34	0:59.22 [8]	0:48.55 [10]	0:37.48 [10]	0:25.81 [10]	0:13.59 [11]	18.85L	-3
		Dom Tourneur		1200-1000	1000-800		(0:14.12)	(0:10.67)	(0:11.07)	(0:11.67)	(0:12.22)	(0:13.59)		
10	4	THE PROPHET'S HAND	2	68.4	0:10.67	0:24.37	1:13.42	0:59.72 [4]	0:49.05 [4]	0:38.09 [5]	0:26.53 [7]	0:14.16 [10]	19.37L	-2
		Callan Murray		1200-1000	1000-800		(0:13.70)	(0:10.67)	(0:10.96)	(0:11.56)	(0:12.37)	(0:14.16)		

Scratched: Novela (#2)

Report Created: Fri 13 December 2024 16:17:19 GMT+11 (Note: Timing is based on positional data)

[] Position in running at each section and finish

-:--.- No data available at this section NA No data available

Background shading for fastest section

Saddle cloth number

DNF Did not finish

DNT Did not track



Morphettville SA



Race 2: The Fotobase Group Maiden Plate - 1200m

13 December 2024 - 3:30PM

Track Rating: Good 4, Weather: Fine, Rail Position: +11m Entire



Section Field Time	es						Overall 1:10.32 (0:13.60)	L1000 0:56.71 (0:10.57)	L800 0:46.13 (0:10.86)	L600 0:35.27 (0:11.12)	L400 0:24.15 (0:11.66)	L200 0:12.49 (0:12.49)		
Position	#	Horse/Jockey	Barrier	Top Speed [km/h]	Fastest Section	First 400m							Margin	Distance Travelled From Winner [m]
11	11	SPURIER	5	68.4	0:10.66	0:24.48	1:15.05	1:01.23 [5]	0:50.57 [7]	0:39.29 [9]	0:27.80 [9]	0:15.92 [9]	29.58L	+0
		Alana Livesey		1200-1000	1000-800		(0:13.82)	(0:10.66)	(0:11.28)	(0:11.49)	(0:11.88)	(0:15.92)		

Scratched: Novela (#2)

Report Created: Fri 13 December 2024 16:17:19 GMT+11 (Note: Timing is based on positional data)

[] Position in running at each section and finish

-:--.- No data available at this section NA No data available

No data available
Background shading for fastest section

Saddle cloth number

DNF Did not finish

DNT Did not track



Horse/Jockey Name	BAD DETECTIVE/Emily Finnegan
Finish Rank	1
Fastest Section Time (Section)	0:10.60 (L1000)
Top Speed [km/h] (Section)	69.1 (Overall)
Race State	Finished



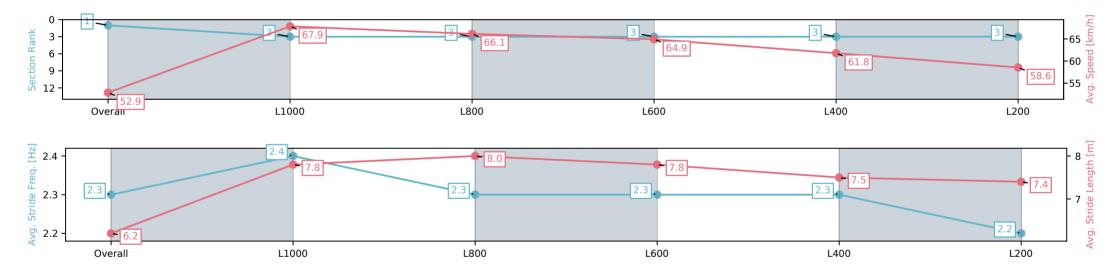
Race 2: The Fotobase Group Maiden Plate - 1200m

13 December 2024 - 3:30PM



Track Rating: Good 4, Weather: Fine, Rail Position: +11m Entire

Overall	L1000	L800	L600	L400	L200
1:10.32 [1] (0:13.63)	0:56.69 [3] (0:10.60)	0:46.09 [3] (0:10.89)	0:35.20 [3] (0:11.18)	0:24.02 [3] (0:11.74)	0:12.28 [3] (0:12.28)
52.9	67.9	66.1	64.9	61.8	58.6
67.7	69.1	66.7	66.7	62.6	60.5
2.6	0.2	0.2	1.7	4.6	4.7
2.3	2.4	2.3	2.3	2.3	2.2
6.2	7.8	8.0	7.8	7.5	7.4
	1:10.32 [1] (0:13.63) 52.9 67.7 2.6 2.3	1:10.32 [1] 0:56.69 [3] (0:10.60) 52.9 67.9 67.7 69.1 2.6 0.2 2.3 2.4	1:10.32 [1] 0:56.69 [3] 0:46.09 [3] (0:13.63) (0:10.60) (0:10.89) 52.9 67.9 66.1 67.7 69.1 66.7 2.6 0.2 0.2 2.3 2.4 2.3	1:10.32 [1] 0:56.69 [3] 0:46.09 [3] 0:35.20 [3] (0:13.63) (0:10.60) (0:10.89) (0:11.18) 52.9 67.9 66.1 64.9 67.7 69.1 66.7 66.7 2.6 0.2 0.2 1.7 2.3 2.4 2.3 2.3	1:10.32 [1] 0:56.69 [3] 0:46.09 [3] 0:35.20 [3] 0:24.02 [3] (0:13.63) (0:10.60) (0:10.89) (0:11.18) (0:11.74) 52.9 67.9 66.1 64.9 61.8 67.7 69.1 66.7 66.7 62.6 2.6 0.2 0.2 1.7 4.6 2.3 2.4 2.3 2.3 2.3





] Ranking at each section and finish

:--.- No data available at this section



Horse/Jockey Name	BROWN NOSE DAY GAL/Brooke King
Finish Rank	2
Fastest Section Time (Section)	0:10.54 (L1000)
Top Speed [km/h] (Section)	69.2 (Overall)
Race State	Finished



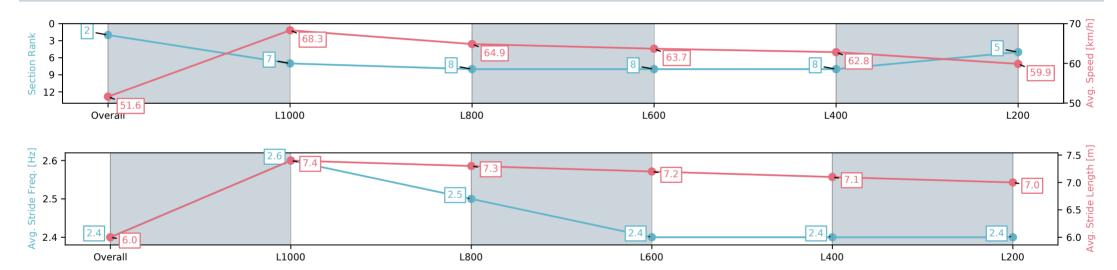
Race 2: The Fotobase Group Maiden Plate - 1200m

13 December 2024 - 3:30PM





Section Overall L1000 L800 L600 L400 L200 Section Times 1:10.45 [2] (0:13.96) 0:56.49 [7] (0:10.54) 0:45.95 [8] (0:11.04) 0:34.91 [8] (0:11.37) 0:23.54 [8] (0:11.52) 0:12.02 [5] (0:12.02) Average Speed [km/h] 51.6 68.3 64.9 63.7 62.8 59.9 Top Speed [km/h] 68.1 69.2 67.2 64.9 64.2 62.4 Avg. Dist. to Rail [m] 2.1 0.3 0.9 1.2 4.2 1.8 Avg. Stride Freq. [Hz] 2.4 2.6 2.5 2.4 2.4 2.4 Avg. Stride Length [m] 6.0 7.4 7.3 7.2 7.1 7.0							
Section Times (0:13.96) (0:10.54) (0:11.04) (0:11.37) (0:11.52) (0:12.02) Average Speed [km/h] 51.6 68.3 64.9 63.7 62.8 59.9 Top Speed [km/h] 68.1 69.2 67.2 64.9 64.2 62.4 Avg. Dist. to Rail [m] 2.1 0.3 0.9 1.2 4.2 1.8 Avg. Stride Freq. [Hz] 2.4 2.6 2.5 2.4 2.4 2.4	Section	Overall	L1000	L800	L600	L400	L200
Top Speed [km/h] 68.1 69.2 67.2 64.9 64.2 62.4 Avg. Dist. to Rail [m] 2.1 0.3 0.9 1.2 4.2 1.8 Avg. Stride Freq. [Hz] 2.4 2.6 2.5 2.4 2.4 2.4	Section Times						
Avg. Dist. to Rail [m] 2.1 0.3 0.9 1.2 4.2 1.8 Avg. Stride Freq. [Hz] 2.4 2.6 2.5 2.4 2.4 2.4	Average Speed [km/h]	51.6	68.3	64.9	63.7	62.8	59.9
Avg. Stride Freq. [Hz] 2.4 2.6 2.5 2.4 2.4 2.4 2.4	Top Speed [km/h]	68.1	69.2	67.2	64.9	64.2	62.4
	Avg. Dist. to Rail [m]	2.1	0.3	0.9	1.2	4.2	1.8
Avg. Stride Length [m] 6.0 7.4 7.3 7.2 7.1 7.0	Avg. Stride Freq. [Hz]	2.4	2.6	2.5	2.4	2.4	2.4
	Avg. Stride Length [m]	6.0	7.4	7.3	7.2	7.1	7.0

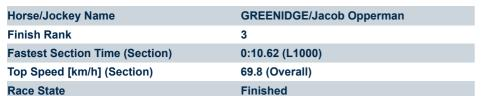




] Ranking at each section and finish

:--.- No data available at this section







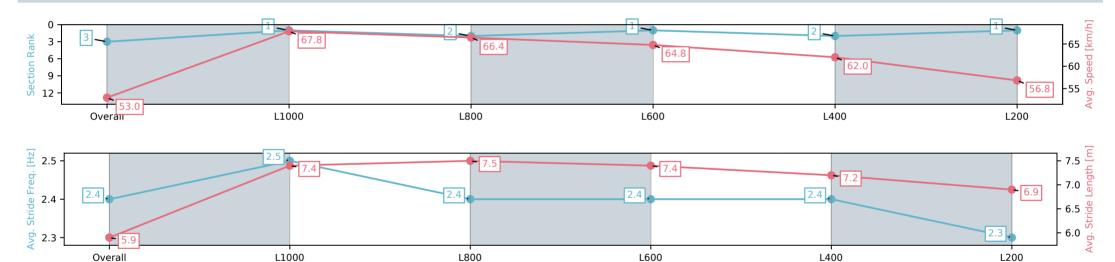
Race 2: The Fotobase Group Maiden Plate - 1200m

13 December 2024 - 3:30PM



Track Rating: Good 4, Weather: Fine, Rail Position: +11m Entire

Section	Overall	L1000	L800	L600	L400	L200
Section Times	1:10.47 [3] (0:13.60)	0:56.87 [1] (0:10.62)	0:46.25 [2] (0:10.82)	0:35.43 [1] (0:11.15)	0:24.28 [2] (0:11.63)	0:12.65 [1] (0:12.65)
Average Speed [km/h]	53.0	67.8	66.4	64.8	62.0	56.8
Top Speed [km/h]	69.8	69.0	68.6	66.1	64.3	60.3
Avg. Dist. to Rail [m]	4.9	2.4	0.4	0.6	1.2	2.2
Avg. Stride Freq. [Hz]	2.4	2.5	2.4	2.4	2.4	2.3
Avg. Stride Length [m]	5.9	7.4	7.5	7.4	7.2	6.9

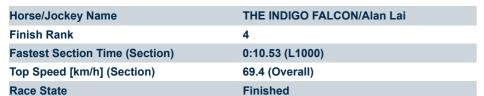




Ranking at each section and finish

:--.- No data available at this section







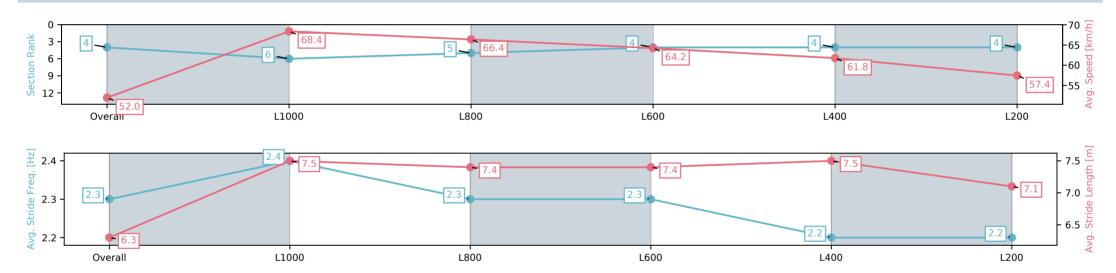
Race 2: The Fotobase Group Maiden Plate - 1200m

13 December 2024 - 3:30PM



Track Rating: Good 4, Weather: Fine, Rail Position: +11m Entire

Section	Overall	L1000	L800	L600	L400	L200
Section Times	1:10.85 [4] (0:13.85)	0:57.00 [6] (0:10.53)	0:46.47 [5] (0:10.95)	0:35.52 [4] (0:11.28)	0:24.23 [4] (0:11.71)	0:12.52 [4] (0:12.52)
Average Speed [km/h]	52.0	68.4	66.4	64.2	61.8	57.4
Top Speed [km/h]	69.3	69.4	68.5	65.7	62.5	60.6
Avg. Dist. to Rail [m]	6.3	3.8	2.3	1.7	3.7	5.1
Avg. Stride Freq. [Hz]	2.3	2.4	2.3	2.3	2.2	2.2
Avg. Stride Length [m]	6.3	7.5	7.4	7.4	7.5	7.1

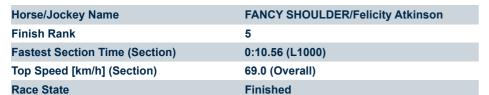




] Ranking at each section and finish

:--.- No data available at this section







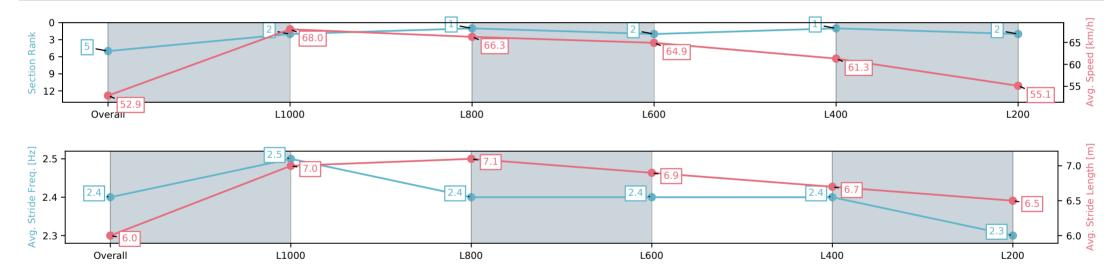
Race 2: The Fotobase Group Maiden Plate - 1200m

13 December 2024 - 3:30PM





Section	Overall	L1000	L800	L600	L400	L200
Section Times	1:10.96 [5] (0:13.61)	0:57.35 [2] (0:10.56)	0:46.78 [1] (0:10.91)	0:35.87 [2] (0:11.07)	0:24.80 [1] (0:11.76)	0:13.04 [2] (0:13.04)
Average Speed [km/h]	52.9	68.0	66.3	64.9	61.3	55.1
Top Speed [km/h]	68.9	69.0	67.3	66.1	62.9	58.8
Avg. Dist. to Rail [m]	6.3	2.3	0.4	0.3	1.4	1.6
Avg. Stride Freq. [Hz]	2.4	2.5	2.4	2.4	2.4	2.3
Avg. Stride Length [m]	6.0	7.0	7.1	6.9	6.7	6.5

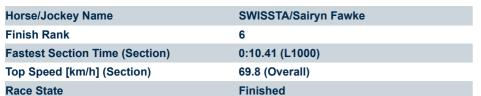




] Ranking at each section and finish

:--.- No data available at this section







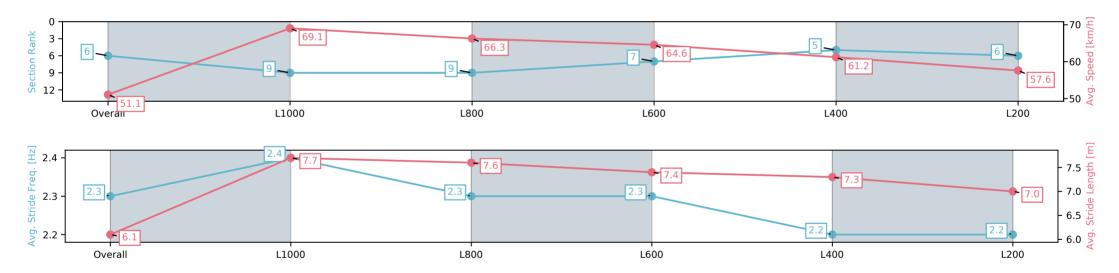
Race 2: The Fotobase Group Maiden Plate - 1200m

13 December 2024 - 3:30PM

Track Rating: Good 4, Weather: Fine, Rail Position: +11m Entire



Section Overall L1000 L800 L600 L400 L200 Section Times 1:11.01 [6] (0:14.13) 0:56.88 [9] (0:10.41) 0:46.47 [9] (0:10.97) 0:35.50 [7] (0:11.19) 0:24.31 [5] (0:12.51) 0:12.51 [6] (0:12.51) Average Speed [km/h] 51.1 69.1 66.3 64.6 61.2 57.6 Top Speed [km/h] 68.8 69.8 68.9 66.0 63.4 60.2 Avg. Dist. to Rail [m] 9.1 3.3 2.3 1.1 3.7 5.7 Avg. Stride Freq. [Hz] 2.3 2.4 2.3 2.3 2.2 2.2 Avg. Stride Length [m] 6.1 7.7 7.6 7.4 7.3 7.0							
Section Times (0:14.13) (0:10.41) (0:10.97) (0:11.19) (0:11.80) (0:12.51) Average Speed [km/h] 51.1 69.1 66.3 64.6 61.2 57.6 Top Speed [km/h] 68.8 69.8 68.9 66.0 63.4 60.2 Avg. Dist. to Rail [m] 9.1 3.3 2.3 1.1 3.7 5.7 Avg. Stride Freq. [Hz] 2.3 2.4 2.3 2.3 2.2 2.2	Section	Overall	L1000	L800	L600	L400	L200
Top Speed [km/h] 68.8 69.8 68.9 66.0 63.4 60.2 Avg. Dist. to Rail [m] 9.1 3.3 2.3 1.1 3.7 5.7 Avg. Stride Freq. [Hz] 2.3 2.4 2.3 2.3 2.2 2.2	Section Times						
Avg. Dist. to Rail [m] 9.1 3.3 2.3 1.1 3.7 5.7 Avg. Stride Freq. [Hz] 2.3 2.4 2.3 2.3 2.2 2.2	Average Speed [km/h]	51.1	69.1	66.3	64.6	61.2	57.6
Avg. Stride Freq. [Hz] 2.3 2.4 2.3 2.3 2.2 2.2	Top Speed [km/h]	68.8	69.8	68.9	66.0	63.4	60.2
	Avg. Dist. to Rail [m]	9.1	3.3	2.3	1.1	3.7	5.7
Avg. Stride Length [m] 6.1 7.7 7.6 7.4 7.3 7.0	Avg. Stride Freq. [Hz]	2.3	2.4	2.3	2.3	2.2	2.2
	Avg. Stride Length [m]	6.1	7.7	7.6	7.4	7.3	7.0

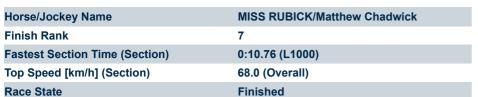




] Ranking at each section and finish

:--.- No data available at this section







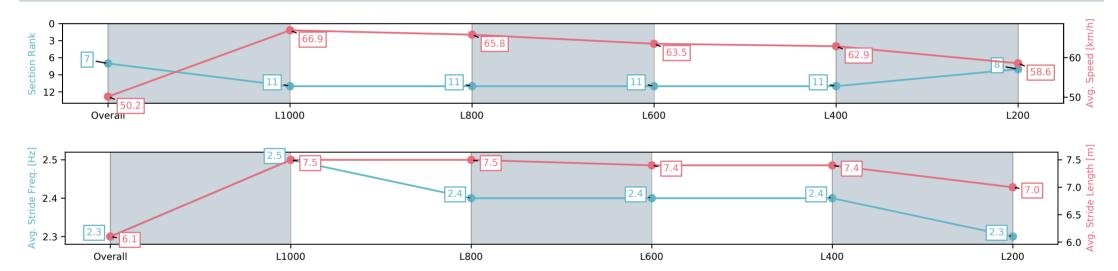
Race 2: The Fotobase Group Maiden Plate - 1200m

13 December 2024 - 3:30PM

Track Rating: Good 4, Weather: Fine, Rail Position: +11m Entire



Section	Overall	L1000	L800	L600	L400	L200
Section Times	1:11.39 [7] (0:14.36)	0:57.03 [11] (0:10.76)	0:46.27 [11] (0:11.02)	0:35.25 [11] (0:11.46)	0:23.79 [11] (0:11.51)	0:12.28 [8] (0:12.28)
Average Speed [km/h]	50.2	66.9	65.8	63.5	62.9	58.6
Top Speed [km/h]	66.4	68.0	67.2	66.0	64.0	61.9
Avg. Dist. to Rail [m]	1.3	1.0	1.5	2.2	4.3	5.3
Avg. Stride Freq. [Hz]	2.3	2.5	2.4	2.4	2.4	2.3
Avg. Stride Length [m]	6.1	7.5	7.5	7.4	7.4	7.0

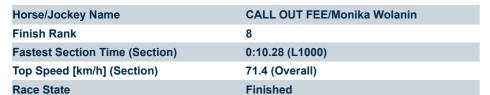




[] Ranking at each section and finish

:--.- No data available at this section







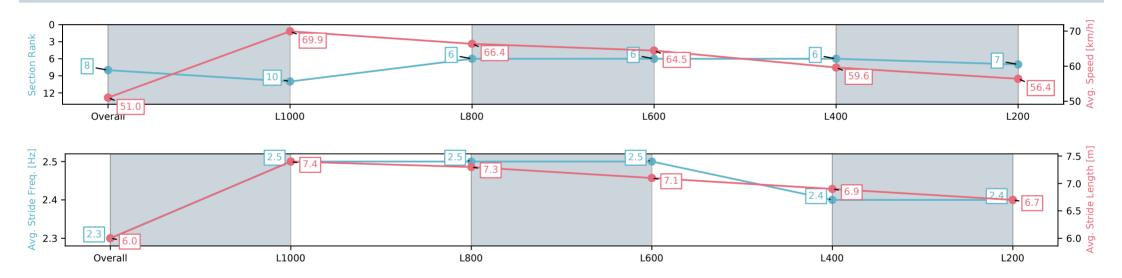
Race 2: The Fotobase Group Maiden Plate - 1200m



13 December 2024 - 3:30PM

Track Rating: Good 4, Weather: Fine, Rail Position: +11m Entire

Section	Overall	L1000	L800	L600	L400	L200
Section Times	1:11.74 [8] (0:14.13)	0:57.61 [10] (0:10.28)	0:47.32 [6] (0:10.96)	0:36.36 [6] (0:11.42)	0:24.94 [6] (0:12.17)	0:12.77 [7] (0:12.77)
Average Speed [km/h]	51.0	69.9	66.4	64.5	59.6	56.4
Top Speed [km/h]	70.6	71.4	69.2	66.1	61.8	58.7
Avg. Dist. to Rail [m]	8.7	4.7	2.5	4.4	6.6	7.3
Avg. Stride Freq. [Hz]	2.3	2.5	2.5	2.5	2.4	2.4
Avg. Stride Length [m]	6.0	7.4	7.3	7.1	6.9	6.7

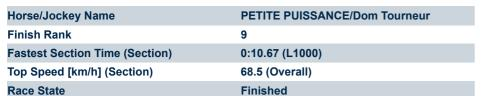




Ranking at each section and finish

:--.- No data available at this section







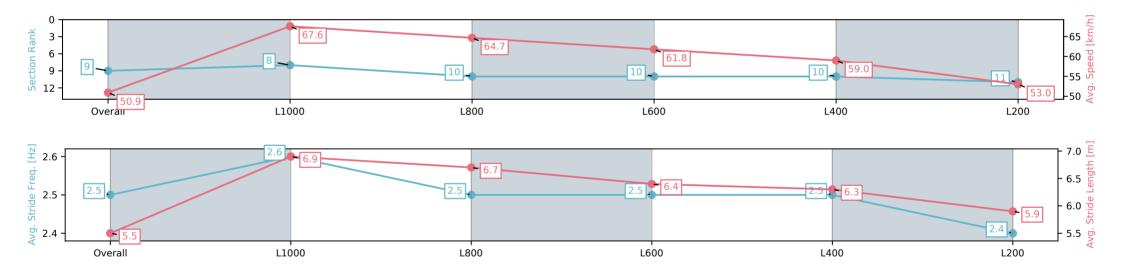
Race 2: The Fotobase Group Maiden Plate - 1200m

13 December 2024 - 3:30PM

Track Rating: Good 4, Weather: Fine, Rail Position: +11m Entire



Section	Overall	L1000	L800	L600	L400	L200
Section Times	1:13.34 [9] (0:14.12)	0:59.22 [8] (0:10.67)	0:48.55 [10] (0:11.07)	0:37.48 [10] (0:11.67)	0:25.81 [10] (0:12.22)	0:13.59 [11] (0:13.59)
Average Speed [km/h]	50.9	67.6	64.7	61.8	59.0	53.0
Top Speed [km/h]	67.4	68.5	66.8	63.4	60.2	56.7
Avg. Dist. to Rail [m]	5.6	0.8	1.1	1.9	1.8	1.3
Avg. Stride Freq. [Hz]	2.5	2.6	2.5	2.5	2.5	2.4
Avg. Stride Length [m]	5.5	6.9	6.7	6.4	6.3	5.9

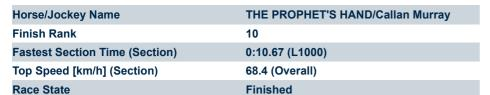




] Ranking at each section and finish

:--.- No data available at this section







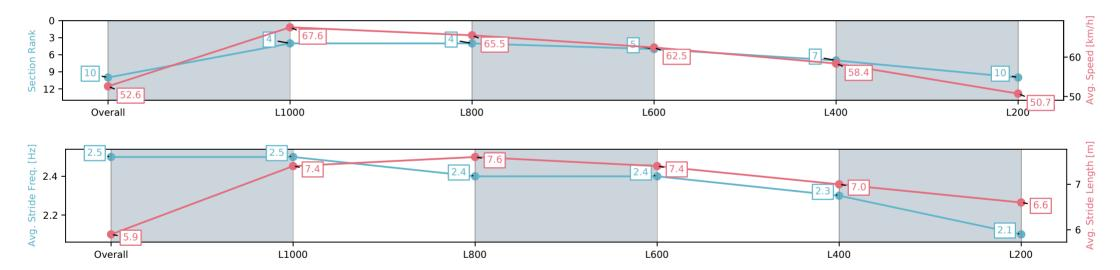
Race 2: The Fotobase Group Maiden Plate - 1200m

13 December 2024 - 3:30PM

Track Rating: Good 4, Weather: Fine, Rail Position: +11m Entire



Section	Overall	L1000	L800	L600	L400	L200
Section Times	1:13.42 [10] (0:13.70)	0:59.72 [4] (0:10.67)	0:49.05 [4] (0:10.96)	0:38.09 [5] (0:11.56)	0:26.53 [7] (0:12.37)	0:14.16 [10] (0:14.16)
Average Speed [km/h]	52.6	67.6	65.5	62.5	58.4	50.7
Top Speed [km/h]	68.1	68.4	67.7	66.0	61.0	55.5
Avg. Dist. to Rail [m]	1.3	0.9	0.2	0.8	2.2	3.8
Avg. Stride Freq. [Hz]	2.5	2.5	2.4	2.4	2.3	2.1
Avg. Stride Length [m]	5.9	7.4	7.6	7.4	7.0	6.6

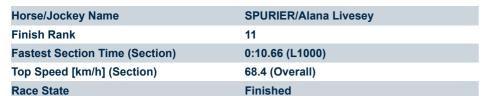




[] Ranking at each section and finish

:--.- No data available at this section







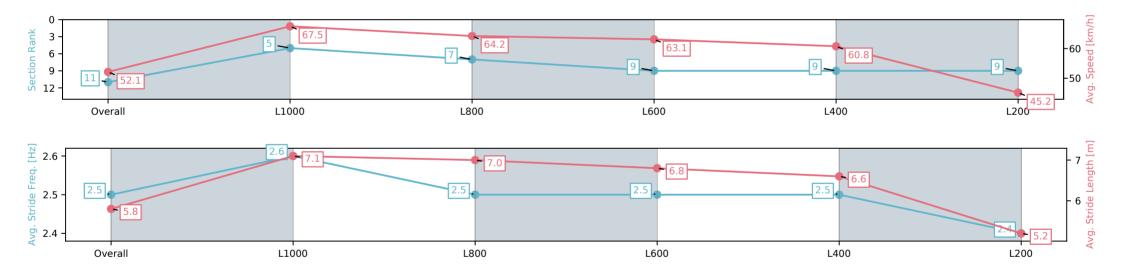
Race 2: The Fotobase Group Maiden Plate - 1200m

. 13 December 2024 - 3:30PM



Track Rating: Good 4, Weather: Fine, Rail Position: +11m Entire

Section	Overall	L1000	L800	L600	L400	L200
Section Times	1:15.05 [11] (0:13.82)	1:01.23 [5] (0:10.66)	0:50.57 [7] (0:11.28)	0:39.29 [9] (0:11.49)	0:27.80 [9] (0:11.88)	0:15.92 [9] (0:15.92)
Average Speed [km/h]	52.1	67.5	64.2	63.1	60.8	45.2
Top Speed [km/h]	67.1	68.4	67.0	64.2	62.7	56.7
Avg. Dist. to Rail [m]	3.7	1.5	1.5	1.4	2.7	4.4
Avg. Stride Freq. [Hz]	2.5	2.6	2.5	2.5	2.5	2.4
Avg. Stride Length [m]	5.8	7.1	7.0	6.8	6.6	5.2





[] Ranking at each section and finish

:--.- No data available at this section

