Morphettville Parks SA



16 November 2024 - 2:52PM

Track Rating: Good 4, Weather: Fine, Rail Position: True



Section Field Time	es						Overall 1:13.57 (0:16.18)	L1000 0:57.40 (0:10.96)	L800 0:46.44 (0:11.20)	L600 0:35.24 (0:11.59)	L400 0:23.66 (0:11.56)	L200 0:12.09 (0:12.09)		
Position	#	Horse/Jockey	Barrier	Top Speed [km/h]	Fastest Section	First 400m							Margin	Distance Travelled From Winner [m]
1	1	GREAT MAXIMUS	1	69.1	0:10.98	0:24.60	1:13.58	0:57.18 [4]	0:46.20 [4]	0:35.01 [4]	0:23.53 [2]	0:12.09 [1]	1:13.58	
		Jake Toeroek		1400-1200	1000-800		(0:16.40)	(0:10.98)	(0:11.19)	(0:11.48)	(0:11.44)	(0:12.09)		
2	7	SCHRODER'S MISTAKE	3	67.8	0:10.91	0:24.38	1:13.77	0:57.53 [2]	0:46.62 [2]	0:35.44 [1]	0:23.85 [1]	0:12.25 [2]	1.18L	-2
		Todd Pannell		1400-1200	1000-800		(0:16.24)	(0:10.91)	(0:11.18)	(0:11.59)	(0:11.60)	(0:12.25)		
3	5	MORRIS MINOR	2	68.2	0:10.90	0:24.66	1:14.01	0:57.47 [5]	0:46.57 [5]	0:35.44 [3]	0:23.72 [4]	0:12.09 [3]	2.69L	-1
		Alana Livesey		1400-1200	1000-800		(0:16.54)	(0:10.90)	(0:11.13)	(0:11.72)	(0:11.63)	(0:12.09)		
4	4	SPARKUP	6	66.3	0:11.15	0:25.22	1:14.71	0:57.86 [6]	0:46.69 [7]	0:35.54 [7]	0:23.92 [7]	0:12.26 [5]	7.05L	-6
		Ben Price		1400-1200	800-600		(0:16.85)	(0:11.17)	(0:11.15)	(0:11.62)	(0:11.66)	(0:12.26)		
5	3	ONE LONG DAY	7	67.6	0:10.97	0:25.06	1:15.11	0:58.26 [7]	0:47.29 [6]	0:36.28 [6]	0:24.70 [6]	0:12.67 [4]	9.53L	+4
		Lachlan Neindorf		1400-1200	1000-800		(0:16.85)	(0:10.97)	(0:11.01)	(0:11.57)	(0:12.03)	(0:12.67)		
6	6	OVERSTATED	4	68.2	0:10.98	0:24.60	1:15.72	0:59.34 [3]	0:48.36 [3]	0:37.12 [5]	0:25.41 [5]	0:13.16 [6]	13.37L	+4
		Manoel Nunes		1400-1200	1000-800		(0:16.38)	(0:10.98)	(0:11.24)	(0:11.71)	(0:12.25)	(0:13.16)		
7	8	I'M KENNY	8	68.6	0:10.96	0:24.33	1:16.73	1:00.56 [1]	0:49.60 [1]	0:38.35 [2]	0:26.58 [3]	0:13.94 [7]	19.7L	+1
		Samuel Payne		1400-1200	1000-800		(0:16.17)	(0:10.96)	(0:11.25)	(0:11.77)	(0:12.64)	(0:13.94)		

Scratched: Come Along Jeffrey (#2)

RACINGSA

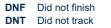
Report Created: Sat 16 November 2024 15:34:43 GMT+11 (Note: Timing is based on positional data)

[] Position in running at each section and finish ----- No data available at this section

NA No data available

Background shading for fastest section

Saddle cloth number





Horse/Jockey Name	GREAT MAXIMUS/Jake Toeroek
Finish Rank	1
Fastest Section Time (Section)	0:10.98 (L800)
Top Speed [km/h] (Section)	69.1 (Overall)
Race State	Finished



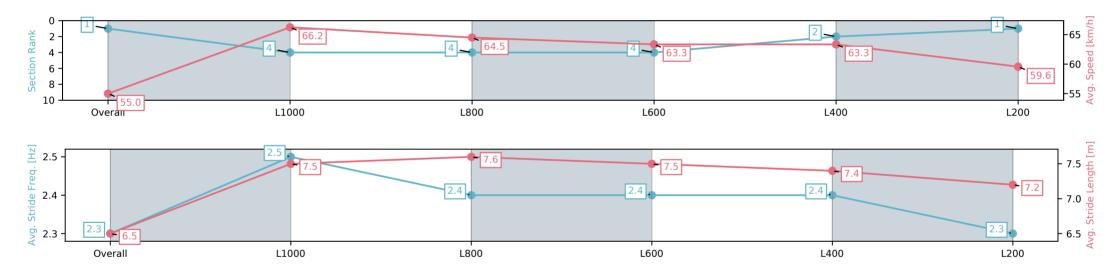
Race 4: Sportsbet Handicap - 1250m

16 November 2024 - 2:52PM



Track Rating: Good 4, Weather: Fine, Rail Position: True

Section	Overall	L1000	L800	L600	L400	L200
Section Times	1:13.58 [1] (0:16.40)	0:57.18 [4] (0:10.98)	0:46.20 [4] (0:11.19)	0:35.01 [4] (0:11.48)	0:23.53 [2] (0:11.44)	0:12.09 [1] (0:12.09)
Average Speed [km/h]	55.0	66.2	64.5	63.3	63.3	59.6
Top Speed [km/h]	69.1	67.6	65.6	64.8	64.3	63.4
Avg. Dist. to Rail [m]	1.4	2.0	1.6	1.8	2.6	3.1
Avg. Stride Freq. [Hz]	2.3	2.5	2.4	2.4	2.4	2.3
Avg. Stride Length [m]	6.5	7.5	7.6	7.5	7.4	7.2





[] Ranking at each section and finish

:--.- No data available at this section



Horse/Jockey Name	SCHRODER'S MISTAKE/Todd Pannell
Finish Rank	2
Fastest Section Time (Section)	0:10.91 (L800)
Top Speed [km/h] (Section)	67.8 (Overall)
Race State	Finished



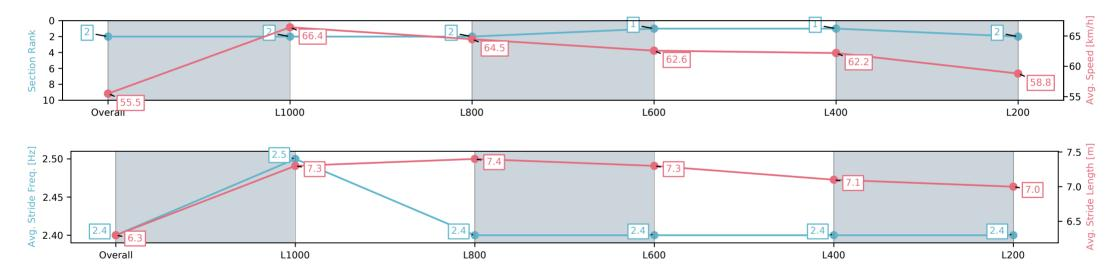
Race 4: Sportsbet Handicap - 1250m

16 November 2024 - 2:52PM



Track Rating: Good 4, Weather: Fine, Rail Position: True

Section	Overall	L1000	L800	L600	L400	L200
Section Times	1:13.77 [2] (0:16.24)	0:57.53 [2] (0:10.91)	0:46.62 [2] (0:11.18)	0:35.44 [1] (0:11.59)	0:23.85 [1] (0:11.60)	0:12.25 [2] (0:12.25)
Average Speed [km/h]	55.5	66.4	64.5	62.6	62.2	58.8
Top Speed [km/h]	67.5	67.8	65.9	64.3	63.1	63.1
Avg. Dist. to Rail [m]	2.8	1.3	0.9	1.3	1.6	1.9
Avg. Stride Freq. [Hz]	2.4	2.5	2.4	2.4	2.4	2.4
Avg. Stride Length [m]	6.3	7.3	7.4	7.3	7.1	7.0





[] Ranking at each section and finish

:--.- No data available at this section



Horse/Jockey Name	MORRIS MINOR/Alana Livesey
Finish Rank	3
Fastest Section Time (Section)	0:10.90 (L800)
Top Speed [km/h] (Section)	68.2 (Overall)
Race State	Finished



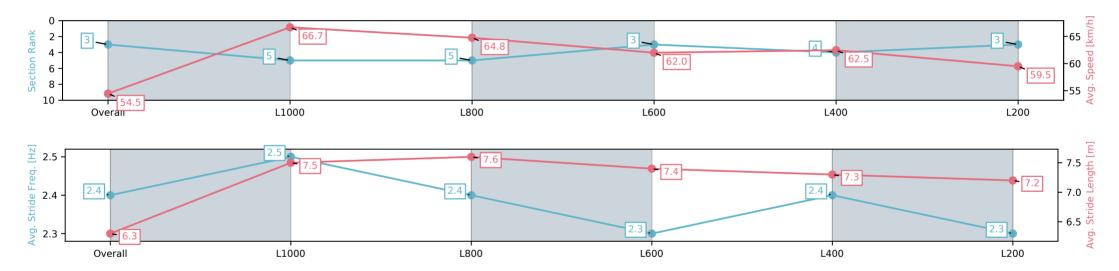
Race 4: Sportsbet Handicap - 1250m

16 November 2024 - 2:52PM



Track Rating: Good 4, Weather: Fine, Rail Position: True

Section	Overall	L1000	L800	L600	L400	L200
Section Times	1:14.01 [3] (0:16.54)	0:57.47 [5] (0:10.90)	0:46.57 [5] (0:11.13)	0:35.44 [3] (0:11.72)	0:23.72 [4] (0:11.63)	0:12.09 [3] (0:12.09)
Average Speed [km/h]	54.5	66.7	64.8	62.0	62.5	59.5
Top Speed [km/h]	68.2	68.1	65.4	63.4	63.4	62.3
Avg. Dist. to Rail [m]	2.5	1.7	0.7	1.8	3.5	3.9
Avg. Stride Freq. [Hz]	2.4	2.5	2.4	2.3	2.4	2.3
Avg. Stride Length [m]	6.3	7.5	7.6	7.4	7.3	7.2





[] Ranking at each section and finish

:--.- No data available at this section



Horse/Jockey Name	SPARKUP/Ben Price
Finish Rank	4
Fastest Section Time (Section)	0:11.15 (L600)
Top Speed [km/h] (Section)	66.3 (Overall)
Pace State	Finished



Race 4: Sportsbet Handicap - 1250m

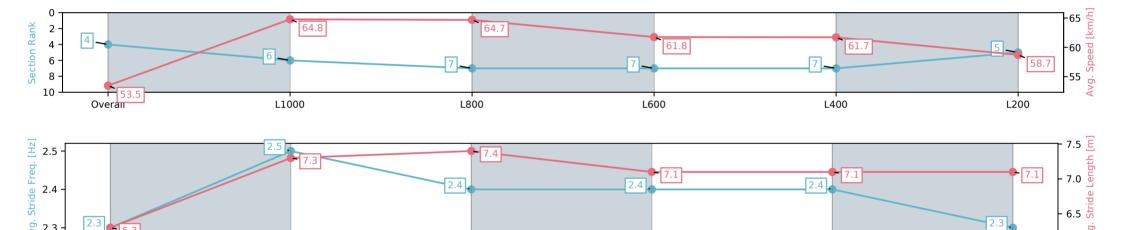


16 November 2024 - 2:52PM

L400

Track Rating: Good 4, Weather: Fine, Rail Position: True

Section	Overall	L1000	L800	L600	L400	L200
Section Times	1:14.71 [4] (0:16.85)	0:57.86 [6] (0:11.17)	0:46.69 [7] (0:11.15)	0:35.54 [7] (0:11.62)	0:23.92 [7] (0:11.66)	0:12.26 [5] (0:12.26)
Average Speed [km/h]	53.5	64.8	64.7	61.8	61.7	58.7
Top Speed [km/h]	66.3	65.9	65.8	63.2	63.3	61.4
Avg. Dist. to Rail [m]	3.4	0.9	0.5	0.4	0.5	1.2
Avg. Stride Freq. [Hz]	2.3	2.5	2.4	2.4	2.4	2.3
Avg. Stride Length [m]	6.3	7.3	7.4	7.1	7.1	7.1



L600

L800



L1000

[] Ranking at each section and finish

:--.- No data available at this section

Overall

NA No data available



L200

Horse/Jockey Name	ONE LONG DAY/Lachlan Neindorf
Finish Rank	5
Fastest Section Time (Section)	0:10.97 (L800)
Top Speed [km/h] (Section)	67.6 (Overall)
Race State	Finished



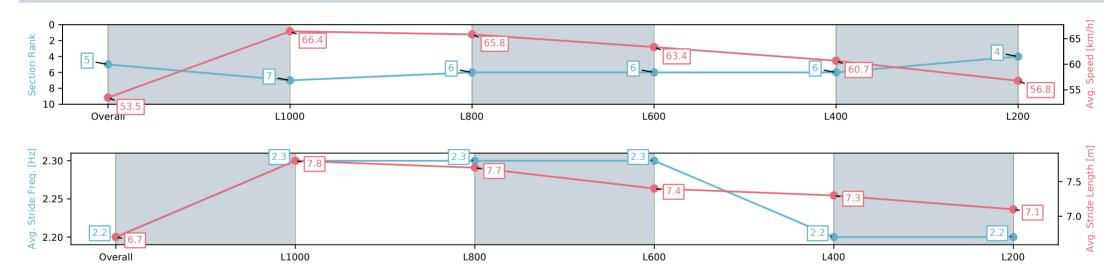
Race 4: Sportsbet Handicap - 1250m

16 November 2024 - 2:52PM



Track Rating: Good 4, Weather: Fine, Rail Position: True

Section	Overall	L1000	L800	L600	L400	L200
	1:15.11 [5]	0:58.26 [7]	0:47.29 [6]	0:36.28 [6]	0:24.70 [6]	0:12.67 [4]
Section Times	(0:16.85)	(0:10.97)	(0:11.01)	(0:11.57)	(0:12.03)	(0:12.67)
Average Speed [km/h]	53.5	66.4	65.8	63.4	60.7	56.8
Top Speed [km/h]	66.1	67.6	66.1	65.2	62.2	59.7
Avg. Dist. to Rail [m]	5.3	2.3	2.6	3.7	5.5	4.4
Avg. Stride Freq. [Hz]	2.2	2.3	2.3	2.3	2.2	2.2
Avg. Stride Length [m]	6.7	7.8	7.7	7.4	7.3	7.1





Ranking at each section and finish

:--.- No data available at this section



Horse/Jockey Name	OVERSTATED/Manoel Nunes
Finish Rank	6
Fastest Section Time (Section)	0:10.98 (L800)
Top Speed [km/h] (Section)	68.2 (Overall)
Race State	Finished



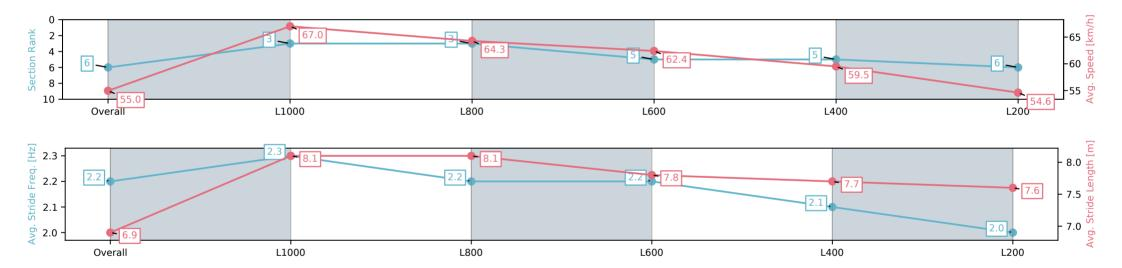
Race 4: Sportsbet Handicap - 1250m



16 November 2024 - 2:52PM

Track Rating: Good 4, Weather: Fine, Rail Position: True

Section	Overall	L1000	L800	L600	L400	L200
Section Times	1:15.72 [6] (0:16.38)	0:59.34 [3] (0:10.98)	0:48.36 [3] (0:11.24)	0:37.12 [5] (0:11.71)	0:25.41 [5] (0:12.25)	0:13.16 [6] (0:13.16)
Average Speed [km/h]	55.0	67.0	64.3	62.4	59.5	54.6
Top Speed [km/h]	67.9	68.2	65.8	64.3	60.9	58.4
Avg. Dist. to Rail [m]	4.2	3.9	2.6	2.6	5.0	3.6
Avg. Stride Freq. [Hz]	2.2	2.3	2.2	2.2	2.1	2.0
Avg. Stride Length [m]	6.9	8.1	8.1	7.8	7.7	7.6





[] Ranking at each section and finish

:--.- No data available at this section



Horse/Jockey Name	I'M KENNY/Samuel Payne
Finish Rank	7
Fastest Section Time (Section)	0:10.96 (L800)
Top Speed [km/h] (Section)	68.6 (Overall)
Paca Stata	Einichad



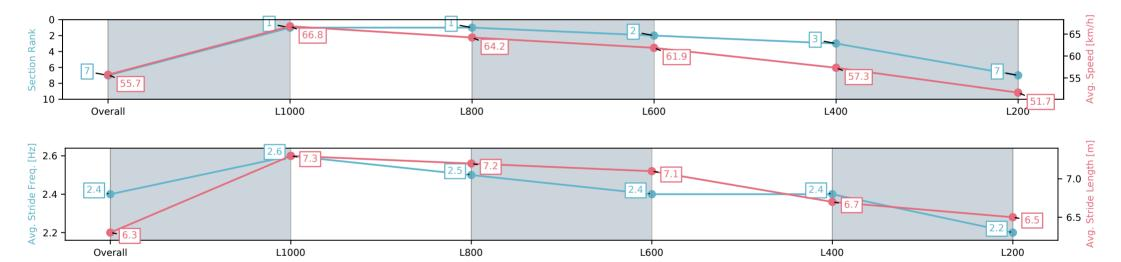
Race 4: Sportsbet Handicap - 1250m

16 November 2024 - 2:52PM



Track Rating: Good 4, Weather: Fine, Rail Position: True

Section	Overall	L1000	L800	L600	L400	L200
Section Times	1:16.73 [7] (0:16.17)	1:00.56 [1] (0:10.96)	0:49.60 [1] (0:11.25)	0:38.35 [2] (0:11.77)	0:26.58 [3] (0:12.64)	0:13.94 [7] (0:13.94)
Average Speed [km/h]	55.7	66.8	64.2	61.9	57.3	51.7
Top Speed [km/h]	67.9	68.6	65.7	63.2	60.0	54.9
Avg. Dist. to Rail [m]	6.1	3.0	1.5	2.2	2.9	4.3
Avg. Stride Freq. [Hz]	2.4	2.6	2.5	2.4	2.4	2.2
Avg. Stride Length [m]	6.3	7.3	7.2	7.1	6.7	6.5





[] Ranking at each section and finish

:--.- No data available at this section

NA No data available



Page 8/8