

## **Morphettville Parks SA**

Race 3: Sportsbet Jockey Watch Handicap (Heat of Sportsbet Viddora Series) - 1250m

16 November 2024 - 2:17PM

## Track Rating: Good 4, Weather: Fine, Rail Position: True



Section Field Time	es						Overall 1:14.00 (0:16.28)	L1000 0:57.72 (0:11.33)	L800 0:46.39 (0:11.80)	L600 0:34.59 (0:11.76)	L400 0:22.83 (0:11.06)	L200 0:11.77 (0:11.77)		
Position	#	Horse/Jockey	Barrier	Top Speed [km/h]	Fastest Section	First 400m							Margin	Distance Travelled From Winner [m]
1	8	GLOBAL TURN	4	67.6	0:10.95	0:25.41	1:14.00	0:56.95 [7]	0:45.67 [7]	0:34.01 [6]	0:22.72 [4]	0:11.77 [1]	1:14.00	
		Kayla Crowther		800-600	400-200		(0:17.05)	(0:11.28)	(0:11.66)	(0:11.28)	(0:10.95)	(0:11.77)		
2	6	TOSEN WATER	7	66.2	0:11.11	0:25.52	1:14.31	0:57.16 [8]	0:45.85 [8]	0:34.16 [8]	0:22.59 [8]	0:11.48 [5]	1.99L	-5
		Jacob Opperman		1400-1200	400-200		(0:17.15)	(0:11.31)	(0:11.69)	(0:11.56)	(0:11.11)	(0:11.48)		
3	3	WALK LIKE AN ANGEL	3	68.2	0:11.32	0:24.99	1:14.54	0:58.00 [3]	0:46.68 [2]	0:35.10 [2]	0:23.26 [3]	0:11.79 [4]	3.55L	+1
		Lachlan Neindorf		1400-1200	1000-800		(0:16.54)	(0:11.32)	(0:11.57)	(0:11.84)	(0:11.47)	(0:11.79)		
4	2	RUN LIKE HELL	5	66.3	0:11.27	0:24.96	1:14.58	0:58.17 [2]	0:46.64 [4]	0:34.94 [3]	0:23.35 [2]	0:12.08 [2]	3.8L	-8
		Todd Pannell	-	1400-1200	400-200		(0:16.41)	(0:11.53)	(0:11.70)	(0:11.59)	(0:11.27)	(0:12.08)	1	
5	1	RICH GINA	2	67.4	0:11.27	0:24.97	1:14.72	0:58.06 [4]	0:46.79 [3]	0:35.01 [4]	0:23.31 [5]	0:11.89 [6]	4.74L	-5
		Alan Lai		1400-1200	1000-800		(0:16.66)	(0:11.27)	(0:11.78)	(0:11.70)	(0:11.42)	(0:11.89)		
6	7	LAPILLI	6	67.8	0:11.34	0:24.62	1:14.78	0:58.51 [1]	0:47.17 [1]	0:35.37 [1]	0:23.61 [1]	0:12.15 [3]	5.1L	-5
		Manoel Nunes		1400-1200	1000-800		(0:16.27)	(0:11.34)	(0:11.80)	(0:11.76)	(0:11.46)	(0:12.15)		
7	4	GOTTA GO GURU	8	67.8	0:11.34	0:25.15	1:14.79	0:58.05 [5]	0:46.67 [5]	0:34.99 [5]	0:23.22 [6]	0:11.88 [7]	5.21L	-1
		Alana Livesey		1400-1200	400-200		(0:16.74)	(0:11.38)	(0:11.68)	(0:11.77)	(0:11.34)	(0:11.88)		
8	5	DANTELA	1	65.1	0:11.44	0:25.37	1:15.15	0:58.29 [6]	0:46.84 [6]	0:35.14 [7]	0:23.53 [7]	0:12.09 [8]	7.56L	-4
		Ben Price		1400-1200	400-200		(0:16.86)	(0:11.45)	(0:11.70)	(0:11.61)	(0:11.44)	(0:12.09)		

Report Created: Sat 16 November 2024 15:09:56 GMT+11 (Note: Timing is based on positional data)

#

[] Position in running at each section and finish

-:--- No data available at this section

No data available NA

Background shading for fastest section

DNF Did not finish

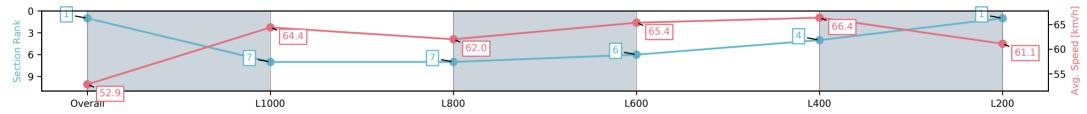
DNT Did not track

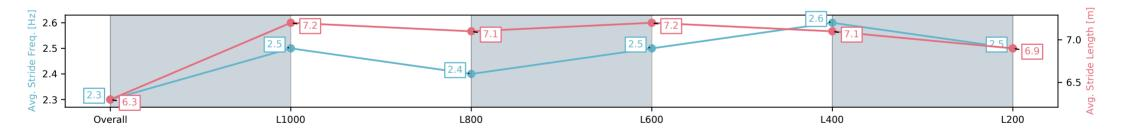
Saddle cloth number

**RIPLESDATA** data processed by



Horse/Jockey Name	GLOBAL TURN/Kayla Crowther 1 0:10.95 (L200) 67.6 (L600) Finished		Morphettville Parks SA - Professional					
Finish Rank			RACINGSA	Race 3: Sportsbet Jockey Watch Handicap (Heat of				
Fastest Section Time (Section)				Sportsbet Viddo				
Top Speed [km/h] (Section)				16 Novembe	r 2024 - 2:17PM	Morphettville		
Race State				Track Rating: Good 4, Wea				
Section	Overall	L1000	L800	L600	L400	L200		
Section Times	1:14.00 [1] (0:17.05)	0:56.95 [7] (0:11.28)	0:45.67 [7] (0:11.66)	0:34.01 [6] (0:11.28)	0:22.72 [4] (0:10.95)	0:11.77 [1] (0:11.77)		
Average Speed [km/h]	52.9	64.4	62.0	65.4	66.4	61.1		
Top Speed [km/h]	66.0	67.1	63.9	67.4	67.6	65.2		
Avg. Dist. to Rail [m]	4.2	1.9	2.1	4.2	3.9	3.2		
Avg. Stride Freq. [Hz]	2.3	2.5	2.4	2.5	2.6	2.5		
Avg. Stride Length [m]	6.3	7.2	7.1	7.2	7.1	6.9		





Report Created: Sat 16 November 2024 15:09:57 GMT+11 (Note: Timing is based on positional data)

[] Ranking at each section and finish

-:--.- No data available at this section

NA No data available



Horse/Jockey Name	TOSEN WATER/Ja	cob Opperman		Morphettville Pa	irks SA - Professional	
Finish Rank	2			Race 3: Sportsbet Joc	key Watch Handicap (Heat of	
Fastest Section Time (Section)	0:11.11 (L200)		m. So		dora Series) - 1250m	Mombottvillo
Top Speed [km/h] (Section)	66.2 (Overall)		RACINGSA	16 Novem	ber 2024 - 2:17PM	Morphettville
Race State	Finished			Track Rating: Good 4, W	eather: Fine, Rail Position: True	
Section	Overall	L1000	L800	L600	L400	L200
Section Times	1:14.31 [2] (0:17.15)	0:57.16 [8] (0:11.31)	0:45.85 [8] (0:11.69)	0:34.16 [8] (0:11.56)	0:22.59 [8] (0:11.11)	0:11.48 [5] (0:11.48)
Average Speed [km/h]	52.5	64.1	61.6	63.0	65.4	62.6
Top Speed [km/h]	66.2	66.2	62.5	64.7	66.2	65.7
Avg. Dist. to Rail [m]	5.0	1.2	0.7	2.1	4.6	4.9
Avg. Stride Freq. [Hz]	2.1	2.3	2.2	2.3	2.4	2.3
Avg. Stride Length [m]	6.9	7.8	7.7	7.7	7.6	7.5
0 3 6 9 52.5 Overall	64.1 8 L1000	61 8 L800	6	63.0 63.0 L600	8 L400	-65 -60 -55 -55 -55 -55 -55 -55
2.4 - 2.3 - 2.2 - 2.2 - 2.1 - 2.1 - 6.9	2.3	2.2	.7	2.3	2.4	2.3 7.5 - 7.5 - 7.5 Variable Field (19) - 7.0 Variable Field (19) - 7.0 Variable Field (19)
Overall	L1000	L800		L600	L400	L200

Report Created: Sat 16 November 2024 15:09:58 GMT+11 (Note: Timing is based on positional data)

[] Ranking at each section and finish

-:--- No data available at this section

NA No data available



Horse/Jockey Name	WALK LIKE AN AN	IGEL/Lachlan Neindorf		Morphettville Pa	rks SA - Professional	
Finish Rank	3			Race 3: Sportsbet Jocl	key Watch Handicap (Heat of	
Fastest Section Time (Section)	0:11.32 (L800)		The second se	Sportsbet Vide	dora Series) - 1250m	
Top Speed [km/h] (Section)	68.2 (Overall)		RACINGSA	16 Novemb	Morphettville	
Race State	Finished			Track Rating: Good 4, We	eather: Fine, Rail Position: True	
Section	Overall	L1000	L800	L600	L400	L200
Section Times	1:14.54 [3] (0:16.54)	0:58.00 [3] (0:11.32)	0:46.68 [2] (0:11.57)	0:35.10 [2] (0:11.84)	0:23.26 [3] (0:11.47)	0:11.79 [4] (0:11.79)
Average Speed [km/h]	54.4	64.7	62.6	62.0	63.4	61.0
Top Speed [km/h]	67.5	68.2	63.8	63.2	64.1	63.1
Avg. Dist. to Rail [m]	3.9	3.4	3.2	3.5	4.7	5.4
Avg. Stride Freq. [Hz]	2.3	2.4	2.3	2.3	2.3	2.3
Avg. Stride Length [m]	6.4	7.6	7.5	7.5	7.4	7.4
0 6 9 54.4 Overall	64.7 L1000	2 62.6 L800	(	2 62.0 L600	63.4 L400	61.0 -64 -55 L200
2.40 - 2.35 - 2.30 - 2.3 - 6.4	2.4 7.6	2.3		2.3	2.3	7.4 7.4 - 7. - 7. - 6.
Overall	11000	1800		1600	1400	1200

L600

L800

Report Created: Sat 16 November 2024 15:09:58 GMT+11 (Note: Timing is based on positional data)

L1000

[] Ranking at each section and finish

Overall

-:--- No data available at this section

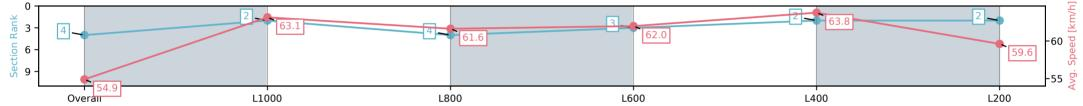
NA No data available



L200

L400

Horse/Jockey Name	RUN LIKE HELL/Todd Pannell 4 0:11.27 (L200) 66.3 (Overall) Finished		Morphettville Parks SA - Professional					
Finish Rank			RACINGSA	Race 3: Sportsbet Jockey Watch Handicap (Heat of				
Fastest Section Time (Section)				Sportsbet Viddo				
Top Speed [km/h] (Section)				16 Novembe	er 2024 - 2:17PM	Morphettville		
Race State				Track Rating: Good 4, Wea				
Section	Overall	L1000	L800	L600	L400	L200		
Section Times	1:14.58 [4] (0:16.41)	0:58.17 [2] (0:11.53)	0:46.64 [4] (0:11.70)	0:34.94 [3] (0:11.59)	0:23.35 [2] (0:11.27)	0:12.08 [2] (0:12.08)		
Average Speed [km/h]	54.9	63.1	61.6	62.0	63.8	59.6		
Top Speed [km/h]	66.3	66.3	62.4	64.2	64.8	62.2		
Avg. Dist. to Rail [m]	4.3	2.1	1.1	0.4	0.8	1.1		
Avg. Stride Freq. [Hz]	2.4	2.5	2.4	2.4	2.5	2.4		
Avg. Stride Length [m]	6.3	7.1	7.2	7.1	7.0	6.9		





Report Created: Sat 16 November 2024 15:09:59 GMT+11 (Note: Timing is based on positional data)

[] Ranking at each section and finish

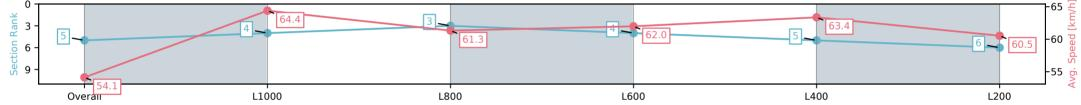
No data available at this section -:--.--

NA No data available





Horse/Jockey Name	RICH GINA/A	an Lai					
Finish Rank	5			Race 3: Sportsbet Jockey Watch Handicap (Heat of			
Fastest Section Time (Section)	0:11.27 (L800)	1	The second se	Sportsbet Viddora Series) - 1250m		Ma un la attacilla	
Top Speed [km/h] (Section)	67.4 (Overall) Finished		RACINGSA	16 Novembe	er 2024 - 2:17PM	Morphettville	
Race State				Track Rating: Good 4, Wea			
Section	Overall	L1000	L800	L600	L400	L200	
Section Times	1:14.72 [5] (0:16.66)	0:58.06 [4] (0:11.27)	0:46.79 [3] (0:11.78)	0:35.01 [4] (0:11.70)	0:23.31 [5] (0:11.42)	0:11.89 [6] (0:11.89)	
Average Speed [km/h]	54.1	64.4	61.3	62.0	63.4	60.5	
Top Speed [km/h]	67.3	67.4	61.9	63.2	63.7	62.8	
Avg. Dist. to Rail [m]	2.9	1.9	1.2	1.5	2.2	3.3	
Avg. Stride Freq. [Hz]	2.3	2.4	2.3	2.3	2.3	2.3	
Avg. Stride Length [m]	6.3	7.3	7.1	7.3	7.4	7.3	
0 -							





Report Created: Sat 16 November 2024 15:10:00 GMT+11 (Note: Timing is based on positional data)

[] Ranking at each section and finish

-:--.-- No data available at this section

NA No data available




Page 6/9

Horse/Jockey Name	LAPILLI/Manoel N	unes		Morphettville Pa	rks SA - Professional	
Finish Rank	6		SER	Race 3: Sportsbet Jock	key Watch Handicap (Heat of	
Fastest Section Time (Section)	0:11.34 (L800)		m	Sportsbet Vide	lora Series) - 1250m	Mawele attrilla
Top Speed [km/h] (Section)	67.8 (Overall)		RACINGSA	16 Novemb	per 2024 - 2:17PM	Morphettville
Race State	Finished			Track Rating: Good 4, We	eather: Fine, Rail Position: True	
Section	Overall	L1000	L800	L600	L400	L200
Section Times	1:14.78 [6] (0:16.27)	0:58.51 [1] (0:11.34)	0:47.17 [1] (0:11.80)	0:35.37 [1] (0:11.76)	0:23.61 [1] (0:11.46)	0:12.15 [3] (0:12.15)
Average Speed [km/h]	55.4	64.3	61.1	61.6	63.0	59.3
Top Speed [km/h]	67.8	67.3	62.6	63.8	64.1	61.9
Avg. Dist. to Rail [m]	5.9	2.2	1.5	1.3	2.4	3.1
Avg. Stride Freq. [Hz]	2.3	2.3	2.2	2.2	2.3	2.2
Avg. Stride Length [m]	6.7	7.7	7.6	7.6	7.8	7.4
9 - 6 - 6 - 6 - 6 - 6 - 6 - 6 - 6 - 6 -	64.3	<u>1</u>	1.1	1 61.6	63.0	-65 [4/m] -60 Page -55 SA
Overan	L1000	L800		L600	L400	L200
2.20 - 2.3 2.25 - 6.7	2.3	2.2	7.6	2.2	2.3 7.8	7.5 - 7.5 7.0 22.2
Overall	L1000	L800		L600	L400	L200

- [] Ranking at each section and finish
- -:--- No data available at this section
- NA No data available



Horse/Jockey Name	GOTTA GO GURU/Alana Livesey 7 0:11.34 (L200) 67.8 (Overall) Finished		Morphettville Parks SA - Professional					
Finish Rank			A CONTRACTOR	Race 3: Sportsbet Jockey Watch Handicap (Heat of Sportsbet Viddora Series) - 1250m				
Fastest Section Time (Section)						Mourslaatte illa		
Top Speed [km/h] (Section)			RACINGSA	16 Novembe	Morphettville			
Race State				ther: Fine, Rail Position: True				
Section	Overall	L1000	L800	L600	L400	L200		
Section Times	1:14.79 [7] (0:16.74)	0:58.05 [5] (0:11.38)	0:46.67 [5] (0:11.68)	0:34.99 [5] (0:11.77)	0:23.22 [6] (0:11.34)	0:11.88 [7] (0:11.88)		
Average Speed [km/h]	53.9	64.1	61.9	62.2	64.1	60.6		
Top Speed [km/h]	67.8	67.6	62.8	63.7	65.1	63.4		
Avg. Dist. to Rail [m]	6.6	2.6	2.0	2.9	4.1	5.0		
Avg. Stride Freq. [Hz]	2.3	2.4	2.3	2.3	2.4	2.3		
Avg. Stride Length [m]	6.5	7.5	7.3	7.3	7.4	7.1		





Report Created: Sat 16 November 2024 15:10:01 GMT+11 (Note: Timing is based on positional data)

[] Ranking at each section and finish

-:--- No data available at this section

NA No data available



Horse/Jockey Name	DANTELA/Ben Pri	се		Morphettville Pa	arks SA - Professional	
Finish Rank	8		Sec.	Race 3: Sportsbet Joc	key Watch Handicap (Heat of	
Fastest Section Time (Section)	0:11.44 (L200)		The South	Sportsbet Vid	dora Series) - 1250m	Manufactor III.
Top Speed [km/h] (Section)	65.1 (Overall)		RACINGSA	16 Novem	ber 2024 - 2:17PM	Morphettville
Race State	Finished			Track Rating: Good 4, W	eather: Fine, Rail Position: True	
Section	Overall	L1000	L800	L600	L400	L200
Section Times	1:15.15 [8] (0:16.86)	0:58.29 [6] (0:11.45)	0:46.84 [6] (0:11.70)	0:35.14 [7] (0:11.61)	0:23.53 [7] (0:11.44)	0:12.09 [8] (0:12.09)
Average Speed [km/h]	53.4	63.5	61.8	62.6	63.3	59.5
Top Speed [km/h]	64.6	65.1	62.7	63.5	64.3	62.3
Avg. Dist. to Rail [m]	2.3	1.9	1.8	1.7	3.9	5.0
Avg. Stride Freq. [Hz]	2.3	2.4	2.3	2.4	2.4	2.4
Avg. Stride Length [m]	6.3	7.2	7.3	7.3	7.2	7.1
0 3 6 9 9 53.4 Overall	63.5 6 L1000	6 6 L800	1.8	62.6 L600	63.3 7 L400	59.5 -55 L200
2.35 - 2.35 - 2.35 -	2.4	2 3	7.3	2.4	2.4	2.4 • • • 7.1 - 7.0 - 6.5

L600

2.3

L800

Report Created: Sat 16 November 2024 15:10:02 GMT+11 (Note: Timing is based on positional data)

L1000

[] Ranking at each section and finish

Overall

-:--- No data available at this section

NA No data available

ý 2.30 -



L400

Avg.

L200