#### **Morphettville Parks SA**



Race 7: Sportsbet Jockey Watch Handicap (Heat of Sportsbet Riziz Series) - 1000m

09 November 2024 - 4:13PM

Morphettville

Track Rating: Good 4, Weather: Fine, Rail Position: +9m 1000m-W/Post, +6m Remainder

Section Field Time	es						Overall 0:58.72 (0:13.59)	L800 0:45.13 (0:10.49)	L600 0:34.64 (0:11.20)	L400 0:23.44 (0:11.68)	L200 0:11.77 (0:11.77)		
Position	#	Horse/Jockey	Barrier	Top Speed [km/h]	Fastest Section	First 400m						Margin	Distance Travelled From Winner [m]
1	10	THE GOV	11	69.4	0:10.64	0:24.67	0:58.72	0:44.69 [9]	0:34.05 [8]	0:22.86 [8]	0:11.62 [4]	0:58.72	
		Alan Lai		1000-800	800-600		(0:14.03)	(0:10.64)	(0:11.19)	(0:11.24)	(0:11.62)		
2	5	HOWL	9	69.1	0:10.71	0:24.99	0:58.93	0:44.65 [12]	0:33.94 [11]	0:22.75 [11]	0:11.47 [8]	1.32L	-1
		Justin Potter		1000-800	800-600		(0:14.28)	(0:10.71)	(0:11.19)	(0:11.28)	(0:11.47)		
3	11	LOVELY LOOKIN'	10	69.7	0:10.56	0:24.56	0:59.09	0:45.10 [7]	0:34.53 [6]	0:23.41 [6]	0:11.95 [5]	2.32L	+0
		Jason Holder		1000-800	800-600		(0:13.99)	(0:10.56)	(0:11.12)	(0:11.46)	(0:11.95)		
4	1	SANTASTICO	13	68.0	0:10.82	0:24.94	0:59.10	0:44.98 [10]	0:34.16 [10]	0:22.93 [10]	0:11.64 [9]	2.44L	+2
		Margaret Collett		1000-800	800-600		(0:14.12)	(0:10.82)	(0:11.23)	(0:11.28)	(0:11.64)		
5	2	OVERSTRIKE	8	71.3	0:10.44	0:24.30	0:59.18	0:45.32 [5]	0:34.88 [3]	0:23.70 [4]	0:12.12 [2]	2.9L	-2
		Felicity Atkinson		1000-800	800-600		(0:13.86)	(0:10.44)	(0:11.18)	(0:11.57)	(0:12.12)		
6	6	SUNZOU	14	70.5	0:10.52	0:24.15	0:59.30	0:45.67 [2]	0:35.15 [2]	0:23.99 [2]	0:12.35 [1]	3.69L	-4
		Todd Pannell		1000-800	800-600		(0:13.63)	(0:10.52)	(0:11.16)	(0:11.64)	(0:12.35)		
7	4	ZANTHRON	4	69.7	0:10.53	0:24.33	0:59.64	0:45.84 [3]	0:35.31 [5]	0:24.22 [3]	0:12.46 [7]	5.86L	-7
		Rochelle Milnes		1000-800	800-600		(0:13.80)	(0:10.53)	(0:11.09)	(0:11.76)	(0:12.46)		
8	9	LEFT TURN CLYDE	1	70.3	0:10.48	0:24.33	0:59.71	0:45.86 [4]	0:35.38 [4]	0:24.23 [4]	0:12.53 [6]	6.34L	-7
		Manoel Nunes		1000-800	800-600		(0:13.85)	(0:10.48)	(0:11.15)	(0:11.70)	(0:12.53)		
9	13	GRAND HOST	6	69.1	0:10.72	0:24.74	0:59.73	0:45.71 [8]	0:34.99 [9]	0:23.67 [9]	0:12.06 [11]	6.43L	-4
		Anna Jordsjo		1000-800	800-600		(0:14.02)	(0:10.72)	(0:11.32)	(0:11.61)	(0:12.06)		
10	12	RICHED	3	68.4	0:10.68	0:24.64	0:59.78	0:45.82 [6]	0:35.14 [7]	0:23.94 [7]	0:12.23 [10]	6.76L	-8
		Samuel Payne		1000-800	800-600		(0:13.96)	(0:10.68)	(0:11.20)	(0:11.71)	(0:12.23)		

Scratched: Vintage Star (#7), Utah Joe (#14)

Report Created: Sat 09 November 2024 17:03:27 GMT+11 (Note: Timing is based on positional data)

[] Position in running at each section and finish ----- No data available at this section

NA No data available

Background shading for fastest section

# Saddle cloth number

DNF Did not finishDNT Did not track



#### **Morphettville Parks SA**



Race 7: Sportsbet Jockey Watch Handicap (Heat of Sportsbet Riziz Series) - 1000m 09 November 2024 - 4:13PM



Track Rating: Good 4, Weather: Fine, Rail Position: +9m 1000m-W/Post, +6m Remainder

Section Field Time	es						Overall 0:58.72 (0:13.59)	L800 0:45.13 (0:10.49)	L600 0:34.64 (0:11.20)	L400 0:23.44 (0:11.68)	L200 0:11.77 (0:11.77)		
Position	#	Horse/Jockey	Barrier	Top Speed [km/h]	Fastest Section	First 400m						Margin	Distance Travelled From Winner [m]
11	3	SECRET WAR	2	70.2	0:10.48	0:24.07	1:00.15	0:46.56 [1]	0:36.08 [1]	0:24.88 [1]	0:13.08 [3]	9.13L	-5
		Kayla Crowther		1000-800	800-600		(0:13.59)	(0:10.48)	(0:11.20)	(0:11.80)	(0:13.08)		
12	8	THE STALKER	5	68.8	0:10.80	0:25.05	1:00.80	0:46.55 [11]	0:35.75 [12]	0:24.47 [12]	0:12.69 [12]	13.3L	-6
		Alana Livesey		1000-800	800-600		(0:14.25)	(0:10.80)	(0:11.28)	(0:11.78)	(0:12.69)		

Scratched: Vintage Star (#7), Utah Joe (#14)

Report Created: Sat 09 November 2024 17:03:27 GMT+11 (Note: Timing is based on positional data)

[] Position in running at each section and finish ----- No data available at this section

NA No data available

No data available
Background shading for fastest section

# Saddle cloth number

DNF Did not finish

DNT Did not track



## Horse/Jockey Name THE GOV/Alan Lai Finish Rank 1 Fastest Section Time (Section) Top Speed [km/h] (Section) 69.4 (Overall)

**Finished** 



#### Morphettville Parks SA - Professional

## Race 7: Sportsbet Jockey Watch Handicap (Heat of Sportsbet Riziz Series) - 1000m

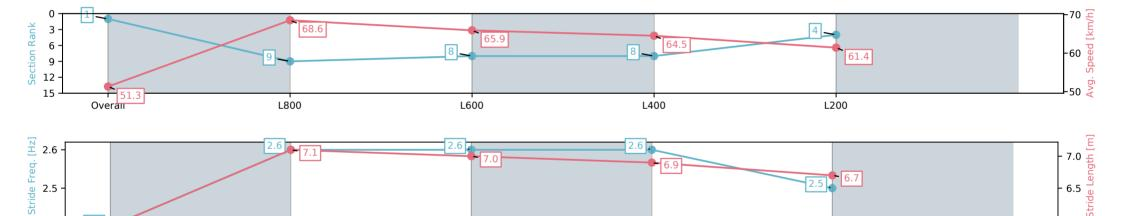
09 November 2024 - 4:13PM



Track Rating: Good 4, Weather: Fine, Rail Position: +9m 1000m-W/ Post, +6m Remainder

L200

Section	Overall	L800	L600	L400	L200
Section Times	0:58.72 [1] (0:14.03)	0:44.69 [9] (0:10.64)	0:34.05 [8] (0:11.19)	0:22.86 [8] (0:11.24)	0:11.62 [4] (0:11.62)
Average Speed [km/h]	51.3	68.6	65.9	64.5	61.4
Top Speed [km/h]	68.1	69.4	67.7	65.0	64.8
Avg. Dist. to Rail [m]	9.0	5.1	4.0	6.0	8.5
Avg. Stride Freq. [Hz]	2.4	2.6	2.6	2.6	2.5
Avg. Stride Length [m]	5.9	7.1	7.0	6.9	6.7



L400

L600



L800

[] Ranking at each section and finish

:--.- No data available at this section

Overall

NA No data available



# Horse/Jockey Name HOWL/Justin Potter Finish Rank 2 Fastest Section Time (Section) 0:10.71 (L800) Top Speed [km/h] (Section) 69.1 (Overall)

**Finished** 



#### Morphettville Parks SA - Professional

## Race 7: Sportsbet Jockey Watch Handicap (Heat of Sportsbet Riziz Series) - 1000m

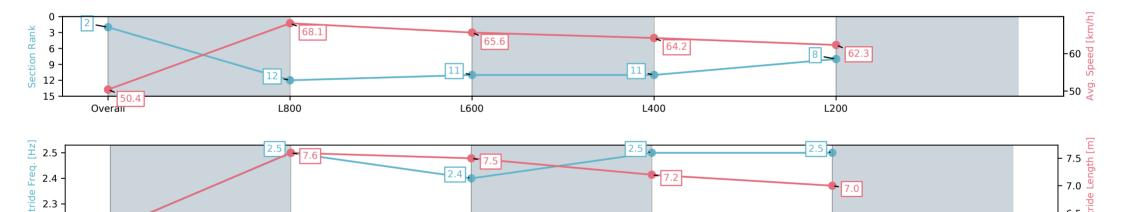
09 November 2024 - 4:13PM



Track Rating: Good 4, Weather: Fine, Rail Position: +9m 1000m-W/ Post, +6m Remainder

L200

Section	Overall	L800	L600	L400	L200
Section Times	0:58.93 [2] (0:14.28)	0:44.65 [12] (0:10.71)	0:33.94 [11] (0:11.19)	0:22.75 [11] (0:11.28)	0:11.47 [8] (0:11.47)
Average Speed [km/h]	50.4	68.1	65.6	64.2	62.3
Top Speed [km/h]	67.2	69.1	67.7	65.3	64.0
Avg. Dist. to Rail [m]	7.7	5.0	3.4	3.4	5.2
Avg. Stride Freq. [Hz]	2.2	2.5	2.4	2.5	2.5
Avg. Stride Length [m]	6.2	7.6	7.5	7.2	7.0



L400

L600



L800

[] Ranking at each section and finish

:--.- No data available at this section

Overall

NA No data available

2.2



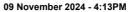
## Horse/Jockey Name LOVELY LOOKIN'/Jason Holder Finish Rank 3 Fastest Section Time (Section) Top Speed [km/h] (Section) 69.7 (Overall)

**Finished** 



#### Morphettville Parks SA - Professional

## Race 7: Sportsbet Jockey Watch Handicap (Heat of Sportsbet Riziz Series) - 1000m

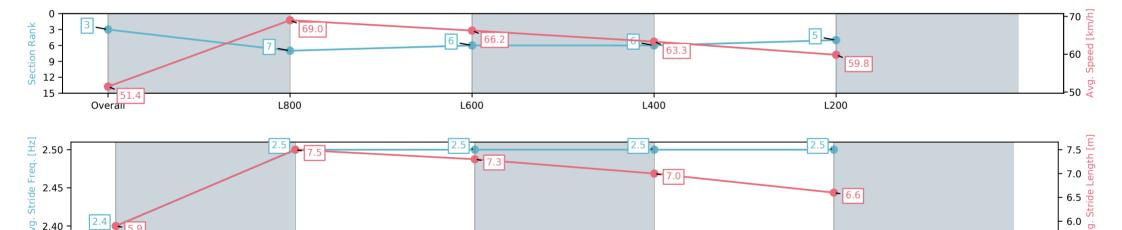




Track Rating: Good 4, Weather: Fine, Rail Position: +9m 1000m-W/ Post, +6m Remainder

L200

Section	Overall	L800	L600	L400	L200
Section Times	0:59.09 [3] (0:13.99)	0:45.10 [7] (0:10.56)	0:34.53 [6] (0:11.12)	0:23.41 [6] (0:11.46)	0:11.95 [5] (0:11.95)
Average Speed [km/h]	51.4	69.0	66.2	63.3	59.8
Top Speed [km/h]	68.0	69.7	68.7	65.3	62.3
Avg. Dist. to Rail [m]	8.3	4.9	3.7	6.1	5.8
Avg. Stride Freq. [Hz]	2.4	2.5	2.5	2.5	2.5
Avg. Stride Length [m]	5.9	7.5	7.3	7.0	6.6



L400

L600



L800

] Ranking at each section and finish

Overall

:--.- No data available at this section

NA No data available



## Horse/Jockey Name SANTASTICO/Margaret Collett Finish Rank 4

**Finished** 

**Fastest Section Time (Section)** 

Top Speed [km/h] (Section)

**Race State** 





#### Morphettville Parks SA - Professional

Race 7: Sportsbet Jockey Watch Handicap (Heat of Sportsbet Riziz Series) - 1000m

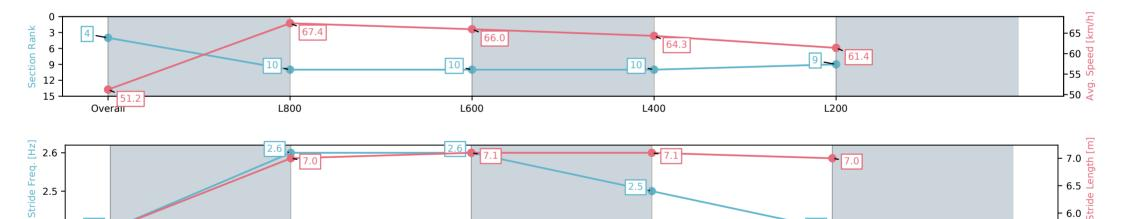
09 November 2024 - 4:13PM



Track Rating: Good 4, Weather: Fine, Rail Position: +9m 1000m-W/ Post, +6m Remainder

L200

Section	Overall	L800	L600	L400	L200
Section Times	0:59.10 [4] (0:14.12)	0:44.98 [10] (0:10.82)	0:34.16 [10] (0:11.23)	0:22.93 [10] (0:11.28)	0:11.64 [9] (0:11.64)
Average Speed [km/h]	51.2	67.4	66.0	64.3	61.4
Top Speed [km/h]	67.5	68.0	67.3	66.2	63.1
Avg. Dist. to Rail [m]	10.9	6.0	4.6	6.4	8.9
Avg. Stride Freq. [Hz]	2.4	2.6	2.6	2.5	2.4
Avg. Stride Length [m]	5.7	7.0	7.1	7.1	7.0



L400

L600



L800

[] Ranking at each section and finish

:--.- No data available at this section

Overall

NA No data available




## Horse/Jockey Name OVERSTRIKE/Felicity Atkinson Finish Rank 5 Fastest Section Time (Section) Top Speed [km/h] (Section) 71.3 (Overall)

**Finished** 



#### Morphettville Parks SA - Professional

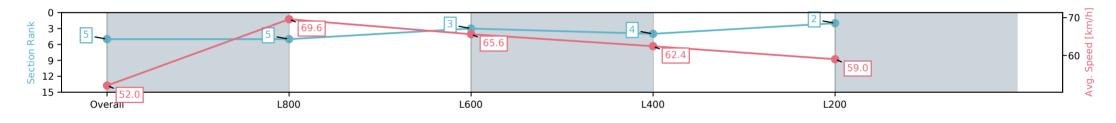
## Race 7: Sportsbet Jockey Watch Handicap (Heat of Sportsbet Riziz Series) - 1000m

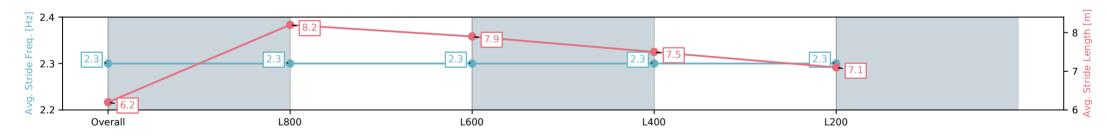




Track Rating: Good 4, Weather: Fine, Rail Position: +9m 1000m-W/ Post, +6m Remainder

Section	Overall	L800	L600	L400	L200
Section Times	0:59.18 [5] (0:13.86)	0:45.32 [5] (0:10.44)	0:34.88 [3] (0:11.18)	0:23.70 [4] (0:11.57)	0:12.12 [2] (0:12.12)
Average Speed [km/h]	52.0	69.6	65.6	62.4	59.0
Top Speed [km/h]	69.3	71.3	68.4	64.3	61.9
Avg. Dist. to Rail [m]	7.4	3.7	3.4	3.5	3.5
Avg. Stride Freq. [Hz]	2.3	2.3	2.3	2.3	2.3
Avg. Stride Length [m]	6.2	8.2	7.9	7.5	7.1







[] Ranking at each section and finish

:--.- No data available at this section

NA No data available



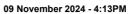
## Horse/Jockey Name SUNZOU/Todd Pannell Finish Rank 6 Fastest Section Time (Section) Top Speed [km/h] (Section) 70.5 (Overall)

**Finished** 



#### Morphettville Parks SA - Professional

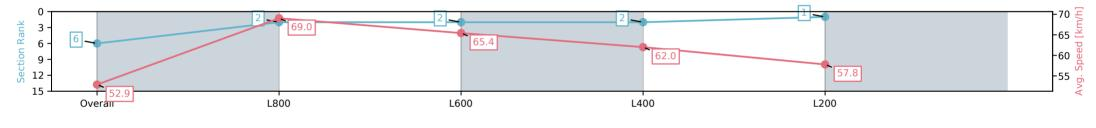
## Race 7: Sportsbet Jockey Watch Handicap (Heat of Sportsbet Riziz Series) - 1000m

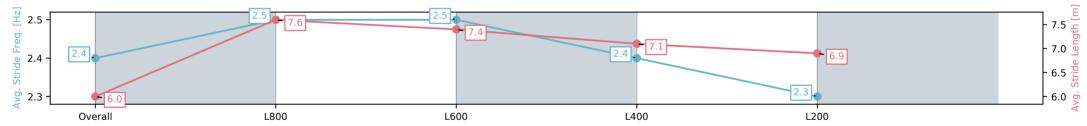




Track Rating: Good 4, Weather: Fine, Rail Position: +9m 1000m-W/ Post, +6m Remainder

Section	Overall	L800	L600	L400	L200
Section Times	0:59.30 [6] (0:13.63)	0:45.67 [2] (0:10.52)	0:35.15 [2] (0:11.16)	0:23.99 [2] (0:11.64)	0:12.35 [1] (0:12.35)
Average Speed [km/h]	52.9	69.0	65.4	62.0	57.8
Top Speed [km/h]	70.1	70.5	67.6	63.2	60.6
Avg. Dist. to Rail [m]	10.7	3.8	2.5	2.2	1.6
Avg. Stride Freq. [Hz]	2.4	2.5	2.5	2.4	2.3
Avg. Stride Length [m]	6.0	7.6	7.4	7.1	6.9







[] Ranking at each section and finish

:--.- No data available at this section

NA No data available



## Horse/Jockey Name ZANTHRON/Rochelle Milnes Finish Rank 7 Fastest Section Time (Section) 0:10.53 (L800) Top Speed [km/h] (Section) 69.7 (Overall)

**Finished** 



#### Morphettville Parks SA - Professional

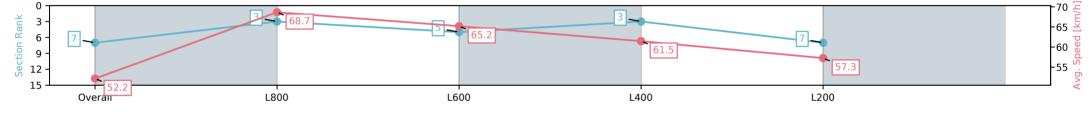
## Race 7: Sportsbet Jockey Watch Handicap (Heat of Sportsbet Riziz Series) - 1000m

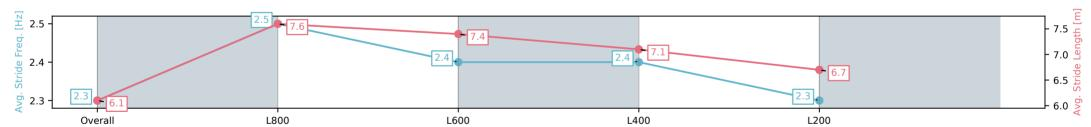
09 November 2024 - 4:13PM



Track Rating: Good 4, Weather: Fine, Rail Position: +9m 1000m-W/ Post, +6m Remainder

Section	Overall	L800	L600	L400	L200
Section Times	0:59.64 [7] (0:13.80)	0:45.84 [3] (0:10.53)	0:35.31 [5] (0:11.09)	0:24.22 [3] (0:11.76)	0:12.46 [7] (0:12.46)
Average Speed [km/h]	52.2	68.7	65.2	61.5	57.3
Top Speed [km/h]	68.9	69.7	67.5	64.1	59.7
Avg. Dist. to Rail [m]	4.4	2.1	0.9	2.4	4.7
Avg. Stride Freq. [Hz]	2.3	2.5	2.4	2.4	2.3
Avg. Stride Length [m]	6.1	7.6	7.4	7.1	6.7







[] Ranking at each section and finish

:--.- No data available at this section

NA No data available



## Horse/Jockey Name LEFT TURN CLYDE/Manoel Nunes Finish Rank 8

0:10.48 (L800)

70.3 (Overall)

**Fastest Section Time (Section)** 

Top Speed [km/h] (Section)



**RACINGSA** 

#### Morphettville Parks SA - Professional

## Race 7: Sportsbet Jockey Watch Handicap (Heat of Sportsbet Riziz Series) - 1000m

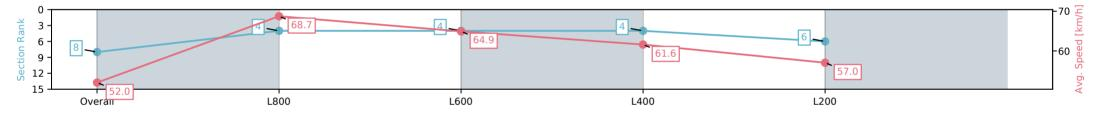


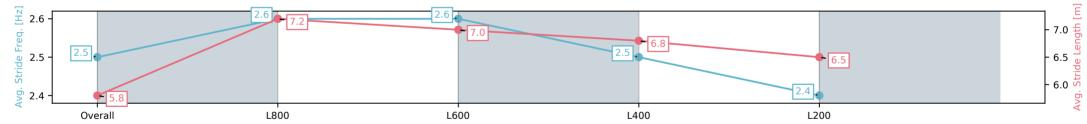
09 November 2024 - 4:13PM

Track Rating: Good 4, Weather: Fine, Rail Position: +9m 1000m-W/

Race State	Finished			Post, +6m Remainder			
Section	Overall	L800	L600	L400			

Section	Overall	L800	L600	L400	L200
Section Times	0:59.71 [8] (0:13.85)	0:45.86 [4] (0:10.48)	0:35.38 [4] (0:11.15)	0:24.23 [4] (0:11.70)	0:12.53 [6] (0:12.53)
Average Speed [km/h]	52.0	68.7	64.9	61.6	57.0
Top Speed [km/h]	68.9	70.3	66.0	64.9	59.7
Avg. Dist. to Rail [m]	1.1	0.6	0.9	1.7	3.4
Avg. Stride Freq. [Hz]	2.5	2.6	2.6	2.5	2.4
Avg. Stride Length [m]	5.8	7.2	7.0	6.8	6.5







[] Ranking at each section and finish

:--.- No data available at this section

NA No data available



## Horse/Jockey Name GRAND HOST/Anna Jordsjo Finish Rank 9 Fastest Section Time (Section) 0:10.72 (L800) Top Speed [km/h] (Section) 69.1 (Overall)

**Finished** 



#### Morphettville Parks SA - Professional

## Race 7: Sportsbet Jockey Watch Handicap (Heat of Sportsbet Riziz Series) - 1000m

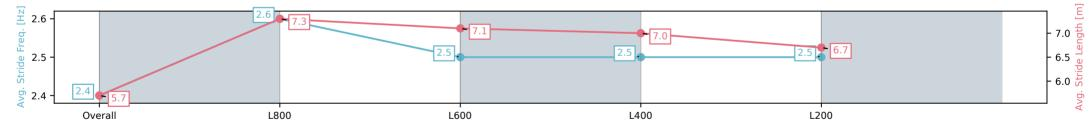
09 November 2024 - 4:13PM



Track Rating: Good 4, Weather: Fine, Rail Position: +9m 1000m-W/ Post, +6m Remainder

Section	Overall	L800	L600	L400	L200
Section Times	0:59.73 [9] (0:14.02)	0:45.71 [8] (0:10.72)	0:34.99 [9] (0:11.32)	0:23.67 [9] (0:11.61)	0:12.06 [11] (0:12.06)
Average Speed [km/h]	51.4	67.8	64.2	62.4	59.2
Top Speed [km/h]	67.4	69.1	67.2	63.8	60.3
Avg. Dist. to Rail [m]	6.5	3.6	2.0	3.7	6.6
Avg. Stride Freq. [Hz]	2.4	2.6	2.5	2.5	2.5
Avg. Stride Length [m]	5.7	7.3	7.1	7.0	6.7







[] Ranking at each section and finish

:--.- No data available at this section

NA No data available




# Horse/Jockey Name RICHED/Samuel Payne Finish Rank 10 Fastest Section Time (Section) 0:10.68 (L800) Top Speed [km/h] (Section) 68.4 (Overall)

**Finished** 



#### Morphettville Parks SA - Professional

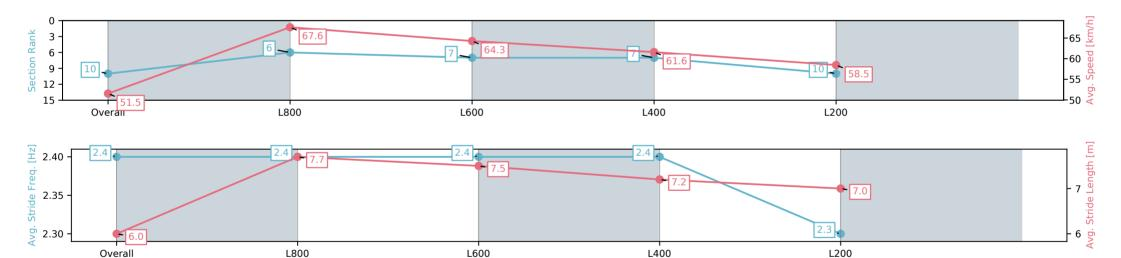
## Race 7: Sportsbet Jockey Watch Handicap (Heat of Sportsbet Riziz Series) - 1000m





Track Rating: Good 4, Weather: Fine, Rail Position: +9m 1000m-W/ Post, +6m Remainder

Section	Overall	L800	L600	L400	L200
Section Times	0:59.78 [10] (0:13.96)	0:45.82 [6] (0:10.68)	0:35.14 [7] (0:11.20)	0:23.94 [7] (0:11.71)	0:12.23 [10] (0:12.23)
Average Speed [km/h]	51.5	67.6	64.3	61.6	58.5
Top Speed [km/h]	67.6	68.4	66.5	62.9	60.3
Avg. Dist. to Rail [m]	3.4	1.9	0.3	0.9	1.7
Avg. Stride Freq. [Hz]	2.4	2.4	2.4	2.4	2.3
Avg. Stride Length [m]	6.0	7.7	7.5	7.2	7.0





[] Ranking at each section and finish

:--.- No data available at this section

NA No data available



## Horse/Jockey Name Finish Rank 11 Fastest Section Time (Section) Top Speed [km/h] (Section) 70.2 (Overall)

**Finished** 



#### Morphettville Parks SA - Professional

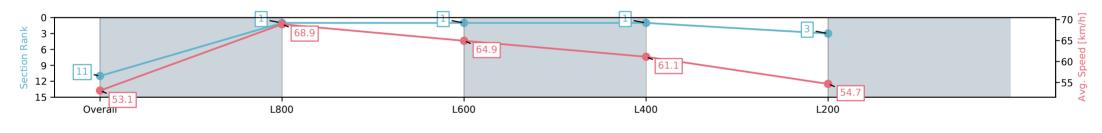
## Race 7: Sportsbet Jockey Watch Handicap (Heat of Sportsbet Riziz Series) - 1000m

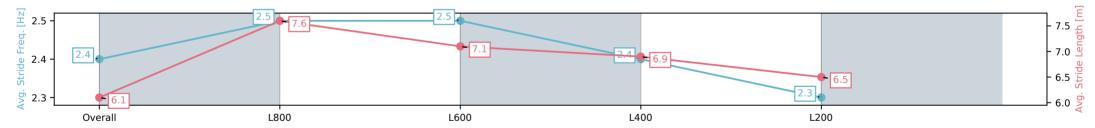
09 November 2024 - 4:13PM



Track Rating: Good 4, Weather: Fine, Rail Position: +9m 1000m-W/ Post, +6m Remainder

Section	Overall	L800	L600	L400	L200
Section Times	1:00.15 [11] (0:13.59)	0:46.56 [1] (0:10.48)	0:36.08 [1] (0:11.20)	0:24.88 [1] (0:11.80)	0:13.08 [3] (0:13.08)
Average Speed [km/h]	53.1	68.9	64.9	61.1	54.7
Top Speed [km/h]	70.2	70.2	67.7	63.5	58.6
Avg. Dist. to Rail [m]	2.4	1.3	1.9	1.8	1.7
Avg. Stride Freq. [Hz]	2.4	2.5	2.5	2.4	2.3
Avg. Stride Length [m]	6.1	7.6	7.1	6.9	6.5







Ranking at each section and finish

:--.- No data available at this section

NA No data available




## Horse/Jockey Name THE STALKER/Alana Livesey Finish Rank 12 Fastest Section Time (Section) 0:10.80 (L800) Top Speed [km/h] (Section) 68.8 (Overall)

**Finished** 



#### Morphettville Parks SA - Professional

## Race 7: Sportsbet Jockey Watch Handicap (Heat of Sportsbet Riziz Series) - 1000m

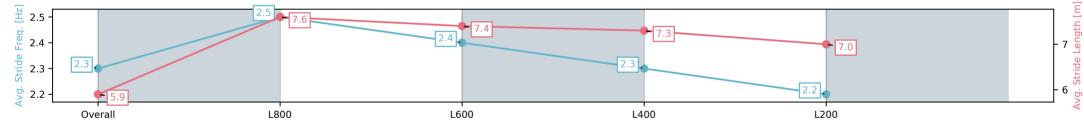




Track Rating: Good 4, Weather: Fine, Rail Position: +9m 1000m-W/ Post, +6m Remainder

Section	Overall	L800	L600	L400	L200
Section Times	1:00.80 [12] (0:14.25)	0:46.55 [11] (0:10.80)	0:35.75 [12] (0:11.28)	0:24.47 [12] (0:11.78)	0:12.69 [12] (0:12.69)
Average Speed [km/h]	50.5	67.0	64.3	61.3	56.2
Top Speed [km/h]	65.8	68.8	67.2	63.5	59.6
Avg. Dist. to Rail [m]	5.6	2.7	1.3	2.2	1.9
Avg. Stride Freq. [Hz]	2.3	2.5	2.4	2.3	2.2
Avg. Stride Length [m]	5.9	7.6	7.4	7.3	7.0







[] Ranking at each section and finish

:--.- No data available at this section

NA No data available

