

Morphettville SA Race 7: Peter Elberg Funerals Handicap - 1050m

05 November 2024 - 4:57PM



[rack Rating: Good 4, Weather: Overcast, Rail Position: +9m 1200m-0m, +12m Remainder



Section Field Tim	es						Overall 1:00.66 (0:05.09)	L1000 0:55.56 (0:10.76)	L800 0:44.81 (0:10.69)	L600 0:34.13 (0:11.17)	L400 0:22.96 (0:11.10)	L200 0:11.86 (0:11.86)		
Position	#	Horse/Jockey	Barrier	Top Speed [km/h]	Fastest Section	First 400m							Margin	Distance Travelled From Winner [m]
1	5	FOSTER STREET	7	69.9	0:10.76	0:24.64	1:00.66	0:55.32 [6]	0:44.07 [9]	0:33.31 [10]	0:22.45 [9]	0:11.45 [5]	1:00.66	
		Todd Pannell		800-600	800-600		(0:05.34)	(0:11.25)	(0:10.76)	(0:10.86)	(0:11.00)	(0:11.45)		
2	4	AMELIA VALENTINA	10	69.3	0:10.70	0:24.94	1:00.70	0:54.99 [11]	0:43.74 [12]	0:33.04 [12]	0:22.29 [12]	0:11.51 [4]	0.2L	-1
		Jacob Opperman		800-600	800-600		(0:05.71)	(0:11.25)	(0:10.70)	(0:10.75)	(0:10.78)	(0:11.51)		
3	12	LUCILLE ROSE	8	69.8	0:10.72	0:24.32	1:00.81	0:55.21 [10]	0:44.49 [7]	0:33.77 [7]	0:22.85 [5]	0:11.75 [3]	0.9L	-1
		Justin Potter		1200-1000	1000-800		(0:05.60)	(0:10.72)	(0:10.72)	(0:10.92)	(0:11.10)	(0:11.75)		
4	1	ALPHA FLIGHT	5	71.0	0:10.60	0:24.17	1:00.89	0:55.33 [9]	0:44.62 [5]	0:34.02 [3]	0:23.19 [2]	0:12.09 [1]	1.4L	-4
		Jason Holder		1200-1000	800-600		(0:05.56)	(0:10.71)	(0:10.60)	(0:10.83)	(0:11.10)	(0:12.09)	1	
5	6	JIMMYS EDGE	11	72.3	0:10.78	0:24.19	1:01.16	0:55.93 [3]	0:45.02 [3]	0:34.24 [5]	0:23.24 [4]	0:11.95 [5]	3.1L	+1
		Dom Tourneur		1200-1000	800-600		(0:05.23)	(0:10.91)	(0:10.78)	(0:11.00)	(0:11.28)	(0:11.95)		
6	7	MADAM FURPHY	9	70.7	0:10.45	0:24.52	1:01.16	0:55.26 [12]	0:44.43 [11]	0:33.98 [9]	0:23.03 [8]	0:11.85 [8]	3.1L	-5
		Samuel Payne		1000-800	800-600		(0:05.90)	(0:10.83)	(0:10.45)	(0:10.95)	(0:11.18)	(0:11.85)		
7	9	SHIKANIC	4	69.8	0:10.69	0:23.81	1:01.17	0:56.09 [1]	0:45.33 [1]	0:34.64 [1]	0:23.47 [1]	0:12.14 [2]	3.1L	-1
		Zoe Lloyd		1200-1000	800-600		(0:05.08)	(0:10.76)	(0:10.69)	(0:11.17)	(0:11.33)	(0:12.14)		
8	3	CUBAN WATERS	12	69.1	0:10.81	0:24.75	1:01.24	0:55.98 [4]	0:44.57 [10]	0:33.76 [11]	0:22.93 [11]	0:11.99 [7]	3.6L	+3
		Kayla Crowther		1000-800	800-600		(0:05.26)	(0:11.41)	(0:10.81)	(0:10.83)	(0:10.94)	(0:11.99)		
9	10	SWISS WISH	1	73.7	0:10.65	0:24.18	1:01.44	0:56.09 [7]	0:45.18 [4]	0:34.53 [4]	0:23.42 [7]	0:11.83 [10]	4.9L	-3
		Callan Murray		1200-1000	800-600		(0:05.35)	(0:10.91)	(0:10.65)	(0:11.11)	(0:11.59)	(0:11.83)		
10	13	GILDED LADY	6	72.0	0:10.70	0:24.48	1:01.49	0:56.13 [8]	0:45.04 [8]	0:34.34 [8]	0:23.23 [10]	0:11.87 [11]	5.1L	-2
		Rochelle Milnes		1000-800	800-600		(0:05.36)	(0:11.09)	(0:10.70)	(0:11.11)	(0:11.36)	(0:11.87)		

Scratched: Prince Reichweite (#2)

Report Created: Tue 05 November 2024 17:47:14 GMT+11 (Note: Timing is based on positional data)

#

[] Position in running at each section and finish

-:--- No data available at this section

No data available NA

Background shading for fastest section

DNF Did not finish DNT Did not track

Saddle cloth number



Page 1/14



Morphettville SA Race 7: Peter Elberg Funerals Handicap - 1050m

05 November 2024 - 4:57PM



[rack Rating: Good 4, Weather: Overcast, Rail Position: +9m 1200m-0m, +12m Remainder

Section Field Time	es						Overall 1:00.66 (0:05.09)	L1000 0:55.56 (0:10.76)	L800 0:44.81 (0:10.69)	L600 0:34.13 (0:11.17)	L400 0:22.96 (0:11.10)	L200 0:11.86 (0:11.86)		
Position	#	Horse/Jockey	Barrier	Top Speed [km/h]	Fastest Section	First 400m							Margin	Distance Travelled From Winner [m]
11	8	REVOLUTION BELLE	2	69.3	0:10.67	0:24.23	1:01.98	0:56.65 [5]	0:45.70 [6]	0:35.03 [6]	0:23.99 [6]	0:12.32 [12]	8.2L	-3
		Ben Price		1200-1000	800-600		(0:05.33)	(0:10.95)	(0:10.67)	(0:11.04)	(0:11.67)	(0:12.32)		
12	11	THE STING	3	69.4	0:10.66	0:23.93	1:02.28	0:57.07 [2]	0:46.22 [2]	0:35.56 [2]	0:24.41 [3]	0:12.80 [9]	10.1L	-6
		Alana Livesey		1000-800	800-600		(0:05.21)	(0:10.85)	(0:10.66)	(0:11.15)	(0:11.61)	(0:12.80)		

Scratched: Prince Reichweite (#2)

Report Created: Tue 05 November 2024 17:47:14 GMT+11 (Note: Timing is based on positional data)

[] Position in running at each section and finish #

-:--- No data available at this section

No data available NA

Background shading for fastest section

DNF Did not finish

Saddle cloth number

DNT Did not track





Horse/Jockey Name	FOSTER STREET/	Fodd Pannell		e SA - Professional		
Finish Rank	1		RACINGSA	Race 7: Peter Elberg	Funerals Handicap - 1050m	
Fastest Section Time (Section)	0:10.76 (L800)			-	1ber 2024 - 4:57PM	
Top Speed [km/h] (Section)	69.9 (L800)				ather: Overcast, Rail Position: +9m	Morphettville
Race State	Finished			1200m-0m	n, +12m Remainder	
Section	Overall	L1000	L800	L600	L400	L200
Section Times	1:00.66 [1] (0:05.34)	0:55.32 [6] (0:11.25)	0:44.07 [9] (0:10.76)	0:33.31 [10] (0:10.86)	0:22.45 [9] (0:11.00)	0:11.45 [5] (0:11.45)
Average Speed [km/h]	33.8	64.0	68.4	67.7	65.9	62.9
Top Speed [km/h]	53.3	68.8	69.7	69.9	67.1	65.2
Avg. Dist. to Rail [m]	10.3	7.4	5.5	4.3	7.2	8.9
Avg. Stride Freq. [Hz]	2.0	2.4	2.5	2.4	2.4	2.4
Avg. Stride Length [m]	5.0	7.3	7.6	7.7	7.5	7.4
0 12 15 15 12 15 133.8 10 10 10 10 10 10 10 10 10 10	6 64.0	9-	4	10	9	62.9 -60 -40 -40
Overaii	L1000	L800		L600	L400	L200
Adding for the second s	2.4 7.3	2.5	3	2.4	2.4 7.5	Z.4 7.4 - 7 T.4 - 7 T.
Overall	L1000	L800		L600	L400	L200

Report Created: Tue 05 November 2024 17:47:16 GMT+11 (Note: Timing is based on positional data)

[] Ranking at each section and finish

-:--- No data available at this section



Horse/Jockey Name	AMELIA VALENTI	AMELIA VALENTINA/Jacob Opperman		Morphettville SA - Professional					
Finish Rank	2		A Sector	Race 7: Peter Elberg	Funerals Handicap - 1050m				
Fastest Section Time (Section)	0:10.70 (L800)		m	05 Novemb	per 2024 - 4:57PM	Morrelacttaille			
Top Speed [km/h] (Section)	69.3 (L800)		RACINGSA	Track Rating: Good 4. Weat	ther: Overcast, Rail Position: +9m	Morphettville			
Race State	Finished			1200m-0m,	+12m Remainder				
Section	Overall	L1000	L800	L600	L400	L200			
Section Times	1:00.70 [2] (0:05.71)	0:54.99 [11] (0:11.25)	0:43.74 [12] (0:10.70)	0:33.04 [12] (0:10.75)	0:22.29 [12] (0:10.78)	0:11.51 [4] (0:11.51)			
Average Speed [km/h]	31.6	64.1	68.4	68.3	67.3	62.5			
Top Speed [km/h]	52.7	68.7	69.1	69.3	69.1	65.2			
Avg. Dist. to Rail [m]	12.1	7.4	4.4	3.6	7.9	10.1			
Avg. Stride Freq. [Hz]	1.8	2.5	2.5	2.5	2.5	2.4			
Avg. Stride Length [m]	5.1	7.2	7.6	7.6	7.4	7.1			
Corection Rank 0 12 15 0 12 0 0 0 0 0 0 0 0 0 0 0 0 0	64.1 11 L1000	12- L800	3.4	68.3 12 L600	67.3 12 L400	62.5 -40 beed L200			
2.50 - 2.25 - 2.00 - 1.75 - 1.8 5.1	2.5	2.5	7.6	2.5 7.6	2.5	2.4 • 7.1 - 7 [u] - 6 Stride Length [u] - 5 V			
Overall	L1000	L800		L600	L400	L200			

Report Created: Tue 05 November 2024 17:47:17 GMT+11 (Note: Timing is based on positional data)

[] Ranking at each section and finish

-:--- No data available at this section



Horse/Jockey Name	LUCILLE ROSE/Ju	stin Potter		Morphettville	SA - Professional	
Finish Rank	3		A A A A A A A A A A A A A A A A A A A	Race 7: Peter Elberg I	Funerals Handicap - 1050m	
Fastest Section Time (Section)	0:10.72 (L1000)		The second	05 Novemb	per 2024 - 4:57PM	Mounde attrille
Top Speed [km/h] (Section)	69.8 (Overall)		RACINGSA			Morphettville
Race State	Finished			1200m-0m,	her: Overcast, Rail Position: +9m +12m Remainder	
Section	Overall	L1000	L800	L600	L400	L200
Section Times	1:00.81 [3] (0:05.60)	0:55.21 [10] (0:10.72)	0:44.49 [7] (0:10.72)	0:33.77 [7] (0:10.92)	0:22.85 [5] (0:11.10)	0:11.75 [3] (0:11.75)
Average Speed [km/h]	32.5	67.2	68.3	67.2	65.2	61.3
Top Speed [km/h]	58.8	69.8	69.5	68.3	66.5	65.5
Avg. Dist. to Rail [m]	10.3	7.3	4.3	3.9	3.9	5.8
Avg. Stride Freq. [Hz]	2.1	2.5	2.5	2.5	2.5	2.4
Avg. Stride Length [m]	4.6	7.4	7.5	7.3	7.3	7.1
0 3 6 9 9 12 15 0 Verall	67.2 10 L1000	7 6 6	8.3	7 67.2 L600	5 65.2 L400	61.3 -40 S. Poed L200
AG: Stride Freq. [12]	2.5	2.5 7	7.5	2.5	2.5	2.4 7.1 - 7 - 7.1 - 7 - 7.1 - 7 - 6 - 6 - 5 - 5 - 5 - 5 - 5 - 5 - 5 - 5
Overall	L1000	L800		L600	L400	L200

Report Created: Tue 05 November 2024 17:47:18 GMT+11 (Note: Timing is based on positional data)

[] Ranking at each section and finish

-:--- No data available at this section



Horse/Jockey Name ALPHA FLIGHT/Jason Holder			Morphettville	Morphettville SA - Professional			
Finish Rank	4			Race 7: Peter Elberg F	unerals Handicap - 1050m		
Fastest Section Time (Section)	0:10.60 (L800)		The State	05 Novembe	er 2024 - 4:57PM	Morphettville	
Top Speed [km/h] (Section)	71.0 (Overall)		RACINGSA	Track Rating: Good 4, Weather: Overcast, Rail Position: +9m		Morphettville	
Race State	Finished			1200m-0m, +	+12m Remainder		
Section	Overall	L1000	L800	L600	L400	L200	
Section Times	1:00.89 [4] (0:05.56)	0:55.33 [9] (0:10.71)	0:44.62 [5] (0:10.60)	0:34.02 [3] (0:10.83)	0:23.19 [2] (0:11.10)	0:12.09 [1] (0:12.09)	
Average Speed [km/h]	32.9	67.2	68.7	67.4	65.0	59.7	
Top Speed [km/h]	58.0	71.0	69.8	68.7	66.6	62.6	
Avg. Dist. to Rail [m]	7.0	5.6	3.1	2.4	4.5	6.6	
Avg. Stride Freq. [Hz]	2.3	2.7	2.7	2.6	2.6	2.5	
Avg. Stride Length [m]	4.2	6.7	7.0	7.2	7.0	6.8	
0 3 6 9 12 15 Overall	9 9 L1000	5 61 L800	8.7	5 67.4 L600	2 65.0 L400	59.7 -40 L200	
Age - 2.3 - 4.2	2.7	2.7	.0	2.6	2.6	6.8 2.5 - 6 - 5 - 5 - 4	

L600

L800

Report Created: Tue 05 November 2024 17:47:18 GMT+11 (Note: Timing is based on positional data)

L1000

[] Ranking at each section and finish

Overall

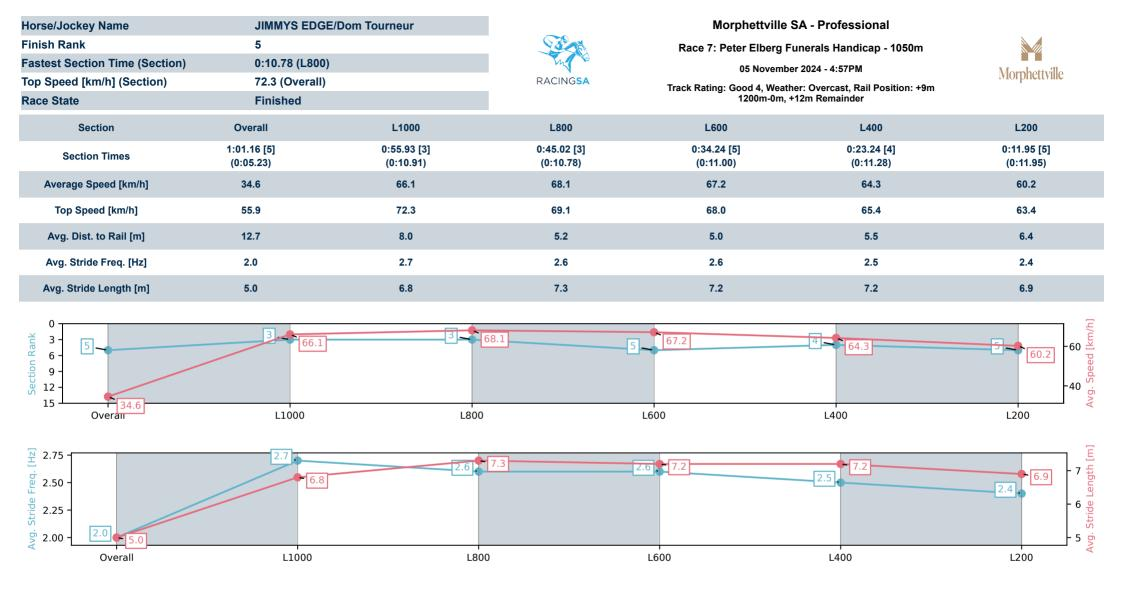
-:--- No data available at this section

NA No data available



L400

L200



Report Created: Tue 05 November 2024 17:47:19 GMT+11 (Note: Timing is based on positional data)

[] Ranking at each section and finish

-:--- No data available at this section



Horse/Jockey Name	MADAM FURPHY/	Samuel Payne				
Finish Rank	6			Race 7: Peter Elberg	Funerals Handicap - 1050m	
Fastest Section Time (Section)	0:10.45 (L800)		m	05 Novem	ber 2024 - 4:57PM	Moundo atta illo
Top Speed [km/h] (Section)	70.7 (L1000)		RACINGSA			Morphettville
Race State	Finished			1200m-0m	ther: Overcast, Rail Position: +9m , +12m Remainder	
Section	Overall	L1000	L800	L600	L400	L200
Section Times	1:01.16 [6] (0:05.90)	0:55.26 [12] (0:10.83)	0:44.43 [11] (0:10.45)	0:33.98 [9] (0:10.95)	0:23.03 [8] (0:11.18)	0:11.85 [8] (0:11.85)
Average Speed [km/h]	31.1	66.4	69.6	66.5	64.6	60.7
Top Speed [km/h]	56.3	70.6	70.7	68.6	65.2	64.4
Avg. Dist. to Rail [m]	10.3	3.4	2.5	2.3	1.7	2.1
Avg. Stride Freq. [Hz]	1.9	2.5	2.5	2.5	2.4	2.4
Avg. Stride Length [m]	4.7	7.4	7.6	7.5	7.3	7.0
Cveral	66.4 12 L1000	11 L800	9.6	9 L600	64.6 8 L400	60.7 -40 S L200
2.4 - 2.2 - 2.0 - <u>1.9 4.7</u> Overall	2.5 7.4 L1000	2.5 L800	7.6	2.5 7.5 L600	2.4 7.3 L400	2.4 7.0 - 7 The second

Report Created: Tue 05 November 2024 17:47:20 GMT+11 (Note: Timing is based on positional data)

[] Ranking at each section and finish

-:--- No data available at this section



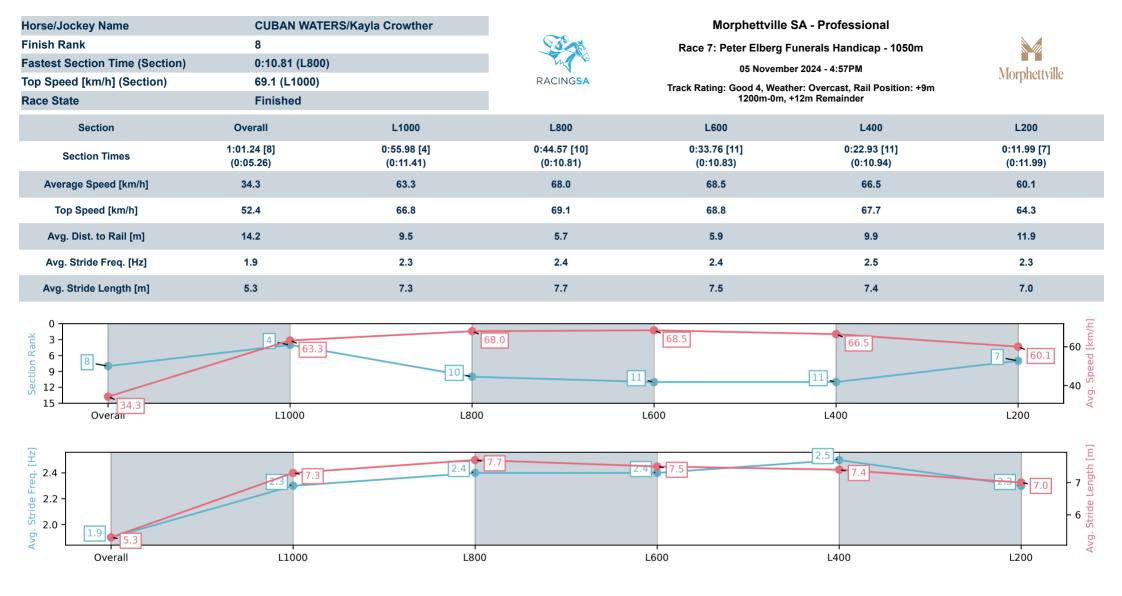
Horse/Jockey Name	SHIKANIC/Zoe Llog	/d		Morphettville	SA - Professional	
Finish Rank	7			Race 7: Peter Elberg F	unerals Handicap - 1050m	
Fastest Section Time (Section)	0:10.69 (L800)		m and	05 Novemb	er 2024 - 4:57PM	Morphettville
Top Speed [km/h] (Section)	69.8 (Overall)		RACINGSA	Track Rating: Good 4, Weat	ner: Overcast, Rail Position: +9m	worphettville
Race State	Finished			1200m-0m,	+12m Remainder	
Section	Overall	L1000	L800	L600	L400	L200
Section Times	1:01.17 [7] (0:05.08)	0:56.09 [1] (0:10.76)	0:45.33 [1] (0:10.69)	0:34.64 [1] (0:11.17)	0:23.47 [1] (0:11.33)	0:12.14 [2] (0:12.14)
Average Speed [km/h]	35.4	67.0	68.5	66.0	64.0	59.2
Top Speed [km/h]	55.6	69.8	69.7	67.4	65.0	62.5
Avg. Dist. to Rail [m]	6.6	5.8	4.4	4.6	4.6	4.9
Avg. Stride Freq. [Hz]	2.0	2.6	2.5	2.4	2.4	2.3
Avg. Stride Length [m]	5.3	7.1	7.6	7.6	7.5	7.2
0 3 6 9 12 15 Overall	L1000	1 L800	58.5	1 66.0 L600	1 64.0 L400	2 59.2 -50 ads -40 bee L200
2.4 - 2.2 - 2.0 -	2.6 7.1 L1000	2.5 L800	7.6	2.4 • 7.6 L600	2.40 2.4 L400	2.3 - 7 Tal - 7 Tal - 7 Tal - 7 Tal - 6 Strong - 7 Tal - 6 Strong - 10 Stro

Report Created: Tue 05 November 2024 17:47:21 GMT+11 (Note: Timing is based on positional data)

[] Ranking at each section and finish

-:--- No data available at this section





Report Created: Tue 05 November 2024 17:47:22 GMT+11 (Note: Timing is based on positional data)

[] Ranking at each section and finish

-:--- No data available at this section



Horse/Jockey Name SWISS WISH/Callan Murray						
Finish Rank	9			Race 7: Peter Elberg F	unerals Handicap - 1050m	
Fastest Section Time (Section)	0:10.65 (L800)		The	05 November 2024 - 4:57PM		
Top Speed [km/h] (Section)	73.7 (Overall)		RACINGSA		her: Overcast, Rail Position: +9m	Morphettville
Race State	Finished			1200m-0m,	+12m Remainder	
Section	Overall	L1000	L800	L600	L400	L200
Section Times	1:01.44 [9] (0:05.35)	0:56.09 [7] (0:10.91)	0:45.18 [4] (0:10.65)	0:34.53 [4] (0:11.11)	0:23.42 [7] (0:11.59)	0:11.83 [10] (0:11.83)
Average Speed [km/h]	33.6	66.1	68.4	65.9	62.5	60.8
Top Speed [km/h]	55.0	73.7	69.1	67.9	64.6	62.7
Avg. Dist. to Rail [m]	3.0	2.2	3.0	3.2	4.5	5.9
Avg. Stride Freq. [Hz]	2.0	2.6	2.6	2.5	2.4	2.4
Avg. Stride Length [m]	5.0	7.0	7.1	6.9	7.1	7.0
0 3 6 9 9 12 15 Overait	7 66.1 7 L1000	4 68. L800	4	4 65.9 L600	7 62.5 L400	60.8 -60 -40 L200
2.6 - 2.4 - 2.2 - 2.2 - 2.0 - <u>2.0</u> 5.0	2.6	2.6 7.1]	2.5 . 6.9	2.4	2.4
Qverall	11000	1 800		1600	1400	1200

L600

L800

Report Created: Tue 05 November 2024 17:47:22 GMT+11 (Note: Timing is based on positional data)

L1000

[] Ranking at each section and finish

́]∳́́ Overall

-:--- No data available at this section

NA No data available



L200

L400

Horse/Jockey Name	GILDED LADY/Roo	chelle Milnes	Morphettville SA - Professional					
Finish Rank	10			Race 7: Peter Elberg	Funerals Handicap - 1050m			
Fastest Section Time (Section)	0:10.70 (L800)		The State	05 Novem	ber 2024 - 4:57PM	Mounhottaille		
Top Speed [km/h] (Section)	72.0 (L1000)		RACINGSA			Morphettville		
Race State	Finished			1200m-0m	ther: Overcast, Rail Position: +9m , +12m Remainder			
Section	Overall	L1000	L800	L600	L400	L200		
Section Times	1:01.49 [10] (0:05.36)	0:56.13 [8] (0:11.09)	0:45.04 [8] (0:10.70)	0:34.34 [8] (0:11.11)	0:23.23 [10] (0:11.36)	0:11.87 [11] (0:11.87)		
Average Speed [km/h]	33.7	65.1	68.4	66.0	63.7	60.7		
Top Speed [km/h]	55.3	70.4	72.0	68.3	64.9	62.7		
Avg. Dist. to Rail [m]	8.5	5.5	4.5	3.3	5.6	7.8		
Avg. Stride Freq. [Hz]	2.4	2.6	2.6	2.5	2.5	2.5		
Avg. Stride Length [m]	4.2	6.9	7.3	7.3	7.1	6.8		
0 3 6 9 12 15 Overall	65.1 8 L1000	8 L800	8.4	8 66.0 L600	63.7 10 L400	60.7 -40 5 L200		
2.6 - 2.5 - 2.4 - <u>2.4</u> 4.2	2.6	2.6	7.3	2.5	2.5	2.5 4 4 5 5 5 5 5 5 5 5 5 5 5 5 5 5 5 5 5 5		
Overall	L1000	L800		L600	L400	L200		

Report Created: Tue 05 November 2024 17:47:23 GMT+11 (Note: Timing is based on positional data)

[] Ranking at each section and finish

-:--- No data available at this section

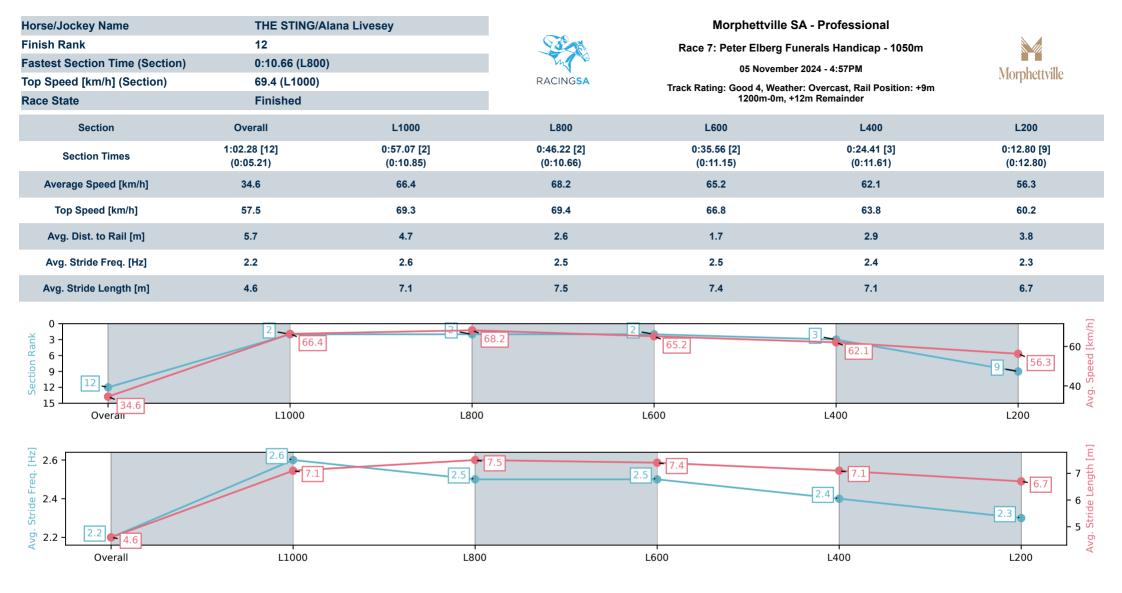


Horse/Jockey Name	REVOLUTION BEL	LE/Ben Price		Morphettville	SA - Professional	
Finish Rank	11		SEC.	Race 7: Peter Elberg F	unerals Handicap - 1050m	
Fastest Section Time (Section)	0:10.67 (L800)		m	05 Novemb	er 2024 - 4:57PM	Moundaattailla
Top Speed [km/h] (Section)	69.3 (Overall)		RACINGSA	Track Rating: Good 4. Weat	her: Overcast, Rail Position: +9m	Morphettville
Race State	Finished			1200m-0m,	+12m Remainder	
Section	Overall	L1000	L800	L600	L400	L200
Section Times	1:01.98 [11] (0:05.33)	0:56.65 [5] (0:10.95)	0:45.70 [6] (0:10.67)	0:35.03 [6] (0:11.04)	0:23.99 [6] (0:11.67)	0:12.32 [12] (0:12.32)
Average Speed [km/h]	34.0	65.7	68.5	66.4	62.0	58.4
Top Speed [km/h]	56.2	69.3	69.2	67.4	65.5	62.6
Avg. Dist. to Rail [m]	5.0	4.5	3.6	3.7	4.7	6.4
Avg. Stride Freq. [Hz]	2.3	2.6	2.6	2.5	2.5	2.4
Avg. Stride Length [m]	4.3	7.0	7.3	7.3	7.0	6.9
B C C C C C C C C C C C C C	65.7 L1000	6 6 L800	8.5	66.4 L600	6 62.0 L400	-58.4 -40 Peed L200
2.6 - 2.5 - 2.4 - 2.3 - 2.3 - 4.3	2.6	2.6	7.3	2.5	2.5	6.9 - 7 [m] - 6 - 9 - 9 - 9 - 9 - 9 - 9 - 9 - 9 - 9
Overall	L1000	L800		L600	L400	L200

[] Ranking at each section and finish

-:--- No data available at this section





- [] Ranking at each section and finish
- -:--- No data available at this section
- NA No data available

