

Morphettville SA

Race 5: MM Electrical (Heat of Sportsbet Rebel Raider Series) - 1100m

02 November 2024 - 2:47PM



Track Rating: Good 4, Weather: Fine, Rail Position: +9m Entire; Sectional 612m



Section Field Time	es						Overall 1:04.09 (0:08.75)	L1000 0:55.34 (0:10.74)	L800 0:44.60 (0:10.94)	L600 0:33.66 (0:11.05)	L400 0:22.61 (0:11.01)	L200 0:11.60 (0:11.60)		
Position	#	Horse/Jockey	Barrier	Top Speed [km/h]	Fastest Section	First 400m							Margin	Distance Travelled From Winner [m]
1	5	DREAMS FULFILLED	7	67.2	0:10.85	0:25.54	1:04.09	0:54.95 [8]	0:44.00 [8]	0:33.10 [6]	0:22.13 [5]	0:11.28 [4]	1:04.09	
		Alan Lai		600-400	400-200		(0:09.14)	(0:10.95)	(0:10.90)	(0:10.97)	(0:10.85)	(0:11.28)		
2	6	DYER	1	67.1	0:10.89	0:25.16	1:04.10	0:55.30 [2]	0:44.39 [2]	0:33.28 [3]	0:22.39 [3]	0:11.47 [3]	0.1L	-3
		Todd Pannell		800-600	600-400		(0:08.80)	(0:10.91)	(0:11.11)	(0:10.89)	(0:10.92)	(0:11.47)		
3	2	DANCING STORM	2	69.3	0:10.74	0:24.97	1:04.17	0:55.42 [1]	0:44.68 [1]	0:33.74 [1]	0:22.69 [1]	0:11.68 [1]	0.5L	-3
		Manoel Nunes		1200-1000	1000-800		(0:08.75)	(0:10.74)	(0:10.94)	(0:11.05)	(0:11.01)	(0:11.68)		
4	10	THUNDER SHOC	10	68.3	0:10.65	0:25.64	1:04.25	0:55.07 [9]	0:44.03 [9]	0:32.94 [9]	0:21.99 [9]	0:11.34 [8]	1.0L	+4
		Kayla Crowther		600-400	400-200		(0:09.18)	(0:11.04)	(0:11.09)	(0:10.95)	(0:10.65)	(0:11.34)		
5	7	IMMORTAL BLISS	4	68.3	0:10.71	0:25.21	1:04.33	0:55.26 [7]	0:44.55 [3]	0:33.64 [2]	0:22.73 [2]	0:11.82 [2]	1.5L	-2
		Callan Murray		1200-1000	1000-800		(0:09.07)	(0:10.71)	(0:10.91)	(0:10.91)	(0:10.91)	(0:11.82)		
6	1	PURE AQUA	8	67.8	0:10.85	0:25.42	1:04.42	0:55.35 [6]	0:44.49 [7]	0:33.40 [7]	0:22.45 [6]	0:11.60 [5]	2.1L	+3
		Lachlan Neindorf		600-400	400-200		(0:09.07)	(0:10.86)	(0:11.09)	(0:10.95)	(0:10.85)	(0:11.60)	-	
7	8	SNORE ROOM	3	67.4	0:10.83	0:25.19	1:04.43	0:55.47 [4]	0:44.64 [5]	0:33.54 [4]	0:22.58 [4]	0:11.58 [6]	2.1L	+2
		Justin Potter		1000-800	1000-800		(0:08.96)	(0:10.83)	(0:11.10)	(0:10.96)	(0:11.00)	(0:11.57)		
8	9	SHADOW EAGLE	5	68.1	0:10.85	0:25.24	1:04.90	0:56.01 [3]	0:45.12 [4]	0:33.98 [5]	0:22.87 [8]	0:12.02 [7]	5.1L	+2
		Rochelle Milnes		600-400	400-200		(0:08.89)	(0:10.89)	(0:11.14)	(0:11.11)	(0:10.85)	(0:12.02)		
9	4	BAY OF PORTLAND	9	67.9	0:10.88	0:25.37	1:04.98	0:55.96 [5]	0:45.08 [6]	0:33.94 [8]	0:22.98 [7]	0:11.99 [9]	5.6L	+6
		Margaret Collett		1200-1000	1000-800		(0:09.02)	(0:10.88)	(0:11.14)	(0:10.96)	(0:10.99)	(0:11.99)		

Scratched: Royal Majesty (#3)

Report Created: Sat 02 November 2024 15:46:47 GMT+11 (Note: Timing is based on positional data)

#

[] Position in running at each section and finish

-:--- No data available at this section

No data available NA

Background shading for fastest section

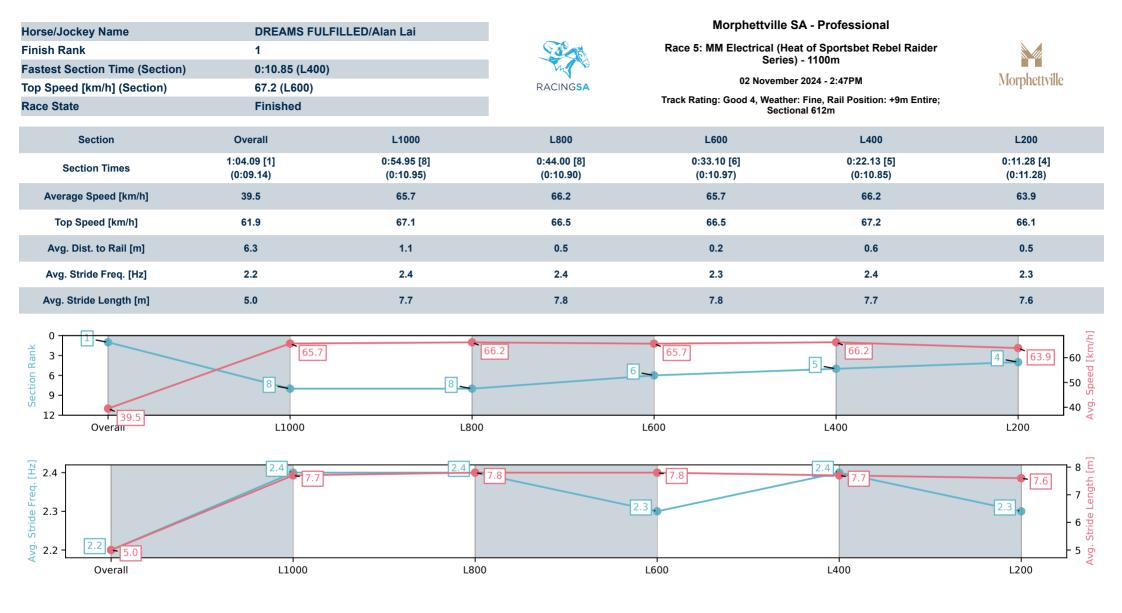
DNF Did not finish

DNT Did not track

Saddle cloth number



Page 1/10



Report Created: Sat 02 November 2024 15:46:49 GMT+11 (Note: Timing is based on positional data)

[] Ranking at each section and finish

-:--- No data available at this section



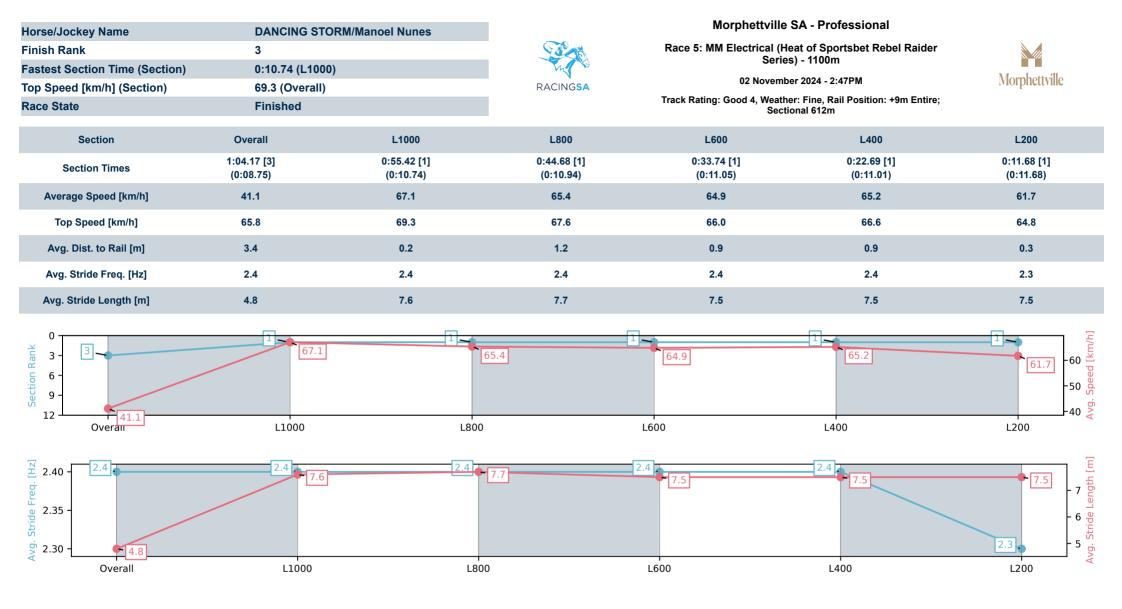
Horse/Jockey Name	DYER/Todd Pannell					
Finish Rank	2			Race 5: MM Electrical (He		
Fastest Section Time (Section)	0:10.89 (L600)		The Co		s) - 1100m	Mauri attailla
Top Speed [km/h] (Section)	67.1 (L800)		RACINGSA	02 November 2024 - 2:47PM		Morphettville
Race State	Finished			Track Rating: Good 4, Weather: Fine, Rail Position: +9m Entire; Sectional 612m		
Section	Overall	L1000	L800	L600	L400	L200
Section Times	1:04.10 [2] (0:08.80)	0:55.30 [2] (0:10.91)	0:44.39 [2] (0:11.11)	0:33.28 [3] (0:10.89)	0:22.39 [3] (0:10.92)	0:11.47 [3] (0:11.47)
Average Speed [km/h]	40.9	65.9	64.4	65.5	66.0	62.8
Top Speed [km/h]	65.1	67.0	65.7	67.1	66.9	65.0
Avg. Dist. to Rail [m]	2.8	0.8	1.3	1.7	1.1	2.9
Avg. Stride Freq. [Hz]	2.2	2.4	2.3	2.3	2.4	2.3
Avg. Stride Length [m]	5.2	7.7	7.8	7.8	7.7	7.3
0 3 6 9 12 0 0 0 0 0 0 0 0 0 0 0 0 0 0 0 0 0 0	2 65.9 L1000	2 (L800	64.4	3 <u>65.5</u> L600	3 66.0 L400	62.8 62.8 60 50 50 40 L200
2.4	2.4 7.7 L1000	2.3 L800	7.8	2.3 . L600	2.4 7.7 L400	L200 8 8 9 9 9 9 9 9 9 9 9 9 9 9 9 9 9 9 9

Report Created: Sat 02 November 2024 15:46:50 GMT+11 (Note: Timing is based on positional data)

[] Ranking at each section and finish

-:--- No data available at this section



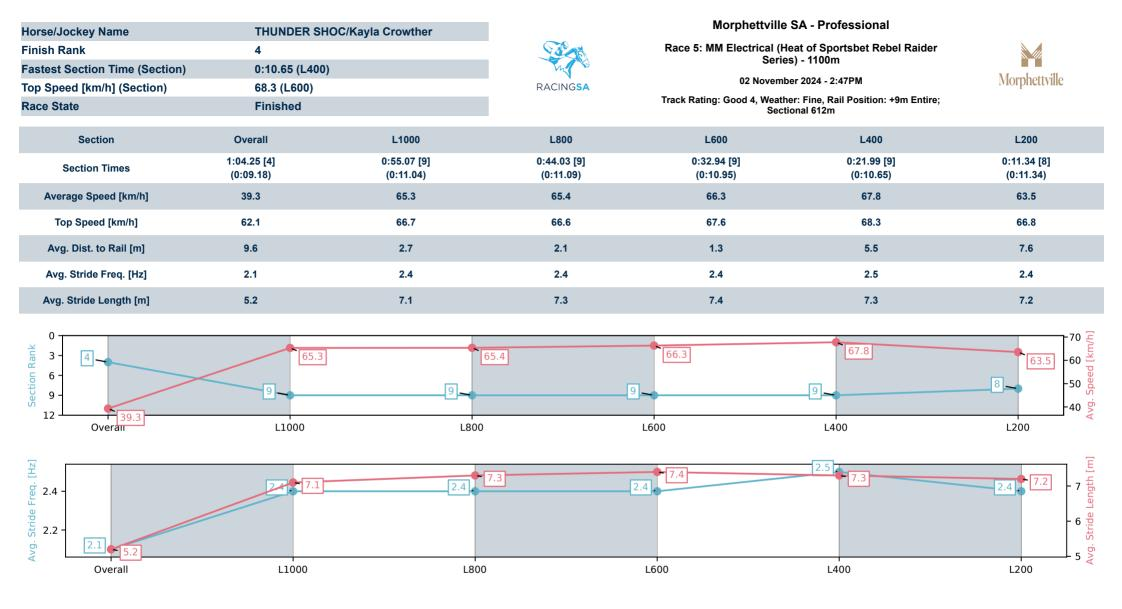


Report Created: Sat 02 November 2024 15:46:51 GMT+11 (Note: Timing is based on positional data)

[] Ranking at each section and finish

-:---- No data available at this section





Report Created: Sat 02 November 2024 15:46:52 GMT+11 (Note: Timing is based on positional data)

[] Ranking at each section and finish

-:--- No data available at this section



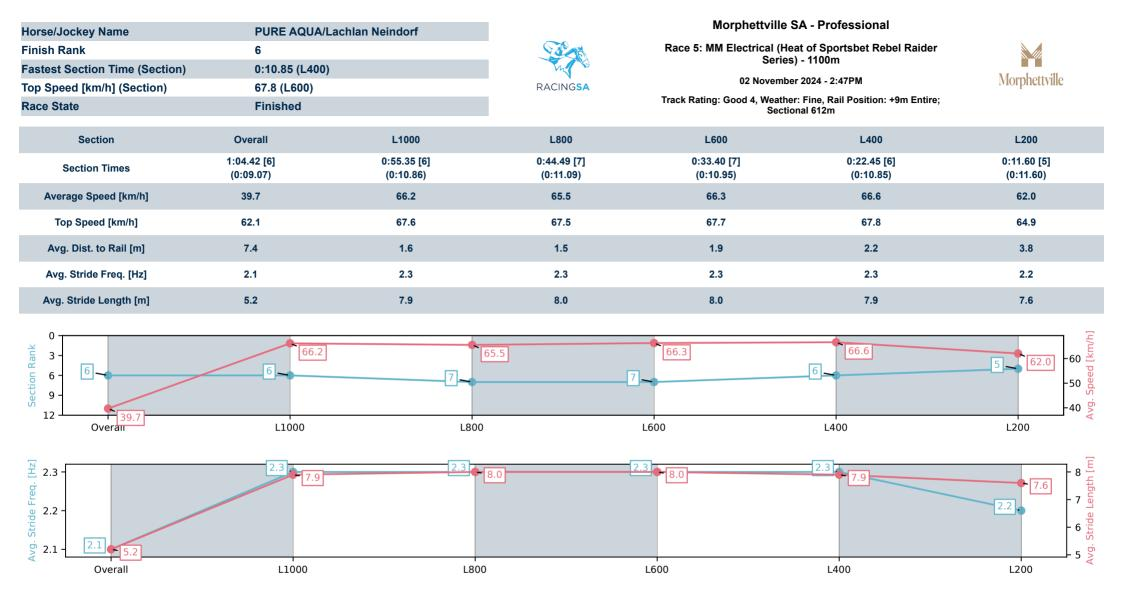
Horse/Jockey Name	IMMORTAL BLISS/Callan Murray						
Finish Rank	5			Race 5: MM Electrical (He			
Fastest Section Time (Section)	0:10.71 (L1000)		The so	Series) - 1100m		Mounhatteilla	
Top Speed [km/h] (Section)	68.3 (Overall)		RACINGSA	02 November 2024 - 2:47PM		Morphettville	
Race State	Finished			Track Rating: Good 4, Weather: Fine, Rail Position: +9m Entire; Sectional 612m			
Section	Overall	L1000	L800	L600	L400	L200	
Section Times	1:04.33 [5] (0:09.07)	0:55.26 [7] (0:10.71)	0:44.55 [3] (0:10.91)	0:33.64 [2] (0:10.91)	0:22.73 [2] (0:10.91)	0:11.82 [2] (0:11.82)	
Average Speed [km/h]	39.7	67.2	65.7	65.8	66.1	60.9	
Top Speed [km/h]	64.9	68.3	66.7	66.7	67.9	64.3	
Avg. Dist. to Rail [m]	5.1	1.8	1.1	0.7	1.1	1.8	
Avg. Stride Freq. [Hz]	2.2	2.4	2.3	2.3	2.4	2.3	
Avg. Stride Length [m]	5.0	7.7	8.0	7.7	7.6	7.3	
Section Ray	67.2 7 L1000	3 6 L800	5.7	2 65.8 L600	2 66.1 L400	60.9 60.9 50 Sove L200	
2.4 - 2.3 - 2.2 - 2.2 - 5.0	2.4	2.3	8.0	2.3	2.4	- 5 Stride Length [m]	
Overall	L1000	L800		L600	L400	L200	

Report Created: Sat 02 November 2024 15:46:52 GMT+11 (Note: Timing is based on positional data)

[] Ranking at each section and finish

-:--- No data available at this section





Report Created: Sat 02 November 2024 15:46:53 GMT+11 (Note: Timing is based on positional data)

[] Ranking at each section and finish

-:--- No data available at this section



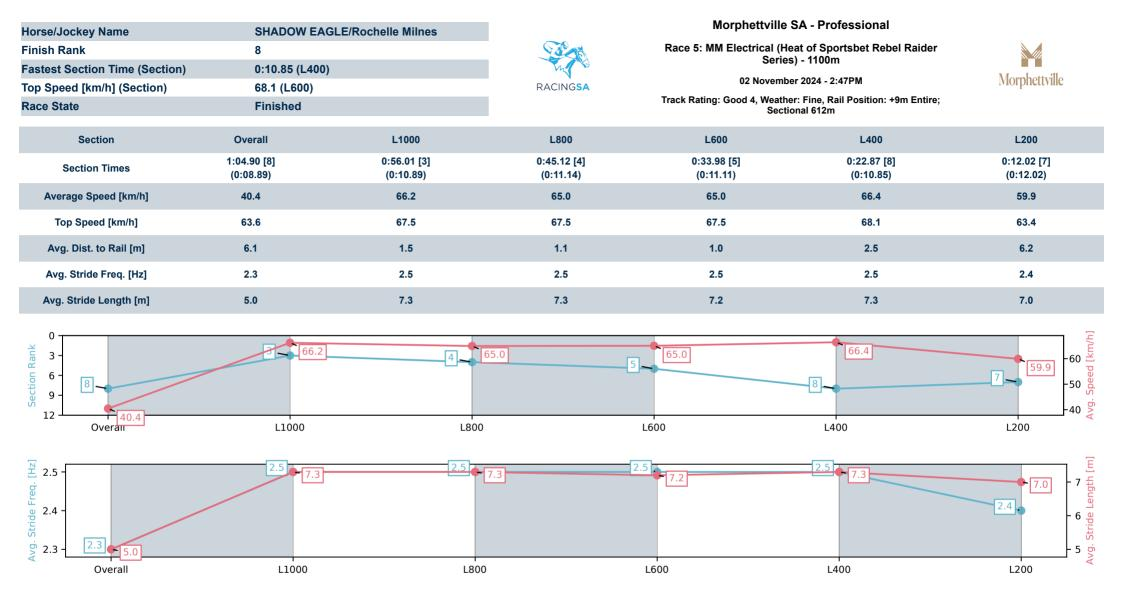
Horse/Jockey Name SNORE ROOM/Justin Potter			Morphettville SA - Professional					
Finish Rank	7			Race 5: MM Electrical (H				
Fastest Section Time (Section)	0:10.83 (L1000)			Series) - 1100m				
Top Speed [km/h] (Section)	67.4 (L1000)		RACINGSA	02 November 2024 - 2:47PM		Morphettville		
Race State	Finished		I	Track Rating: Good 4, Weather: Fine, Rail Position: +9m I Sectional 612m				
Section	Overall	L1000	L800	L600	L400	L200		
Section Times	1:04.43 [7] (0:08.96)	0:55.47 [4] (0:10.83)	0:44.64 [5] (0:11.10)	0:33.54 [4] (0:10.96)	0:22.58 [4] (0:11.00)	0:11.58 [6] (0:11.57)		
Average Speed [km/h]	40.2	66.4	65.3	66.0	65.6	62.1		
Top Speed [km/h]	64.5	67.3	67.4	67.0	66.5	63.9		
Avg. Dist. to Rail [m]	4.5	1.2	1.1	1.0	3.0	5.1		
Avg. Stride Freq. [Hz]	2.2	2.4	2.3	2.3	2.4	2.3		
Avg. Stride Length [m]	5.2	7.7	7.9	7.9	7.7	7.4		
vection Rank 0 3 6 6 9 12 Overall	4 66.4 L1000	5 	65.3	4 66.0 L600	4 65.6 L400	62.1 6 -50 ods -50 ods -50 ods -50 ods -40 off L200		
Z.2 - 2.2 - 5.2	2.4	2.3	7.9	2.3	2.4	2.3 7.4 - 7 - 6 - 5 - 5 - 6 - 5 - 6 - 5		
Overall	L1000	L800)	L600	L400	L200		

Report Created: Sat 02 November 2024 15:46:54 GMT+11 (Note: Timing is based on positional data)

[] Ranking at each section and finish

-:--- No data available at this section





Report Created: Sat 02 November 2024 15:46:55 GMT+11 (Note: Timing is based on positional data)

[] Ranking at each section and finish

-:--- No data available at this section



Horse/Jockey Name	BAY OF PORTLAN	D/Margaret Collett		Morphettville			
Finish Rank	9		Race 5: MM Electric		eat of Sportsbet Rebel Raider		
Fastest Section Time (Section)	0:10.88 (L1000)		The second se	Series) - 1100m			
Top Speed [km/h] (Section)	67.9 (Overall)		RACINGSA	02 November 2024 - 2:47PM Track Rating: Good 4, Weather: Fine, Rail Position: +9m Entire; Sectional 612m		Morphettville	
Race State	Finished						
Section	Overall	L1000	L800	L600	L400	L200	
Section Times	1:04.98 [9] (0:09.02)	0:55.96 [5] (0:10.88)	0:45.08 [6] (0:11.14)	0:33.94 [8] (0:10.96)	0:22.98 [7] (0:10.99)	0:11.99 [9] (0:11.99)	
Average Speed [km/h]	40.0	66.2	65.4	66.4	65.8	60.1	
Top Speed [km/h]	64.5	67.9	67.6	67.6	67.2	63.5	
Avg. Dist. to Rail [m]	8.9	4.0	3.1	2.2	4.8	7.6	
Avg. Stride Freq. [Hz]	2.2	2.4	2.3	2.4	2.4	2.2	
Avg. Stride Length [m]	5.2	7.6	7.8	7.9	7.5	7.2	
0 3 6 9 9 12 40.0	5	66	4	8	65.8	60.1 -50 80 50 -40 F	
2.4 - Overaii	2.4 7.6	2.3	3	L600	2.4 7.5	L200 8 [u] 7.2 6 style 5 %	
Overall	L1000	L800		L600	L400	L200	

Report Created: Sat 02 November 2024 15:46:56 GMT+11 (Note: Timing is based on positional data)

[] Ranking at each section and finish

-:--- No data available at this section

