Morphettville SA



Race 7: Petaluma Wines Handicap (Heat of Sportsbet Viddora Series) - 1200m 05 October 2024 - 4:09PM

Morphettville

Track Rating: Good 4, Weather: Overcast, Rail Position: True

Section Field Time	es						Overall 1:10.59 (0:13.91)	L1000 0:56.68 (0:10.52)	L800 0:46.15 (0:11.06)	L600 0:35.09 (0:11.53)	L400 0:23.56 (0:11.56)	L200 0:11.99 (0:11.99)		
Position	#	Horse/Jockey	Barrier	Top Speed [km/h]	Fastest Section	First 400m							Margin	Distance Travelled From Winner [m]
1	7	CARARADA	10	67.6	0:10.83	0:24.97	1:10.59	0:56.45 [4]	0:45.62 [6]	0:34.33 [8]	0:22.82 [10]	0:11.46 [8]	1:10.59	
		Rochelle Milnes		1200-1000	1000-800		(0:14.14)	(0:10.83)	(0:11.28)	(0:11.51)	(0:11.36)	(0:11.46)		
2	5	MISS REMSKI	5	69.8	0:10.56	0:24.93	1:10.95	0:56.59 [8]	0:46.02 [5]	0:34.93 [4]	0:23.56 [4]	0:12.13 [3]	2.4L	-9
		Margaret Collett		1200-1000	1000-800		(0:14.36)	(0:10.56)	(0:11.09)	(0:11.37)	(0:11.43)	(0:12.13)		
3	3	HAMSLETTE	8	68.1	0:10.72	0:25.01	1:11.05	0:56.76 [5]	0:46.04 [7]	0:34.83 [6]	0:23.43 [8]	0:11.97 [7]	3.1L	-6
		Caitlin Jones		1200-1000	1000-800		(0:14.28)	(0:10.72)	(0:11.21)	(0:11.40)	(0:11.46)	(0:11.97)		
4	13	LUCILLE ROSE	13	71.2	0:10.52	0:24.43	1:11.05	0:57.14 [1]	0:46.62 [1]	0:35.56 [1]	0:24.03 [1]	0:12.45 [1]	3.1L	-7
		Justin Potter		1200-1000	1000-800		(0:13.91)	(0:10.52)	(0:11.06)	(0:11.53)	(0:11.57)	(0:12.45)		
5	11	SHARENDIPITY	12	69.0	0:10.52	0:24.87	1:11.07	0:56.72 [7]	0:46.20 [4]	0:35.01 [5]	0:23.60 [5]	0:12.13 [5]	3.2L	-8
		Taylor Johnstone		1200-1000	1000-800		(0:14.35)	(0:10.52)	(0:11.19)	(0:11.41)	(0:11.47)	(0:12.13)		
6	9	COURAGEOUS LASS	9	68.7	0:10.69	0:25.28	1:11.08	0:56.48 [12]	0:45.79 [12]	0:34.66 [11]	0:23.24 [11]	0:12.02 [6]	3.3L	-5
		Jason Holder		1200-1000	1000-800		(0:14.60)	(0:10.69)	(0:11.13)	(0:11.42)	(0:11.22)	(0:12.02)		
7	10	PROBATE	3	69.4	0:10.80	0:25.21	1:11.10	0:56.69 [10]	0:45.89 [10]	0:34.68 [10]	0:23.35 [9]	0:11.91 [9]	3.4L	-5
		Teagan Voorham		1200-1000	1000-800		(0:14.41)	(0:10.80)	(0:11.21)	(0:11.33)	(0:11.44)	(0:11.91)		
8	6	SILVER CLIFF	6	68.4	0:10.63	0:24.62	1:11.18	0:57.19 [2]	0:46.56 [3]	0:35.49 [3]	0:24.14 [2]	0:12.51 [2]	3.9L	-11
		Tayla Childs		1200-1000	1000-800		(0:13.99)	(0:10.63)	(0:11.07)	(0:11.35)	(0:11.63)	(0:12.51)		
9	2	OUR SHINING STAR	2	72.1	0:10.72	0:25.27	1:11.19	0:56.64 [11]	0:45.92 [11]	0:34.64 [12]	0:23.29 [12]	0:11.96 [11]	4.0L	-9
		Jake Toeroek		1200-1000	1000-800		(0:14.55)	(0:10.72)	(0:11.28)	(0:11.35)	(0:11.33)	(0:11.96)		
10	8	COLORADO CRUZ	11	70.7	0:10.44	0:24.53	1:11.21	0:57.12 [3]	0:46.68 [2]	0:35.57 [2]	0:23.92 [3]	0:12.34 [4]	4.1L	-3
		Kayla Crowther		1200-1000	1000-800		(0:14.09)	(0:10.44)	(0:11.11)	(0:11.65)	(0:11.57)	(0:12.34)		

Report Created: Sat 05 October 2024 16:59:29 GMT+10 (Note: Timing is based on positional data)

[] Position in running at each section and finish -:--- No data available at this section

NA No data available

Background shading for fastest section

Saddle cloth number

DNF Did not finishDNT Did not track



Morphettville SA



Race 7: Petaluma Wines Handicap (Heat of Sportsbet Viddora Series) - 1200m 05 October 2024 - 4:09PM

Morphettville Morphettville

Track Rating: Good 4, Weather: Overcast, Rail Position: True

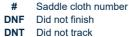
Section Field Time	es						Overall 1:10.59 (0:13.91)	L1000 0:56.68 (0:10.52)	L800 0:46.15 (0:11.06)	L600 0:35.09 (0:11.53)	L400 0:23.56 (0:11.56)	L200 0:11.99 (0:11.99)		
Position	#	Horse/Jockey	Barrier	Top Speed [km/h]	Fastest Section	First 400m							Margin	Distance Travelled From Winner [m]
11	12	VALENTINA CHARM	7	68.3	0:10.75	0:25.39	1:11.26	0:56.62 [13]	0:45.87 [13]	0:34.67 [13]	0:23.32 [13]	0:11.78 [13]	4.5L	-3
		Ben Price		1200-1000	1000-800		(0:14.64)	(0:10.75)	(0:11.20)	(0:11.35)	(0:11.54)	(0:11.78)		
12	4	KRISTOBEL	4	67.9	0:10.78	0:25.07	1:11.43	0:57.14 [6]	0:46.36 [8]	0:35.19 [7]	0:23.82 [6]	0:12.22 [10]	5.6L	-6
		Dom Tourneur		1200-1000	1000-800		(0:14.28)	(0:10.78)	(0:11.17)	(0:11.37)	(0:11.60)	(0:12.22)		
13	1	IN THE DARKNESS	1	68.6	0:10.75	0:25.13	1:11.53	0:57.15 [9]	0:46.40 [9]	0:35.22 [9]	0:23.91 [7]	0:12.28 [12]	6.3L	-11
		Jessica Eaton		1200-1000	1000-800		(0:14.38)	(0:10.75)	(0:11.18)	(0:11.31)	(0:11.63)	(0:12.28)		

Report Created: Sat 05 October 2024 16:59:29 GMT+10 (Note: Timing is based on positional data)

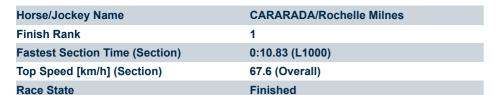
[] Position in running at each section and finish -:--- No data available at this section

NA No data available

No data available Eackground shading for fastest section









Race 7: Petaluma Wines Handicap (Heat of Sportsbet Viddora Series) - 1200m

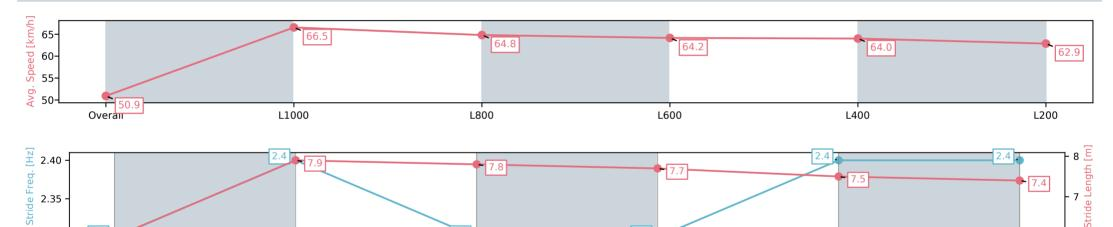


05 October 2024 - 4:09PM

Track Rating: Good 4, Weather: Overcast, Rail Position: True

L400

Section	Overall	L1000	L800	L600	L400	L200
Section Times	1:10.59 [1] (0:14.14)	0:56.45 [4] (0:10.83)	0:45.62 [6] (0:11.28)	0:34.33 [8] (0:11.51)	0:22.82 [10] (0:11.36)	0:11.46 [8] (0:11.46)
Average Speed [km/h]	50.9	66.5	64.8	64.2	64.0	62.9
Top Speed [km/h]	67.6	67.5	65.9	65.9	64.8	64.9
Avg. Dist. to Rail [m]	9.5	5.0	4.3	5.1	8.1	9.8
Avg. Stride Freq. [Hz]	2.3	2.4	2.3	2.3	2.4	2.4
Avg. Stride Length [m]	6.0	7.9	7.8	7.7	7.5	7.4



L600

2.3

L800



L1000

Ranking at each section and finish

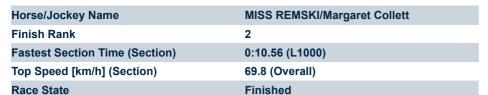
Overall

:--.- No data available at this section

NA No data available

2.30







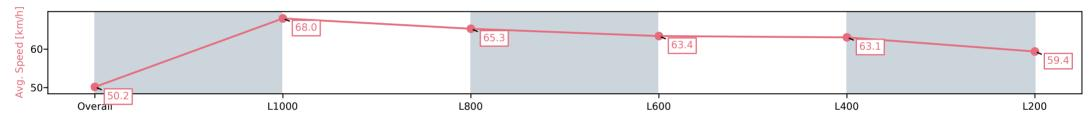
Race 7: Petaluma Wines Handicap (Heat of Sportsbet Viddora Series) - 1200m



05 October 2024 - 4:09PM

Track Rating: Good 4, Weather: Overcast, Rail Position: True

Section	Overall	L1000	L800	L600	L400	L200
Section Times	1:10.95 [2] (0:14.36)	0:56.59 [8] (0:10.56)	0:46.02 [5] (0:11.09)	0:34.93 [4] (0:11.37)	0:23.56 [4] (0:11.43)	0:12.13 [3] (0:12.13)
Average Speed [km/h]	50.2	68.0	65.3	63.4	63.1	59.4
Top Speed [km/h]	67.9	69.8	68.7	64.5	63.8	62.0
Avg. Dist. to Rail [m]	6.1	2.7	1.6	0.3	2.0	2.8
Avg. Stride Freq. [Hz]	2.3	2.5	2.4	2.4	2.5	2.4
Avg. Stride Length [m]	5.7	7.5	7.2	7.0	7.0	6.8



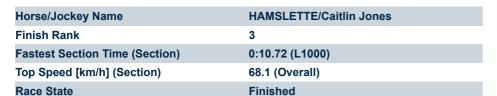




[] Ranking at each section and finish

:--.- No data available at this section







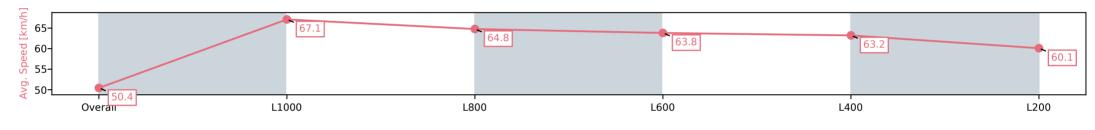
Race 7: Petaluma Wines Handicap (Heat of Sportsbet Viddora Series) - 1200m



05 October 2024 - 4:09PM

Track Rating: Good 4, Weather: Overcast, Rail Position: True

Section	Overall	L1000	L800	L600	L400	L200
Section Times	1:11.05 [3] (0:14.28)	0:56.76 [5] (0:10.72)	0:46.04 [7] (0:11.21)	0:34.83 [6] (0:11.40)	0:23.43 [8] (0:11.46)	0:11.97 [7] (0:11.97)
Average Speed [km/h]	50.4	67.1	64.8	63.8	63.2	60.1
Top Speed [km/h]	67.7	68.1	65.9	65.1	63.9	63.9
Avg. Dist. to Rail [m]	6.8	2.8	2.4	2.0	5.7	7.9
Avg. Stride Freq. [Hz]	2.3	2.4	2.3	2.3	2.3	2.3
Avg. Stride Length [m]	5.9	7.8	7.9	7.7	7.5	7.3



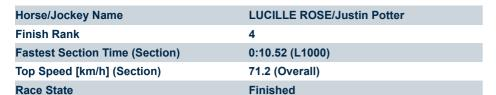




Ranking at each section and finish

:--.- No data available at this section







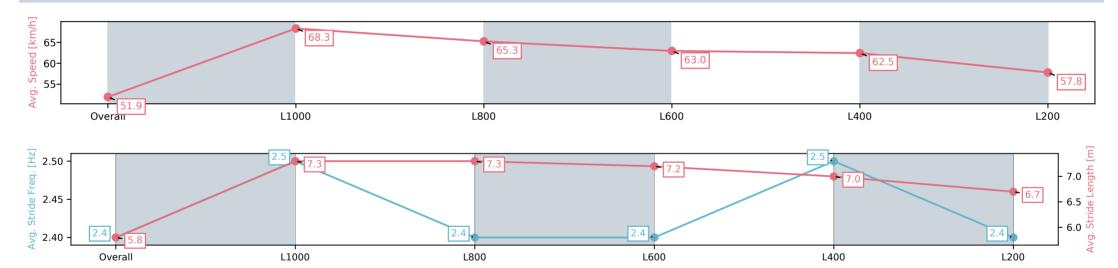
Race 7: Petaluma Wines Handicap (Heat of Sportsbet Viddora Series) - 1200m



05 October 2024 - 4:09PM

Track Rating: Good 4, Weather: Overcast, Rail Position: True

Section	Overall	L1000	L800	L600	L400	L200
Section Times	1:11.05 [4] (0:13.91)	0:57.14 [1] (0:10.52)	0:46.62 [1] (0:11.06)	0:35.56 [1] (0:11.53)	0:24.03 [1] (0:11.57)	0:12.45 [1] (0:12.45)
Average Speed [km/h]	51.9	68.3	65.3	63.0	62.5	57.8
Top Speed [km/h]	68.2	71.2	66.5	64.1	64.0	60.8
Avg. Dist. to Rail [m]	11.2	2.1	1.0	1.6	2.0	0.7
Avg. Stride Freq. [Hz]	2.4	2.5	2.4	2.4	2.5	2.4
Avg. Stride Length [m]	5.8	7.3	7.3	7.2	7.0	6.7

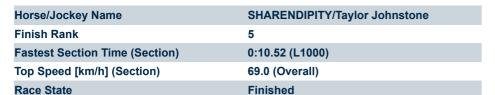




Ranking at each section and finish

:--.- No data available at this section







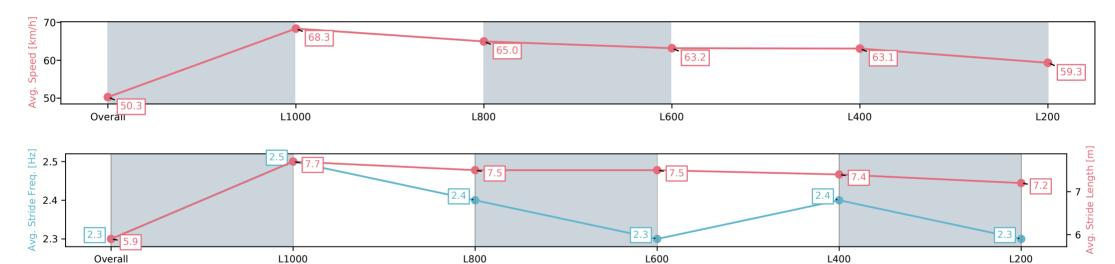
Race 7: Petaluma Wines Handicap (Heat of Sportsbet Viddora Series) - 1200m



05 October 2024 - 4:09PM

Track Rating: Good 4, Weather: Overcast, Rail Position: True

Section	Overall	L1000	L800	L600	L400	L200
Section Times	1:11.07 [5] (0:14.35)	0:56.72 [7] (0:10.52)	0:46.20 [4] (0:11.19)	0:35.01 [5] (0:11.41)	0:23.60 [5] (0:11.47)	0:12.13 [5] (0:12.13)
Average Speed [km/h]	50.3	68.3	65.0	63.2	63.1	59.3
Top Speed [km/h]	68.2	69.0	67.3	64.3	63.9	62.2
Avg. Dist. to Rail [m]	11.3	5.8	2.6	0.6	3.7	5.6
Avg. Stride Freq. [Hz]	2.3	2.5	2.4	2.3	2.4	2.3
Avg. Stride Length [m]	5.9	7.7	7.5	7.5	7.4	7.2

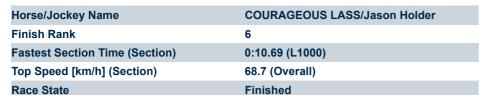




] Ranking at each section and finish

:--.- No data available at this section







Race 7: Petaluma Wines Handicap (Heat of Sportsbet Viddora Series) - 1200m



L200

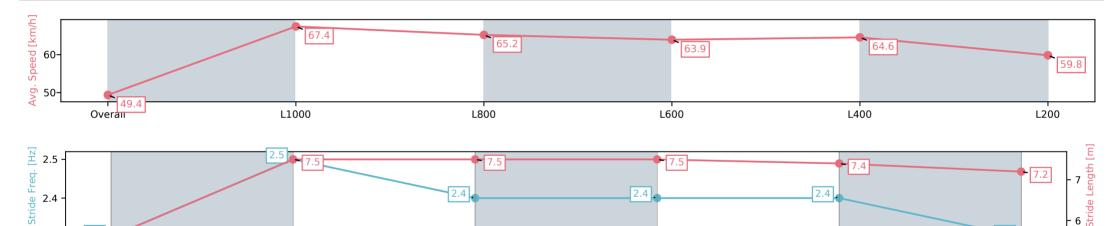
Page 8/15

05 October 2024 - 4:09PM

Track Rating: Good 4, Weather: Overcast, Rail Position: True

L400

Section	Overall	L1000	L800	L600	L400	L200
Section Times	1:11.08 [6] (0:14.60)	0:56.48 [12] (0:10.69)	0:45.79 [12] (0:11.13)	0:34.66 [11] (0:11.42)	0:23.24 [11] (0:11.22)	0:12.02 [6] (0:12.02)
Average Speed [km/h]	49.4	67.4	65.2	63.9	64.6	59.8
Top Speed [km/h]	67.5	68.7	66.4	65.4	65.1	63.8
Avg. Dist. to Rail [m]	7.6	3.8	2.9	2.4	4.7	5.9
Avg. Stride Freq. [Hz]	2.3	2.5	2.4	2.4	2.4	2.3
Avg. Stride Length [m]	5.6	7.5	7.5	7.5	7.4	7.2



L600

L800



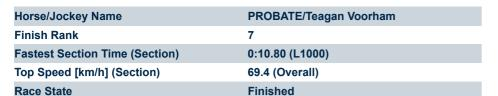
L1000

[] Ranking at each section and finish

:--.- No data available at this section

Overall







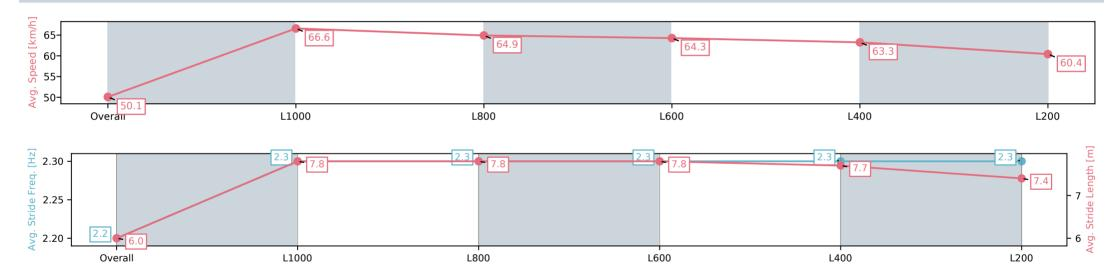
Race 7: Petaluma Wines Handicap (Heat of Sportsbet Viddora Series) - 1200m

05 October 2024 - 4:09PM



Track Rating: Good 4, Weather: Overcast, Rail Position: True

Section	Overall	L1000	L800	L600	L400	L200
Section Times	1:11.10 [7] (0:14.41)	0:56.69 [10] (0:10.80)	0:45.89 [10] (0:11.21)	0:34.68 [10] (0:11.33)	0:23.35 [9] (0:11.44)	0:11.91 [9] (0:11.91)
Average Speed [km/h]	50.1	66.6	64.9	64.3	63.3	60.4
Top Speed [km/h]	66.0	69.4	65.8	65.0	64.2	62.6
Avg. Dist. to Rail [m]	4.0	3.1	2.8	2.4	3.4	4.5
Avg. Stride Freq. [Hz]	2.2	2.3	2.3	2.3	2.3	2.3
Avg. Stride Length [m]	6.0	7.8	7.8	7.8	7.7	7.4





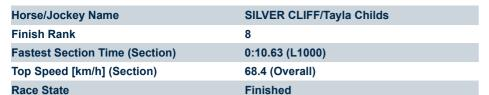
Ranking at each section and finish

:--.- No data available at this section

NA No data available



Page 9/15





Race 7: Petaluma Wines Handicap (Heat of Sportsbet Viddora Series) - 1200m

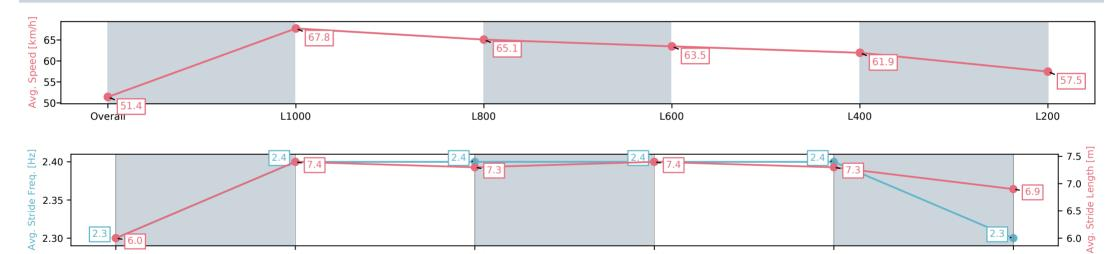


05 October 2024 - 4:09PM

Track Rating: Good 4, Weather: Overcast, Rail Position: True

L400

Section	Overall	L1000	L800	L600	L400	L200
Section Times	1:11.18 [8] (0:13.99)	0:57.19 [2] (0:10.63)	0:46.56 [3] (0:11.07)	0:35.49 [3] (0:11.35)	0:24.14 [2] (0:11.63)	0:12.51 [2] (0:12.51)
Average Speed [km/h]	51.4	67.8	65.1	63.5	61.9	57.5
Top Speed [km/h]	68.3	68.4	66.6	64.0	63.0	60.3
Avg. Dist. to Rail [m]	5.5	0.9	0.4	0.2	0.2	0.2
Avg. Stride Freq. [Hz]	2.3	2.4	2.4	2.4	2.4	2.3
Avg. Stride Length [m]	6.0	7.4	7.3	7.4	7.3	6.9



L600

L800



L1000

Ranking at each section and finish

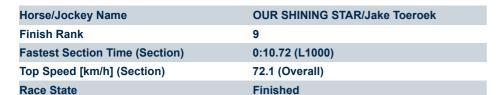
Overall

No data available at this section

No data available NA

2.30







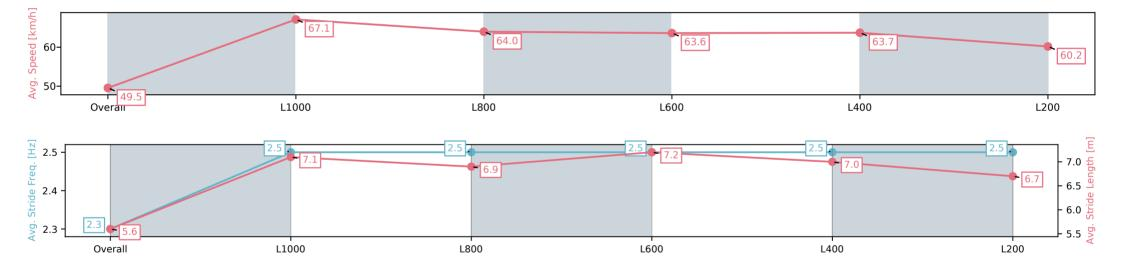
Race 7: Petaluma Wines Handicap (Heat of Sportsbet Viddora Series) - 1200m

05 October 2024 - 4:09PM



Track Rating: Good 4, Weather: Overcast, Rail Position: True

Section	Overall	L1000	L800	L600	L400	L200
Section Times	1:11.19 [9] (0:14.55)	0:56.64 [11] (0:10.72)	0:45.92 [11] (0:11.28)	0:34.64 [12] (0:11.35)	0:23.29 [12] (0:11.33)	0:11.96 [11] (0:11.96)
Average Speed [km/h]	49.5	67.1	64.0	63.6	63.7	60.2
Top Speed [km/h]	68.2	72.1	65.1	64.2	64.1	64.0
Avg. Dist. to Rail [m]	3.0	1.5	1.0	0.4	1.6	1.9
Avg. Stride Freq. [Hz]	2.3	2.5	2.5	2.5	2.5	2.5
Avg. Stride Length [m]	5.6	7.1	6.9	7.2	7.0	6.7

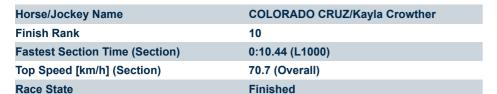




[] Ranking at each section and finish

:--.- No data available at this section







Race 7: Petaluma Wines Handicap (Heat of Sportsbet Viddora Series) - 1200m

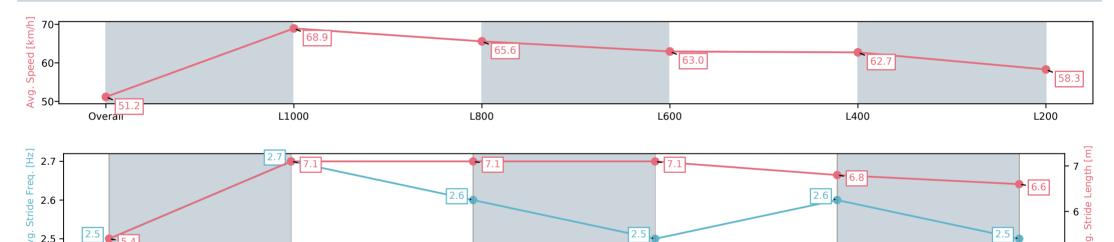
05 October 2024 - 4:09PM

L400



Track Rating: Good 4, Weather: Overcast, Rail Position: True

Section	Overall	L1000	L800	L600	L400	L200
Section Times	1:11.21 [10] (0:14.09)	0:57.12 [3] (0:10.44)	0:46.68 [2] (0:11.11)	0:35.57 [2] (0:11.65)	0:23.92 [3] (0:11.57)	0:12.34 [4] (0:12.34)
Average Speed [km/h]	51.2	68.9	65.6	63.0	62.7	58.3
Top Speed [km/h]	70.5	70.7	66.9	63.9	63.9	61.2
Avg. Dist. to Rail [m]	10.2	5.0	3.2	3.6	5.5	7.0
Avg. Stride Freq. [Hz]	2.5	2.7	2.6	2.5	2.6	2.5
Avg. Stride Length [m]	5.4	7.1	7.1	7.1	6.8	6.6



L600

L800



L1000

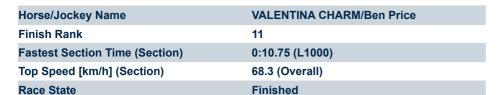
[] Ranking at each section and finish

:--.- No data available at this section

Overall

NA No data available







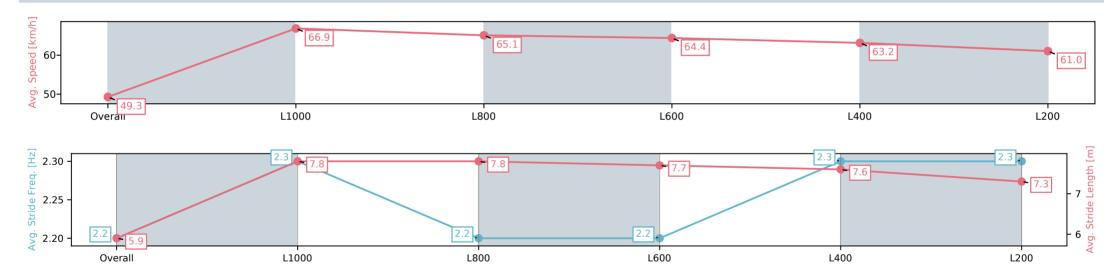
Race 7: Petaluma Wines Handicap (Heat of Sportsbet Viddora Series) - 1200m

05 October 2024 - 4:09PM



Track Rating: Good 4, Weather: Overcast, Rail Position: True

Section	Overall	L1000	L800	L600	L400	L200
Section Times	1:11.26 [11] (0:14.64)	0:56.62 [13] (0:10.75)	0:45.87 [13] (0:11.20)	0:34.67 [13] (0:11.35)	0:23.32 [13] (0:11.54)	0:11.78 [13] (0:11.78)
Average Speed [km/h]	49.3	66.9	65.1	64.4	63.2	61.0
Top Speed [km/h]	66.2	68.3	65.8	65.7	63.9	63.1
Avg. Dist. to Rail [m]	6.9	3.5	3.4	3.2	7.6	9.6
Avg. Stride Freq. [Hz]	2.2	2.3	2.2	2.2	2.3	2.3
Avg. Stride Length [m]	5.9	7.8	7.8	7.7	7.6	7.3

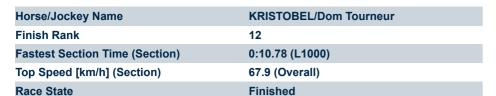




Ranking at each section and finish

:--.- No data available at this section







Race 7: Petaluma Wines Handicap (Heat of Sportsbet Viddora Series) - 1200m



05 October 2024 - 4:09PM

Track Rating: Good 4, Weather: Overcast, Rail Position: True

L400

Section	Overall	L1000	L800	L600	L400	L200
Section Times	1:11.43 [12] (0:14.28)	0:57.14 [6] (0:10.78)	0:46.36 [8] (0:11.17)	0:35.19 [7] (0:11.37)	0:23.82 [6] (0:11.60)	0:12.22 [10] (0:12.22)
Average Speed [km/h]	50.3	66.8	65.1	64.0	62.3	59.0
Top Speed [km/h]	67.1	67.9	66.0	65.8	63.7	61.8
Avg. Dist. to Rail [m]	4.6	2.4	2.2	2.3	3.7	7.0
Avg. Stride Freq. [Hz]	2.4	2.5	2.4	2.4	2.4	2.4
Avg. Stride Length [m]	5.7	7.5	7.4	7.3	7.2	7.0



L600

2.4

L800



L1000

Ranking at each section and finish

Overall

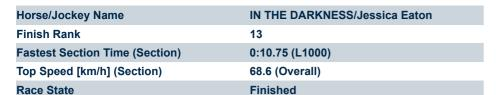
:--.- No data available at this section

NA No data available

2.40



Avg.





Race 7: Petaluma Wines Handicap (Heat of Sportsbet Viddora Series) - 1200m

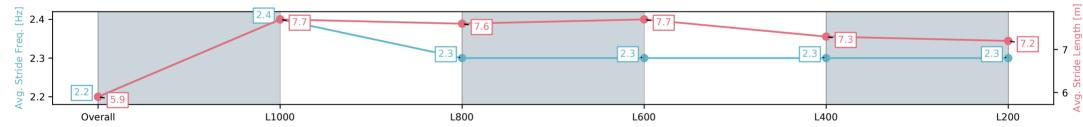


05 October 2024 - 4:09PM

Track Rating: Good 4, Weather: Overcast, Rail Position: True

Section	Overall	L1000	L800	L600	L400	L200
Section Times	1:11.53 [13] (0:14.38)	0:57.15 [9] (0:10.75)	0:46.40 [9] (0:11.18)	0:35.22 [9] (0:11.31)	0:23.91 [7] (0:11.63)	0:12.28 [12] (0:12.28)
Average Speed [km/h]	50.1	66.9	64.2	63.6	61.9	58.6
Top Speed [km/h]	66.9	68.6	65.0	64.6	63.4	62.1
Avg. Dist. to Rail [m]	0.7	0.2	0.6	0.5	1.7	2.6
Avg. Stride Freq. [Hz]	2.2	2.4	2.3	2.3	2.3	2.3
Avg. Stride Length [m]	5.9	7.7	7.6	7.7	7.3	7.2







Ranking at each section and finish

:--.- No data available at this section

