

Section

Morphettville SA

Race 4: Grand Syndicates Handicap - 1600m

05 October 2024 - 2:22PM

Track Rating: Good 4, Weather: Overcast, Rail Position: True

Overall

L1400

L1200

L1000

L800



L600

Field Time	S						1:37.34 (0:14.54)	1:22.80 (0:12.08)	1:10.72 (0:11.97)	0:58.75 (0:11.77)	0:46.98 (0:11.74)	0:35.24 (0:11.53)	
Position	#	Horse/Jockey	Barrier	Top Speed [km/h]	Fastest Section	First 400m							Distance Travelled From Winner [m]
1	9	LOMAX	2	65.4	0:11.28	0:28.04	1:37.34	1:21.69 [10]	1:09.30 [10]	0:57.41 [10]	0:45.67 [10]	0:34.34 [10]	
		Lachlan Neindorf		1000-800	400-200		(0:15.65)	(0:12.39)	(0:11.89)	(0:11.74)	(0:11.33)	(0:11.45)	
2	3	LONGER ROUTE	6	64.2	0:11.53	0:26.61	1:37.40	1:22.81 [2]	1:10.79 [1]	0:58.82 [1]	0:47.05 [1]	0:35.31 [1]	-14
		Samuel Payne		800-600	600-400		(0:14.59)	(0:12.02)	(0:11.97)	(0:11.77)	(0:11.74)	(0:11.53)	
3	4	DUVACH	10	64.3	0:11.44	0:27.65	1:37.83	1:22.54 [8]	1:10.18 [9]	0:58.25 [9]	0:46.46 [9]	0:34.93 [9]	-7
		Zac Spain		600-400	400-200		(0:15.28)	(0:12.36)	(0:11.93)	(0:11.79)	(0:11.53)	(0:11.46)	
4	10	MR TRAFFICANTI	4	64.6	0:11.54	0:27.14	1:37.98	1:22.96 [6]	1:10.84 [6]	0:58.84 [6]	0:47.11 [6]	0:35.29 [6]	+1
		Tayla Childs		800-600	600-400		(0:15.02)	(0:12.12)	(0:12.00)	(0:11.73)	(0:11.82)	(0:11.54)	
5	1	APACHE STAR	1	63.0	0:11.56	0:27.04	1:38.03	1:23.06 [5]	1:10.99 [5]	0:59.12 [4]	0:47.43 [3]	0:35.62 [3]	-9
		Taylor Johnstone		1200-1000	600-400		(0:14.97)	(0:12.07)	(0:11.87)	(0:11.69)	(0:11.81)	(0:11.56)	
6	8	KIRKLISTON BLU	5	62.5	0:11.69	0:26.81	1:38.10	1:23.36 [3]	1:11.29 [3]	0:59.38 [2]	0:47.69 [2]	0:35.86 [2]	-5
		Teagan Voorham		1200-1000	1000-800		(0:14.74)	(0:12.07)	(0:11.91)	(0:11.69)	(0:11.83)	(0:11.77)	
7	2	CULLEN SKINK	7	64.3	0:11.38	0:27.46	1:38.20	1:23.03 [7]	1:10.74 [7]	0:58.80 [7]	0:46.95 [8]	0:35.42 [8]	-6
		Rochelle Milnes		800-600	600-400		(0:15.17)	(0:12.28)	(0:11.94)	(0:11.85)	(0:11.53)	(0:11.38)	
8	7	STRATUM PRIDE	9	63.8	0:11.49	0:27.61	1:38.21	1:22.82 [9]	1:10.60 [8]	0:58.76 [8]	0:47.16 [7]	0:35.51 [7]	-9
		Alana Livesey		800-600	600-400		(0:15.39)	(0:12.22)	(0:11.84)	(0:11.60)	(0:11.65)	(0:11.49)	

1:38.25

(0:14.88)

1:38.29

(0:14.53)

1:23.37 [4]

(0:12.08)

1:23.76 [1]

(0:12.17)

1:11.29 [4]

(0:11.99)

1:11.59 [2]

(0:12.11)

0:59.30 [5]

(0:11.77)

0:59.48 [3]

(0:11.81)

0:47.53 [5]

(0:11.79)

0:47.67 [4]

(0:11.87)

Report Created: Sat 05 October 2024 15:05:39 GMT+10 (Note: Timing is based on positional data)

8

3

[] Position in running at each section and finish

VEE ROD

Ben Price

Zoe Lloyd

5 FRANCE'S BOY

-:--- No data available at this section

NA No data available

10

No data available
Background shading for fastest section

Saddle cloth number

DNF Did not finish

DNT Did not track

63.7

800-600

62.6

800-600

0:11.61

600-400

0:11.71

600-400

0:26.96

0:26.70



0:35.74 [5]

(0:11.61)

0:35.80 [4]

(0:11.71)

-3



Morphettville SA

Race 4: Grand Syndicates Handicap - 1600m

05 October 2024 - 2:22PM

Track Rating: Good 4, Weather: Overcast, Rail Position: True



Section Field Times L400 L200 0:23.71 0:12.07

(0:11.65)

(0:12.07)

							(0.11.03)	(0.12.07)				
Position	#	Horse/Jockey	Barrier	Top Speed [km/h]	Fastest Section	First 400m			Margin			Distance Travelled From Winner [m]
1	9	LOMAX	2	65.4	0:11.28	0:28.04	0:22.89 [10]	0:11.61 [3]	1:37.34			
		Lachlan Neindorf		1000-800	400-200		(0:11.28)	(0:11.61)				
2	3	LONGER ROUTE	6	64.2	0:11.53	0:26.61	0:23.78 [1]	0:12.13 [1]	0.4L			-14
		Samuel Payne		800-600	600-400		(0:11.65)	(0:12.13)				
3	4	DUVACH	10	64.3	0:11.44	0:27.65	0:23.47 [9]	0:12.03 [6]	3.1L			-7
		Zac Spain		600-400	400-200		(0:11.44)	(0:12.03)				
4	10	MR TRAFFICANTI	4	64.6	0:11.54	0:27.14	0:23.75 [8]	0:12.20 [5]	4.0L			+1
		Tayla Childs		800-600	600-400		(0:11.55)	(0:12.20)				
5	1	APACHE STAR	1	63.0	0:11.56	0:27.04	0:24.05 [2]	0:12.36 [2]	4.3L			-9
		Taylor Johnstone		1200-1000	600-400		(0:11.69)	(0:12.36)				
6	8	KIRKLISTON BLU	5	62.5	0:11.69	0:26.81	0:24.09 [3]	0:12.34 [4]	4.8L			-5
		Teagan Voorham		1200-1000	1000-800		(0:11.75)	(0:12.34)				
7	2	CULLEN SKINK	7	64.3	0:11.38	0:27.46	0:24.04 [5]	0:12.27 [9]	5.4L			-6
		Rochelle Milnes		800-600	600-400		(0:11.77)	(0:12.27)				
8	7	STRATUM PRIDE	9	63.8	0:11.49	0:27.61	0:24.02 [6]	0:12.30 [8]	5.5L			-9
		Alana Livesey		800-600	600-400		(0:11.72)	(0:12.30)				
9	6	VEE ROD	8	63.7	0:11.61	0:26.96	0:24.13 [4]	0:12.38 [7]	5.7L			-3
		Ben Price		800-600	600-400		(0:11.75)	(0:12.38)				
10	5	FRANCE'S BOY	3	62.6	0:11.71	0:26.70	0:24.09 [7]	0:12.24 [10]	5.9L			-4
		Zoe Lloyd		800-600	600-400		(0:11.85)	(0:12.24)				

Report Created: Sat 05 October 2024 15:05:39 GMT+10 (Note: Timing is based on positional data)

[] Position in running at each section and finish

Background shading for fastest section

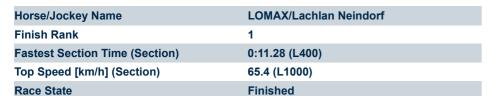
-:--.- No data available at this section NA No data available

Saddle cloth number

DNF Did not finish

DNT Did not track







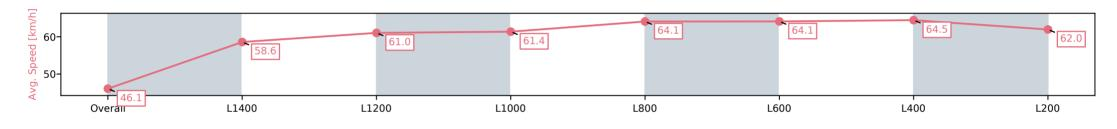
Race 4: Grand Syndicates Handicap - 1600m

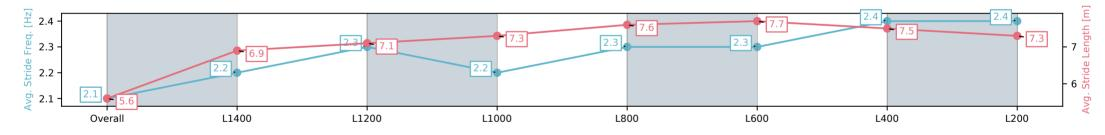


05 October 2024 - 2:22PM

Track Rating: Good 4, Weather: Overcast, Rail Position: True

Section	Overall	L1400	L1200	L1000	L800	L600	L400	L200
Section Times	1:37.34 [1] (0:15.65)	1:21.69 [10] (0:12.39)	1:09.30 [10] (0:11.89)	0:57.41 [10] (0:11.74)	0:45.67 [10] (0:11.33)	0:34.34 [10] (0:11.45)	0:22.89 [10] (0:11.28)	0:11.61 [3] (0:11.61)
Average Speed [km/h]	46.1	58.6	61.0	61.4	64.1	64.1	64.5	62.0
Top Speed [km/h]	60.7	59.3	61.7	62.5	65.4	64.9	65.3	63.8
Avg. Dist. to Rail [m]	3.2	2.8	2.0	2.3	2.3	4.0	7.0	7.1
Avg. Stride Freq. [Hz]	2.1	2.2	2.3	2.2	2.3	2.3	2.4	2.4
Avg. Stride Length [m]	5.6	6.9	7.1	7.3	7.6	7.7	7.5	7.3



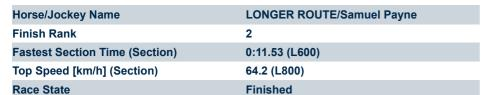




[] Ranking at each section and finish

:--.- No data available at this section







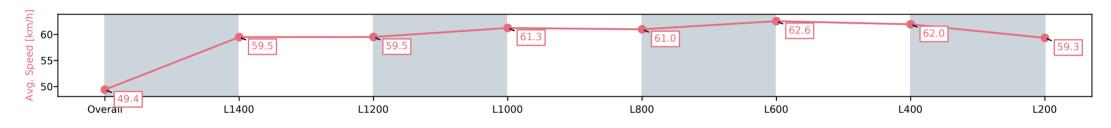
Race 4: Grand Syndicates Handicap - 1600m

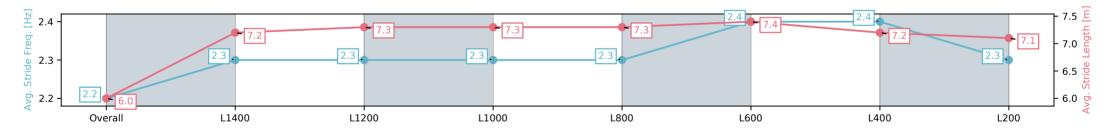


05 October 2024 - 2:22PM

Track Rating: Good 4, Weather: Overcast, Rail Position: True

Section	Overall	L1400	L1200	L1000	L800	L600	L400	L200
Section Times	1:37.40 [2] (0:14.59)	1:22.81 [2] (0:12.02)	1:10.79 [1] (0:11.97)	0:58.82 [1] (0:11.77)	0:47.05 [1] (0:11.74)	0:35.31 [1] (0:11.53)	0:23.78 [1] (0:11.65)	0:12.13 [1] (0:12.13)
Average Speed [km/h]	49.4	59.5	59.5	61.3	61.0	62.6	62.0	59.3
Top Speed [km/h]	63.2	61.2	60.7	62.4	62.4	64.2	63.3	61.5
Avg. Dist. to Rail [m]	4.2	1.8	2.2	1.3	0.9	0.6	2.6	3.0
Avg. Stride Freq. [Hz]	2.2	2.3	2.3	2.3	2.3	2.4	2.4	2.3
Avg. Stride Length [m]	6.0	7.2	7.3	7.3	7.3	7.4	7.2	7.1



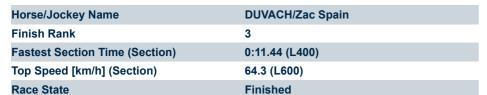




Ranking at each section and finish

:--.- No data available at this section







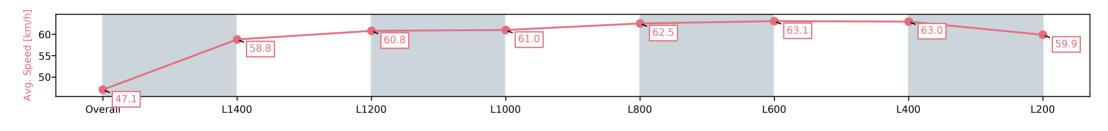
Race 4: Grand Syndicates Handicap - 1600m

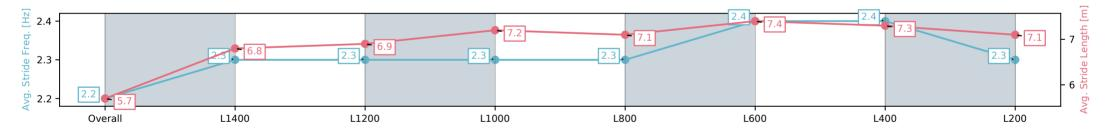
Morphettville

05 October 2024 - 2:22PM

Track Rating: Good 4, Weather: Overcast, Rail Position: True

Section	Overall	L1400	L1200	L1000	L800	L600	L400	L200
Section Times	1:37.83 [3] (0:15.28)	1:22.54 [8] (0:12.36)	1:10.18 [9] (0:11.93)	0:58.25 [9] (0:11.79)	0:46.46 [9] (0:11.53)	0:34.93 [9] (0:11.46)	0:23.47 [9] (0:11.44)	0:12.03 [6] (0:12.03)
Average Speed [km/h]	47.1	58.8	60.8	61.0	62.5	63.1	63.0	59.9
Top Speed [km/h]	57.4	59.7	61.7	62.4	63.5	63.5	64.3	61.8
Avg. Dist. to Rail [m]	7.7	2.4	1.7	1.6	0.4	0.7	0.4	0.4
Avg. Stride Freq. [Hz]	2.2	2.3	2.3	2.3	2.3	2.4	2.4	2.3
Avg. Stride Length [m]	5.7	6.8	6.9	7.2	7.1	7.4	7.3	7.1



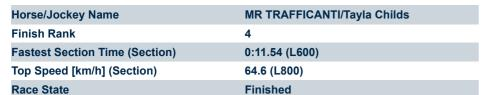




Ranking at each section and finish

:--.- No data available at this section







Race 4: Grand Syndicates Handicap - 1600m

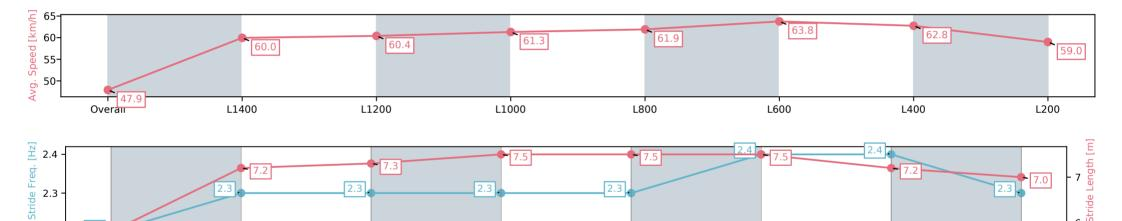
05 October 2024 - 2:22PM



Track Rating: Good 4, Weather: Overcast, Rail Position: True

L600

Section	Overall	L1400	L1200	L1000	L800	L600	L400	L
Section Times	1:37.98 [4] (0:15.02)	1:22.96 [6] (0:12.12)	1:10.84 [6] (0:12.00)	0:58.84 [6] (0:11.73)	0:47.11 [6] (0:11.82)	0:35.29 [6] (0:11.54)	0:23.75 [8] (0:11.55)	0:12 (0:1
Average Speed [km/h]	47.9	60.0	60.4	61.3	61.9	63.8	62.8	5
Top Speed [km/h]	59.8	60.2	61.6	62.7	63.7	64.6	63.9	6
Avg. Dist. to Rail [m]	4.1	2.1	1.9	2.7	3.9	4.4	5.7	6
Avg. Stride Freq. [Hz]	2.2	2.3	2.3	2.3	2.3	2.4	2.4	2
Avg. Stride Length [m]	5.8	7.2	7.3	7.5	7.5	7.5	7.2	7



L800

L1000



L1400

L1200

[] Ranking at each section and finish

:--.- No data available at this section

Overall

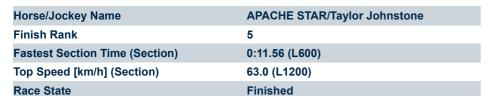
NA No data available

Avg.



L400

L200





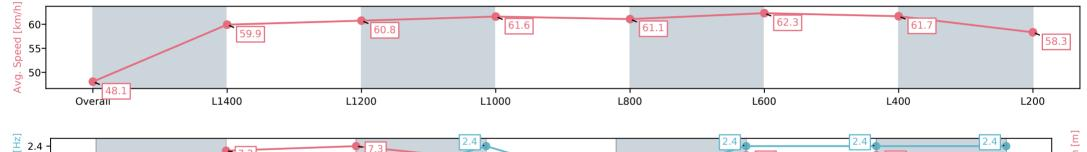
Race 4: Grand Syndicates Handicap - 1600m

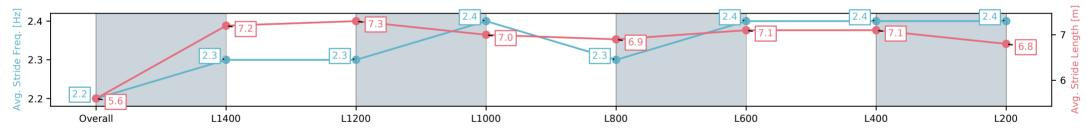


05 October 2024 - 2:22PM

Track Rating: Good 4, Weather: Overcast, Rail Position: True

Section	Overall	L1400	L1200	L1000	L800	L600	L400	L200
Section Times	1:38.03 [5] (0:14.97)	1:23.06 [5] (0:12.07)	1:10.99 [5] (0:11.87)	0:59.12 [4] (0:11.69)	0:47.43 [3] (0:11.81)	0:35.62 [3] (0:11.56)	0:24.05 [2] (0:11.69)	0:12.36 [2] (0:12.36)
Average Speed [km/h]	48.1	59.9	60.8	61.6	61.1	62.3	61.7	58.3
Top Speed [km/h]	60.4	61.3	62.1	63.0	61.6	62.8	62.7	60.4
Avg. Dist. to Rail [m]	2.1	1.0	0.8	0.8	0.6	0.4	0.9	1.6
Avg. Stride Freq. [Hz]	2.2	2.3	2.3	2.4	2.3	2.4	2.4	2.4
Avg. Stride Length [m]	5.6	7.2	7.3	7.0	6.9	7.1	7.1	6.8



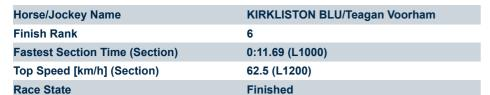




Ranking at each section and finish

:--.- No data available at this section







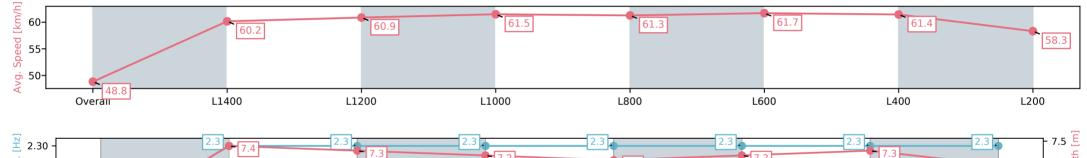
Race 4: Grand Syndicates Handicap - 1600m

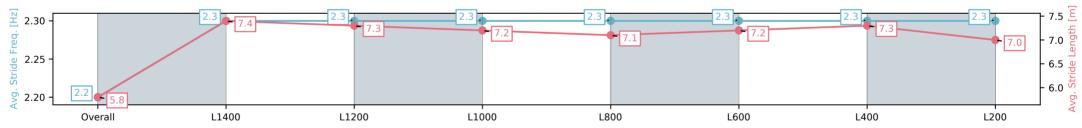


05 October 2024 - 2:22PM

Track Rating: Good 4, Weather: Overcast, Rail Position: True

Section	Overall	L1400	L1200	L1000	L800	L600	L400	L200
Section Times	1:38.10 [6] (0:14.74)	1:23.36 [3] (0:12.07)	1:11.29 [3] (0:11.91)	0:59.38 [2] (0:11.69)	0:47.69 [2] (0:11.83)	0:35.86 [2] (0:11.77)	0:24.09 [3] (0:11.75)	0:12.34 [4] (0:12.34)
Average Speed [km/h]	48.8	60.2	60.9	61.5	61.3	61.7	61.4	58.3
Top Speed [km/h]	61.0	61.1	61.4	62.5	61.7	62.2	62.3	60.9
Avg. Dist. to Rail [m]	4.3	1.7	2.0	2.3	1.6	1.6	2.7	4.4
Avg. Stride Freq. [Hz]	2.2	2.3	2.3	2.3	2.3	2.3	2.3	2.3
Avg. Stride Length [m]	5.8	7.4	7.3	7.2	7.1	7.2	7.3	7.0



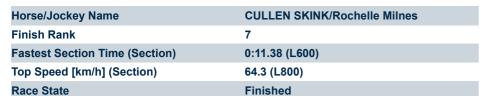




Ranking at each section and finish

:--.- No data available at this section







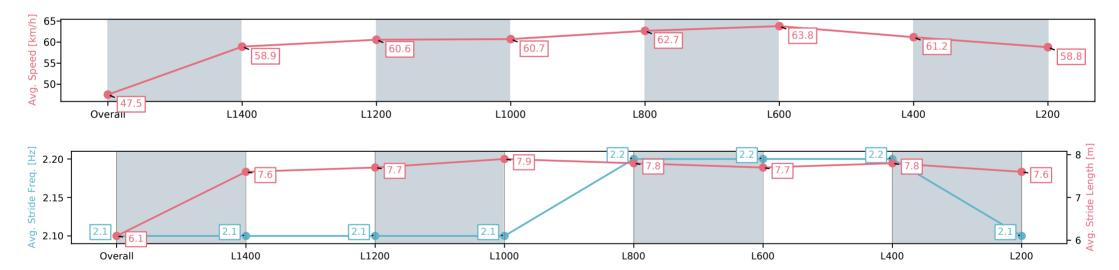
Race 4: Grand Syndicates Handicap - 1600m

Morphettville

05 October 2024 - 2:22PM

Track Rating: Good 4, Weather: Overcast, Rail Position: True

Section	Overall	L1400	L1200	L1000	L800	L600	L400	L200
Section Times	1:38.20 [7] (0:15.17)	1:23.03 [7] (0:12.28)	1:10.74 [7] (0:11.94)	0:58.80 [7] (0:11.85)	0:46.95 [8] (0:11.53)	0:35.42 [8] (0:11.38)	0:24.04 [5] (0:11.77)	0:12.27 [9] (0:12.27)
Average Speed [km/h]	47.5	58.9	60.6	60.7	62.7	63.8	61.2	58.8
Top Speed [km/h]	59.3	60.1	61.2	61.9	63.8	64.3	63.7	61.2
Avg. Dist. to Rail [m]	5.6	1.8	0.8	1.1	1.2	1.5	1.7	4.0
Avg. Stride Freq. [Hz]	2.1	2.1	2.1	2.1	2.2	2.2	2.2	2.1
Avg. Stride Length [m]	6.1	7.6	7.7	7.9	7.8	7.7	7.8	7.6

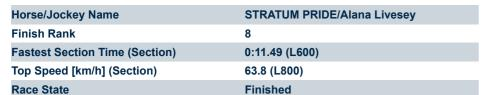




Ranking at each section and finish

:--.- No data available at this section







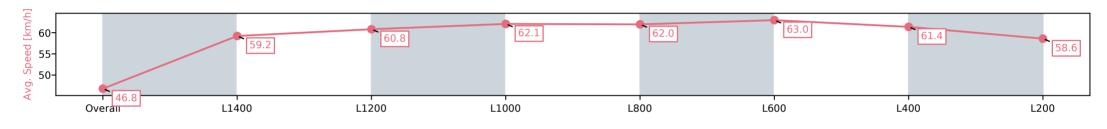
Race 4: Grand Syndicates Handicap - 1600m

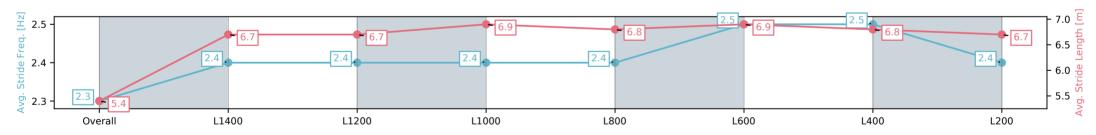


05 October 2024 - 2:22PM

Track Rating: Good 4, Weather: Overcast, Rail Position: True

Section	Overall	L1400	L1200	L1000	L800	L600	L400	L200
Section Times	1:38.21 [8] (0:15.39)	1:22.82 [9] (0:12.22)	1:10.60 [8] (0:11.84)	0:58.76 [8] (0:11.60)	0:47.16 [7] (0:11.65)	0:35.51 [7] (0:11.49)	0:24.02 [6] (0:11.72)	0:12.30 [8] (0:12.30)
Average Speed [km/h]	46.8	59.2	60.8	62.1	62.0	63.0	61.4	58.6
Top Speed [km/h]	59.2	60.1	61.6	63.0	62.4	63.8	63.3	60.4
Avg. Dist. to Rail [m]	6.1	1.2	0.5	0.7	0.6	0.6	1.1	2.5
Avg. Stride Freq. [Hz]	2.3	2.4	2.4	2.4	2.4	2.5	2.5	2.4
Avg. Stride Length [m]	5.4	6.7	6.7	6.9	6.8	6.9	6.8	6.7



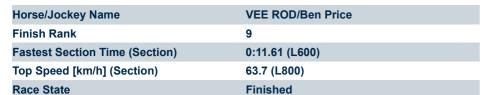




Ranking at each section and finish

:--.- No data available at this section







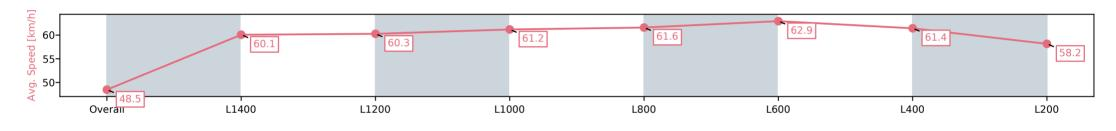
Race 4: Grand Syndicates Handicap - 1600m

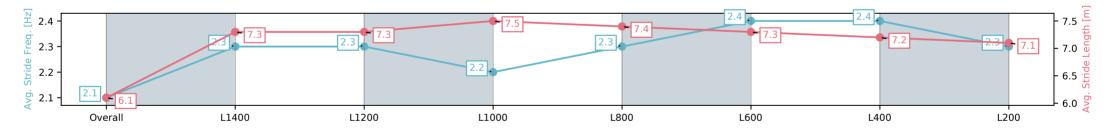


05 October 2024 - 2:22PM

Track Rating: Good 4, Weather: Overcast, Rail Position: True

Section	Overall	L1400	L1200	L1000	L800	L600	L400	L200
Section Times	1:38.25 [9] (0:14.88)	1:23.37 [4] (0:12.08)	1:11.29 [4] (0:11.99)	0:59.30 [5] (0:11.77)	0:47.53 [5] (0:11.79)	0:35.74 [5] (0:11.61)	0:24.13 [4] (0:11.75)	0:12.38 [7] (0:12.38)
Average Speed [km/h]	48.5	60.1	60.3	61.2	61.6	62.9	61.4	58.2
Top Speed [km/h]	60.5	61.3	62.2	62.7	63.3	63.7	62.7	60.8
Avg. Dist. to Rail [m]	6.8	2.2	1.4	1.9	2.2	2.5	4.2	6.0
Avg. Stride Freq. [Hz]	2.1	2.3	2.3	2.2	2.3	2.4	2.4	2.3
Avg. Stride Length [m]	6.1	7.3	7.3	7.5	7.4	7.3	7.2	7.1



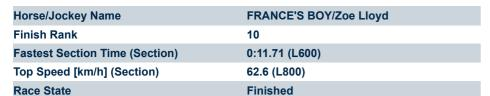




Ranking at each section and finish

:--.- No data available at this section







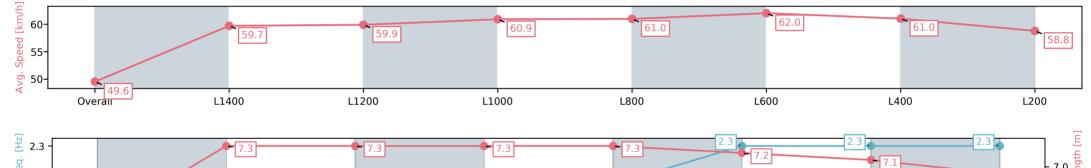
Race 4: Grand Syndicates Handicap - 1600m

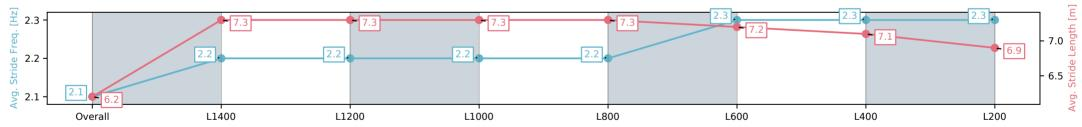


05 October 2024 - 2:22PM

Track Rating: Good 4, Weather: Overcast, Rail Position: True

Section	Overall	L1400	L1200	L1000	L800	L600	L400	L200
Section Times	1:38.29 [10] (0:14.53)	1:23.76 [1] (0:12.17)	1:11.59 [2] (0:12.11)	0:59.48 [3] (0:11.81)	0:47.67 [4] (0:11.87)	0:35.80 [4] (0:11.71)	0:24.09 [7] (0:11.85)	0:12.24 [10] (0:12.24)
Average Speed [km/h]	49.6	59.7	59.9	60.9	61.0	62.0	61.0	58.8
Top Speed [km/h]	62.2	60.6	61.0	61.7	61.7	62.6	61.4	60.3
Avg. Dist. to Rail [m]	3.2	2.1	1.8	1.6	1.6	1.7	2.7	5.4
Avg. Stride Freq. [Hz]	2.1	2.2	2.2	2.2	2.2	2.3	2.3	2.3
Avg. Stride Length [m]	6.2	7.3	7.3	7.3	7.3	7.2	7.1	6.9







Ranking at each section and finish

:--.- No data available at this section

