Morphettville Parks SA



28 September 2024 - 2:14PM

Track Rating: Good 4, Weather: Fine, Rail Position: +3m 1000m-W/Post, True Remainder



Section					Overall	L800	L600	L400	L200
Field Times					0:58.65	0:44.87	0:34.07	0:22.86	0:11.56
					(0:13.78)	(0:10.79)	(0:11.22)	(0:11.28)	(0:11.56)
Position # Horse/Jockev	Barrier	Top Speed	Fastest	First					

							(0:13.78)	(0:10.79)	(0:11.22)	(0:11.28)	(0:11.56)		
Position	#	Horse/Jockey	Barrier	Top Speed [km/h]	Fastest Section	First 400m						Margin	Distance Travelled From Winner [m]
1	2	JEAN VALJEAN	8	67.5	0:10.89	0:25.11	0:58.65	0:44.43 [7]	0:33.54 [8]	0:22.36 [7]	0:11.17 [5]	0:58.65	
		Todd Pannell		1000-800	800-600		(0:14.22)	(0:10.89)	(0:11.18)	(0:11.19)	(0:11.17)		
2	3	THE GOV	10	67.5	0:10.81	0:24.59	0:58.89	0:45.11 [1]	0:34.30 [2]	0:23.10 [1]	0:11.81 [1]	1.5L	-3
		Alana Livesey		1000-800	800-600		(0:13.78)	(0:10.81)	(0:11.20)	(0:11.28)	(0:11.81)		
3	6	QEYAADY	7	68.2	0:10.81	0:24.93	0:58.98	0:44.86 [5]	0:34.05 [6]	0:22.86 [5]	0:11.57 [4]	2.0L	-6
		Tatum Bull		1000-800	800-600		(0:14.12)	(0:10.81)	(0:11.19)	(0:11.28)	(0:11.56)		
4	10	UTAH JOE	4	70.8	0:10.80	0:25.03	0:59.00	0:44.77 [8]	0:33.97 [7]	0:22.64 [9]	0:11.38 [8]	2.1L	-3
		Justin Potter		1000-800	800-600		(0:14.23)	(0:10.80)	(0:11.33)	(0:11.26)	(0:11.38)		
5	4	LOTZA BUBBLES	5	67.9	0:10.74	0:24.81	0:59.00	0:44.93 [3]	0:34.19 [3]	0:23.02 [3]	0:11.66 [2]	2.2L	-8
		Rochelle Milnes		1000-800	800-600		(0:14.07)	(0:10.74)	(0:11.17)	(0:11.36)	(0:11.66)		
6	1	HOWL	3	67.5	0:10.79	0:25.34	0:59.01	0:44.46 [10]	0:33.67 [10]	0:22.63 [10]	0:11.50 [6]	2.2L	-9
		Jason Holder		1000-800	800-600		(0:14.55)	(0:10.79)	(0:11.04)	(0:11.13)	(0:11.50)		
7	8	SIOUX WARRIOR	2	68.3	0:10.76	0:24.85	0:59.08	0:44.99 [4]	0:34.23 [5]	0:22.95 [6]	0:11.68 [3]	2.6L	-6
		Dom Tourneur		1000-800	800-600		(0:14.09)	(0:10.76)	(0:11.28)	(0:11.27)	(0:11.68)		
8	7	HALLSTATT	9	69.9	0:10.67	0:24.83	0:59.10	0:44.94 [6]	0:34.27 [4]	0:23.00 [4]	0:11.56 [7]	2.7L	+1
		Matthew Chadwick		1000-800	800-600		(0:14.16)	(0:10.67)	(0:11.27)	(0:11.44)	(0:11.56)		
9	5	ZUFASTA	1	66.9	0:10.83	0:25.22	0:59.24	0:44.85 [9]	0:34.02 [9]	0:22.90 [8]	0:11.56 [9]	3.6L	-8
		Ben Price		1000-800	800-600		(0:14.39)	(0:10.83)	(0:11.12)	(0:11.34)	(0:11.56)		
10	9	EMMOOKI MAGIC	6	68.9	0:10.67	0:24.56	1:00.21	0:46.31 [2]	0:35.64 [1]	0:24.40 [2]	0:12.47 [10]	9.5L	-9
		Sairyn Fawke		1000-800	800-600		(0:13.90)	(0:10.67)	(0:11.24)	(0:11.93)	(0:12.47)		

Report Created: Sat 28 September 2024 15:05:57 GMT+10 (Note: Timing is based on positional data)

[] Position in running at each section and finish

-:--.- No data available at this section NA No data available

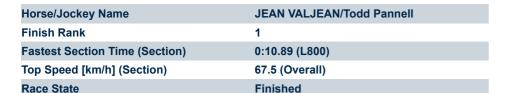
ction

Saddle cloth number

DNF Did not finish

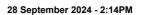
DNT Did not track







Race 4: Thomas Farms Handicap - 1000m

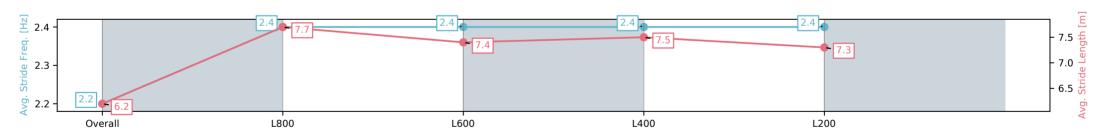




Track Rating: Good 4, Weather: Fine, Rail Position: +3m 1000m-W/ Post, True Remainder

Section	Overall	L800	L600	L400	L200
Section Times	0:58.65 [1] (0:14.22)	0:44.43 [7] (0:10.89)	0:33.54 [8] (0:11.18)	0:22.36 [7] (0:11.19)	0:11.17 [5] (0:11.17)
Average Speed [km/h]	51.0	66.8	66.2	65.1	63.9
Top Speed [km/h]	65.7	67.5	67.1	66.2	66.0
Avg. Dist. to Rail [m]	9.8	4.3	4.6	8.3	10.2
Avg. Stride Freq. [Hz]	2.2	2.4	2.4	2.4	2.4
Avg. Stride Length [m]	6.2	7.7	7.4	7.5	7.3



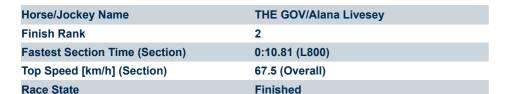


Report Created: Sat 28 September 2024 15:05:58 GMT+10 (Note: Timing is based on positional data)

Ranking at each section and finish

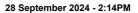
:--.- No data available at this section







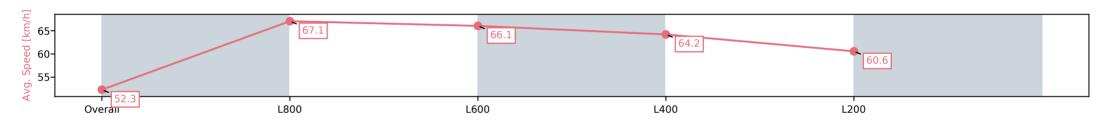
Race 4: Thomas Farms Handicap - 1000m

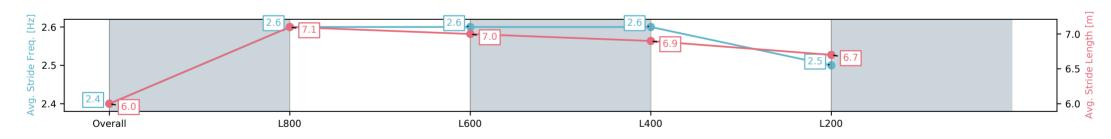




Track Rating: Good 4, Weather: Fine, Rail Position: +3m 1000m-W/ Post, True Remainder

Section	Overall	L800	L600	L400	L200
Section Times	0:58.89 [2] (0:13.78)	0:45.11 [1] (0:10.81)	0:34.30 [2] (0:11.20)	0:23.10 [1] (0:11.28)	0:11.81 [1] (0:11.81)
Average Speed [km/h]	52.3	67.1	66.1	64.2	60.6
Top Speed [km/h]	67.4	67.5	67.0	65.5	63.5
Avg. Dist. to Rail [m]	11.2	3.5	4.3	5.8	6.2
Avg. Stride Freq. [Hz]	2.4	2.6	2.6	2.6	2.5
Avg. Stride Length [m]	6.0	7.1	7.0	6.9	6.7



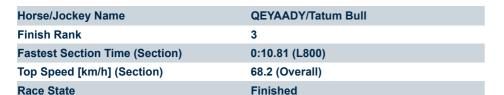




] Ranking at each section and finish

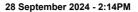
:--.- No data available at this section







Race 4: Thomas Farms Handicap - 1000m

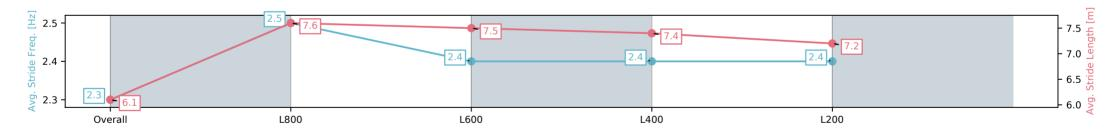




Track Rating: Good 4, Weather: Fine, Rail Position: +3m 1000m-W/ Post, True Remainder

Section	Overall	L800	L600	L400	L200
Section Times	0:58.98 [3] (0:14.12)	0:44.86 [5] (0:10.81)	0:34.05 [6] (0:11.19)	0:22.86 [5] (0:11.28)	0:11.57 [4] (0:11.56)
Average Speed [km/h]	50.9	67.0	65.4	64.3	61.8
Top Speed [km/h]	67.0	68.2	66.6	65.5	63.7
Avg. Dist. to Rail [m]	7.9	2.6	2.7	5.3	7.1
Avg. Stride Freq. [Hz]	2.3	2.5	2.4	2.4	2.4
Avg. Stride Length [m]	6.1	7.6	7.5	7.4	7.2



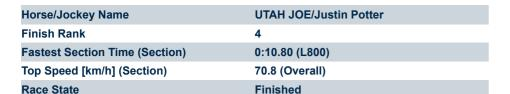


Report Created: Sat 28 September 2024 15:05:59 GMT+10 (Note: Timing is based on positional data)

[] Ranking at each section and finish

:--.- No data available at this section







Race 4: Thomas Farms Handicap - 1000m



28 September 2024 - 2:14PM

Track Rating: Good 4, Weather: Fine, Rail Position: +3m 1000m-W/ Post, True Remainder

Section	Overall	L800	L600	L400	L200
Section Times	0:59.00 [4] (0:14.23)	0:44.77 [8] (0:10.80)	0:33.97 [7] (0:11.33)	0:22.64 [9] (0:11.26)	0:11.38 [8] (0:11.38)
Average Speed [km/h]	50.6	67.2	65.1	64.6	62.7
Top Speed [km/h]	66.6	70.8	66.7	66.3	65.6
Avg. Dist. to Rail [m]	5.5	2.6	4.0	6.4	6.2
Avg. Stride Freq. [Hz]	2.5	2.5	2.5	2.5	2.5
Avg. Stride Length [m]	5.6	7.3	7.3	7.1	6.9



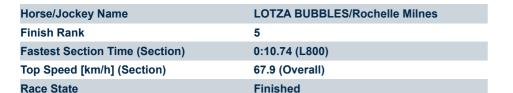




] Ranking at each section and finish

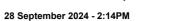
:--.- No data available at this section







Race 4: Thomas Farms Handicap - 1000m

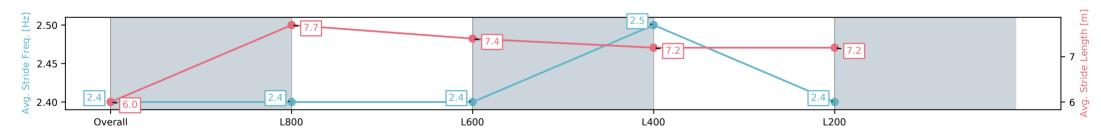




Track Rating: Good 4, Weather: Fine, Rail Position: +3m 1000m-W/ Post, True Remainder

Section	Overall	L800	L600	L400	L200
Section Times	0:59.00 [5] (0:14.07)	0:44.93 [3] (0:10.74)	0:34.19 [3] (0:11.17)	0:23.02 [3] (0:11.36)	0:11.66 [2] (0:11.66)
Average Speed [km/h]	51.2	67.3	65.1	63.7	61.2
Top Speed [km/h]	67.6	67.9	66.5	64.8	63.4
Avg. Dist. to Rail [m]	6.7	2.0	1.8	3.1	2.9
Avg. Stride Freq. [Hz]	2.4	2.4	2.4	2.5	2.4
Avg. Stride Length [m]	6.0	7.7	7.4	7.2	7.2



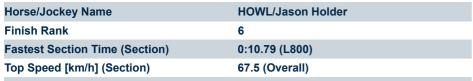


Report Created: Sat 28 September 2024 15:06:01 GMT+10 (Note: Timing is based on positional data)

Ranking at each section and finish

:--.- No data available at this section







Race 4: Thomas Farms Handicap - 1000m

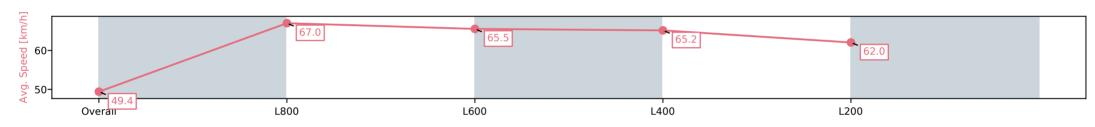


28 September 2024 - 2:14PM

Track Rating: Good 4, Weather: Fine, Rail Position: +3m 1000m-W/

Race State Finished			Post, True Remainder		
Section	Overall	L800	L600	L400	

Section	Overall	L800	L600	L400	L200
Section Times	0:59.01 [6] (0:14.55)	0:44.46 [10] (0:10.79)	0:33.67 [10] (0:11.04)	0:22.63 [10] (0:11.13)	0:11.50 [6] (0:11.50)
Average Speed [km/h]	49.4	67.0	65.5	65.2	62.0
Top Speed [km/h]	67.3	67.5	66.8	66.1	64.2
Avg. Dist. to Rail [m]	4.4	1.3	1.1	4.9	5.3
Avg. Stride Freq. [Hz]	2.3	2.4	2.4	2.4	2.4
Avg. Stride Length [m]	6.1	7.7	7.7	7.5	7.2



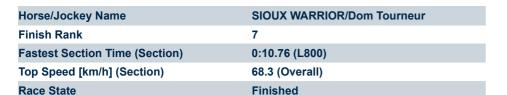


Report Created: Sat 28 September 2024 15:06:01 GMT+10 (Note: Timing is based on positional data)

] Ranking at each section and finish

:--.- No data available at this section







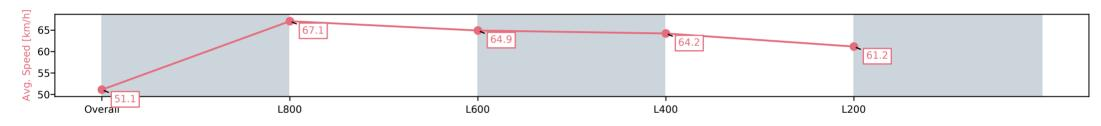
Race 4: Thomas Farms Handicap - 1000m

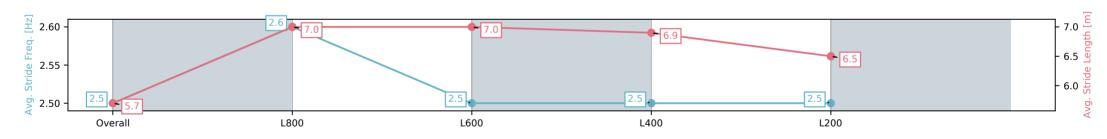


28 September 2024 - 2:14PM

Track Rating: Good 4	, Weather: Fine	, Rail Position: +3m 1000m-W/
	Post, True Rer	nainder

Section	Overall	L800	L600	L400	L200
Section Times	0:59.08 [7] (0:14.09)	0:44.99 [4] (0:10.76)	0:34.23 [5] (0:11.28)	0:22.95 [6] (0:11.27)	0:11.68 [3] (0:11.68)
Average Speed [km/h]	51.1	67.1	64.9	64.2	61.2
Top Speed [km/h]	67.1	68.3	67.1	66.0	66.0
Avg. Dist. to Rail [m]	3.2	0.6	2.9	4.3	4.5
Avg. Stride Freq. [Hz]	2.5	2.6	2.5	2.5	2.5
Avg. Stride Length [m]	5.7	7.0	7.0	6.9	6.5



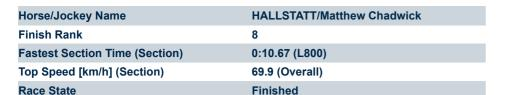




[] Ranking at each section and finish

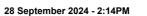
:--.- No data available at this section








Race 4: Thomas Farms Handicap - 1000m

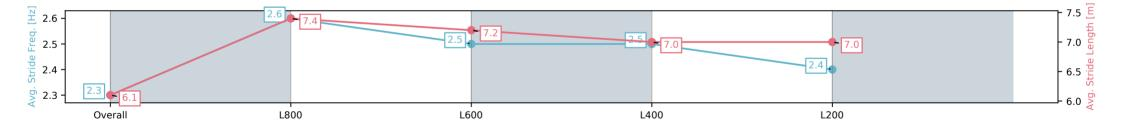




Track Rating: Good 4, Weather: Fine, Rail Position: +3m 1000m-W/ Post, True Remainder

Section	Overall	L800	L600	L400	L200
Section Times	0:59.10 [8] (0:14.16)	0:44.94 [6] (0:10.67)	0:34.27 [4] (0:11.27)	0:23.00 [4] (0:11.44)	0:11.56 [7] (0:11.56)
Average Speed [km/h]	50.9	68.4	66.1	63.7	61.7
Top Speed [km/h]	69.9	69.1	66.8	64.5	64.3
Avg. Dist. to Rail [m]	10.7	4.5	5.7	7.9	8.6
Avg. Stride Freq. [Hz]	2.3	2.6	2.5	2.5	2.4
Avg. Stride Length [m]	6.1	7.4	7.2	7.0	7.0



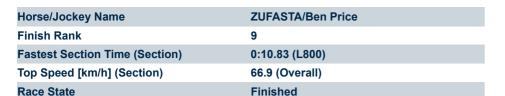




[] Ranking at each section and finish

:--.- No data available at this section







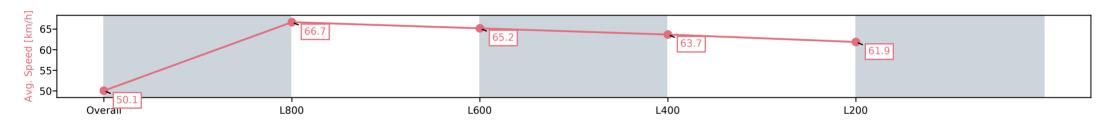
Race 4: Thomas Farms Handicap - 1000m

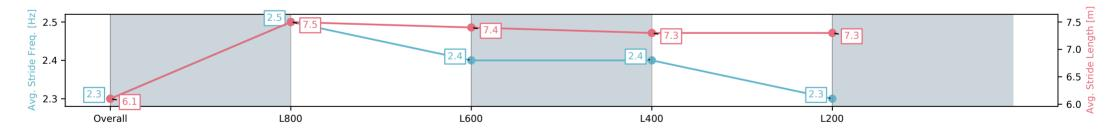


28 September 2024 - 2:14PM

Track Rating: Good 4, Weather: Fine, Rail Position: +3m 1000m-W/ Post, True Remainder

Section	Overall	L800	L600	L400	L200
Section Times	0:59.24 [9] (0:14.39)	0:44.85 [9] (0:10.83)	0:34.02 [9] (0:11.12)	0:22.90 [8] (0:11.34)	0:11.56 [9] (0:11.56)
Average Speed [km/h]	50.1	66.7	65.2	63.7	61.9
Top Speed [km/h]	66.5	66.9	66.6	64.7	65.3
Avg. Dist. to Rail [m]	3.3	1.4	1.2	2.8	2.3
Avg. Stride Freq. [Hz]	2.3	2.5	2.4	2.4	2.3
Avg. Stride Length [m]	6.1	7.5	7.4	7.3	7.3



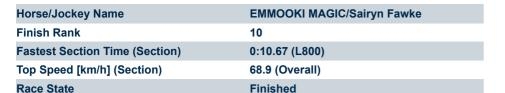


Report Created: Sat 28 September 2024 15:06:03 GMT+10 (Note: Timing is based on positional data)

[] Ranking at each section and finish

:--.- No data available at this section







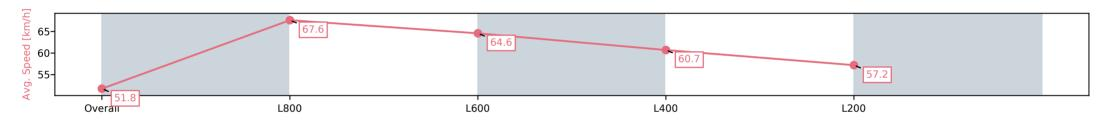
Race 4: Thomas Farms Handicap - 1000m





Track Rating: Good 4, Weather: Fine, Rail Position: +3m 1000m-W/ Post, True Remainder

Section	Overall	L800	L600	L400	L200
Section Times	1:00.21 [10] (0:13.90)	0:46.31 [2] (0:10.67)	0:35.64 [1] (0:11.24)	0:24.40 [2] (0:11.93)	0:12.47 [10] (0:12.47)
Average Speed [km/h]	51.8	67.6	64.6	60.7	57.2
Top Speed [km/h]	68.9	68.0	66.0	62.3	59.7
Avg. Dist. to Rail [m]	6.1	1.0	1.4	3.6	3.9
Avg. Stride Freq. [Hz]	2.3	2.5	2.4	2.4	2.3
Avg. Stride Length [m]	6.0	7.4	7.2	7.1	7.0





Report Created: Sat 28 September 2024 15:06:04 GMT+10 (Note: Timing is based on positional data)

[] Ranking at each section and finish

:--.- No data available at this section

