

Section

Morphettville Parks SA

Race 5: Sportsbet Jockey Watch Handicap - 1250m

21 September 2024 - 2:43PM

Track Rating: Soft 5, Weather: Overcast, Rail Position: True

Overall

L1000

L800



L200

L400

L600

| Field Time | es | | | | | | 1:14.37 (0:16.02) | 0:58.35 (0:11.00) | 0:47.35 (0:11.25) | 0:36.10 (0:12.03) | 0:24.07 (0:11.85) | 0:12.21 (0:12.21) | | |
|------------|----|-----------------|---------|---------------------|--------------------|---------------|----------------------|----------------------|----------------------|----------------------|----------------------|----------------------|---------|--|
| Position | # | Horse/Jockey | Barrier | Top Speed [km/h] | Fastest Section | First 400m | | | | | | | Margin | Distance Travelled From Winner [m] |
| 1 | 4 | NURYS | 2 | 66.8 | 0:11.07 | 0:24.68 | 1:14.37 | 0:57.99 [7] | 0:46.92 [7] | 0:35.49 [9] | 0:23.68 [7] | 0:12.02 [4] | 1:14.37 | |
| | | Rochelle Milnes | | 1400-1200 | 1000-800 | | (0:16.38) | (0:11.07) | (0:11.43) | (0:11.81) | (0:11.66) | (0:12.02) | | |
| 2 | 2 | LA CASONA | 3 | 68.1 | 0:11.22 | 0:24.42 | 1:14.40 | 0:58.34 [3] | 0:47.12 [4] | 0:35.68 [5] | 0:23.91 [4] | 0:12.16 [3] | 0.2L | -1 |
| | | Dakotah Keane | | 1400-1200 | 1000-800 | | (0:16.06) | (0:11.22) | (0:11.44) | (0:11.77) | (0:11.75) | (0:12.16) | | |
| 3 | 8 | NEVER SURRENDER | 5 | 68.8 | 0:11.04 | 0:24.13 | 1:14.57 | 0:58.55 [1] | 0:47.51 [2] | 0:36.06 [2] | 0:24.27 [1] | 0:12.41 [2] | 1.2L | +1 |
| | | Jason Holder | | 1400-1200 | 1000-800 | | (0:16.02) | (0:11.04) | (0:11.45) | (0:11.79) | (0:11.86) | (0:12.41) | | |
| 4 | 5 | RICHE D'AMOUR | 4 | 68.1 | 0:10.92 | 0:24.40 | 1:14.60 | 0:58.26 [6] | 0:47.34 [3] | 0:36.04 [3] | 0:24.18 [3] | 0:12.45 [1] | 1.4L | +1 |
| | | Ben Price | | 1400-1200 | 1000-800 | | (0:16.34) | (0:10.92) | (0:11.30) | (0:11.86) | (0:11.73) | (0:12.45) | | |
| 5 | 3 | THE GOLDEN FIST | 13 | 67.6 | 0:11.04 | 0:24.67 | 1:14.70 | 0:58.21 [8] | 0:47.17 [8] | 0:35.84 [8] | 0:24.01 [6] | 0:12.15 [7] | 2.0L | +12 |
| | | Jake Toeroek | | 1400-1200 | 1000-800 | | (0:16.49) | (0:11.04) | (0:11.33) | (0:11.83) | (0:11.86) | (0:12.15) | | |
| 6 | 7 | DOLCEMENTE | 10 | 67.8 | 0:10.93 | 0:25.35 | 1:14.78 | 0:57.83 [12] | 0:46.54 [11] | 0:35.61 [11] | 0:24.06 [8] | 0:12.13 [9] | 2.6L | +4 |
| | | Callan Murray | | 1200-1000 | 800-600 | | (0:16.95) | (0:11.28) | (0:10.93) | (0:11.55) | (0:11.93) | (0:12.13) | | |
| 7 | 1 | BRAVEMAN'SGAME | 6 | 67.7 | 0:11.13 | 0:24.42 | 1:14.87 | 0:58.58 [5] | 0:47.45 [6] | 0:36.06 [7] | 0:24.19 [5] | 0:12.45 [5] | 3.1L | +6 |
| | | Todd Pannell | | 1400-1200 | 1000-800 | | (0:16.28) | (0:11.13) | (0:11.39) | (0:11.87) | (0:11.74) | (0:12.45) | | |
| 8 | 10 | SIR PANAMA | 9 | 68.4 | 0:11.03 | 0:25.28 | 1:14.89 | 0:58.09 [11] | 0:46.61 [12] | 0:35.58 [12] | 0:23.92 [11] | 0:12.09 [10] | 3.3L | +5 |
| | | Justin Potter | | 1200-1000 | 800-600 | | (0:16.80) | (0:11.48) | (0:11.03) | (0:11.66) | (0:11.83) | (0:12.09) | | |
| 9 | 9 | FALAISE | 7 | 67.4 | 0:11.16 | 0:25.03 | 1:14.91 | 0:58.21 [10] | 0:46.98 [10] | 0:35.82 [10] | 0:23.81 [12] | 0:12.11 [11] | 3.3L | +12 |
| | | Jessica Eaton | | 1200-1000 | 800-600 | | (0:16.70) | (0:11.23) | (0:11.16) | (0:12.01) | (0:11.70) | (0:12.11) | | |
| 10 | 11 | DESERT DANCING | 11 | 67.4 | 0:11.05 | 0:24.65 | 1:14.91 | 0:58.41 [9] | 0:47.36 [9] | 0:36.14 [6] | 0:24.09 [10] | 0:12.35 [8] | 3.4L | +9 |
| | | Jacob Opperman | | 1400-1200 | 1000-800 | | (0:16.50) | (0:11.05) | (0:11.22) | (0:12.05) | (0:11.74) | (0:12.35) | | |

Scratched: Falanghina (#6), Read (#12)

Report Created: Sat 21 September 2024 17:58:36 GMT+10 (Note: Timing is based on positional data)

[] Position in running at each section and finish

-:--.- No data available at this section

NA No data available

Background shading for fastest section

Saddle cloth number

DNF Did not finish

DNT Did not track





Morphettville Parks SA

Race 5: Sportsbet Jockey Watch Handicap - 1250m

21 September 2024 - 2:43PM

Track Rating: Soft 5, Weather: Overcast, Rail Position: True



| Section Field Time | es | | | | | | Overall 1:14.37 (0:16.02) | L1000 0:58.35 (0:11.00) | L800 0:47.35 (0:11.25) | L600 0:36.10 (0:12.03) | L400 0:24.07 (0:11.85) | L200 0:12.21 (0:12.21) | | |
|-----------------------|----|------------------|---------|---------------------|--------------------|---------------|---------------------------------|-------------------------------|------------------------------|------------------------------|------------------------------|------------------------------|--------|--|
| Position | # | Horse/Jockey | Barrier | Top Speed [km/h] | Fastest Section | First 400m | | | | | | | Margin | Distance Travelled From Winner [m] |
| 11 | 13 | ROMANOVA | 8 | 68.5 | 0:10.98 | 0:24.12 | 1:15.78 | 0:59.74 [2] | 0:48.76 [1] | 0:37.51 [1] | 0:25.44 [2] | 0:13.30 [6] | 8.8L | +5 |
| | | Margaret Collett | | 1400-1200 | 1000-800 | | (0:16.04) | (0:10.98) | (0:11.25) | (0:12.07) | (0:12.14) | (0:13.30) | | |
| 12 | 14 | TESTA DEXTA | 12 | 69.1 | 0:11.28 | 0:24.47 | 1:15.89 | 0:59.77 [4] | 0:48.49 [5] | 0:37.20 [4] | 0:25.14 [9] | 0:12.96 [12] | 9.5L | +5 |
| | | Jade Doyle | | 1400-1200 | 1000-800 | | (0:16.12) | (0:11.28) | (0:11.28) | (0:12.06) | (0:12.18) | (0:12.96) | | |

Scratched: Falanghina (#6), Read (#12)

Report Created: Sat 21 September 2024 17:58:37 GMT+10 (Note: Timing is based on positional data)



Position in running at each section and finish -:--- No data available at this section

Background shading for fastest section

No data available

Saddle cloth number **DNF** Did not finish **DNT** Did not track



| Horse/Jockey Name | NURYS/Rochelle Milnes |
|--------------------------------|-----------------------|
| Finish Rank | 1 |
| Fastest Section Time (Section) | 0:11.07 (L800) |
| Top Speed [km/h] (Section) | 66.8 (Overall) |
| Race State | Finished |



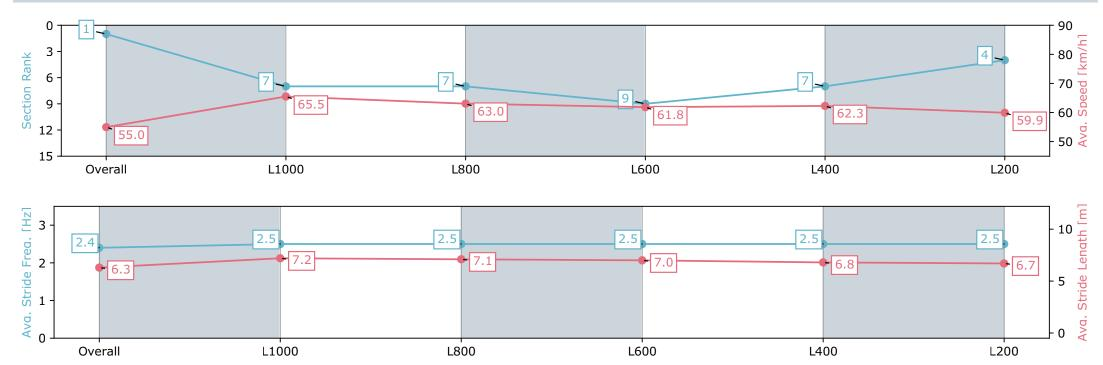
Race 5: Sportsbet Jockey Watch Handicap - 1250m

21 September 2024 - 2:43PM

Track Rating: Soft 5, Weather: Overcast, Rail Position: True



| Section | Overall | L1000 | L800 | L600 | L400 | L200 |
|------------------------|--------------------------|--------------------------|--------------------------|--------------------------|--------------------------|--------------------------|
| Section Times | 1:14.37 [1] (0:16.38) | 0:57.99 [7] (0:11.07) | 0:46.92 [7] (0:11.43) | 0:35.49 [9] (0:11.81) | 0:23.68 [7] (0:11.66) | 0:12.02 [4] (0:12.02) |
| Average Speed [km/h] | 55.0 | 65.5 | 63.0 | 61.8 | 62.3 | 59.9 |
| Top Speed [km/h] | 66.7 | 66.8 | 65.6 | 63.1 | 65.9 | 63.2 |
| Avg. Dist. to Rail [m] | 1.6 | 1.3 | 0.7 | 2.3 | 3.1 | 3.3 |
| Avg. Stride Freq. [Hz] | 2.4 | 2.5 | 2.5 | 2.5 | 2.5 | 2.5 |
| Avg. Stride Length [m] | 6.3 | 7.2 | 7.1 | 7.0 | 6.8 | 6.7 |



Report Created: Sat 21 September 2024 17:58:38 GMT+10 (Note: Timing is based on positional data)

[] Ranking at each section and finish

:--.- No data available at this section

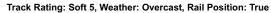


| Horse/Jockey Name | LA CASONA/Dakotah Keane |
|--------------------------------|-------------------------|
| Finish Rank | 2 |
| Fastest Section Time (Section) | 0:11.22 (L800) |
| Top Speed [km/h] (Section) | 68.1 (Overall) |
| Race State | Finished |



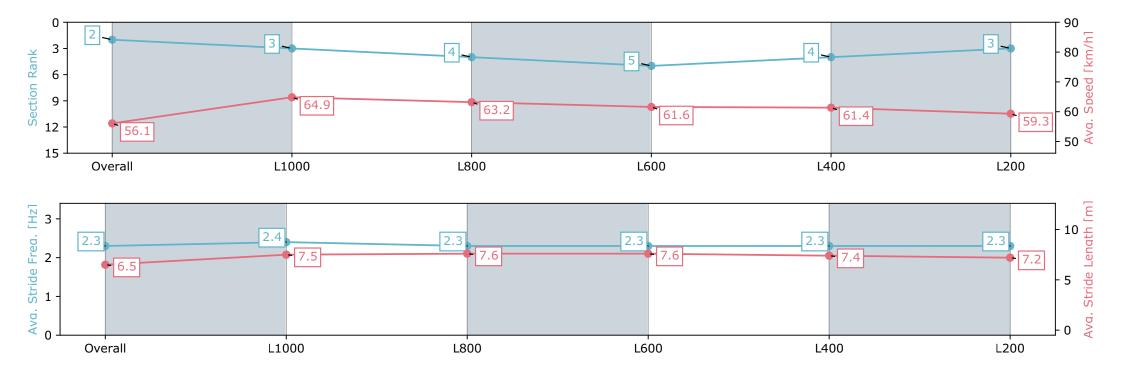
Race 5: Sportsbet Jockey Watch Handicap - 1250m

21 September 2024 - 2:43PM





| Section | Overall | L1000 | L800 | L600 | L400 | L200 |
|------------------------|--------------------------|--------------------------|--------------------------|--------------------------|--------------------------|--------------------------|
| Section Times | 1:14.40 [2] (0:16.06) | 0:58.34 [3] (0:11.22) | 0:47.12 [4] (0:11.44) | 0:35.68 [5] (0:11.77) | 0:23.91 [4] (0:11.75) | 0:12.16 [3] (0:12.16) |
| Average Speed [km/h] | 56.1 | 64.9 | 63.2 | 61.6 | 61.4 | 59.3 |
| Top Speed [km/h] | 68.1 | 66.0 | 64.6 | 63.2 | 62.2 | 61.0 |
| Avg. Dist. to Rail [m] | 3.1 | 1.9 | 1.9 | 1.5 | 1.9 | 3.4 |
| Avg. Stride Freq. [Hz] | 2.3 | 2.4 | 2.3 | 2.3 | 2.3 | 2.3 |
| Avg. Stride Length [m] | 6.5 | 7.5 | 7.6 | 7.6 | 7.4 | 7.2 |





[] Ranking at each section and finish

:--.- No data available at this section



| Horse/Jockey Name | NEVER SURRENDER/Jason Holder |
|--------------------------------|------------------------------|
| Finish Rank | 3 |
| | • |
| Fastest Section Time (Section) | 0:11.04 (L800) |
| Top Speed [km/h] (Section) | 68.8 (Overall) |
| Race State | Finished |



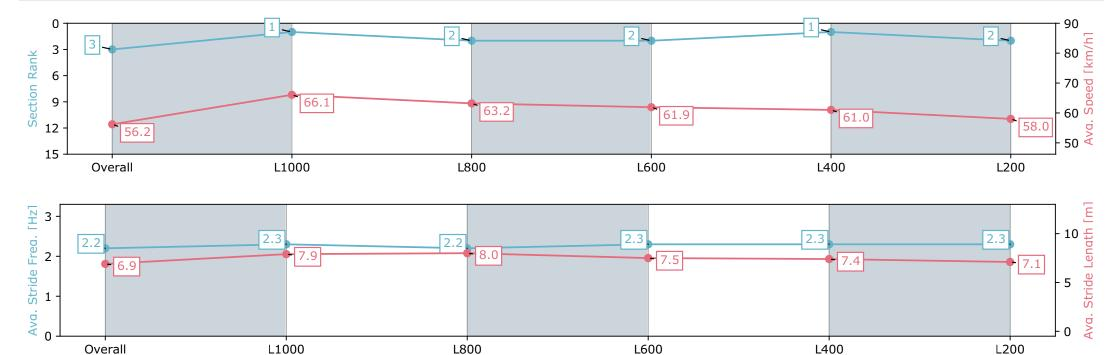
Race 5: Sportsbet Jockey Watch Handicap - 1250m

21 September 2024 - 2:43PM





| Section | Overall | L1000 | L800 | L600 | L400 | L200 |
|------------------------|--------------------------|--------------------------|--------------------------|--------------------------|--------------------------|--------------------------|
| Section Times | 1:14.57 [3] (0:16.02) | 0:58.55 [1] (0:11.04) | 0:47.51 [2] (0:11.45) | 0:36.06 [2] (0:11.79) | 0:24.27 [1] (0:11.86) | 0:12.41 [2] (0:12.41) |
| Average Speed [km/h] | 56.2 | 66.1 | 63.2 | 61.9 | 61.0 | 58.0 |
| Top Speed [km/h] | 68.8 | 68.4 | 64.5 | 62.6 | 61.6 | 60.5 |
| Avg. Dist. to Rail [m] | 4.9 | 2.4 | 3.5 | 2.2 | 4.1 | 5.6 |
| Avg. Stride Freq. [Hz] | 2.2 | 2.3 | 2.2 | 2.3 | 2.3 | 2.3 |
| Avg. Stride Length [m] | 6.9 | 7.9 | 8.0 | 7.5 | 7.4 | 7.1 |



Report Created: Sat 21 September 2024 17:58:40 GMT+10 (Note: Timing is based on positional data)

[] Ranking at each section and finish

:--.- No data available at this section



| Horse/Jockey Name | RICHE D'AMOUR/Ben Price |
|--------------------------------|-------------------------|
| Finish Rank | 4 |
| Fastest Section Time (Section) | 0:10.92 (L800) |
| Top Speed [km/h] (Section) | 68.1 (Overall) |
| Race State | Finished |



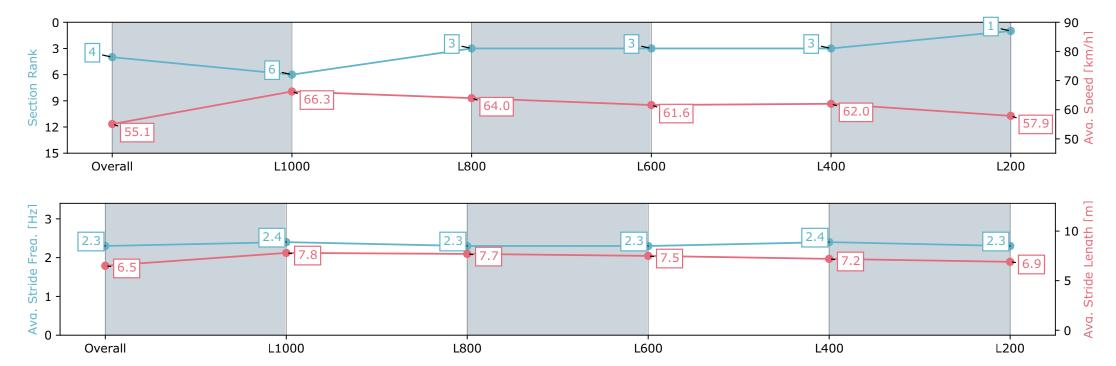
Race 5: Sportsbet Jockey Watch Handicap - 1250m

21 September 2024 - 2:43PM





| Section | Overall | L1000 | L800 | L600 | L400 | L200 |
|------------------------|--------------------------|--------------------------|--------------------------|--------------------------|--------------------------|--------------------------|
| Section Times | 1:14.60 [4] (0:16.34) | 0:58.26 [6] (0:10.92) | 0:47.34 [3] (0:11.30) | 0:36.04 [3] (0:11.86) | 0:24.18 [3] (0:11.73) | 0:12.45 [1] (0:12.45) |
| Average Speed [km/h] | 55.1 | 66.3 | 64.0 | 61.6 | 62.0 | 57.9 |
| Top Speed [km/h] | 67.9 | 68.1 | 65.5 | 63.3 | 63.4 | 61.7 |
| Avg. Dist. to Rail [m] | 3.6 | 1.2 | 1.3 | 2.5 | 6.1 | 8.3 |
| Avg. Stride Freq. [Hz] | 2.3 | 2.4 | 2.3 | 2.3 | 2.4 | 2.3 |
| Avg. Stride Length [m] | 6.5 | 7.8 | 7.7 | 7.5 | 7.2 | 6.9 |



Report Created: Sat 21 September 2024 17:58:41 GMT+10 (Note: Timing is based on positional data)

[] Ranking at each section and finish

:--.- No data available at this section



| Horse/Jockey Name | THE GOLDEN FIST/Jake Toeroek |
|--------------------------------|------------------------------|
| Finish Rank | 5 |
| Fastest Section Time (Section) | 0:11.04 (L800) |
| Top Speed [km/h] (Section) | 67.6 (Overall) |
| Race State | Finished |



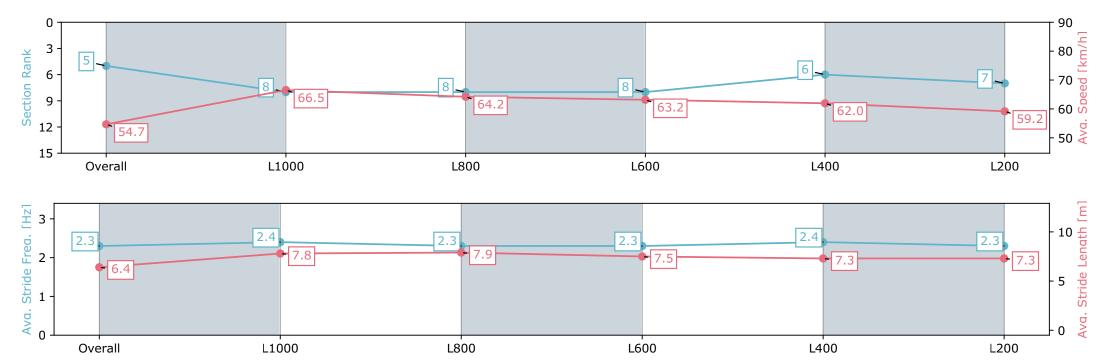
Race 5: Sportsbet Jockey Watch Handicap - 1250m

21 September 2024 - 2:43PM

Track Rating: Soft 5, Weather: Overcast, Rail Position: True



| Section | Overall | L1000 | L800 | L600 | L400 | L200 |
|------------------------|--------------------------|--------------------------|--------------------------|--------------------------|--------------------------|--------------------------|
| Section Times | 1:14.70 [5] (0:16.49) | 0:58.21 [8] (0:11.04) | 0:47.17 [8] (0:11.33) | 0:35.84 [8] (0:11.83) | 0:24.01 [6] (0:11.86) | 0:12.15 [7] (0:12.15) |
| Average Speed [km/h] | 54.7 | 66.5 | 64.2 | 63.2 | 62.0 | 59.2 |
| Top Speed [km/h] | 66.9 | 67.6 | 65.7 | 64.6 | 63.5 | 61.8 |
| Avg. Dist. to Rail [m] | 9.6 | 3.9 | 4.3 | 6.8 | 8.8 | 10.7 |
| Avg. Stride Freq. [Hz] | 2.3 | 2.4 | 2.3 | 2.3 | 2.4 | 2.3 |
| Avg. Stride Length [m] | 6.4 | 7.8 | 7.9 | 7.5 | 7.3 | 7.3 |



Report Created: Sat 21 September 2024 17:58:41 GMT+10 (Note: Timing is based on positional data)

Ranking at each section and finish

:--.- No data available at this section



| Horse/Jockey Name | DOLCEMENTE/Callan Murray |
|--------------------------------|--------------------------|
| Finish Rank | 6 |
| Fastest Section Time (Section) | 0:10.93 (L600) |
| Top Speed [km/h] (Section) | 67.8 (L1000) |
| Race State | Finished |



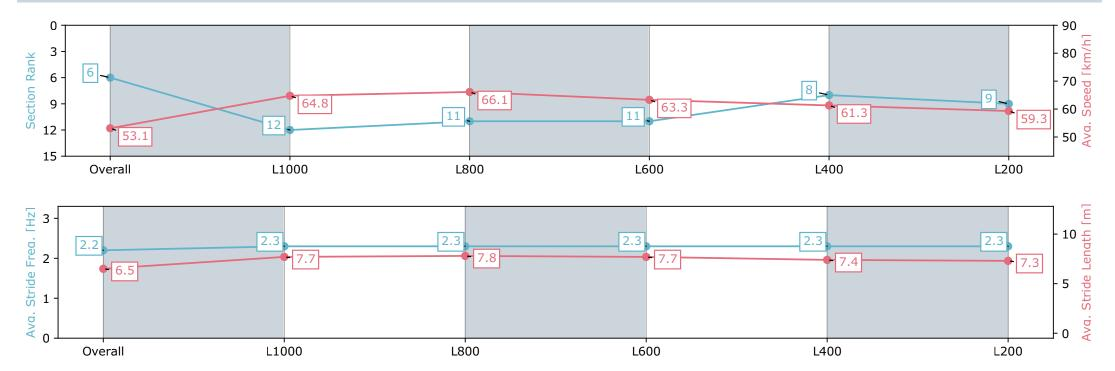
Race 5: Sportsbet Jockey Watch Handicap - 1250m

21 September 2024 - 2:43PM

Track Rating: Soft 5, Weather: Overcast, Rail Position: True



| Section | Overall | L1000 | L800 | L600 | L400 | L200 |
|------------------------|--------------------------|---------------------------|---------------------------|---------------------------|--------------------------|--------------------------|
| Section Times | 1:14.78 [6] (0:16.95) | 0:57.83 [12] (0:11.28) | 0:46.54 [11] (0:10.93) | 0:35.61 [11] (0:11.55) | 0:24.06 [8] (0:11.93) | 0:12.13 [9] (0:12.13) |
| Average Speed [km/h] | 53.1 | 64.8 | 66.1 | 63.3 | 61.3 | 59.3 |
| Top Speed [km/h] | 64.2 | 65.7 | 67.8 | 65.4 | 62.3 | 61.6 |
| Avg. Dist. to Rail [m] | 7.4 | 2.7 | 1.9 | 3.0 | 8.0 | 8.4 |
| Avg. Stride Freq. [Hz] | 2.2 | 2.3 | 2.3 | 2.3 | 2.3 | 2.3 |
| Avg. Stride Length [m] | 6.5 | 7.7 | 7.8 | 7.7 | 7.4 | 7.3 |





Ranking at each section and finish

:--.- No data available at this section



| Horse/Jockey Name | BRAVEMAN'SGAME/Todd Pannell |
|--------------------------------|-----------------------------|
| Finish Rank | 7 |
| Fastest Section Time (Section) | 0:11.13 (L800) |
| Top Speed [km/h] (Section) | 67.7 (Overall) |
| Race State | Finished |



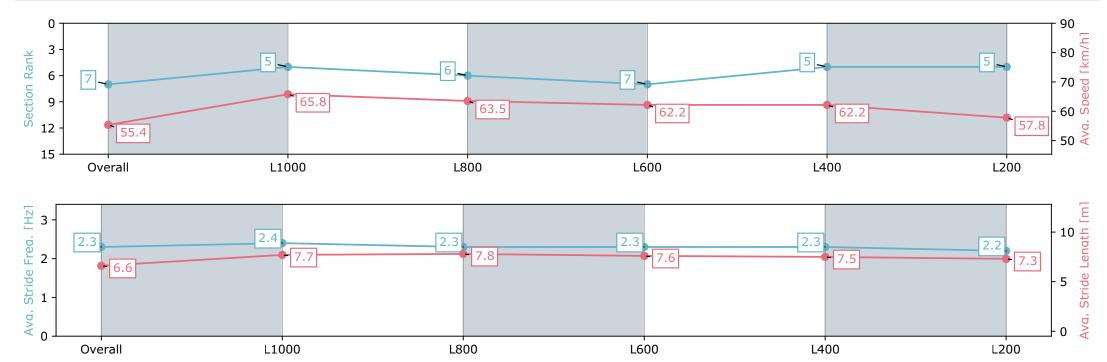
Race 5: Sportsbet Jockey Watch Handicap - 1250m

21 September 2024 - 2:43PM

Track Rating: Soft 5, Weather: Overcast, Rail Position: True



| Section | Overall | L1000 | L800 | L600 | L400 | L200 |
|------------------------|--------------------------|--------------------------|--------------------------|--------------------------|--------------------------|--------------------------|
| Section Times | 1:14.87 [7] (0:16.28) | 0:58.58 [5] (0:11.13) | 0:47.45 [6] (0:11.39) | 0:36.06 [7] (0:11.87) | 0:24.19 [5] (0:11.74) | 0:12.45 [5] (0:12.45) |
| Average Speed [km/h] | 55.4 | 65.8 | 63.5 | 62.2 | 62.2 | 57.8 |
| Top Speed [km/h] | 67.7 | 67.6 | 65.5 | 63.5 | 62.9 | 60.9 |
| Avg. Dist. to Rail [m] | 5.9 | 3.2 | 3.0 | 4.2 | 6.9 | 9.0 |
| Avg. Stride Freq. [Hz] | 2.3 | 2.4 | 2.3 | 2.3 | 2.3 | 2.2 |
| Avg. Stride Length [m] | 6.6 | 7.7 | 7.8 | 7.6 | 7.5 | 7.3 |





[] Ranking at each section and finish

:--.- No data available at this section



| Horse/Jockey Name | SIR PANAMA/Justin Potter |
|--------------------------------|--------------------------|
| Finish Rank | 8 |
| Fastest Section Time (Section) | 0:11.03 (L600) |
| Top Speed [km/h] (Section) | 68.4 (L1000) |
| Race State | Finished |



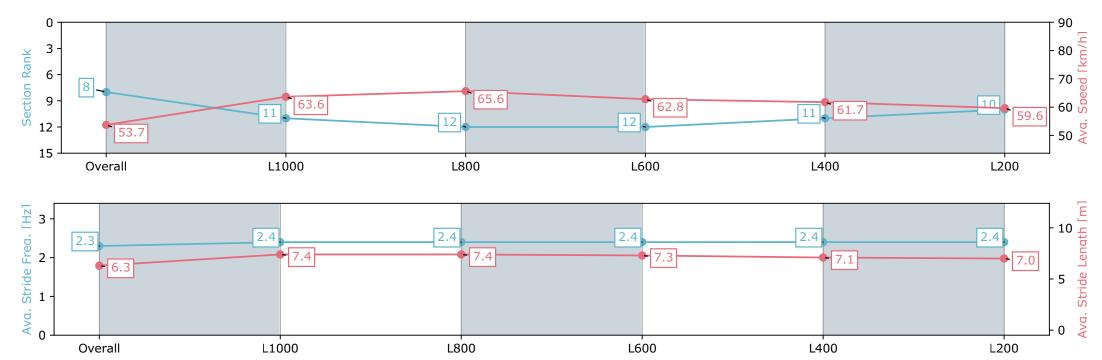
Race 5: Sportsbet Jockey Watch Handicap - 1250m

21 September 2024 - 2:43PM





| Section | Overall | L1000 | L800 | L600 | L400 | L200 |
|------------------------|--------------------------|---------------------------|---------------------------|---------------------------|---------------------------|---------------------------|
| Section Times | 1:14.89 [8] (0:16.80) | 0:58.09 [11] (0:11.48) | 0:46.61 [12] (0:11.03) | 0:35.58 [12] (0:11.66) | 0:23.92 [11] (0:11.83) | 0:12.09 [10] (0:12.09) |
| Average Speed [km/h] | 53.7 | 63.6 | 65.6 | 62.8 | 61.7 | 59.6 |
| Top Speed [km/h] | 65.4 | 65.7 | 68.4 | 65.5 | 62.9 | 62.7 |
| Avg. Dist. to Rail [m] | 6.2 | 3.0 | 2.8 | 3.3 | 7.8 | 11.1 |
| Avg. Stride Freq. [Hz] | 2.3 | 2.4 | 2.4 | 2.4 | 2.4 | 2.4 |
| Avg. Stride Length [m] | 6.3 | 7.4 | 7.4 | 7.3 | 7.1 | 7.0 |



Report Created: Sat 21 September 2024 17:58:43 GMT+10 (Note: Timing is based on positional data)

[] Ranking at each section and finish

:--.- No data available at this section



| Horse/Jockey Name | FALAISE/Jessica Eaton |
|--------------------------------|-----------------------|
| Finish Rank | 9 |
| Fastest Section Time (Section) | 0:11.16 (L600) |
| Top Speed [km/h] (Section) | 67.4 (L1000) |
| Race State | Finished |



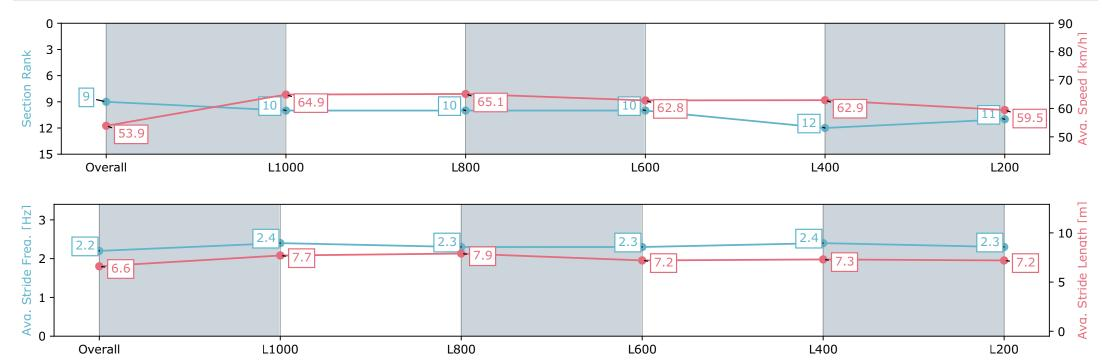
Race 5: Sportsbet Jockey Watch Handicap - 1250m

21 September 2024 - 2:43PM





| Section | Overall | L1000 | L800 | L600 | L400 | L200 |
|------------------------|--------------------------|---------------------------|---------------------------|---------------------------|---------------------------|---------------------------|
| Section Times | 1:14.91 [9] (0:16.70) | 0:58.21 [10] (0:11.23) | 0:46.98 [10] (0:11.16) | 0:35.82 [10] (0:12.01) | 0:23.81 [12] (0:11.70) | 0:12.11 [11] (0:12.11) |
| Average Speed [km/h] | 53.9 | 64.9 | 65.1 | 62.8 | 62.9 | 59.5 |
| Top Speed [km/h] | 65.9 | 65.9 | 67.4 | 64.8 | 63.5 | 62.7 |
| Avg. Dist. to Rail [m] | 5.3 | 2.3 | 3.8 | 8.0 | 10.9 | 14.9 |
| Avg. Stride Freq. [Hz] | 2.2 | 2.4 | 2.3 | 2.3 | 2.4 | 2.3 |
| Avg. Stride Length [m] | 6.6 | 7.7 | 7.9 | 7.2 | 7.3 | 7.2 |





[] Ranking at each section and finish

:--.- No data available at this section



| Horse/Jockey Name | DESERT DANCING/Jacob Opperman |
|--------------------------------|-------------------------------|
| Finish Rank | 10 |
| Fastest Section Time (Section) | 0:11.05 (L800) |
| Top Speed [km/h] (Section) | 67.4 (Overall) |
| Race State | Finished |



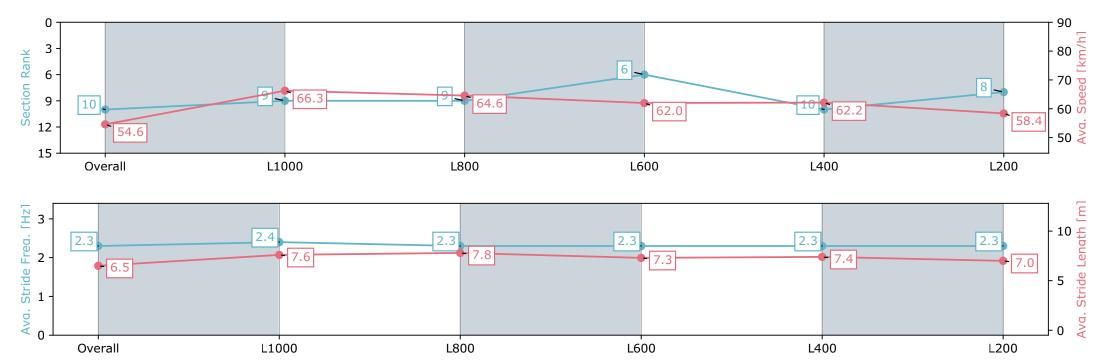
Race 5: Sportsbet Jockey Watch Handicap - 1250m

21 September 2024 - 2:43PM

Track Rating: Soft 5, Weather: Overcast, Rail Position: True



| Section | Overall | L1000 | L800 | L600 | L400 | L200 |
|------------------------|---------------------------|--------------------------|--------------------------|--------------------------|---------------------------|--------------------------|
| Section Times | 1:14.91 [10] (0:16.50) | 0:58.41 [9] (0:11.05) | 0:47.36 [9] (0:11.22) | 0:36.14 [6] (0:12.05) | 0:24.09 [10] (0:11.74) | 0:12.35 [8] (0:12.35) |
| Average Speed [km/h] | 54.6 | 66.3 | 64.6 | 62.0 | 62.2 | 58.4 |
| Top Speed [km/h] | 65.9 | 67.4 | 66.5 | 63.9 | 62.9 | 62.9 |
| Avg. Dist. to Rail [m] | 7.7 | 3.0 | 2.6 | 6.3 | 6.8 | 7.0 |
| Avg. Stride Freq. [Hz] | 2.3 | 2.4 | 2.3 | 2.3 | 2.3 | 2.3 |
| Avg. Stride Length [m] | 6.5 | 7.6 | 7.8 | 7.3 | 7.4 | 7.0 |





[] Ranking at each section and finish

:--.- No data available at this section



| Horse/Jockey Name | ROMANOVA/Margaret Collett |
|--------------------------------|---------------------------|
| Finish Rank | 11 |
| Fastest Section Time (Section) | 0:10.98 (L800) |
| Top Speed [km/h] (Section) | 68.5 (Overall) |
| Race State | Finished |



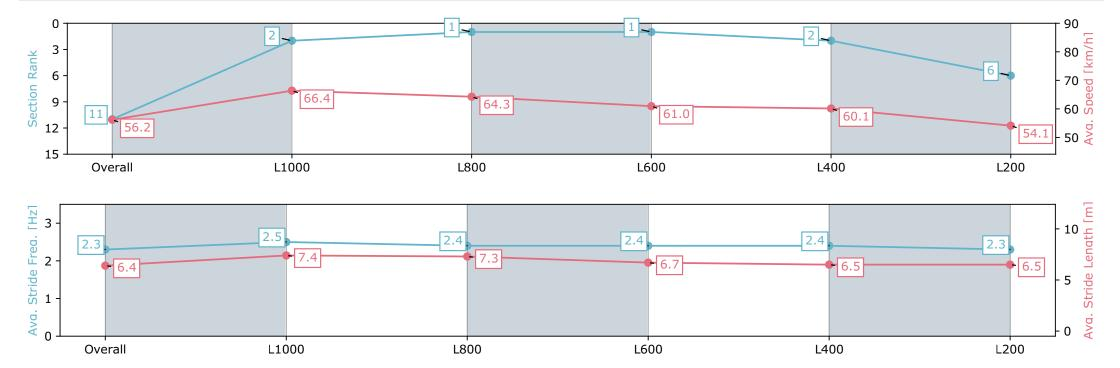
Race 5: Sportsbet Jockey Watch Handicap - 1250m

21 September 2024 - 2:43PM

Track Rating: Soft 5, Weather: Overcast, Rail Position: True



| Section | Overall | L1000 | L800 | L600 | L400 | L200 |
|------------------------|---------------------------|--------------------------|--------------------------|--------------------------|--------------------------|--------------------------|
| Section Times | 1:15.78 [11] (0:16.04) | 0:59.74 [2] (0:10.98) | 0:48.76 [1] (0:11.25) | 0:37.51 [1] (0:12.07) | 0:25.44 [2] (0:12.14) | 0:13.30 [6] (0:13.30) |
| Average Speed [km/h] | 56.2 | 66.4 | 64.3 | 61.0 | 60.1 | 54.1 |
| Top Speed [km/h] | 68.5 | 68.3 | 65.8 | 63.2 | 63.9 | 57.6 |
| Avg. Dist. to Rail [m] | 6.1 | 2.5 | 2.4 | 4.0 | 5.8 | 5.6 |
| Avg. Stride Freq. [Hz] | 2.3 | 2.5 | 2.4 | 2.4 | 2.4 | 2.3 |
| Avg. Stride Length [m] | 6.4 | 7.4 | 7.3 | 6.7 | 6.5 | 6.5 |





[] Ranking at each section and finish

:--.- No data available at this section

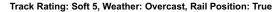


| Horse/Jockey Name | TESTA DEXTA/Jade Doyle |
|--------------------------------|------------------------|
| Finish Rank | 12 |
| Fastest Section Time (Section) | 0:11.28 (L800) |
| Top Speed [km/h] (Section) | 69.1 (Overall) |
| Race State | Finished |



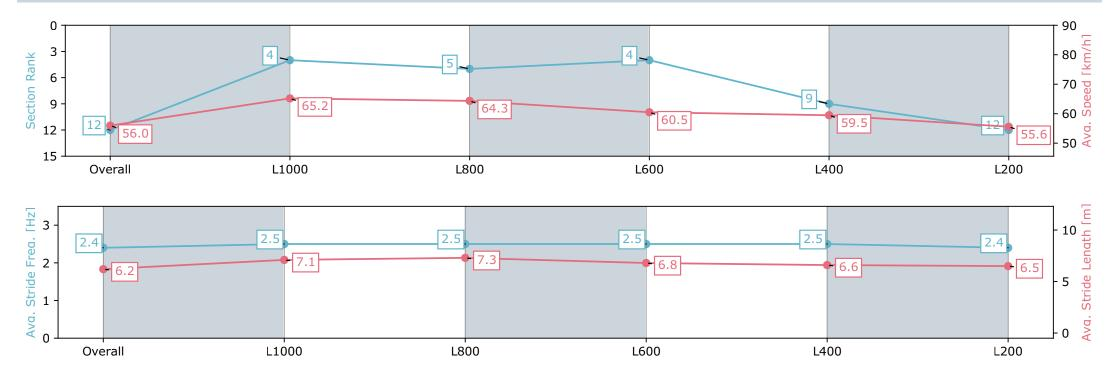
Race 5: Sportsbet Jockey Watch Handicap - 1250m

21 September 2024 - 2:43PM





| Section | Overall | L1000 | L800 | L600 | L400 | L200 |
|------------------------|---------------------------|--------------------------|--------------------------|--------------------------|--------------------------|---------------------------|
| Section Times | 1:15.89 [12] (0:16.12) | 0:59.77 [4] (0:11.28) | 0:48.49 [5] (0:11.28) | 0:37.20 [4] (0:12.06) | 0:25.14 [9] (0:12.18) | 0:12.96 [12] (0:12.96) |
| Average Speed [km/h] | 56.0 | 65.2 | 64.3 | 60.5 | 59.5 | 55.6 |
| Top Speed [km/h] | 69.1 | 68.0 | 66.6 | 62.2 | 59.9 | 59.6 |
| Avg. Dist. to Rail [m] | 9.4 | 4.3 | 3.4 | 2.6 | 3.1 | 1.3 |
| Avg. Stride Freq. [Hz] | 2.4 | 2.5 | 2.5 | 2.5 | 2.5 | 2.4 |
| Avg. Stride Length [m] | 6.2 | 7.1 | 7.3 | 6.8 | 6.6 | 6.5 |





[] Ranking at each section and finish

:--.- No data available at this section

