

# **Morphettville SA**

## Race 8: Sportsbet Lightning Stakes - 1050m

27 July 2024 - 4:10PM

Track Rating: Soft 7, Weather: Overcast, Rail Position: True



Section Field Time	es						Overall 1:04.22 (0:05.21)	L1000 0:59.01 (0:10.99)	L800 0:48.02 (0:10.98)	L600 0:37.04 (0:11.85)	L400 0:25.19 (0:12.25)	L200 0:12.94 (0:12.94)		
Position	#	Horse/Jockey	Barrier	Top Speed [km/h]	Fastest Section	First 400m							Margin	Distance Travelled From Winner [m]
1	9	LINGANI	10	66.7	0:11.22	0:25.38	1:04.22	0:58.71 [9]	0:47.26 [11]	0:36.04 [11]	0:24.34 [11]	0:12.48 [8]	1:04.22	
		Dom Tourneur		1200-1000	800-600		(0:05.51)	(0:11.45)	(0:11.22)	(0:11.70)	(0:11.86)	(0:12.48)		
2	15	KUROYANAGI	9	67.3	0:11.16	0:24.84	1:04.25	0:59.04 [1]	0:47.77 [5]	0:36.61 [5]	0:24.69 [5]	0:12.74 [3]	0.2L	-1
		Jamie Kah		1200-1000	800-600		(0:05.21)	(0:11.27)	(0:11.16)	(0:11.92)	(0:11.95)	(0:12.74)		
3	8	AVIATRESS	16	66.8	0:11.19	0:25.65	1:04.28	0:58.51 [12]	0:47.08 [13]	0:35.89 [13]	0:24.30 [12]	0:12.54 [7]	0.4L	+2
		Jake Toeroek		1000-800	800-600		(0:05.77)	(0:11.43)	(0:11.19)	(0:11.59)	(0:11.76)	(0:12.54)		
4	10	MIGHTY	8	66.8	0:11.25	0:25.18	1:04.47	0:59.03 [6]	0:47.78 [7]	0:36.49 [9]	0:24.76 [8]	0:12.80 [6]	1.5L	+1
		Will Price		1200-1000	1000-800		(0:05.44)	(0:11.25)	(0:11.28)	(0:11.73)	(0:11.96)	(0:12.80)		
5	5	WHISTLEFIELD	11	69.6	0:10.89	0:24.37	1:04.65	0:59.32 [3]	0:48.37 [2]	0:37.48 [1]	0:25.62 [1]	0:13.37 [1]	2.6L	-1
		Linda Meech		1200-1000	800-600		(0:05.33)	(0:10.95)	(0:10.89)	(0:11.86)	(0:12.25)	(0:13.37)		
6	13	MESROUR	1	67.9	0:11.15	0:24.96	1:04.75	0:59.29 [7]	0:48.14 [6]	0:36.89 [6]	0:25.28 [4]	0:13.19 [4]	3.3L	-6
		Ben Price		1200-1000	1000-800		(0:05.46)	(0:11.15)	(0:11.25)	(0:11.61)	(0:12.09)	(0:13.19)		
7	1	WIGGUM	14	67.8	0:11.20	0:25.15	1:04.95	0:59.47 [8]	0:48.26 [8]	0:37.06 [7]	0:25.31 [6]	0:13.32 [5]	4.6L	+1
		Lachlan Neindorf		1200-1000	800-600		(0:05.48)	(0:11.21)	(0:11.20)	(0:11.75)	(0:11.99)	(0:13.32)		
8	4	RICHE D'AMOUR	5	67.5	0:11.16	0:25.16	1:05.16	0:59.59 [10]	0:48.38 [9]	0:37.22 [8]	0:25.47 [7]	0:13.33 [10]	5.9L	-4
		Samuel Payne		1000-800	800-600		(0:05.56)	(0:11.21)	(0:11.16)	(0:11.75)	(0:12.14)	(0:13.33)		
9	7	SATIN AND SILK	2	68.8	0:10.86	0:24.33	1:05.21	0:59.87 [4]	0:49.01 [1]	0:38.03 [2]	0:26.13 [2]	0:13.74 [2]	6.2L	-8
		Todd Pannell		1200-1000	1000-800		(0:05.34)	(0:10.86)	(0:10.98)	(0:11.90)	(0:12.39)	(0:13.74)		
10	2	BRAVE ACTION	15	68.1	0:11.17	0:25.27	1:05.44	0:59.87 [11]	0:48.51 [10]	0:37.34 [10]	0:25.36 [13]	0:13.06 [12]	7.6L	+4
		Jessica Eaton		1000-800	800-600		(0:05.56)	(0:11.36)	(0:11.17)	(0:11.98)	(0:12.30)	(0:13.06)		

Scratched: Celestial Storm (#6), Sledding (#12), Arabian Summer (#14)

Report Created: Sat 27 July 2024 17:00:56 GMT+10 (Note: Timing is based on positional data)

Position in running at each section and finish

No data available at this section

No data available

Background shading for fastest section

Saddle cloth number

**DNF** Did not finish **DNT** Did not track





# **Morphettville SA**

## Race 8: Sportsbet Lightning Stakes - 1050m

27 July 2024 - 4:10PM

Track Rating: Soft 7, Weather: Overcast, Rail Position: True



Section Field Time	es						Overall 1:04.22 (0:05.21)	L1000 0:59.01 (0:10.99)	L800 0:48.02 (0:10.98)	L600 0:37.04 (0:11.85)	L400 0:25.19 (0:12.25)	L200 0:12.94 (0:12.94)		
Position	#	Horse/Jockey	Barrier	Top Speed [km/h]	Fastest Section	First 400m							Margin	Distance Travelled From Winner [m]
11	11	HAJRA	3	67.1	0:11.20	0:25.46	1:05.66	0:59.82 [13]	0:48.61 [12]	0:37.41 [12]	0:25.81 [10]	0:13.75 [11]	9.0L	-5
		Kayla Crowther		1000-800	800-600		(0:05.84)	(0:11.21)	(0:11.20)	(0:11.60)	(0:12.06)	(0:13.75)		
12	3	MAGIC FIELD	6	68.2	0:10.96	0:24.64	1:05.95	1:00.56 [5]	0:49.53 [4]	0:38.57 [3]	0:26.68 [3]	0:14.13 [9]	10.8L	-3
		Rochelle Milnes		1200-1000	800-600		(0:05.39)	(0:11.03)	(0:10.96)	(0:11.89)	(0:12.55)	(0:14.13)		
13	16	BONAVENA	7	68.4	0:11.06	0:24.49	1:07.81	1:02.51 [2]	0:51.45 [3]	0:40.33 [4]	0:28.08 [9]	0:14.83 [13]	22.4L	-1
		Sophie Logan		1000-800	1000-800		(0:05.30)	(0:11.06)	(0:11.12)	(0:12.25)	(0:13.25)	(0:14.83)		

Scratched: Celestial Storm (#6), Sledding (#12), Arabian Summer (#14)

Report Created: Sat 27 July 2024 17:00:56 GMT+10 (Note: Timing is based on positional data)

[] Position in running at each section and finish

No data available at this section

No data available

DI

DNF Did not finishDNT Did not track

Saddle cloth number







Horse/Jockey Name	LINGANI/Dom Tourneur
Finish Rank	1
Fastest Section Time (Section)	0:11.22 (L800)
Top Speed [km/h] (Section)	66.7 (Overall)
Race State	Finished



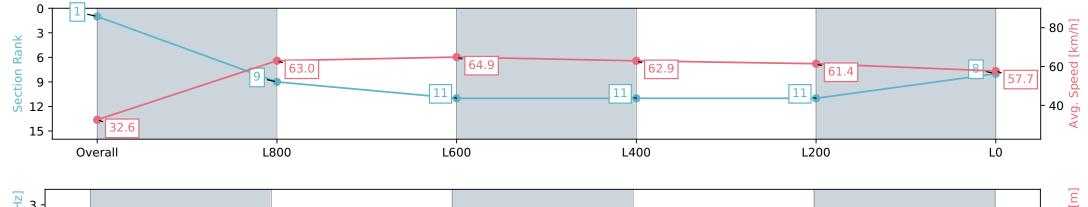
Race 8: Sportsbet Lightning Stakes - 1050m

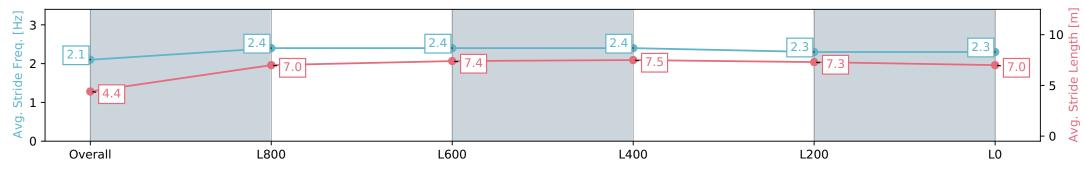
27 July 2024 - 4:10PM



Track Rating: Soft 7, Weather: Overcast, Rail Position: True

Section	Overall	L800	L600	L400	L200	L0
Section Times	1:04.22 [1] (0:05.51)	0:58.71 [9] (0:11.45)	0:47.26 [11] (0:11.22)	0:36.04 [11] (0:11.70)	0:24.34 [11] (0:11.86)	0:12.48 [8] (0:12.48)
Average Speed [km/h]	32.6	63.0	64.9	62.9	61.4	57.7
Top Speed [km/h]	55.2	66.7	66.0	64.6	62.1	60.8
Avg. Dist. to Rail [m]	10.5	5.9	2.6	4.5	8.4	7.0
Avg. Stride Freq. [Hz]	2.1	2.4	2.4	2.4	2.3	2.3
Avg. Stride Length [m]	4.4	7.0	7.4	7.5	7.3	7.0



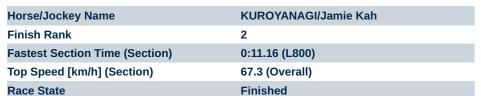


Report Created: Sat 27 July 2024 17:00:59 GMT+10 (Note: Timing is based on positional data)

[] Ranking at each section and finish

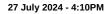
-:--.- No data available at this section







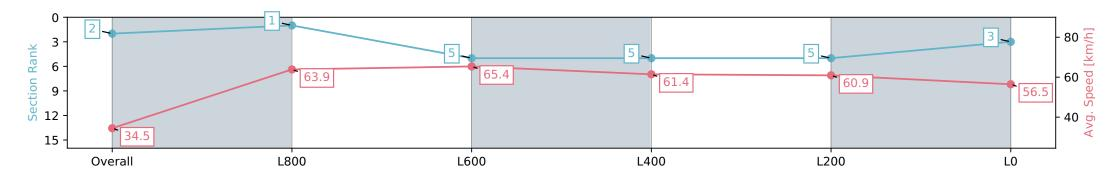
Race 8: Sportsbet Lightning Stakes - 1050m

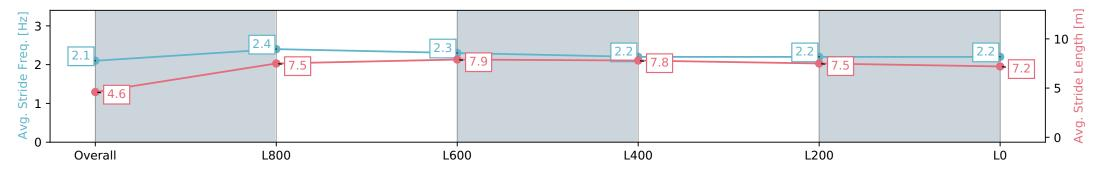




Track Rating: Soft 7, Weather: Overcast, Rail Position: True

Section	Overall	L800	L600	L400	L200	L0
Section Times	1:04.25 [2] (0:05.21)	0:59.04 [1] (0:11.27)	0:47.77 [5] (0:11.16)	0:36.61 [5] (0:11.92)	0:24.69 [5] (0:11.95)	0:12.74 [3] (0:12.74)
Average Speed [km/h]	34.5	63.9	65.4	61.4	60.9	56.5
Top Speed [km/h]	56.0	67.3	66.9	62.6	62.0	60.2
Avg. Dist. to Rail [m]	9.7	5.8	3.4	3.5	7.8	9.3
Avg. Stride Freq. [Hz]	2.1	2.4	2.3	2.2	2.2	2.2
Avg. Stride Length [m]	4.6	7.5	7.9	7.8	7.5	7.2





Report Created: Sat 27 July 2024 17:01:02 GMT+10 (Note: Timing is based on positional data)

[] Ranking at each section and finish

-:--- No data available at this section



Horse/Jockey Name	AVIATRESS/Jake Toeroek
Finish Rank	3
Fastest Section Time (Section)	0:11.19 (L800)
Top Speed [km/h] (Section)	66.8 (L1000)
Race State	Finished

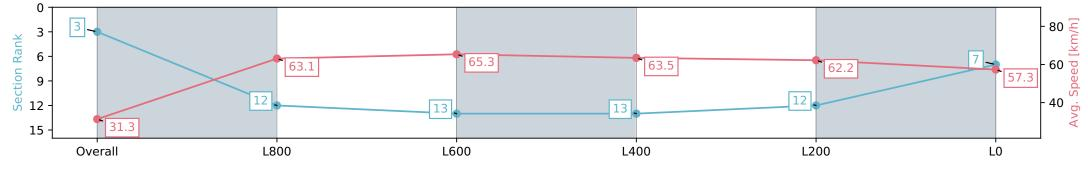


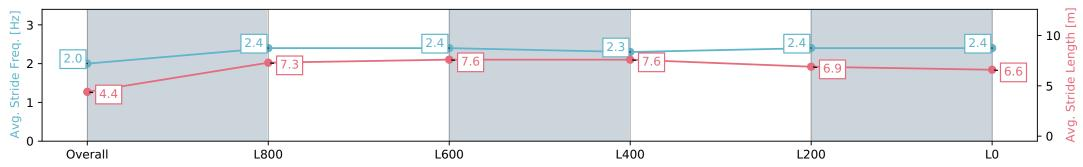
Race 8: Sportsbet Lightning Stakes - 1050m 27 July 2024 - 4:10PM



Track Rating: Soft 7, Weather: Overcast, Rail Position: True

Section	Overall	L800	L600	L400	L200	L0
Section Times	1:04.28 [3] (0:05.77)	0:58.51 [12] (0:11.43)	0:47.08 [13] (0:11.19)	0:35.89 [13] (0:11.59)	0:24.30 [12] (0:11.76)	0:12.54 [7] (0:12.54)
Average Speed [km/h]	31.3	63.1	65.3	63.5	62.2	57.3
Top Speed [km/h]	52.8	66.8	66.8	65.4	64.1	61.9
Avg. Dist. to Rail [m]	14.5	7.2	3.9	4.3	11.0	12.7
Avg. Stride Freq. [Hz]	2.0	2.4	2.4	2.3	2.4	2.4
Avg. Stride Length [m]	4.4	7.3	7.6	7.6	6.9	6.6





Report Created: Sat 27 July 2024 17:01:04 GMT+10 (Note: Timing is based on positional data)

[] Ranking at each section and finish

-:--- No data available at this section



# Horse/Jockey Name MIGHTY/Will Price Finish Rank 4 Fastest Section Time (Section) 0:11.25 (L1000) Top Speed [km/h] (Section) 66.8 (Overall) Race State Finished



### Morphettville SA - Professional

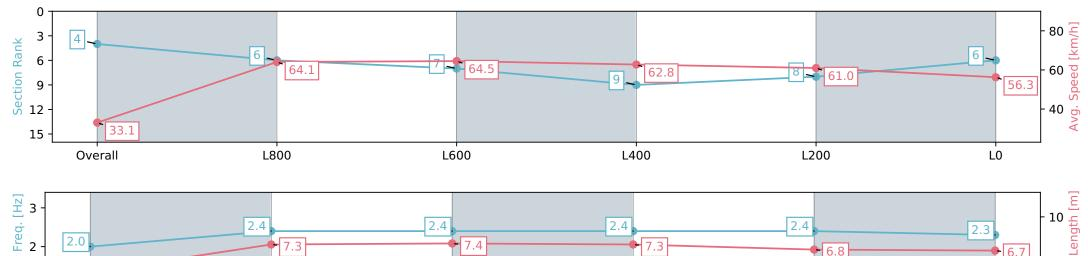
Race 8: Sportsbet Lightning Stakes - 1050m

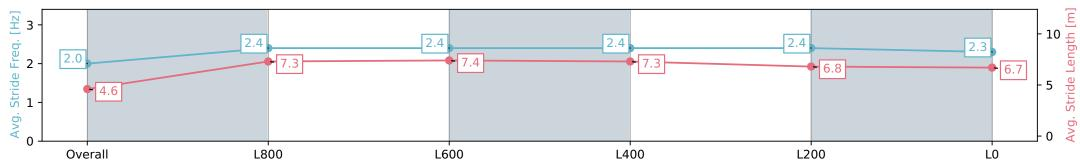
27 July 2024 - 4:10PM



Track Rating: Soft 7, Weather: Overcast, Rail Position: True

Overall	L800	L600	L400	L200	L0
1:04.47 [4] (0:05.44)	0:59.03 [6] (0:11.25)	0:47.78 [7] (0:11.28)	0:36.49 [9] (0:11.73)	0:24.76 [8] (0:11.96)	0:12.80 [6] (0:12.80)
33.1	64.1	64.5	62.8	61.0	56.3
56.4	66.8	65.7	64.2	62.3	59.7
7.9	4.7	2.6	4.3	7.9	6.1
2.0	2.4	2.4	2.4	2.4	2.3
4.6	7.3	7.4	7.3	6.8	6.7
	1:04.47 [4] (0:05.44) 33.1 56.4 7.9 2.0	1:04.47 [4]     0:59.03 [6]       (0:05.44)     (0:11.25)       33.1     64.1       56.4     66.8       7.9     4.7       2.0     2.4	1:04.47 [4]       0:59.03 [6]       0:47.78 [7]         (0:05.44)       (0:11.25)       (0:11.28)         33.1       64.1       64.5         56.4       66.8       65.7         7.9       4.7       2.6         2.0       2.4       2.4	1:04.47 [4] (0:05.44)       0:59.03 [6] (0:11.25)       0:47.78 [7] (0:11.28)       0:36.49 [9] (0:11.73)         33.1       64.1       64.5       62.8         56.4       66.8       65.7       64.2         7.9       4.7       2.6       4.3         2.0       2.4       2.4       2.4	1:04.47 [4] (0:05.44)       0:59.03 [6] (0:11.25)       0:47.78 [7] (0:11.28)       0:36.49 [9] (0:11.73)       0:24.76 [8] (0:11.96)         33.1       64.1       64.5       62.8       61.0         56.4       66.8       65.7       64.2       62.3         7.9       4.7       2.6       4.3       7.9         2.0       2.4       2.4       2.4       2.4



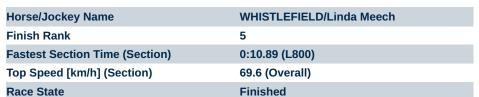


Report Created: Sat 27 July 2024 17:01:07 GMT+10 (Note: Timing is based on positional data)

[] Ranking at each section and finish

-:--.- No data available at this section







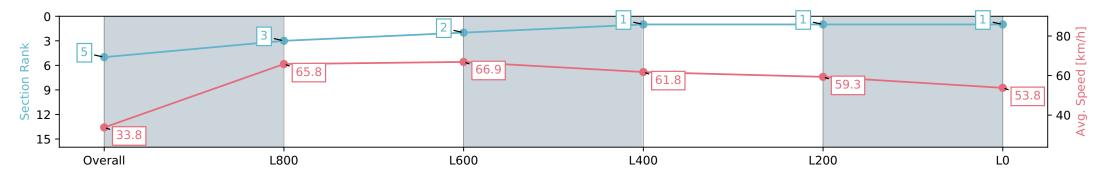
Race 8: Sportsbet Lightning Stakes - 1050m

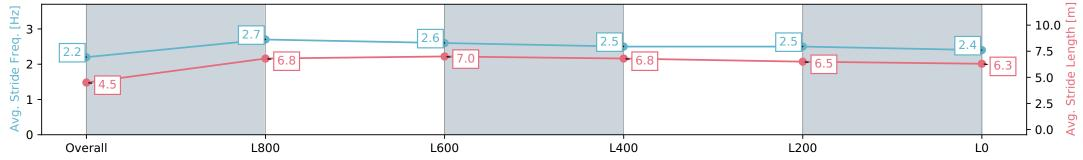
27 July 2024 - 4:10PM



Track Rating: Soft 7, Weather: Overcast, Rail Position: True

Section	Overall	L800	L600	L400	L200	L0
Section Times	1:04.65 [5] (0:05.33)	0:59.32 [3] (0:10.95)	0:48.37 [2] (0:10.89)	0:37.48 [1] (0:11.86)	0:25.62 [1] (0:12.25)	0:13.37 [1] (0:13.37)
Average Speed [km/h]	33.8	65.8	66.9	61.8	59.3	53.8
Top Speed [km/h]	57.1	69.6	69.2	63.1	61.0	58.5
Avg. Dist. to Rail [m]	11.6	7.1	3.0	3.9	7.0	8.2
Avg. Stride Freq. [Hz]	2.2	2.7	2.6	2.5	2.5	2.4
Avg. Stride Length [m]	4.5	6.8	7.0	6.8	6.5	6.3



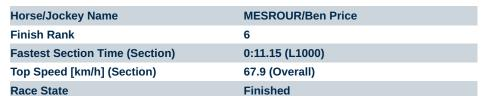


Report Created: Sat 27 July 2024 17:01:10 GMT+10 (Note: Timing is based on positional data)

[] Ranking at each section and finish

-:--- No data available at this section







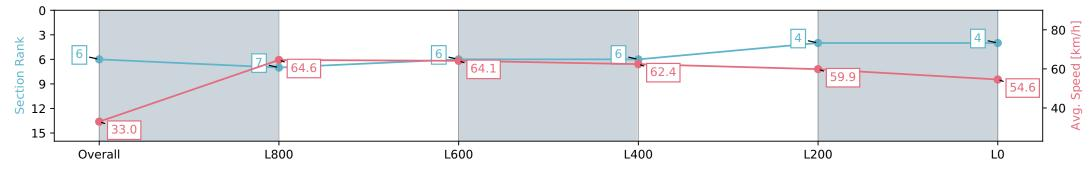
Race 8: Sportsbet Lightning Stakes - 1050m

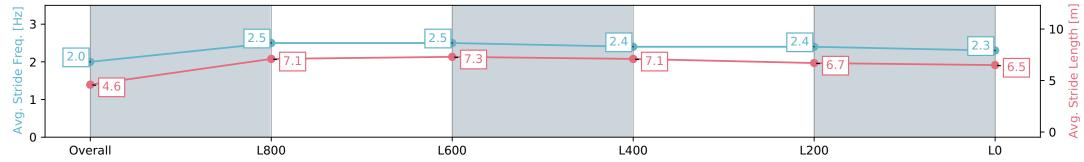
27 July 2024 - 4:10PM



Track Rating: Soft 7, Weather: Overcast, Rail Position: True

Section	Overall	L800	L600	L400	L200	L0
Section Times	1:04.75 [6] (0:05.46)	0:59.29 [7] (0:11.15)	0:48.14 [6] (0:11.25)	0:36.89 [6] (0:11.61)	0:25.28 [4] (0:12.09)	0:13.19 [4] (0:13.19)
Average Speed [km/h]	33.0	64.6	64.1	62.4	59.9	54.6
Top Speed [km/h]	56.0	67.9	66.9	64.9	62.0	59.5
Avg. Dist. to Rail [m]	3.0	1.8	0.6	1.2	4.5	3.5
Avg. Stride Freq. [Hz]	2.0	2.5	2.5	2.4	2.4	2.3
Avg. Stride Length [m]	4.6	7.1	7.3	7.1	6.7	6.5



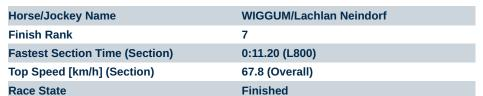


Report Created: Sat 27 July 2024 17:01:13 GMT+10 (Note: Timing is based on positional data)

[ ] Ranking at each section and finish

-:--- No data available at this section







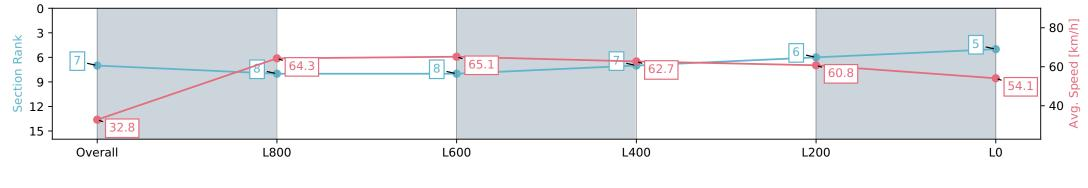
Race 8: Sportsbet Lightning Stakes - 1050m

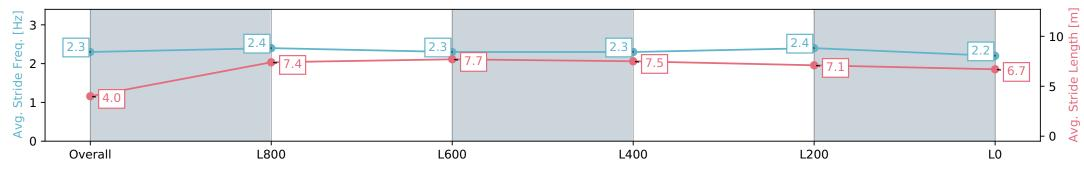
27 July 2024 - 4:10PM



Track Rating: Soft 7, Weather: Overcast, Rail Position: True

Section times	L0
Section Times (0:05.48) (0:11.21) (0:11.20) (0:11.75) (0:11.99) (0:11.99)	
Average Speed [km/h] 32.8 64.3 65.1 62.7 60.8	13.32 [5] ):13.32)
	54.1
Top Speed [km/h] 56.1 67.8 67.7 63.2 63.1	59.2
Avg. Dist. to Rail [m] 12.0 6.6 3.3 4.7 9.4	10.7
Avg. Stride Freq. [Hz] 2.3 2.4 2.3 2.3 2.4	2.2
Avg. Stride Length [m] 4.0 7.4 7.7 7.5 7.1	6.7



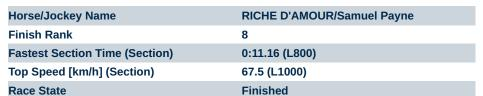


Report Created: Sat 27 July 2024 17:01:16 GMT+10 (Note: Timing is based on positional data)

[] Ranking at each section and finish

-:--.- No data available at this section







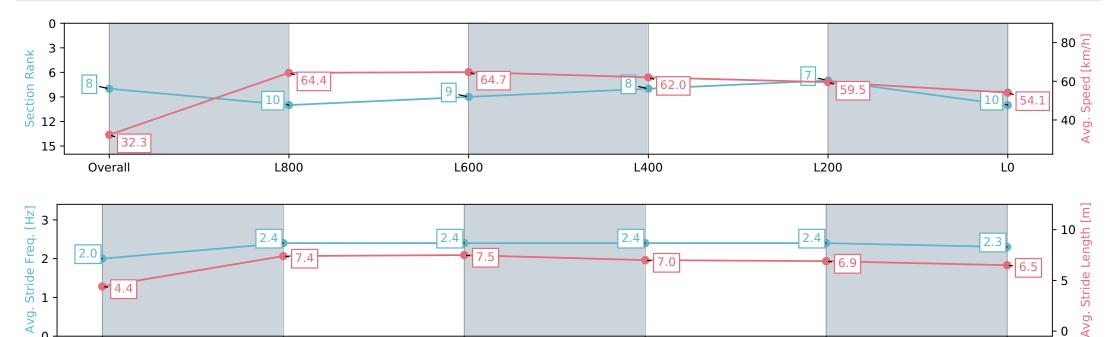
Race 8: Sportsbet Lightning Stakes - 1050m

27 July 2024 - 4:10PM



Track Rating: Soft 7, Weather: Overcast, Rail Position: True

Section         Overall         L800         L600         L400         L200         L0           Section Times         1:05.16 [8] (0:05.56)         0:59.59 [10] (0:11.21)         0:48.38 [9] (0:11.75)         0:37.22 [8] (0:12.14)         0:25.47 [7] (0:12.14)         0:13.33 [10] (0:13.33)           Average Speed [km/h]         32.3         64.4         64.7         62.0         59.5         54.1           Top Speed [km/h]         54.9         66.9         67.5         63.3         61.0         58.0           Avg. Dist. to Rail [m]         5.7         2.9         0.7         2.8         3.5         4.8           Avg. Stride Freq. [Hz]         2.0         2.4         2.4         2.4         2.4         2.4         2.3           Avg. Stride Length [m]         4.4         7.4         7.5         7.0         6.9         6.5							
Section Times         (0:05.56)         (0:11.21)         (0:11.16)         (0:11.75)         (0:12.14)         (0:13.33)           Average Speed [km/h]         32.3         64.4         64.7         62.0         59.5         54.1           Top Speed [km/h]         54.9         66.9         67.5         63.3         61.0         58.0           Avg. Dist. to Rail [m]         5.7         2.9         0.7         2.8         3.5         4.8           Avg. Stride Freq. [Hz]         2.0         2.4         2.4         2.4         2.4         2.3	Section	Overall	L800	L600	L400	L200	L0
Top Speed [km/h]         54.9         66.9         67.5         63.3         61.0         58.0           Avg. Dist. to Rail [m]         5.7         2.9         0.7         2.8         3.5         4.8           Avg. Stride Freq. [Hz]         2.0         2.4         2.4         2.4         2.4         2.3	Section Times						
Avg. Dist. to Rail [m]       5.7       2.9       0.7       2.8       3.5       4.8         Avg. Stride Freq. [Hz]       2.0       2.4       2.4       2.4       2.4       2.3	Average Speed [km/h]	32.3	64.4	64.7	62.0	59.5	54.1
Avg. Stride Freq. [Hz] 2.0 2.4 2.4 2.4 2.4 2.3	Top Speed [km/h]	54.9	66.9	67.5	63.3	61.0	58.0
	Avg. Dist. to Rail [m]	5.7	2.9	0.7	2.8	3.5	4.8
Avg. Stride Length [m] 4.4 7.4 7.5 7.0 6.9 6.5	Avg. Stride Freq. [Hz]	2.0	2.4	2.4	2.4	2.4	2.3
	Avg. Stride Length [m]	4.4	7.4	7.5	7.0	6.9	6.5



L400

L600

Report Created: Sat 27 July 2024 17:01:19 GMT+10 (Note: Timing is based on positional data)

L800

[] Ranking at each section and finish

:--.- No data available at this section

Overall

NA No data available



L200

LO

# Horse/Jockey Name SATIN AND SILK/Todd Pannell Finish Rank 9 Fastest Section Time (Section) Top Speed [km/h] (Section) Race State SATIN AND SILK/Todd Pannell 9 6:10.86 (L1000) Finished



### Morphettville SA - Professional

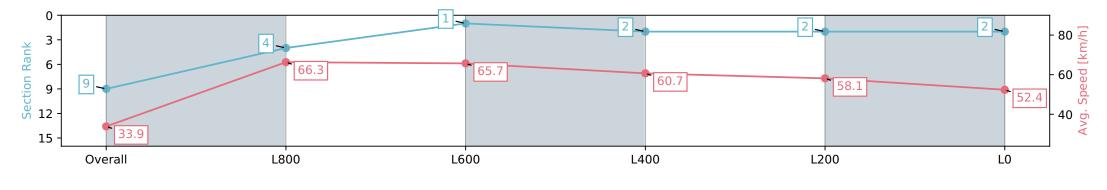
Race 8: Sportsbet Lightning Stakes - 1050m

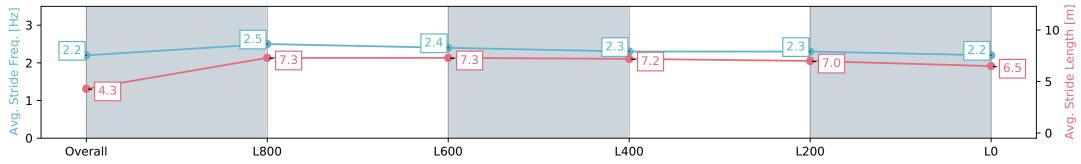
27 July 2024 - 4:10PM



Track Rating: Soft 7, Weather: Overcast, Rail Position: True

Section	Overall	L800	L600	L400	L200	L0
Section Times	1:05.21 [9] (0:05.34)	0:59.87 [4] (0:10.86)	0:49.01 [1] (0:10.98)	0:38.03 [2] (0:11.90)	0:26.13 [2] (0:12.39)	0:13.74 [2] (0:13.74)
Average Speed [km/h]	33.9	66.3	65.7	60.7	58.1	52.4
Top Speed [km/h]	58.3	68.8	68.7	62.6	59.9	56.0
Avg. Dist. to Rail [m]	3.6	2.0	0.6	0.7	0.6	0.2
Avg. Stride Freq. [Hz]	2.2	2.5	2.4	2.3	2.3	2.2
Avg. Stride Length [m]	4.3	7.3	7.3	7.2	7.0	6.5



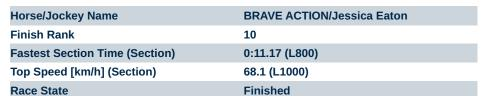


Report Created: Sat 27 July 2024 17:01:22 GMT+10 (Note: Timing is based on positional data)

[] Ranking at each section and finish

-:--- No data available at this section







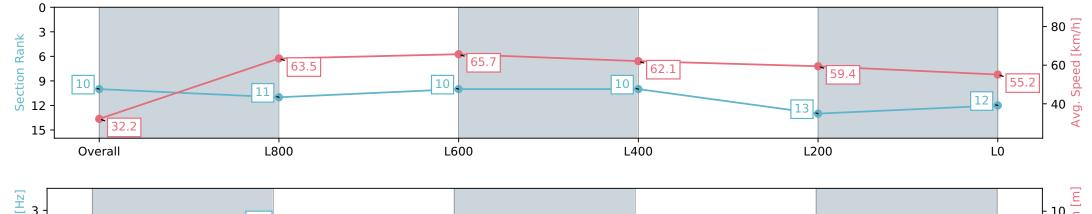
Race 8: Sportsbet Lightning Stakes - 1050m

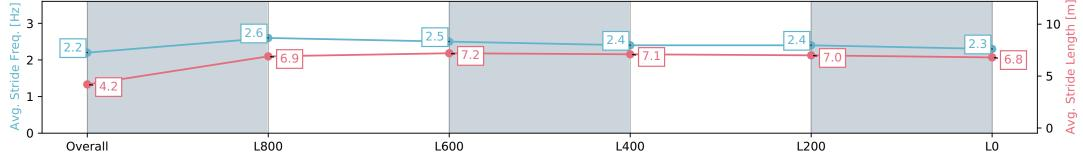
27 July 2024 - 4:10PM



Track Rating: Soft 7, Weather: Overcast, Rail Position: True

Section	Overall	L800	L600	L400	L200	L0
Section Times	1:05.44 [10] (0:05.56)	0:59.87 [11] (0:11.36)	0:48.51 [10] (0:11.17)	0:37.34 [10] (0:11.98)	0:25.36 [13] (0:12.30)	0:13.06 [12] (0:13.06)
Average Speed [km/h]	32.2	63.5	65.7	62.1	59.4	55.2
Top Speed [km/h]	54.4	67.6	68.1	64.8	60.8	57.6
Avg. Dist. to Rail [m]	13.6	7.5	4.1	6.6	10.6	9.1
Avg. Stride Freq. [Hz]	2.2	2.6	2.5	2.4	2.4	2.3
Avg. Stride Length [m]	4.2	6.9	7.2	7.1	7.0	6.8



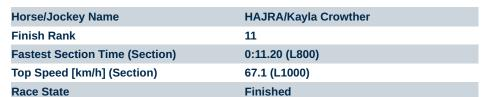


Report Created: Sat 27 July 2024 17:01:24 GMT+10 (Note: Timing is based on positional data)

[] Ranking at each section and finish

-:--- No data available at this section







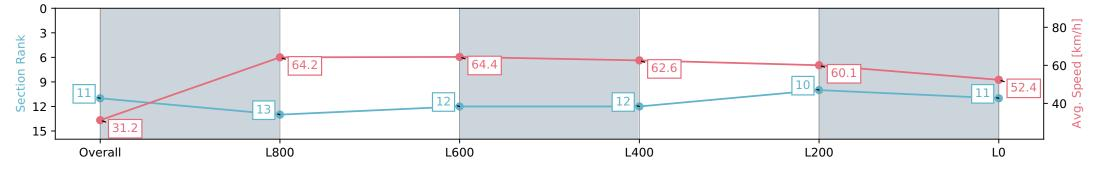
Race 8: Sportsbet Lightning Stakes - 1050m

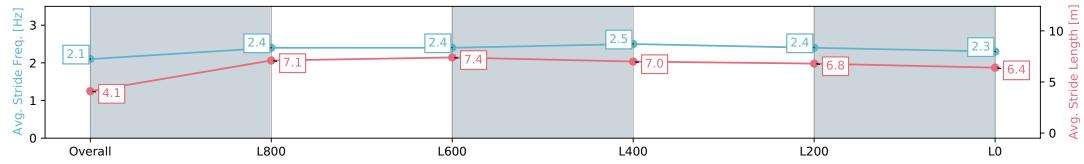
27 July 2024 - 4:10PM



Track Rating: Soft 7, Weather: Overcast, Rail Position: True

Section	Overall	L800	L600	L400	L200	L0
Section Times	1:05.66 [11] (0:05.84)	0:59.82 [13] (0:11.21)	0:48.61 [12] (0:11.20)	0:37.41 [12] (0:11.60)	0:25.81 [10] (0:12.06)	0:13.75 [11] (0:13.75)
Average Speed [km/h]	31.2	64.2	64.4	62.6	60.1	52.4
Top Speed [km/h]	55.3	66.6	67.1	64.6	61.3	57.7
Avg. Dist. to Rail [m]	5.0	3.5	0.7	1.9	3.4	2.9
Avg. Stride Freq. [Hz]	2.1	2.4	2.4	2.5	2.4	2.3
Avg. Stride Length [m]	4.1	7.1	7.4	7.0	6.8	6.4



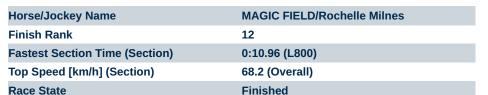


Report Created: Sat 27 July 2024 17:01:27 GMT+10 (Note: Timing is based on positional data)

[] Ranking at each section and finish

-:--.- No data available at this section







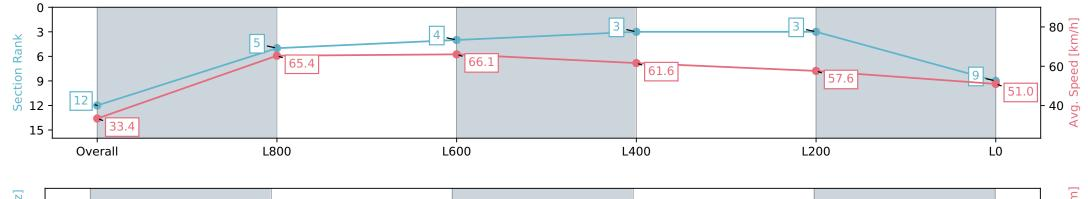
Race 8: Sportsbet Lightning Stakes - 1050m

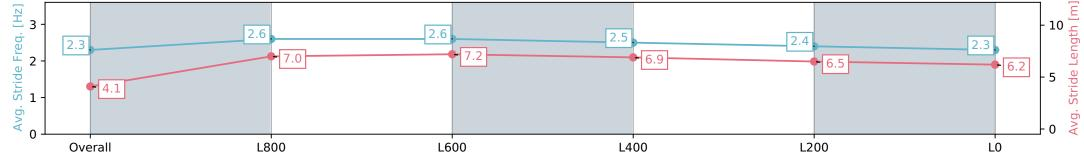
27 July 2024 - 4:10PM



Track Rating: Soft 7, Weather: Overcast, Rail Position: True

Section	Overall	L800	L600	L400	L200	L0
Section Times	1:05.95 [12] (0:05.39)	1:00.56 [5] (0:11.03)	0:49.53 [4] (0:10.96)	0:38.57 [3] (0:11.89)	0:26.68 [3] (0:12.55)	0:14.13 [9] (0:14.13)
Average Speed [km/h]	33.4	65.4	66.1	61.6	57.6	51.0
Top Speed [km/h]	57.8	68.2	67.9	64.3	59.4	55.1
Avg. Dist. to Rail [m]	6.9	3.5	1.6	3.3	3.6	3.5
Avg. Stride Freq. [Hz]	2.3	2.6	2.6	2.5	2.4	2.3
Avg. Stride Length [m]	4.1	7.0	7.2	6.9	6.5	6.2



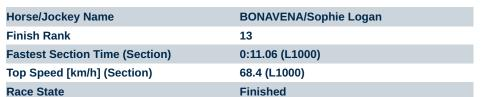


Report Created: Sat 27 July 2024 17:01:30 GMT+10 (Note: Timing is based on positional data)

[] Ranking at each section and finish

-:--.- No data available at this section







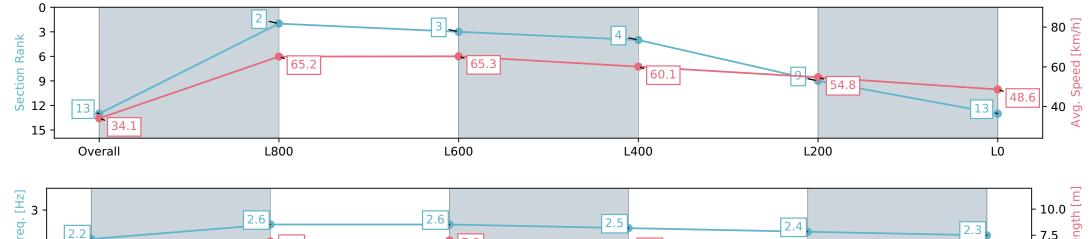
Race 8: Sportsbet Lightning Stakes - 1050m

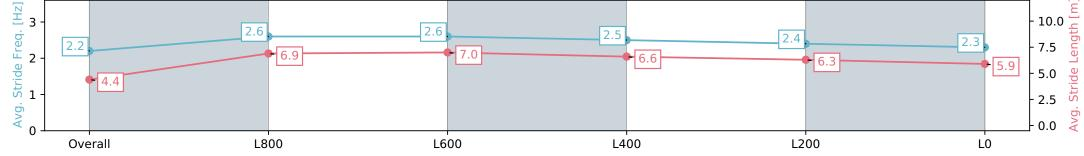
27 July 2024 - 4:10PM



Track Rating: Soft 7, Weather: Overcast, Rail Position: True

Section	Overall	L800	L600	L400	L200	L0
Section Times	1:07.81 [13] (0:05.30)	1:02.51 [2] (0:11.06)	0:51.45 [3] (0:11.12)	0:40.33 [4] (0:12.25)	0:28.08 [9] (0:13.25)	0:14.83 [13] (0:14.83)
Average Speed [km/h]	34.1	65.2	65.3	60.1	54.8	48.6
Top Speed [km/h]	57.7	68.2	68.4	62.7	58.7	55.2
Avg. Dist. to Rail [m]	7.5	4.5	2.6	4.2	6.9	8.4
Avg. Stride Freq. [Hz]	2.2	2.6	2.6	2.5	2.4	2.3
Avg. Stride Length [m]	4.4	6.9	7.0	6.6	6.3	5.9





Report Created: Sat 27 July 2024 17:01:33 GMT+10 (Note: Timing is based on positional data)

[] Ranking at each section and finish

-:--.- No data available at this section

