

Morphettville Parks SA Race 6: Sportsbet Oaklands Plate - 1400m

29 June 2024 - 2:38PM



Track Rating: Heavy 9, Weather: Overcast, Rail Position: +9m 1000m-W/Post, +6m Remainder. Sectional 612m

Section Field Time	es						Overall 1:29.10 (0:14.21)	L1200 1:14.89 (0:11.07)	L1000 1:03.83 (0:11.66)	L800 0:52.17 (0:12.57)	L600 0:39.59 (0:12.37)	L400 0:27.21 (0:13.13)	
Position	#	Horse/Jockey	Barrier	Top Speed [km/h]	Fastest Section	First 400m							Distance Travelled From Winner [m]
1	14	FEMMINILE	12	65.0	0:11.25	0:26.28	1:29.10	1:14.07 [14]	1:02.82 [14]	0:50.72 [14]	0:38.06 [14]	0:25.36 [14]	
		Kayla Crowther		1400-1200	1200-1000		(0:15.03)	(0:11.25)	(0:12.10)	(0:12.66)	(0:12.70)	(0:12.55)	
2	1	COLMAR	13	64.6	0:11.30	0:25.62	1:29.34	1:15.02 [5]	1:03.72 [5]	0:51.90 [4]	0:39.82 [2]	0:27.46 [1]	-4
		Samuel Payne		1400-1200	1200-1000		(0:14.32)	(0:11.30)	(0:11.82)	(0:12.08)	(0:12.36)	(0:13.13)	
3	11	BUSHANN	15	63.7	0:11.41	0:25.93	1:29.59	1:15.07 [8]	1:03.66 [12]	0:51.42 [13]	0:38.74 [13]	0:26.12 [13]	+2
		Harry Grace		1400-1200	1200-1000		(0:14.52)	(0:11.41)	(0:12.24)	(0:12.68)	(0:12.62)	(0:12.73)	
4	6	SERINITE ILLUSION	5	65.3	0:11.23	0:25.72	1:29.80	1:15.30 [7]	1:04.07 [7]	0:52.03 [7]	0:39.40 [8]	0:26.57 [9]	-2
		Sophie Logan		1400-1200	1200-1000		(0:14.49)	(0:11.23)	(0:12.04)	(0:12.63)	(0:12.83)	(0:12.90)	
5	2	DANCING STORM	9	65.3	0:11.26	0:25.53	1:30.08	1:15.81 [2]	1:04.55 [4]	0:52.62 [5]	0:40.25 [4]	0:27.89 [3]	-3
		Jacob Opperman		1400-1200	1200-1000		(0:14.27)	(0:11.26)	(0:11.93)	(0:12.37)	(0:12.36)	(0:13.12)	
6	10	TALISAY	4	65.5	0:11.17	0:25.85	1:30.18	1:15.50 [13]	1:04.33 [10]	0:52.25 [11]	0:39.65 [10]	0:27.13 [8]	+1
		Alana Livesey		1400-1200	1200-1000		(0:14.68)	(0:11.17)	(0:12.08)	(0:12.60)	(0:12.52)	(0:12.84)	
7	13	TEARDROP ROTATION	3	65.5	0:11.16	0:25.63	1:30.50	1:16.03 [6]	1:04.87 [6]	0:52.98 [6]	0:40.31 [6]	0:27.51 [7]	-8
		Dylan Caboche		1400-1200	1200-1000		(0:14.47)	(0:11.16)	(0:11.89)	(0:12.67)	(0:12.80)	(0:13.32)	
8	5	BIG BRUTE	14	64.6	0:11.27	0:25.87	1:30.56	1:15.96 [11]	1:04.69 [11]	0:52.78 [8]	0:40.29 [7]	0:27.66 [6]	-3
		Felicity Atkinson		1400-1200	1200-1000		(0:14.60)	(0:11.27)	(0:11.91)	(0:12.49)	(0:12.63)	(0:13.20)	
9	8	DON'T RUSSIA	6	66.0	0:10.99	0:25.27	1:30.61	1:16.33 [3]	1:05.34 [1]	0:53.68 [1]	0:41.10 [1]	0:28.61 [2]	-6
		Sheridan Clarke		1400-1200	1200-1000		(0:14.28)	(0:10.99)	(0:11.66)	(0:12.57)	(0:12.49)	(0:13.40)	
10	15	HARD LEAF	1	64.5	0:11.30	0:25.82	1:30.82	1:16.30 [9]	1:05.00 [9]	0:52.89 [10]	0:40.15 [11]	0:27.43 [11]	-8
		Rochelle Milnes		1400-1200	1200-1000		(0:14.52)	(0:11.30)	(0:12.11)	(0:12.74)	(0:12.72)	(0:13.25)	

Scratched: Dyer (#4), Magna Mak (#12)

Report Created: Sat 29 June 2024 15:25:04 GMT+10 (Note: Timing is based on positional data)

[] Position in running at each section and finish

-:--- No data available at this section

NA No data available

Background shading for fastest section

Saddle cloth number

DNFDid not finishDNTDid not track

data processed by 🧲



RIPLESDATA



Morphettville Parks SA Race 6: Sportsbet Oaklands Plate - 1400m

29 June 2024 - 2:38PM



Track Rating: Heavy 9, Weather: Overcast, Rail Position: +9m 1000m-W/Post, +6m Remainder. Sectional 612m

Section Field Time	es						Overall 1:29.10 (0:14.21)	L1200 1:14.89 (0:11.07)	L1000 1:03.83 (0:11.66)	L800 0:52.17 (0:12.57)	L600 0:39.59 (0:12.37)	L400 0:27.21 (0:13.13)	
Position	#	Horse/Jockey	Barrier	Top Speed [km/h]	Fastest Section	First 400m							Distance Travelled From Winner [m]
11	9	LOVEY	2	64.3	0:11.34	0:26.01	1:30.90	1:16.23 [12]	1:04.89 [13]	0:52.81 [12]	0:40.21 [12]	0:27.52 [10]	-5
		Ben Price		1400-1200	1200-1000		(0:14.67)	(0:11.34)	(0:12.08)	(0:12.60)	(0:12.69)	(0:13.02)	
12	3	OMANYALA	8	65.7	0:11.12	0:25.32	1:31.00	1:16.80 [1]	1:05.68 [3]	0:53.70 [3]	0:41.11 [5]	0:28.19 [5]	-3
		Todd Pannell		1400-1200	1200-1000		(0:14.20)	(0:11.12)	(0:11.98)	(0:12.59)	(0:12.92)	(0:13.28)	
13	7	CAVITY BAY	10	66.3	0:10.99	0:25.28	1:32.11	1:17.81 [4]	1:06.82 [2]	0:55.00 [2]	0:42.42 [3]	0:29.56 [4]	-6
		Jason Holder		1400-1200	1200-1000		(0:14.30)	(0:10.99)	(0:11.82)	(0:12.57)	(0:12.86)	(0:13.92)	
14	16	FUTURE COMMAND	11	65.8	0:11.23	0:25.81	1:33.79	1:19.21 [10]	1:07.98 [8]	0:55.99 [9]	0:43.38 [9]	0:30.40 [12]	-1
		Teagan Voorham		1400-1200	1200-1000		(0:14.57)	(0:11.23)	(0:11.99)	(0:12.61)	(0:12.98)	(0:14.05)	

Scratched: Dyer (#4), Magna Mak (#12)

Report Created: Sat 29 June 2024 15:25:04 GMT+10 (Note: Timing is based on positional data)

- [] Position in running at each section and finish
- -:--- No data available at this section
- NA No data available
- Background shading for fastest section
- # Saddle cloth number DNF Did not finish

DNF Did not track





RACINGSA

Morphettville Parks SA Race 6: Sportsbet Oaklands Plate - 1400m

29 June 2024 - 2:38PM



Track Rating: Heavy 9, Weather: Overcast, Rail Position: +9m 1000m-W/Post, +6m Remainder. Sectional 612m

Section Field Time	es						L200 0:14.08 (0:14.08)				
Position	#	Horse/Jockey	Barrier	Top Speed [km/h]	Fastest Section	First 400m		Margin			Distance Travelled From Winner [m]
1	14	FEMMINILE	12	65.0	0:11.25	0:26.28	0:12.81 [9]	1:29.10			
		Kayla Crowther		1400-1200	1200-1000		(0:12.81)				
2	1	COLMAR	13	64.6	0:11.30	0:25.62	0:14.33 [1]	1.5L			-4
		Samuel Payne		1400-1200	1200-1000		(0:14.33)				
3	11	BUSHANN	15	63.7	0:11.41	0:25.93	0:13.39 [8]	3.0L			+2
		Harry Grace		1400-1200	1200-1000		(0:13.39)				
4	6	SERINITE ILLUSION	5	65.3	0:11.23	0:25.72	0:13.67 [7]	4.2L			-2
		Sophie Logan		1400-1200	1200-1000		(0:13.67)				
5	2	DANCING STORM	9	65.3	0:11.26	0:25.53	0:14.77 [2]	6.0L			-3
		Jacob Opperman		1400-1200	1200-1000		(0:14.77)				
6	10	TALISAY	4	65.5	0:11.17	0:25.85	0:14.29 [4]	6.5L			+1
		Alana Livesey		1400-1200	1200-1000		(0:14.28)				
7	13	TEARDROP ROTATION	3	65.5	0:11.16	0:25.63	0:14.19 [10]	8.5L			-8
		Dylan Caboche		1400-1200	1200-1000		(0:14.19)				
8	5	BIG BRUTE	14	64.6	0:11.27	0:25.87	0:14.46 [5]	8.8L			-3
		Felicity Atkinson		1400-1200	1200-1000		(0:14.46)				
9	8	DON'T RUSSIA	6	66.0	0:10.99	0:25.27	0:15.21 [3]	9.2L			-6
		Sheridan Clarke		1400-1200	1200-1000		(0:15.21)				
10	15	HARD LEAF	1	64.5	0:11.30	0:25.82	0:14.18 [13]	10.4L			-8
		Rochelle Milnes		1400-1200	1200-1000		(0:14.18)				

Scratched: Dyer (#4), Magna Mak (#12)

Report Created: Sat 29 June 2024 15:25:05 GMT+10 (Note: Timing is based on positional data)

[] Position in running at each section and finish

-:--- No data available at this section

NA No data available

Background shading for fastest section

Saddle cloth number

DNF Did not finish

DNT Did not track

Page 3/18



Morphettville Parks SA Race 6: Sportsbet Oaklands Plate - 1400m

29 June 2024 - 2:38PM



Track Rating: Heavy 9, Weather: Overcast, Rail Position: +9m 1000m-W/Post, +6m Remainder, Sectional 612m

Section Field Time	es						L200 0:14.08 (0:14.08)				
Position	#	Horse/Jockey	Barrier	Top Speed [km/h]	Fastest Section	First 400m		Margin			Distance Travelled From Winner [m]
11	9	LOVEY	2	64.3	0:11.34	0:26.01	0:14.50 [11]	10.9L			-5
		Ben Price		1400-1200	1200-1000		(0:14.50)				
12	3	OMANYALA	8	65.7	0:11.12	0:25.32	0:14.90 [6]	11.5L			-3
		Todd Pannell		1400-1200	1200-1000		(0:14.90)				
13	7	CAVITY BAY	10	66.3	0:10.99	0:25.28	0:15.64 [12]	18.3L			-6
		Jason Holder		1400-1200	1200-1000		(0:15.64)				
14	16	FUTURE COMMAND	11	65.8	0:11.23	0:25.81	0:16.35 [14]	28.4L			-1
		Teagan Voorham		1400-1200	1200-1000		(0:16.35)				

Scratched: Dyer (#4), Magna Mak (#12)

Report Created: Sat 29 June 2024 15:25:05 GMT+10 (Note: Timing is based on positional data)

[] Position in running at each section and finish

No data available at this section -0----

No data available NA

Background shading for fastest section

DNF Did not finish

Saddle cloth number

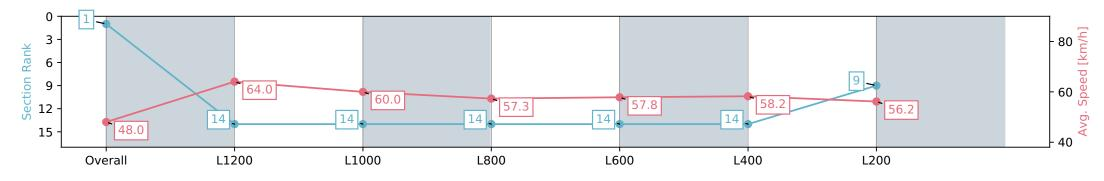
#

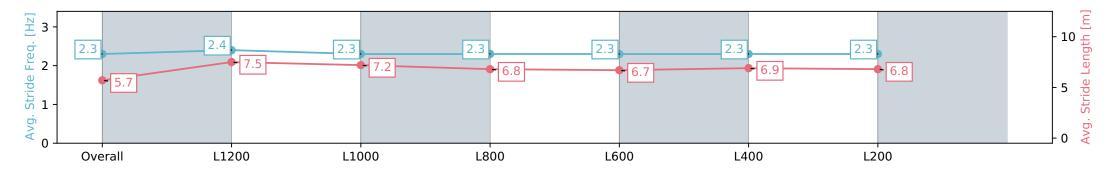
DNT Did not track



Page 4/18

Horse/Jockey Name FEMMINILE/Kayla Crowther				M	orphettville Parks SA -	Professional			
Finish Rank	1			R	ace 6: Sportsbet Oaklands	Plate - 1400m			
Fastest Section Time (Section) 0:11.25 (L	0:11.25 (L1200)			29 June 2024 - 2:38	PM	Momehotteillo		
Top Speed [km/h] (Section)	65.0 (Overall)		RACING	SA Track Ra	ting: Heavy 9, Weather: Overc	ast, Rail Position: +9m	Morphettville		
Race State	Finished			10	000m-W/Post, +6m Remainder.	Sectional 612m			
Section	Overall	L1200	L1000	L800	L600	L400	L200		
Section Times	1:29.10 [1] (0:15.03)	1:14.07 [14] (0:11.25)	1:02.82 [14] (0:12.10)	0:50.72 [14] (0:12.66)	0:38.06 [14] (0:12.70)	0:25.36 [14] (0:12.55)	0:12.81 [9] (0:12.81)		
Average Speed [km/h]	48.0	64.0	60.0	57.3	57.8	58.2	56.2		
Top Speed [km/h]	64.6	65.0	63.0	59.1	58.1	58.7	58.3		
Avg. Dist. to Rail [m]	8.5	2.6	1.9	3.1	3.5	9.5	13.3		
Avg. Stride Freq. [Hz]	2.3	2.4	2.3	2.3	2.3	2.3	2.3		
Avg. Stride Length [m]	5.7	7.5	7.2	6.8	6.7	6.9	6.8		





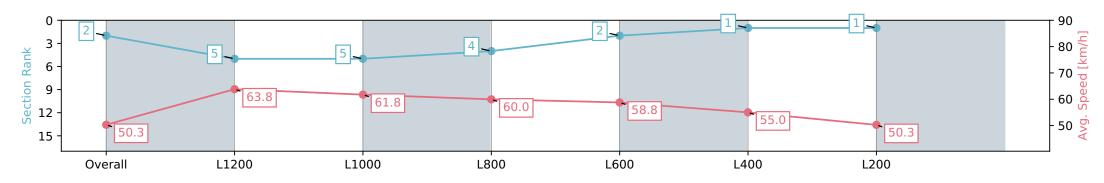
Report Created: Sat 29 June 2024 15:25:08 GMT+10 (Note: Timing is based on positional data)

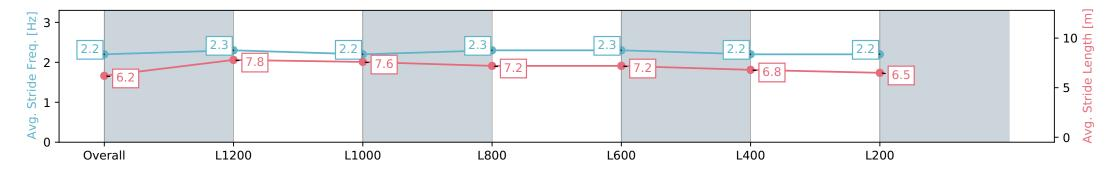
- [] Ranking at each section and finish
- -:--- No data available at this section
- NA No data available



Page 5/18

Horse/Jockey Name COLMAR/Samuel Payne				Ν	lorphettville Parks SA - P	rofessional			
Finish Rank	2		See.	F	ace 6: Sportsbet Oaklands I	Plate - 1400m			
Fastest Section Time (Section)	0:11.30 (L1200)		m		29 June 2024 - 2:38P	M	Mounhottaille		
Top Speed [km/h] (Section)	64.6 (Overall)		RACING	SA Track R	ating: Heavy 9, Weather: Overca	st, Rail Position: +9m	Morphettville		
Race State	Finished			1	000m-W/Post, +6m Remainder. S	Sectional 612m			
Section	Overall	L1200	L1000	L800	L600	L400	L200		
Section Times	1:29.34 [2] (0:14.32)	1:15.02 [5] (0:11.30)	1:03.72 [5] (0:11.82)	0:51.90 [4] (0:12.08)	0:39.82 [2] (0:12.36)	0:27.46 [1] (0:13.13)	0:14.33 [1] (0:14.33)		
Average Speed [km/h]	50.3	63.8	61.8	60.0	58.8	55.0	50.3		
Top Speed [km/h]	64.3	64.6	63.7	61.7	59.7	57.6	53.6		
Avg. Dist. to Rail [m]	9.9	5.0	2.8	3.6	1.6	2.9	4.6		
Avg. Stride Freq. [Hz]	2.2	2.3	2.2	2.3	2.3	2.2	2.2		
Avg. Stride Length [m]	6.2	7.8	7.6	7.2	7.2	6.8	6.5		



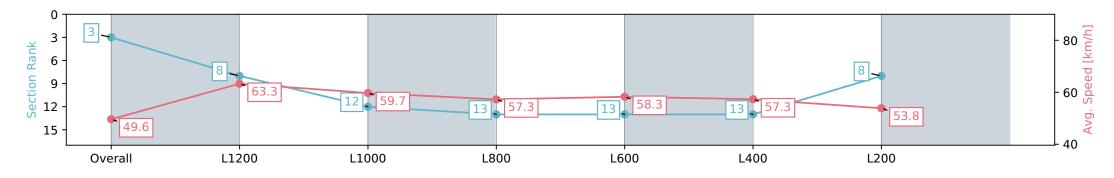


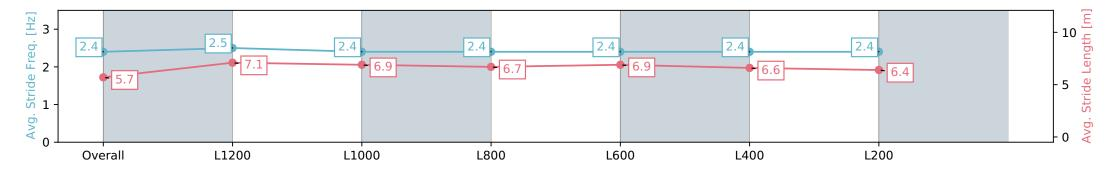
Report Created: Sat 29 June 2024 15:25:10 GMT+10 (Note: Timing is based on positional data)

- [] Ranking at each section and finish
- -:--- No data available at this section
- NA No data available



BUSHAN	N/Harry Grace		Professional			
3			🕅 R	ace 6: Sportsbet Oaklands	Plate - 1400m	
0:11.41 (l	.1200)	- m		29 June 2024 - 2:38F	PM	Mounhottaille
63.7 (Ove	rall)	RACING	SA Track Ra	ting: Heavy 9, Weather: Overca	st, Rail Position: +9m	Morphettville
Finished			10	1000m-W/Post, +6m Remainder. Sectional 612m		
Overall	L1200	L1000	L800	L600	L400	L200
1:29.59 [3] (0:14.52)	1:15.07 [8] (0:11.41)	1:03.66 [12] (0:12.24)	0:51.42 [13] (0:12.68)	0:38.74 [13] (0:12.62)	0:26.12 [13] (0:12.73)	0:13.39 [8] (0:13.39)
49.6	63.3	59.7	57.3	58.3	57.3	53.8
62.6	63.7	62.0	59.7	59.3	58.6	57.3
14.0	6.1	3.1	3.1	3.9	8.8	12.3
2.4	2.5	2.4	2.4	2.4	2.4	2.4
5.7	7.1	6.9	6.7	6.9	6.6	6.4
	3 0:11.41 (L 63.7 (Ove Finished 0verall 1:29.59 [3] (0:14.52) 49.6 62.6 14.0 2.4	0:11.41 (L1200) 63.7 (Overall) Finished 1:29.59 [3] 1:15.07 [8] (0:14.52) (0:11.41) 49.6 63.3 62.6 63.7 14.0 6.1 2.4 2.5	3 0:11.41 (L1200) 63.7 (Overall) Finished Finished L1200 1:29.59 [3] 1:15.07 [8] 1:03.66 [12] (0:14.52) (0:11.41) (0:12.24) 49.6 63.3 59.7 62.6 63.7 62.0 14.0 6.1 3.1 2.4 2.5 2.4	3 Image: Constraint of the second secon	3 Race 6: Sportsbet Oaklands 1 0:11.41 (L1200) 29 June 2024 - 2:38F 63.7 (Overall) Track Rating: Heavy 9, Weather: Overal Finished L1200 L800 L600 1:29.59 [3] 1:15.07 [8] 1:03.66 [12] 0:51.42 [13] 0:38.74 [13] (0:11.41) (0:12.24) 0:51.42 [13] 0:38.74 [13] 0:12.62) 49.6 63.3 59.7 57.3 58.3 62.6 63.7 62.0 59.7 59.3 14.0 6.1 3.1 3.1 3.9 2.4 2.5 2.4 2.4 2.4	3 Construction Construct





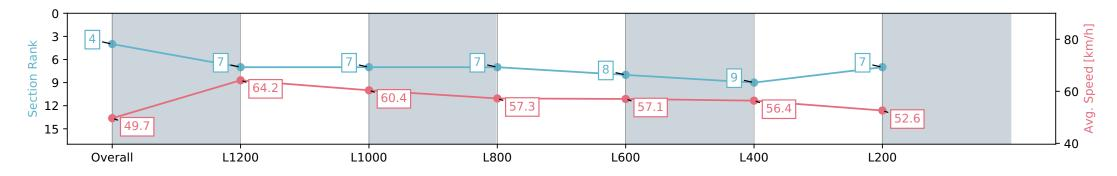
Report Created: Sat 29 June 2024 15:25:13 GMT+10 (Note: Timing is based on positional data)

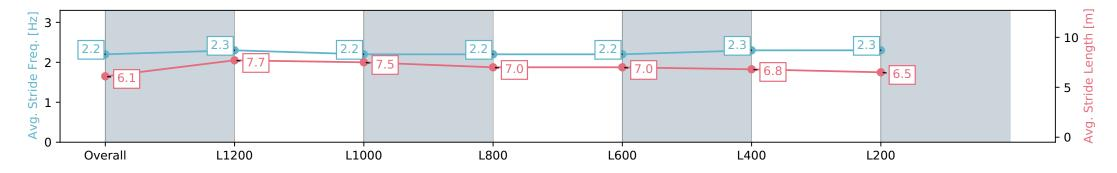
- [] Ranking at each section and finish
- -:--- No data available at this section
- NA No data available



Page 7/18

Horse/Jockey Name	SERINITE	E ILLUSION/Sophie Logan		Professional			
Finish Rank	4			F	Race 6: Sportsbet Oaklands	Plate - 1400m	
Fastest Section Time (Section)	0:11.23 (l	_1200)	ny ny	6	29 June 2024 - 2:38	PM	Mounhottaille
Top Speed [km/h] (Section)	65.3 (Overall)		RACING	A Track R	ating: Heavy 9, Weather: Overca	ast, Rail Position: +9m	Morphettville
Race State	e Finished			1	.000m-W/Post, +6m Remainder.	Sectional 612m	
Section	Overall	L1200	L1000	L800	L600	L400	L200
Section Times	1:29.79 [4] (0:14.49)	1:15.30 [7] (0:11.23)	1:04.07 [7] (0:12.04)	0:52.03 [7] (0:12.63)	0:39.40 [8] (0:12.83)	0:26.57 [9] (0:12.90)	0:13.67 [7] (0:13.67)
Average Speed [km/h]	49.7	64.2	60.4	57.3	57.1	56.4	52.6
Top Speed [km/h]	64.0	65.3	62.9	60.2	57.6	57.5	56.4
Avg. Dist. to Rail [m]	5.1	2.9	2.0	1.9	2.9	6.4	7.5
Avg. Stride Freq. [Hz]	2.2	2.3	2.2	2.2	2.2	2.3	2.3
Avg. Stride Length [m]	6.1	7.7	7.5	7.0	7.0	6.8	6.5





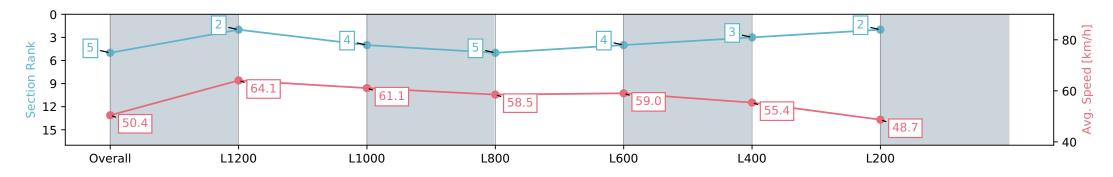
Report Created: Sat 29 June 2024 15:25:16 GMT+10 (Note: Timing is based on positional data)

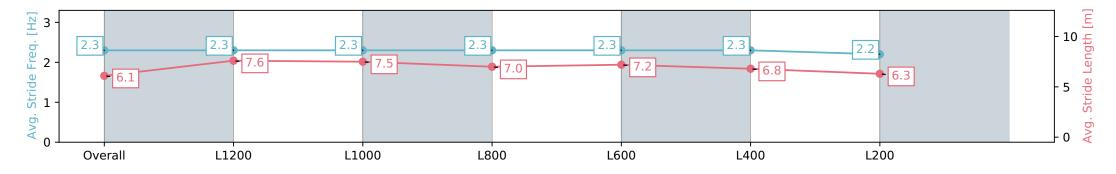
- [] Ranking at each section and finish
- -:--- No data available at this section
- NA No data available



Page 8/18

Horse/Jockey Name	DANCING	G STORM/Jacob Opperman		Professional					
Finish Rank	5			R R	ace 6: Sportsbet Oaklands	Plate - 1400m			
Fastest Section Time (Section)	0:11.26 (L1200)		m		29 June 2024 - 2:38	PM	Morphettville		
Top Speed [km/h] (Section)	65.3 (Overall)		RACING	SA Track Ra	Track Rating: Heavy 9, Weather: Overcast, Rail Position: +9m				
Race State	Finished			10	000m-W/Post, +6m Remainder.	Sectional 612m			
Section	Overall	L1200	L1000	L800	L600	L400	L200		
Section Times	1:30.08 [5] (0:14.27)	1:15.81 [2] (0:11.26)	1:04.55 [4] (0:11.93)	0:52.62 [5] (0:12.37)	0:40.25 [4] (0:12.36)	0:27.89 [3] (0:13.12)	0:14.77 [2] (0:14.77)		
Average Speed [km/h]	50.4	64.1	61.1	58.5	59.0	55.4	48.7		
Top Speed [km/h]	65.3	65.3	62.5	61.3	59.9	58.5	52.3		
Avg. Dist. to Rail [m]	8.8	4.3	2.6	2.6	2.6	3.7	5.4		
Avg. Stride Freq. [Hz]	2.3	2.3	2.3	2.3	2.3	2.3	2.2		
Avg. Stride Length [m]	6.1	7.6	7.5	7.0	7.2	6.8	6.3		





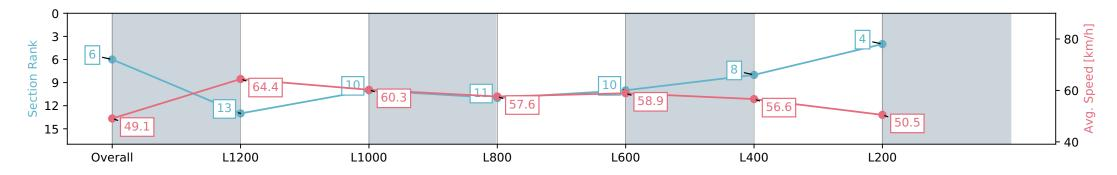
Report Created: Sat 29 June 2024 15:25:19 GMT+10 (Note: Timing is based on positional data)

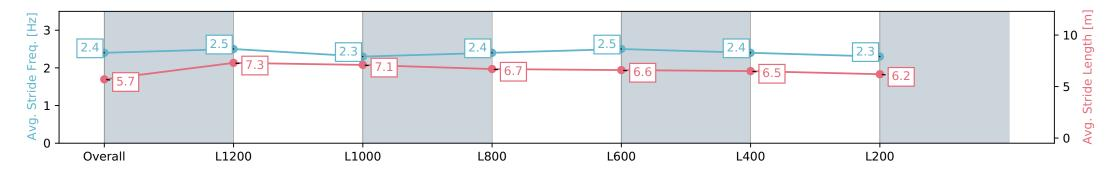
- [] Ranking at each section and finish
- -:--- No data available at this section
- NA No data available



Page 9/18

Horse/Jockey Name	TALISAY	/Alana Livesey						
Finish Rank	6			R R	ace 6: Sportsbet Oaklands	Plate - 1400m		
Fastest Section Time (Section)	0:11.17 (L1200)	m		29 June 2024 - 2:38F	PM	Mounhotteille	
Top Speed [km/h] (Section)	Speed [km/h] (Section) 65.5 (Overall)		RACIN	IG <mark>SA</mark> Track Ra	ting: Heavy 9, Weather: Overca	st, Rail Position: +9m	Morphettville	
Race State	Finished			10	1000m-W/Post, +6m Remainder. Sectional 612m			
Section	Overall	L1200	L1000	L800	L600	L400	L200	
Section Times	1:30.18 [6] (0:14.68)	1:15.50 [13] (0:11.17)	1:04.33 [10] (0:12.08)	0:52.25 [11] (0:12.60)	0:39.65 [10] (0:12.52)	0:27.13 [8] (0:12.84)	0:14.29 [4] (0:14.28)	
Average Speed [km/h]	49.1	64.4	60.3	57.6	58.9	56.6	50.5	
Top Speed [km/h]	65.0	65.5	62.0	59.4	60.3	59.4	54.2	
Avg. Dist. to Rail [m]	4.8	2.2	2.2	3.0	4.4	5.1	5.6	
Avg. Stride Freq. [Hz]	2.4	2.5	2.3	2.4	2.5	2.4	2.3	
Avg. Stride Length [m]	5.7	7.3	7.1	6.7	6.6	6.5	6.2	





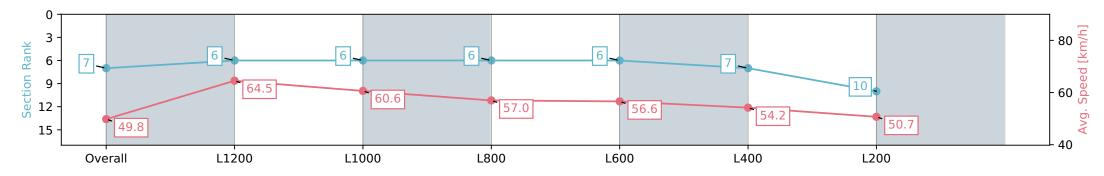
Report Created: Sat 29 June 2024 15:25:22 GMT+10 (Note: Timing is based on positional data)

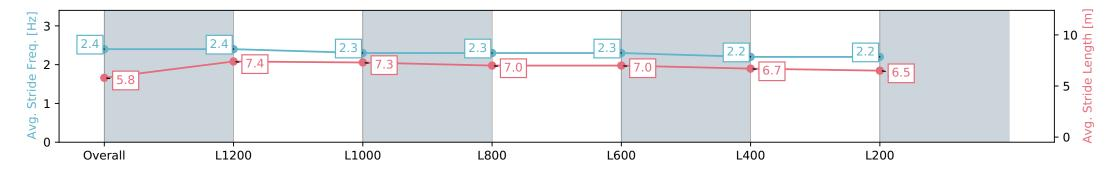
- [] Ranking at each section and finish
- -:--- No data available at this section
- NA No data available



Page 10/18

Horse/Jockey Name	TEARDR	OP ROTATION/Dylan Caboche	Morphettville Parks SA - Professional			Professional		
Finish Rank	7			r.	ace 6: Sportsbet Oaklands	Plate - 1400m		
Fastest Section Time (Section)	0:11.16 (L1200)	- m		29 June 2024 - 2:38	РМ	Mounhotteillo	
Top Speed [km/h] (Section)	65.5 (Overall)		RACING	SA Track R	ating: Heavy 9, Weather: Overca	ast, Rail Position: +9m	Morphettville	
Race State	Finished			1	1000m-W/Post, +6m Remainder. Sectional 612m			
Section	Overall	L1200	L1000	L800	L600	L400	L200	
Section Times	1:30.50 [7] (0:14.47)	1:16.03 [6] (0:11.16)	1:04.87 [6] (0:11.89)	0:52.98 [6] (0:12.67)	0:40.31 [6] (0:12.80)	0:27.51 [7] (0:13.32)	0:14.19 [10] (0:14.19)	
Average Speed [km/h]	49.8	64.5	60.6	57.0	56.6	54.2	50.7	
Top Speed [km/h]	63.9	65.5	63.4	59.9	57.3	55.7	52.5	
Avg. Dist. to Rail [m]	3.9	1.4	0.8	0.9	1.2	1.4	1.6	
Avg. Stride Freq. [Hz]	2.4	2.4	2.3	2.3	2.3	2.2	2.2	
Avg. Stride Length [m]	5.8	7.4	7.3	7.0	7.0	6.7	6.5	





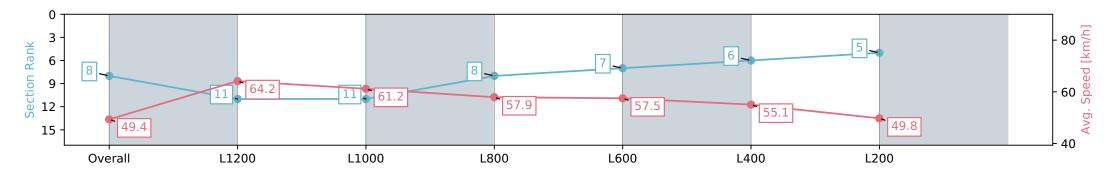
Report Created: Sat 29 June 2024 15:25:24 GMT+10 (Note: Timing is based on positional data)

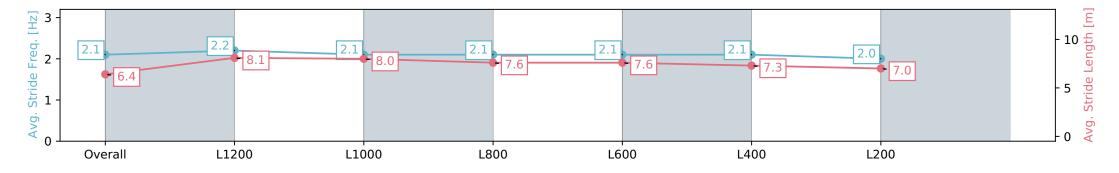
- Ranking at each section and finish []
- No data available at this section -:--.--
- No data available NA



Page 11/18

Horse/Jockey Name	BIG BRU	JTE/Felicity Atkinson		Professional			
Finish Rank	8			F	Race 6: Sportsbet Oaklands I	Plate - 1400m	
Fastest Section Time (Section)	0:11.27 (L1200)	- m	6	29 June 2024 - 2:38F	M	Morphettville
Top Speed [km/h] (Section)	64.6 (Overall)		RACING	A Track R	ating: Heavy 9, Weather: Overca	st, Rail Position: +9m	worphettville
Race State	Finished	l		1	.000m-W/Post, +6m Remainder. S	Sectional 612m	
Section	Overall	L1200	L1000	L800	L600	L400	L200
Section Times	1:30.56 [8] (0:14.60)	1:15.96 [11] (0:11.27)	1:04.69 [11] (0:11.91)	0:52.78 [8] (0:12.49)	0:40.29 [7] (0:12.63)	0:27.66 [6] (0:13.20)	0:14.46 [5] (0:14.46)
Average Speed [km/h]	49.4	64.2	61.2	57.9	57.5	55.1	49.8
Top Speed [km/h]	63.2	64.6	63.6	59.9	58.3	56.4	53.3
Avg. Dist. to Rail [m]	11.2	3.3	3.1	2.4	1.8	4.3	5.6
Avg. Stride Freq. [Hz]	2.1	2.2	2.1	2.1	2.1	2.1	2.0
Avg. Stride Length [m]	6.4	8.1	8.0	7.6	7.6	7.3	7.0





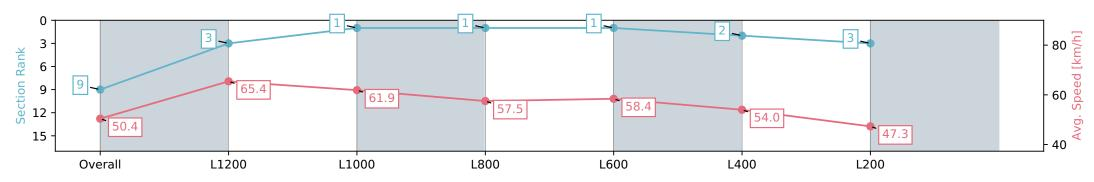
Report Created: Sat 29 June 2024 15:25:27 GMT+10 (Note: Timing is based on positional data)

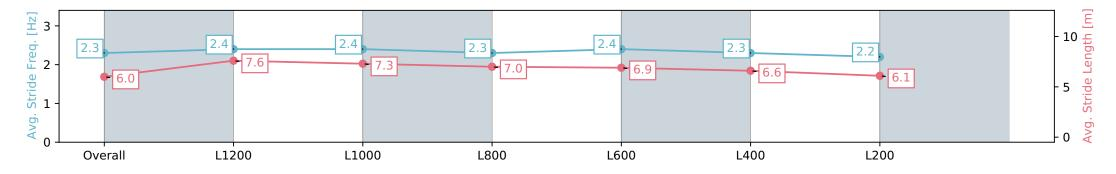
- [] Ranking at each section and finish
- -:--- No data available at this section
- NA No data available



Page 12/18

Horse/Jockey Name	DON'T R	USSIA/Sheridan Clarke		Morphettville Parks SA - Professional			
Finish Rank	9			R	Race 6: Sportsbet Oaklands Plate - 1400m		
Fastest Section Time (Section)	0:10.99 (L1200) 66.0 (Overall)		The second second	29 June 2024 - 2:38PM		PM	Morphettville
Top Speed [km/h] (Section)			RACING	SA Track Ra	Track Rating: Heavy 9, Weather: Overcast, Rail Position: +9m		
Race State	Finished			10	1000m-W/Post, +6m Remainder. Sectional 612m		
Section	Overall	L1200	L1000	L800	L600	L400	L200
Section Times	1:30.61 [9] (0:14.28)	1:16.33 [3] (0:10.99)	1:05.34 [1] (0:11.66)	0:53.68 [1] (0:12.57)	0:41.10 [1] (0:12.49)	0:28.61 [2] (0:13.40)	0:15.21 [3] (0:15.21)
Average Speed [km/h]	50.4	65.4	61.9	57.5	58.4	54.0	47.3
Top Speed [km/h]	65.3	66.0	64.4	60.0	59.5	57.1	50.8
Avg. Dist. to Rail [m]	5.8	1.4	0.9	2.2	2.4	1.5	3.7
Avg. Stride Freq. [Hz]	2.3	2.4	2.4	2.3	2.4	2.3	2.2
Avg. Stride Length [m]	6.0	7.6	7.3	7.0	6.9	6.6	6.1





Report Created: Sat 29 June 2024 15:25:30 GMT+10 (Note: Timing is based on positional data)

[] Ranking at each section and finish

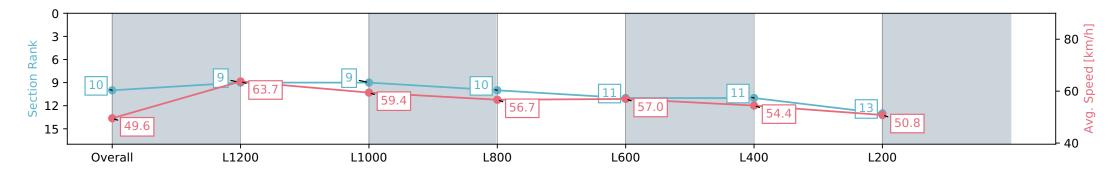
-:--- No data available at this section

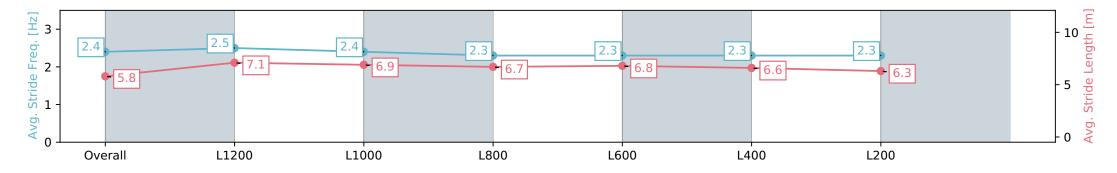
NA No data available



Page 13/18

Horse/Jockey Name	HARD LE	AF/Rochelle Milnes		Morphettville Parks SA - Professional			
Finish Rank	10			R R	ace 6: Sportsbet Oaklands I	Plate - 1400m	
Fastest Section Time (Section)	0:11.30 (L1200) 64.5 (Overall) Finished		m	B	29 June 2024 - 2:38F	Morrahottarillo	
Top Speed [km/h] (Section)			RACING	SA Track Ra	ting: Heavy 9, Weather: Overca	Morphettville L200 0:14.18 [13] (0:14.18) 50.8	
Race State				10	1000m-W/Post, +6m Remainder. Sectional 612m		
Section	Overall	L1200	L1000	L800	L600	L400	L200
Section Times	1:30.82 [10] (0:14.52)	1:16.30 [9] (0:11.30)	1:05.00 [9] (0:12.11)	0:52.89 [10] (0:12.74)	0:40.15 [11] (0:12.72)	0:27.43 [11] (0:13.25)	
Average Speed [km/h]	49.6	63.7	59.4	56.7	57.0	54.4	50.8
Top Speed [km/h]	64.3	64.5	61.8	60.0	58.1	56.9	52.7
Avg. Dist. to Rail [m]	1.6	0.8	0.4	1.4	1.2	1.3	3.0
Avg. Stride Freq. [Hz]	2.4	2.5	2.4	2.3	2.3	2.3	2.3
Avg. Stride Length [m]	5.8	7.1	6.9	6.7	6.8	6.6	6.3





Report Created: Sat 29 June 2024 15:25:33 GMT+10 (Note: Timing is based on positional data)

[] Ranking at each section and finish

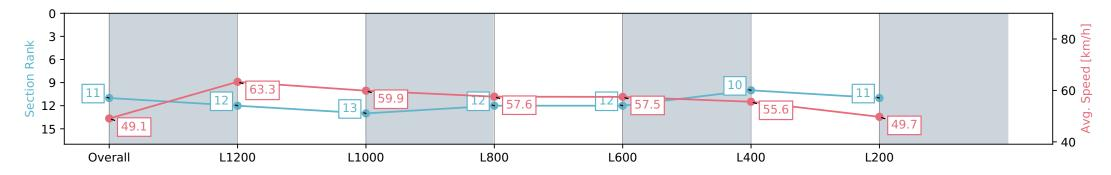
-:--- No data available at this section

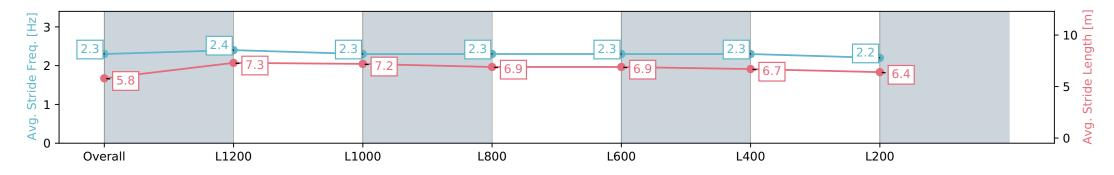
NA No data available



Page 14/18

Horse/Jockey Name	LOVEY/B	en Price		Morphettville Parks SA - Professional				
Finish Rank	11			R R	Race 6: Sportsbet Oaklands Plate - 1400m			
Fastest Section Time (Section)	0:11.34 (L	_1200)	m	V	29 June 2024 - 2:38PM			
Top Speed [km/h] (Section)	64.3 (Overall)		RACING	SA Track Ra	Track Rating: Heavy 9, Weather: Overcast, Rail Position: +9m		Morphettville	
Race State	Finished			1	1000m-W/Post, +6m Remainder. Sectional 612m			
Section	Overall	L1200	L1000	L800	L600	L400	L200	
Section Times	1:30.90 [11] (0:14.67)	1:16.23 [12] (0:11.34)	1:04.89 [13] (0:12.08)	0:52.81 [12] (0:12.60)	0:40.21 [12] (0:12.69)	0:27.52 [10] (0:13.02)	0:14.50 [11] (0:14.50)	
Average Speed [km/h]	49.1	63.3	59.9	57.6	57.5	55.6	49.7	
Top Speed [km/h]	63.9	64.3	62.1	58.5	58.3	57.4	53.6	
Avg. Dist. to Rail [m]	3.5	1.1	1.0	2.1	2.6	3.4	7.0	
Avg. Stride Freq. [Hz]	2.3	2.4	2.3	2.3	2.3	2.3	2.2	
Avg. Stride Length [m]	5.8	7.3	7.2	6.9	6.9	6.7	6.4	





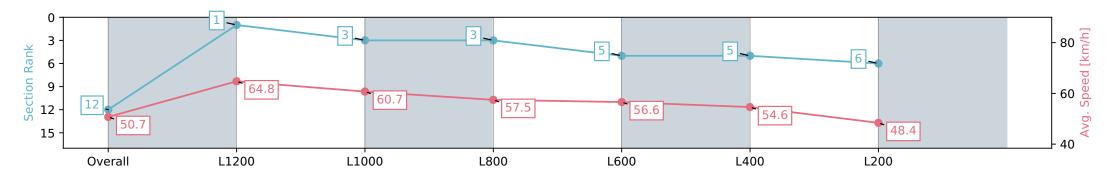
Report Created: Sat 29 June 2024 15:25:36 GMT+10 (Note: Timing is based on positional data)

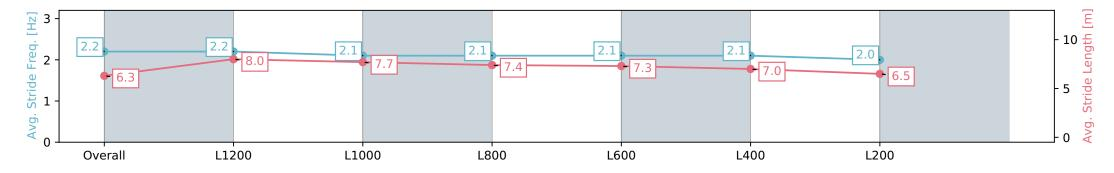
- [] Ranking at each section and finish
- -:--- No data available at this section
- NA No data available



Page 15/18

Horse/Jockey Name	OMANYA	LA/Todd Pannell		Morphettville Parks SA - Professional				
Finish Rank	12			R	Race 6: Sportsbet Oaklands Plate - 1400m 29 June 2024 - 2:38PM			
Fastest Section Time (Section)	0:11.12 (L	0:11.12 (L1200)		8				
Top Speed [km/h] (Section)	65.7 (Ove	rall)	RACING	A Track Ra	Track Rating: Heavy 9, Weather: Overcast, Rail Position: +9m		Morphettville	
Race State	Finished			1	1000m-W/Post, +6m Remainder. Sectional 612m			
Section	Overall	L1200	L1000	L800	L600	L400	L200	
Section Times	1:31.00 [12] (0:14.20)	1:16.80 [1] (0:11.12)	1:05.68 [3] (0:11.98)	0:53.70 [3] (0:12.59)	0:41.11 [5] (0:12.92)	0:28.19 [5] (0:13.28)	0:14.90 [6] (0:14.90)	
Average Speed [km/h]	50.7	64.8	60.7	57.5	56.6	54.6	48.4	
Top Speed [km/h]	65.1	65.7	62.6	59.7	57.5	55.6	52.8	
Avg. Dist. to Rail [m]	7.5	2.9	2.2	2.5	2.6	3.9	4.3	
Avg. Stride Freq. [Hz]	2.2	2.2	2.1	2.1	2.1	2.1	2.0	
Avg. Stride Length [m]	6.3	8.0	7.7	7.4	7.3	7.0	6.5	





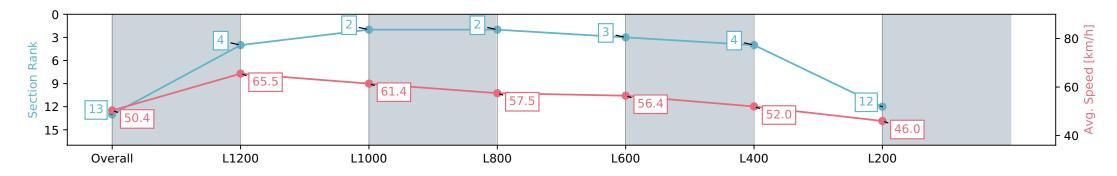
Report Created: Sat 29 June 2024 15:25:39 GMT+10 (Note: Timing is based on positional data)

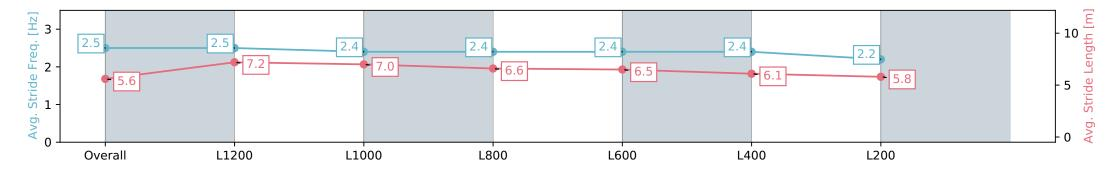
- [] Ranking at each section and finish
- -:--- No data available at this section
- NA No data available



Page 16/18

Horse/Jockey Name	CAVITY B	AY/Jason Holder		N			
Finish Rank	13 0:10.99 (L1200) 66.3 (Overall)		Jac I	R R	Race 6: Sportsbet Oaklands Plate - 1400m 29 June 2024 - 2:38PM Track Rating: Heavy 9, Weather: Overcast, Rail Position: +9m 1000m-W/Post, +6m Remainder. Sectional 612m		
Fastest Section Time (Section)			m.	S			
Top Speed [km/h] (Section)			RACING	SA Track Ra			
Race State	Finished		1				
Section	Overall	L1200	L1000	L800	L600	L400	L200
Section Times	1:32.11 [13] (0:14.30)	1:17.81 [4] (0:10.99)	1:06.82 [2] (0:11.82)	0:55.00 [2] (0:12.57)	0:42.42 [3] (0:12.86)	0:29.56 [4] (0:13.92)	0:15.64 [12] (0:15.64)
Average Speed [km/h]	50.4	65.5	61.4	57.5	56.4	52.0	46.0
Top Speed [km/h]	65.0	66.3	65.8	59.2	57.8	54.6	49.5
Avg. Dist. to Rail [m]	8.1	3.8	1.6	1.7	1.6	2.5	4.9
Avg. Stride Freq. [Hz]	2.5	2.5	2.4	2.4	2.4	2.4	2.2
Avg. Stride Length [m]	5.6	7.2	7.0	6.6	6.5	6.1	5.8





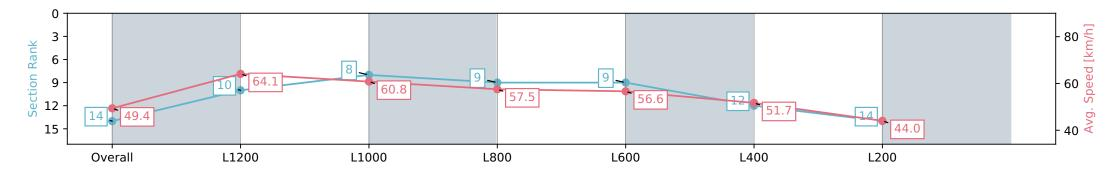
Report Created: Sat 29 June 2024 15:25:41 GMT+10 (Note: Timing is based on positional data)

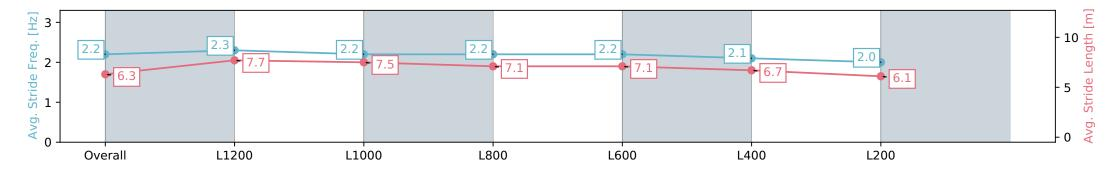
- [] Ranking at each section and finish
- -:--- No data available at this section
- NA No data available



Page 17/18

Horse/Jockey Name	FUTURE	COMMAND/Teagan Voorham		Ν	Professional			
Finish Rank	14 0:11.23 (L1200)			F	Race 6: Sportsbet Oaklands Plate - 1400m 29 June 2024 - 2:38PM Track Rating: Heavy 9, Weather: Overcast, Rail Position: +9m			
Fastest Section Time (Section)			m	6				
Top Speed [km/h] (Section)	65.8 (Ove	65.8 (Overall)		A Track R				
Race State	Finished			1000m-W/Post, +6m Remainder. Sectional 612m				
Section	Overall	L1200	L1000	L800	L600	L400	L200	
Section Times	1:33.79 [14] (0:14.57)	1:19.21 [10] (0:11.23)	1:07.98 [8] (0:11.99)	0:55.99 [9] (0:12.61)	0:43.38 [9] (0:12.98)	0:30.40 [12] (0:14.05)	0:16.35 [14] (0:16.35)	
Average Speed [km/h]	49.4	64.1	60.8	57.5	56.6	51.7	44.0	
Top Speed [km/h]	64.5	65.8	62.6	62.6	57.7	54.8	48.9	
Avg. Dist. to Rail [m]	8.0	2.9	2.6	3.0	3.7	3.6	3.6	
Avg. Stride Freq. [Hz]	2.2	2.3	2.2	2.2	2.2	2.1	2.0	
Avg. Stride Length [m]	6.3	7.7	7.5	7.1	7.1	6.7	6.1	





Report Created: Sat 29 June 2024 15:25:44 GMT+10 (Note: Timing is based on positional data)

- [] Ranking at each section and finish
- -:--- No data available at this section
- NA No data available

