Morphettville Parks SA

Race 7: Dominant Handicap - 1250m

08 June 2024 - 3:02PM



Track Rating: Good 4, Weather: Overcast, Rail Position: +6m 1000m-W/Post, +3m
Remainder Sectional 608m

Sectior Field Ti							Overall 1:16.22 (0:17.39)	L1000 0:58.83 (0:11.75)	L800 0:47.09 (0:11.92)	L600 0:35.17 (0:11.71)	L400 0:23.46 (0:11.28)	L200 0:12.18 (0:12.18)		
Positio	n #	Horse/Jockey	Barrier	Top Speed [km/h]	Fastest Section	First 400m							Margin	Distance Travelled From Winner [m]
1	8	SWEET BABY BOOM	3	65.1	0:11.31	0:26.37	1:16.22	0:58.63 [2]	0:46.87 [2]	0:34.96 [2]	0:23.27 [2]	0:11.96 [2]	1:16.22	
		Kayla Crowther		800-600	400-200		(0:17.59)	(0:11.76)	(0:11.91)	(0:11.69)	(0:11.31)	(0:11.96)		
2	4	METRO LEGEND	2	64.3	0:11.28	0:26.17	1:16.50	0:59.12 [1]	0:47.37 [1]	0:35.45 [1]	0:23.75 [1]	0:12.46 [1]	1.8L	-3
		Jacob Opperman		800-600	400-200		(0:17.38)	(0:11.75)	(0:11.92)	(0:11.70)	(0:11.28)	(0:12.46)		
3	2	PICARGO	7	63.9	0:11.45	0:26.56	1:16.60	0:58.87 [4]	0:47.02 [4]	0:35.16 [3]	0:23.45 [4]	0:12.00 [4]	2.4L	+1
		Alana Livesey		800-600	400-200		(0:17.73)	(0:11.85)	(0:11.86)	(0:11.71)	(0:11.45)	(0:12.00)		
4	6	STARLITE VALLEY	1	64.0	0:11.36	0:26.49	1:16.61	0:58.95 [3]	0:47.06 [3]	0:35.14 [4]	0:23.51 [3]	0:12.15 [3]	2.5L	-3
		Caitlin Jones		800-600	400-200		(0:17.66)	(0:11.89)	(0:11.92)	(0:11.63)	(0:11.36)	(0:12.15)	i	
5	10	ROCKSTAR MEGGSY	10	64.9	0:11.34	0:27.06	1:16.87	0:58.79 [9]	0:46.81 [9]	0:35.04 [9]	0:23.44 [7]	0:12.10 [5]	4.2L	-1
		Jason Holder		800-600	400-200		(0:18.08)	(0:11.98)	(0:11.77)	(0:11.60)	(0:11.34)	(0:12.10)		
6	1	MONTIGN	4	63.0	0:11.49	0:26.80	1:16.91	0:58.96 [6]	0:47.07 [7]	0:35.17 [8]	0:23.42 [9]	0:11.93 [8]	4.4L	-3
		Felicity Atkinson		800-600	400-200		(0:17.95)	(0:11.89)	(0:11.90)	(0:11.75)	(0:11.49)	(0:11.93)		
6	7	AITCH D'AMICO	6	63.9	0:11.51	0:26.99	1:16.91	0:58.88 [8]	0:46.92 [8]	0:35.25 [6]	0:23.57 [5]	0:12.06 [6]	4.4L	-1
		Ben Price		800-600	400-200		(0:18.03)	(0:11.96)	(0:11.67)	(0:11.68)	(0:11.51)	(0:12.06)		
8	3	VALIDATED	5	63.3	0:11.54	0:27.13	1:17.04	0:58.85 [10]	0:46.89 [10]	0:35.11 [10]	0:23.57 [8]	0:11.92 [9]	5.2L	-4
		Rochelle Milnes		600-400	600-400		(0:18.19)	(0:11.96)	(0:11.78)	(0:11.54)	(0:11.65)	(0:11.92)		
9	11	EXALTED DAME	8	63.3	0:11.60	0:26.80	1:17.28	0:59.42 [5]	0:47.51 [5]	0:35.62 [6]	0:23.93 [6]	0:12.33 [7]	6.7L	+1
		Nichola Yuen		800-600	400-200		(0:17.86)	(0:11.91)	(0:11.89)	(0:11.69)	(0:11.60)	(0:12.33)		
10	9	CROWN MINT	11	63.8	0:11.79	0:26.82	1:17.71	0:59.74 [7]	0:47.90 [6]	0:36.11 [5]	0:24.15 [10]	0:12.23 [10]	9.5L	+5
		Dom Tourneur		1400-1200	800-600		(0:17.97)	(0:11.84)	(0:11.79)	(0:11.96)	(0:11.92)	(0:12.23)		

Scratched: Bellinger (#5)

Report Created: Sat 08 June 2024 15:48:40 GMT+10 (Note: Timing is based on positional data)

[] Position in running at each section and finish

RACINGSA

No data available at this section

No data available

Background shading for fastest section

Saddle cloth numberDNF Did not finish

DNT Did not track



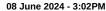
Horse/Jockey Name SWEET BABY BOOM/Kayla Crowther Finish Rank 1 Fastest Section Time (Section) Top Speed [km/h] (Section) 65.1 (L600)

Finished



Morphettville Parks SA - Professional

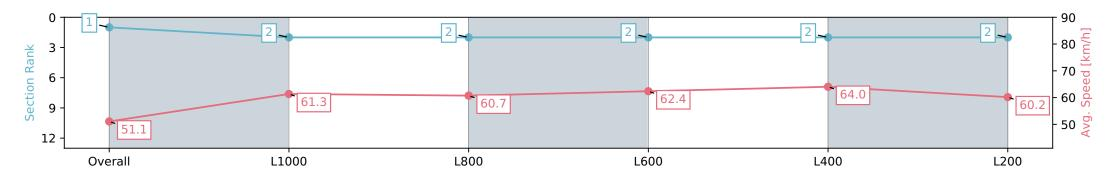
Race 7: Dominant Handicap - 1250m

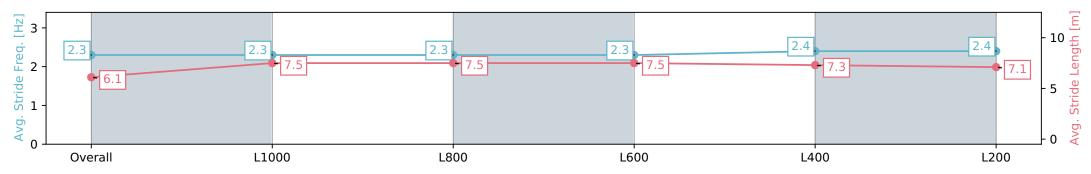




Track Rating: Good 4, Weather: Overcast, Rail Position: +6m 1000m-W/Post, +3m Remainder Sectional 608m

Section	Overall	L1000	L800	L600	L400	L200
Section Times	1:16.22 [1] (0:17.59)	0:58.63 [2] (0:11.76)	0:46.87 [2] (0:11.91)	0:34.96 [2] (0:11.69)	0:23.27 [2] (0:11.31)	0:11.96 [2] (0:11.96)
Average Speed [km/h]	51.1	61.3	60.7	62.4	64.0	60.2
Top Speed [km/h]	62.2	62.7	61.9	63.8	65.1	64.4
Avg. Dist. to Rail [m]	3.1	0.8	1.9	2.2	1.6	0.3
Avg. Stride Freq. [Hz]	2.3	2.3	2.3	2.3	2.4	2.4
Avg. Stride Length [m]	6.1	7.5	7.5	7.5	7.3	7.1





Report Created: Sat 08 June 2024 15:48:43 GMT+10 (Note: Timing is based on positional data)

[] Ranking at each section and finish

-:--.- No data available at this section

NA No data available



Horse/Jockey Name METRO LEGEND/Jacob Opperman Finish Rank 2 Fastest Section Time (Section) 0:11.28 (L200) Top Speed [km/h] (Section) 64.3 (L600)

Finished



Morphettville Parks SA - Professional

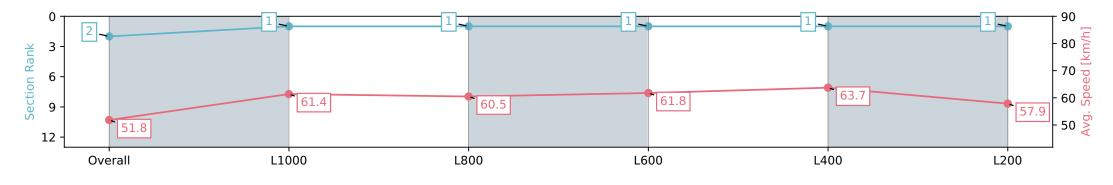
Race 7: Dominant Handicap - 1250m

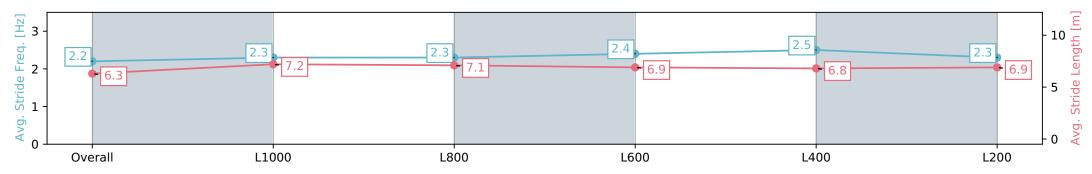
08 June 2024 - 3:02PM



Track Rating: Good 4, Weather: Overcast, Rail Position: +6m 1000m-W/Post, +3m Remainder Sectional 608m

Section	Overall	L1000	L800	L600	L400	L200
Section Times	1:16.50 [2] (0:17.38)	0:59.12 [1] (0:11.75)	0:47.37 [1] (0:11.92)	0:35.45 [1] (0:11.70)	0:23.75 [1] (0:11.28)	0:12.46 [1] (0:12.46)
Average Speed [km/h]	51.8	61.4	60.5	61.8	63.7	57.9
Top Speed [km/h]	61.9	62.3	61.1	63.5	64.3	63.0
Avg. Dist. to Rail [m]	2.5	0.7	0.8	0.7	0.4	0.2
Avg. Stride Freq. [Hz]	2.2	2.3	2.3	2.4	2.5	2.3
Avg. Stride Length [m]	6.3	7.2	7.1	6.9	6.8	6.9





Report Created: Sat 08 June 2024 15:48:46 GMT+10 (Note: Timing is based on positional data)

[] Ranking at each section and finish

-:--- No data available at this section

NA No data available



Horse/Jockey Name PICARGO/Alana Livesey Finish Rank 3 Fastest Section Time (Section) 0:11.45 (L200) Top Speed [km/h] (Section) 63.9 (L600)

Finished



Morphettville Parks SA - Professional

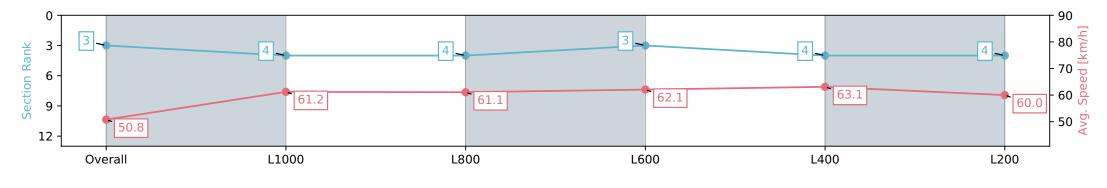
Race 7: Dominant Handicap - 1250m

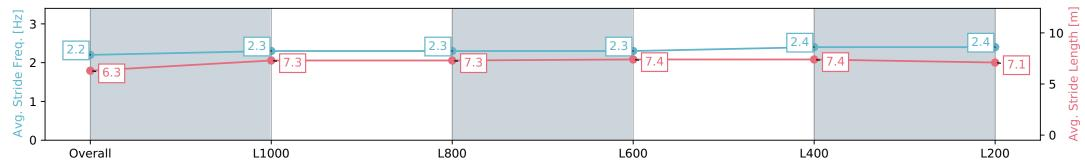
08 June 2024 - 3:02PM



Track Rating: Good 4, Weather: Overcast, Rail Position: +6m 1000m-W/Post, +3m Remainder Sectional 608m

Section	Overall	L1000	L800	L600	L400	L200
Section Times	1:16.60 [3] (0:17.73)	0:58.87 [4] (0:11.85)	0:47.02 [4] (0:11.86)	0:35.16 [3] (0:11.71)	0:23.45 [4] (0:11.45)	0:12.00 [4] (0:12.00)
Average Speed [km/h]	50.8	61.2	61.1	62.1	63.1	60.0
Top Speed [km/h]	62.5	62.3	62.3	63.3	63.9	63.2
Avg. Dist. to Rail [m]	4.8	1.6	2.1	1.8	2.0	3.3
Avg. Stride Freq. [Hz]	2.2	2.3	2.3	2.3	2.4	2.4
Avg. Stride Length [m]	6.3	7.3	7.3	7.4	7.4	7.1





Report Created: Sat 08 June 2024 15:48:48 GMT+10 (Note: Timing is based on positional data)

[] Ranking at each section and finish

-:--- No data available at this section

NA No data available



Horse/Jockey Name STARLITE VALLEY/Caitlin Jones Finish Rank 4 Fastest Section Time (Section) 0:11.36 (L200) Top Speed [km/h] (Section) 64.0 (L600) Race State Finished



Morphettville Parks SA - Professional

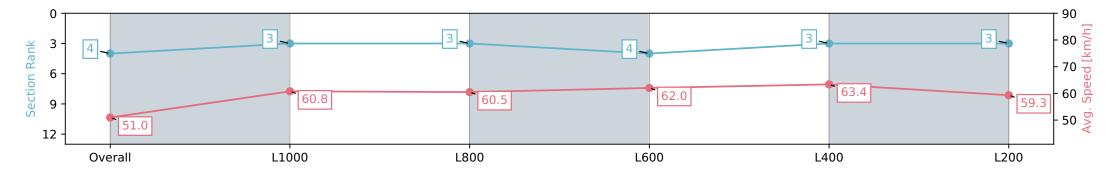
Race 7: Dominant Handicap - 1250m

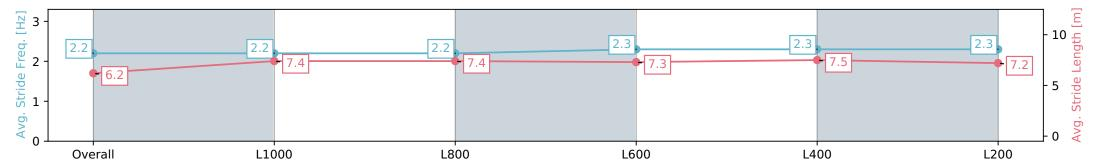
08 June 2024 - 3:02PM



Track Rating: Good 4, Weather: Overcast, Rail Position: +6m 1000m-W/Post, +3m Remainder Sectional 608m

Section	Overall	L1000	L800	L600	L400	L200
Section Times	1:16.61 [4] (0:17.66)	0:58.95 [3] (0:11.89)	0:47.06 [3] (0:11.92)	0:35.14 [4] (0:11.63)	0:23.51 [3] (0:11.36)	0:12.15 [3] (0:12.15)
Average Speed [km/h]	51.0	60.8	60.5	62.0	63.4	59.3
Top Speed [km/h]	60.7	61.5	61.5	62.9	64.0	63.0
Avg. Dist. to Rail [m]	1.9	0.8	0.7	0.7	1.3	2.8
Avg. Stride Freq. [Hz]	2.2	2.2	2.2	2.3	2.3	2.3
Avg. Stride Length [m]	6.2	7.4	7.4	7.3	7.5	7.2





Report Created: Sat 08 June 2024 15:48:51 GMT+10 (Note: Timing is based on positional data)

[] Ranking at each section and finish

-:--- No data available at this section



Horse/Jockey Name ROCKSTAR MEGGSY/Jason Holder Finish Rank 5 Fastest Section Time (Section) 0:11.34 (L200) Top Speed [km/h] (Section) 64.9 (L600)

Finished



Morphettville Parks SA - Professional

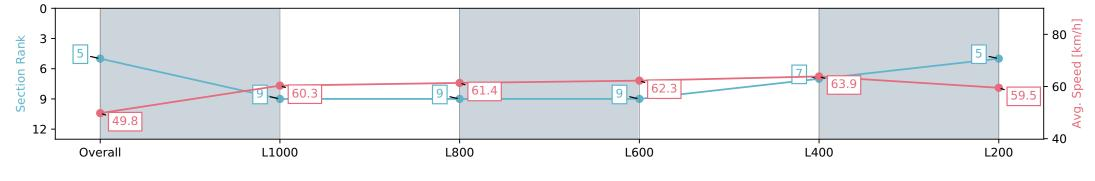
Race 7: Dominant Handicap - 1250m

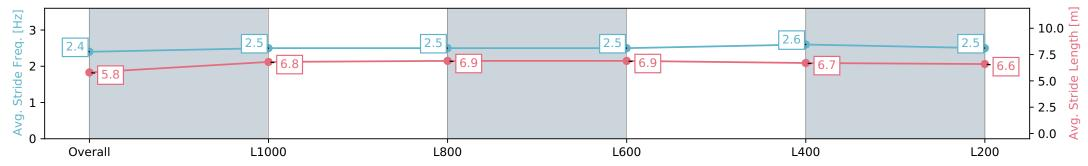
08 June 2024 - 3:02PM



Track Rating: Good 4, Weather: Overcast, Rail Position: +6m 1000m-W/Post, +3m Remainder Sectional 608m

Section	Overall	L1000	L800	L600	L400	L200
Section Times	1:16.87 [5] (0:18.08)	0:58.79 [9] (0:11.98)	0:46.81 [9] (0:11.77)	0:35.04 [9] (0:11.60)	0:23.44 [7] (0:11.34)	0:12.10 [5] (0:12.10)
Average Speed [km/h]	49.8	60.3	61.4	62.3	63.9	59.5
Top Speed [km/h]	62.8	62.1	62.2	63.3	64.9	63.6
Avg. Dist. to Rail [m]	5.8	0.9	1.4	0.9	3.5	4.3
Avg. Stride Freq. [Hz]	2.4	2.5	2.5	2.5	2.6	2.5
Avg. Stride Length [m]	5.8	6.8	6.9	6.9	6.7	6.6





Report Created: Sat 08 June 2024 15:48:53 GMT+10 (Note: Timing is based on positional data)

[] Ranking at each section and finish

-:--- No data available at this section

NA No data available



Horse/Jockey Name MONTIGN/Felicity Atkinson Finish Rank 6 Fastest Section Time (Section) 0:11.49 (L200) Top Speed [km/h] (Section) 63.0 (L600) Race State Finished



Morphettville Parks SA - Professional

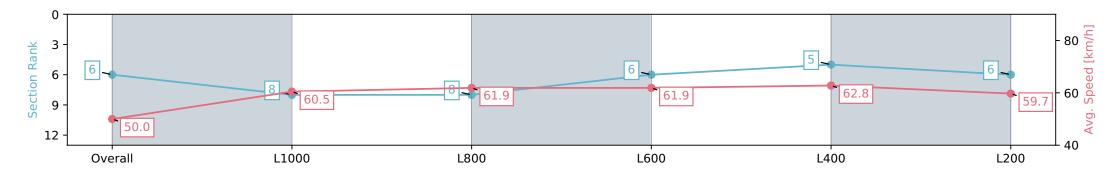
Race 7: Dominant Handicap - 1250m

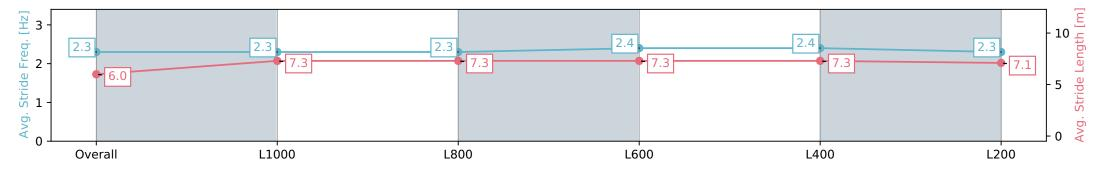
08 June 2024 - 3:02PM



Track Rating: Good 4, Weather: Overcast, Rail Position: +6m 1000m-W/Post, +3m Remainder Sectional 608m

Section	Overall	L1000	L800	L600	L400	L200
Section Times	1:16.91 [6] (0:17.95)	0:58.96 [6] (0:11.89)	0:47.07 [7] (0:11.90)	0:35.17 [8] (0:11.75)	0:23.42 [9] (0:11.49)	0:11.93 [8] (0:11.93)
Average Speed [km/h]	50.2	60.6	60.6	61.4	62.7	60.5
Top Speed [km/h]	61.9	62.1	61.6	62.2	63.0	62.7
Avg. Dist. to Rail [m]	2.9	0.6	0.7	0.7	0.7	1.2
Avg. Stride Freq. [Hz]	2.2	2.3	2.2	2.3	2.3	2.3
Avg. Stride Length [m]	6.2	7.4	7.1	7.2	7.3	7.2





Report Created: Sat 08 June 2024 15:48:56 GMT+10 (Note: Timing is based on positional data)

[] Ranking at each section and finish

-:--- No data available at this section



Horse/Jockey Name AITCH D'AMICO/Ben Price Finish Rank 6 Fastest Section Time (Section) Top Speed [km/h] (Section) Race State 63.9 (L600) Finished



Morphettville Parks SA - Professional

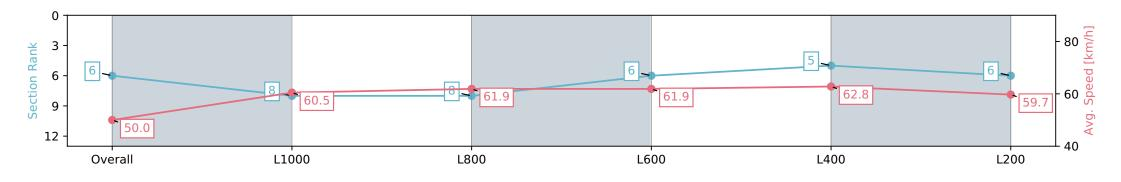
Race 7: Dominant Handicap - 1250m

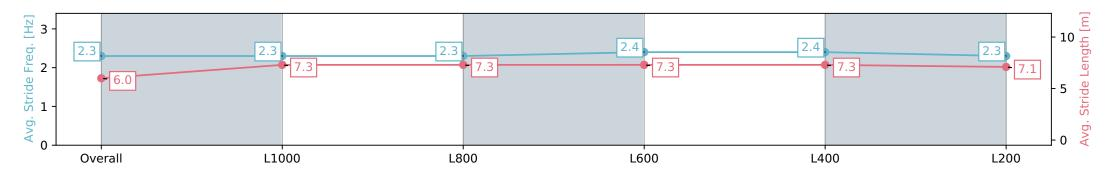
08 June 2024 - 3:02PM



Track Rating: Good 4, Weather: Overcast, Rail Position: +6m 1000m-W/Post, +3m Remainder Sectional 608m

Section	Overall	L1000	L800	L600	L400	L200
Section Times	1:16.91 [6] (0:18.03)	0:58.88 [8] (0:11.96)	0:46.92 [8] (0:11.67)	0:35.25 [6] (0:11.68)	0:23.57 [5] (0:11.51)	0:12.06 [6] (0:12.06)
Average Speed [km/h]	50.0	60.5	61.9	61.9	62.8	59.7
Top Speed [km/h]	61.8	62.3	63.5	63.0	63.9	62.6
Avg. Dist. to Rail [m]	4.1	1.1	1.5	1.0	0.9	2.0
Avg. Stride Freq. [Hz]	2.3	2.3	2.3	2.4	2.4	2.3
Avg. Stride Length [m]	6.0	7.3	7.3	7.3	7.3	7.1





Report Created: Sat 08 June 2024 15:48:58 GMT+10 (Note: Timing is based on positional data)

[] Ranking at each section and finish

-:--- No data available at this section



Horse/Jockey Name VALIDATED/Rochelle Milnes Finish Rank Fastest Section Time (Section) Top Speed [km/h] (Section) Race State VALIDATED/Rochelle Milnes 8 63.3 (L400) Finished



Morphettville Parks SA - Professional

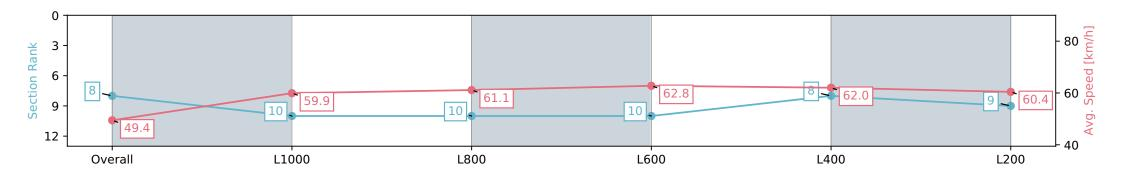
Race 7: Dominant Handicap - 1250m

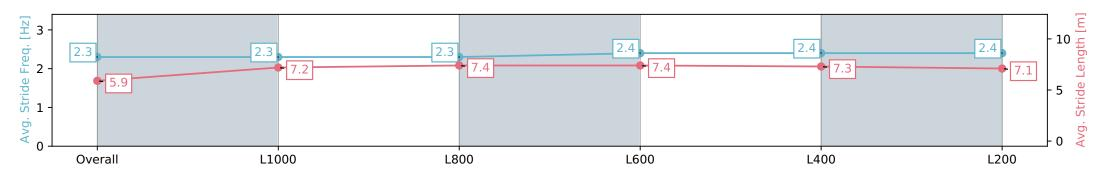
08 June 2024 - 3:02PM



Track Rating: Good 4, Weather: Overcast, Rail Position: +6m 1000m-W/Post, +3m Remainder Sectional 608m

Section	Overall	L1000	L800	L600	L400	L200
Section Times	1:17.04 [8] (0:18.19)	0:58.85 [10] (0:11.96)	0:46.89 [10] (0:11.78)	0:35.11 [10] (0:11.54)	0:23.57 [8] (0:11.65)	0:11.92 [9] (0:11.92)
Average Speed [km/h]	49.4	59.9	61.1	62.8	62.0	60.4
Top Speed [km/h]	62.4	62.0	62.3	63.2	62.7	63.3
Avg. Dist. to Rail [m]	3.3	0.8	0.3	1.1	2.8	5.8
Avg. Stride Freq. [Hz]	2.3	2.3	2.3	2.4	2.4	2.4
Avg. Stride Length [m]	5.9	7.2	7.4	7.4	7.3	7.1





Report Created: Sat 08 June 2024 15:49:01 GMT+10 (Note: Timing is based on positional data)

[] Ranking at each section and finish

-:--- No data available at this section



Horse/Jockey Name EXALTED DAME/Nichola Yuen Finish Rank 9 Fastest Section Time (Section) 0:11.60 (L200) Top Speed [km/h] (Section) 63.3 (L600)

Finished



Morphettville Parks SA - Professional

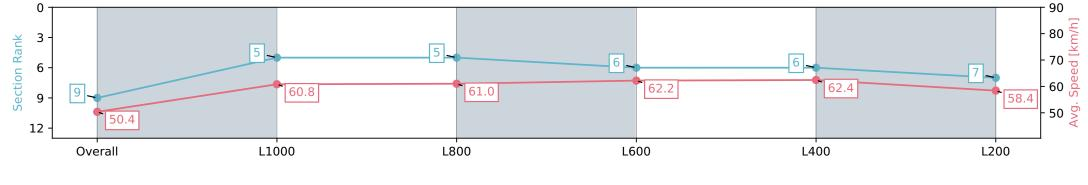
Race 7: Dominant Handicap - 1250m

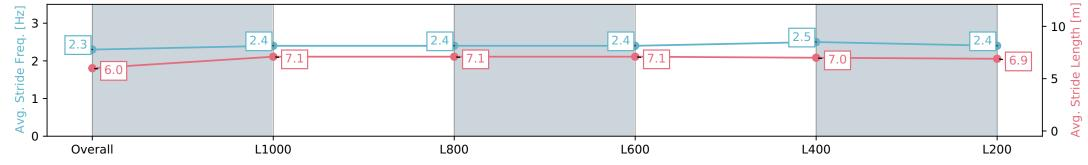
08 June 2024 - 3:02PM



Track Rating: Good 4, Weather: Overcast, Rail Position: +6m 1000m-W/Post, +3m Remainder Sectional 608m

Section	Overall	L1000	L800	L600	L400	L200
Section Times	1:17.28 [9] (0:17.86)	0:59.42 [5] (0:11.91)	0:47.51 [5] (0:11.89)	0:35.62 [6] (0:11.69)	0:23.93 [6] (0:11.60)	0:12.33 [7] (0:12.33)
Average Speed [km/h]	50.4	60.8	61.0	62.2	62.4	58.4
Top Speed [km/h]	62.4	61.6	63.0	63.1	63.3	61.0
Avg. Dist. to Rail [m]	4.5	1.4	2.6	2.1	2.3	4.1
Avg. Stride Freq. [Hz]	2.3	2.4	2.4	2.4	2.5	2.4
Avg. Stride Length [m]	6.0	7.1	7.1	7.1	7.0	6.9





Report Created: Sat 08 June 2024 15:49:04 GMT+10 (Note: Timing is based on positional data)

[] Ranking at each section and finish

-:--- No data available at this section

NA No data available



Horse/Jockey Name CROWN MINT/Dom Tourneur Finish Rank 10 Fastest Section Time (Section) 0:11.79 (L600) Top Speed [km/h] (Section) 63.8 (Overall) Race State Finished



Morphettville Parks SA - Professional

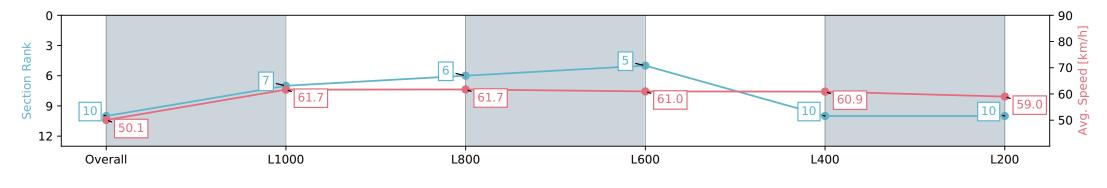
Race 7: Dominant Handicap - 1250m

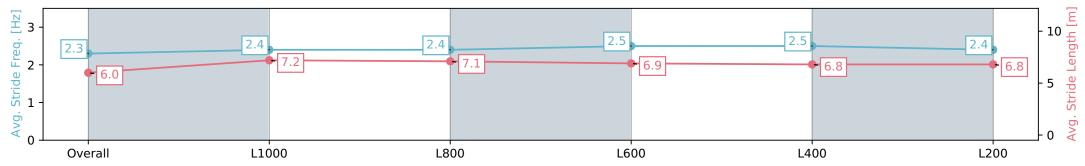
08 June 2024 - 3:02PM



Track Rating: Good 4, Weather: Overcast, Rail Position: +6m 1000m-W/Post, +3m Remainder Sectional 608m

Section	Overall	L1000	L800	L600	L400	L200
Section Times	1:17.71 [10] (0:17.97)	0:59.74 [7] (0:11.84)	0:47.90 [6] (0:11.79)	0:36.11 [5] (0:11.96)	0:24.15 [10] (0:11.92)	0:12.23 [10] (0:12.23)
Average Speed [km/h]	50.1	61.7	61.7	61.0	60.9	59.0
Top Speed [km/h]	63.3	63.8	62.5	61.8	61.8	61.5
Avg. Dist. to Rail [m]	6.5	2.7	3.8	2.5	4.1	2.8
Avg. Stride Freq. [Hz]	2.3	2.4	2.4	2.5	2.5	2.4
Avg. Stride Length [m]	6.0	7.2	7.1	6.9	6.8	6.8





Report Created: Sat 08 June 2024 15:49:06 GMT+10 (Note: Timing is based on positional data)

[] Ranking at each section and finish

-:--- No data available at this section

