Morphettville SA

Race 1: Quayclean Handicap - 1100m

01 June 2024 - 11:34AM



Track Rating: Soft 7, Weather: Overcast, Rail Position: +10m 1200m-W/Post; +8m Remainder

Section Field Time	es						Overall 1:06.84 (0:08.93)	L1000 0:57.91 (0:10.76)	L800 0:47.15 (0:11.27)	L600 0:35.89 (0:11.46)	L400 0:24.43 (0:11.87)	L200 0:12.56 (0:12.56)		
Position	#	Horse/Jockey	Barrier	Top Speed [km/h]	Fastest Section	First 400m							Margin	Distance Travelled From Winner [m]
1	8	ROYAL MAJESTY	1	67.1	0:10.88	0:25.38	1:06.84	0:57.91 [1]	0:47.03 [2]	0:35.80 [3]	0:24.33 [3]	0:12.56 [1]	1:06.84	
		Ben Price		1200-1000	1000-800		(0:08.93)	(0:10.88)	(0:11.23)	(0:11.47)	(0:11.77)	(0:12.56)		
2	1	COLMAR	5	69.1	0:10.70	0:25.56	1:07.13	0:57.80 [9]	0:47.10 [6]	0:35.86 [5]	0:24.58 [4]	0:12.71 [4]	1.8L	-3
		Sairyn Fawke		1200-1000	1000-800		(0:09.33)	(0:10.70)	(0:11.24)	(0:11.28)	(0:11.87)	(0:12.71)		
3	7	MAGNA MAK	8	66.6	0:11.05	0:25.56	1:07.14	0:58.18 [2]	0:47.13 [5]	0:35.89 [4]	0:24.47 [5]	0:12.78 [3]	1.9L	+2
		Kayla Crowther		1200-1000	1000-800		(0:08.96)	(0:11.05)	(0:11.24)	(0:11.42)	(0:11.69)	(0:12.78)		
4	6	NOUVEAU	2	68.9	0:10.68	0:25.10	1:07.29	0:58.29 [4]	0:47.61 [1]	0:36.34 [1]	0:24.88 [1]	0:13.01 [2]	2.8L	-1
		Jacob Opperman		1200-1000	1000-800		(0:09.00)	(0:10.68)	(0:11.27)	(0:11.46)	(0:11.87)	(0:13.01)		
5	5	SERINITE ILLUSION	6	66.0	0:11.09	0:25.93	1:07.47	0:58.38 [6]	0:47.29 [7]	0:35.74 [9]	0:24.18 [10]	0:12.58 [8]	4.0L	+0
		Sophie Logan		1200-1000	1000-800		(0:09.09)	(0:11.09)	(0:11.55)	(0:11.56)	(0:11.60)	(0:12.57)		
6	2	SNORE ROOM	9	66.8	0:11.02	0:25.81	1:07.53	0:58.33 [7]	0:47.31 [8]	0:36.00 [7]	0:24.68 [7]	0:12.91 [5]	4.3L	+2
		Todd Pannell		1200-1000	1000-800		(0:09.20)	(0:11.02)	(0:11.31)	(0:11.32)	(0:11.77)	(0:12.91)		
7	3	HARD LEAF	3	66.8	0:10.97	0:25.64	1:07.89	0:58.87 [5]	0:47.90 [4]	0:36.61 [6]	0:25.07 [6]	0:13.04 [7]	6.6L	+1
		Alana Livesey		1200-1000	1000-800		(0:09.02)	(0:10.97)	(0:11.28)	(0:11.54)	(0:12.03)	(0:13.04)		
8	9	TINY BAY	10	67.0	0:10.94	0:26.15	1:07.97	0:58.36 [10]	0:47.42 [10]	0:36.20 [10]	0:24.76 [9]	0:12.75 [9]	7.1L	+0
		Jake Toeroek		1200-1000	1000-800		(0:09.61)	(0:10.94)	(0:11.22)	(0:11.44)	(0:12.01)	(0:12.75)		
9	4	SEE YA LATER BABY	4	67.9	0:10.82	0:25.41	1:08.43	0:59.44 [3]	0:48.62 [3]	0:37.41 [2]	0:25.97 [2]	0:13.74 [6]	9.9L	-1
		Rochelle Milnes		1200-1000	1000-800		(0:08.99)	(0:10.82)	(0:11.21)	(0:11.44)	(0:12.23)	(0:13.74)		
10	10	DIAMOND BABY	7	66.8	0:11.08	0:25.88	1:08.49	0:59.26 [8]	0:48.18 [9]	0:36.88 [8]	0:25.29 [8]	0:13.15 [10]	10.3L	+1
		Dom Tourneur		1000-800	1000-800		(0:09.23)	(0:11.08)	(0:11.30)	(0:11.59)	(0:12.14)	(0:13.15)		

Report Created: Sat 01 June 2024 12:24:54 GMT+10 (Note: Timing is based on positional data)

Position in running at each section and finish

RACINGSA

No data available at this section

No data available

Background shading for fastest section

DNF Did not finish **DNT** Did not track

Saddle cloth number

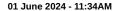


Horse/Jockey Name ROYAL MAJESTY/Ben Price Finish Rank 1 Fastest Section Time (Section) 0:10.88 (L1000) Top Speed [km/h] (Section) 67.1 (Overall) Race State Finished



Morphettville SA - Professional

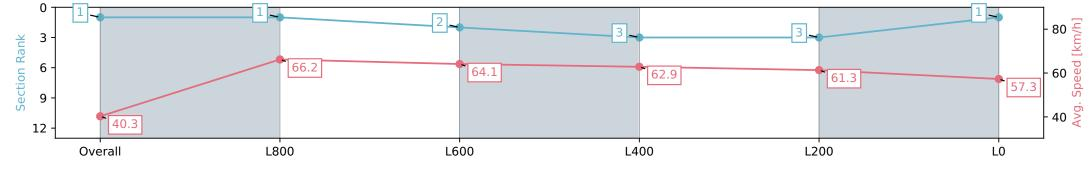
Race 1: Quayclean Handicap - 1100m

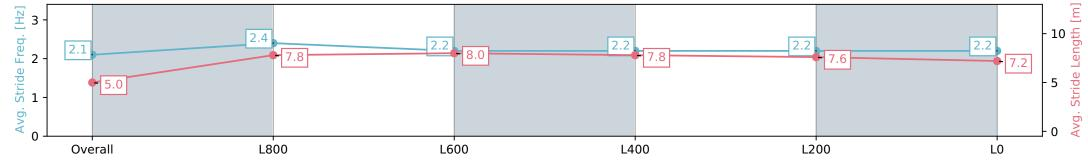




Track Rating: Soft 7, Weather: Overcast, Rail Position: +10m 1200m-W/Post; +8m Remainder

Section	Overall	L800	L600	L400	L200	L0
Section Times	1:06.84 [1] (0:08.93)	0:57.91 [1] (0:10.88)	0:47.03 [2] (0:11.23)	0:35.80 [3] (0:11.47)	0:24.33 [3] (0:11.77)	0:12.56 [1] (0:12.56)
Average Speed [km/h]	40.3	66.2	64.1	62.9	61.3	57.3
Top Speed [km/h]	64.1	67.1	65.4	64.1	62.9	61.4
Avg. Dist. to Rail [m]	1.8	0.5	0.4	0.4	2.0	2.9
Avg. Stride Freq. [Hz]	2.1	2.4	2.2	2.2	2.2	2.2
Avg. Stride Length [m]	5.0	7.8	8.0	7.8	7.6	7.2





Report Created: Sat 01 June 2024 12:24:56 GMT+10 (Note: Timing is based on positional data)

[] Ranking at each section and finish

-:--- No data available at this section

NA No data available

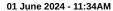


Horse/Jockey Name COLMAR/Sairyn Fawke Finish Rank 2 Fastest Section Time (Section) Top Speed [km/h] (Section) Race State COLMAR/Sairyn Fawke 2 6:10.70 (L1000) Finished



Morphettville SA - Professional

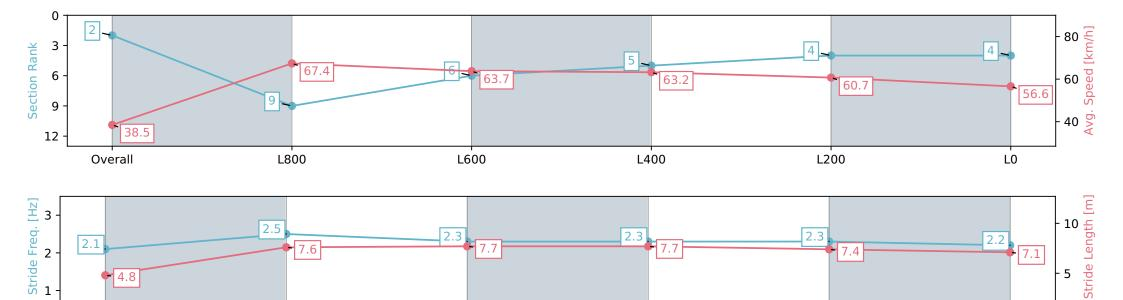
Race 1: Quayclean Handicap - 1100m





Track Rating: Soft 7, Weather: Overcast, Rail Position: +10m 1200m-W/Post; +8m Remainder

Section	Overall	L800	L600	L400	L200	L0
Section Times	1:07.13 [2] (0:09.33)	0:57.80 [9] (0:10.70)	0:47.10 [6] (0:11.24)	0:35.86 [5] (0:11.28)	0:24.58 [4] (0:11.87)	0:12.71 [4] (0:12.71)
Average Speed [km/h]	38.5	67.4	63.7	63.2	60.7	56.6
Top Speed [km/h]	62.8	69.1	67.5	64.1	62.7	59.2
Avg. Dist. to Rail [m]	5.6	0.8	1.1	1.4	0.5	1.7
Avg. Stride Freq. [Hz]	2.1	2.5	2.3	2.3	2.3	2.2
Avg. Stride Length [m]	4.8	7.6	7.7	7.7	7.4	7.1



L400

L600

Report Created: Sat 01 June 2024 12:24:59 GMT+10 (Note: Timing is based on positional data)

L800

[] Ranking at each section and finish

-:--- No data available at this section

Overall

NA No data available

Avg.

0



L200

L0

Avg.


Horse/Jockey Name MAGNA MAK/Kayla Crowther Finish Rank 3 Fastest Section Time (Section) 0:11.05 (L1000) Top Speed [km/h] (Section) 66.6 (Overall)

Finished



Morphettville SA - Professional

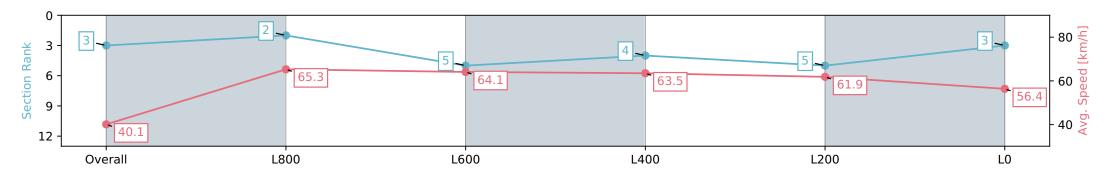
Race 1: Quayclean Handicap - 1100m

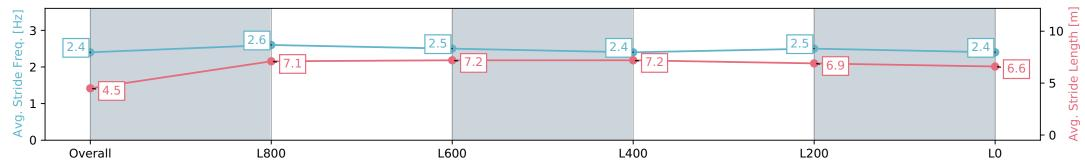




Track Rating: Soft 7, Weather: Overcast, Rail Position: +10m 1200m-W/Post; +8m Remainder

Section	Overall	L800	L600	L400	L200	L0
Section Times	1:07.14 [3] (0:08.96)	0:58.18 [2] (0:11.05)	0:47.13 [5] (0:11.24)	0:35.89 [4] (0:11.42)	0:24.47 [5] (0:11.69)	0:12.78 [3] (0:12.78)
Average Speed [km/h]	40.1	65.3	64.1	63.5	61.9	56.4
Top Speed [km/h]	62.9	66.6	66.2	64.6	62.5	60.7
Avg. Dist. to Rail [m]	8.1	3.0	0.4	1.3	4.0	4.5
Avg. Stride Freq. [Hz]	2.4	2.6	2.5	2.4	2.5	2.4
Avg. Stride Length [m]	4.5	7.1	7.2	7.2	6.9	6.6





Report Created: Sat 01 June 2024 12:25:01 GMT+10 (Note: Timing is based on positional data)

[] Ranking at each section and finish

-:--- No data available at this section

NA No data available




Horse/Jockey Name NOUVEAU/Jacob Opperman Finish Rank 4 Fastest Section Time (Section) Top Speed [km/h] (Section) 68.9 (Overall)

Finished



Morphettville SA - Professional

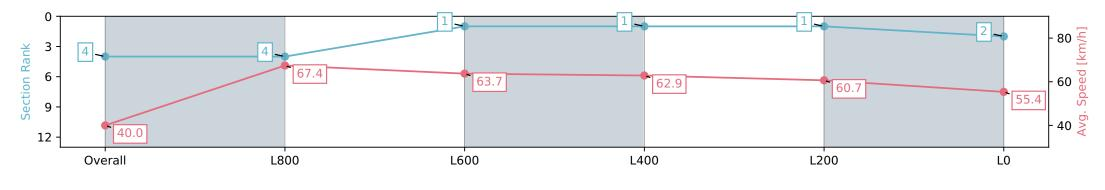
Race 1: Quayclean Handicap - 1100m

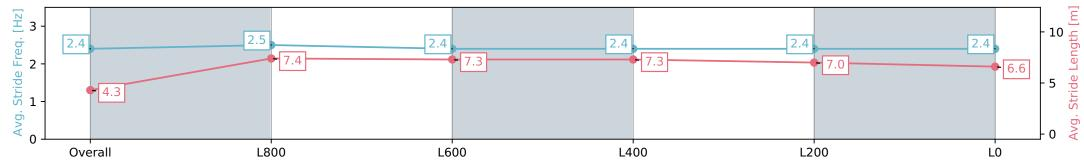




Track Rating: Soft 7, Weather: Overcast, Rail Position: +10m 1200m-W/Post; +8m Remainder

Section	Overall	L800	L600	L400	L200	L0
Section Times	1:07.29 [4] (0:09.00)	0:58.29 [4] (0:10.68)	0:47.61 [1] (0:11.27)	0:36.34 [1] (0:11.46)	0:24.88 [1] (0:11.87)	0:13.01 [2] (0:13.01)
Average Speed [km/h]	40.0	67.4	63.7	62.9	60.7	55.4
Top Speed [km/h]	65.5	68.9	65.8	63.9	62.0	59.0
Avg. Dist. to Rail [m]	2.8	0.8	0.5	0.4	0.6	1.4
Avg. Stride Freq. [Hz]	2.4	2.5	2.4	2.4	2.4	2.4
Avg. Stride Length [m]	4.3	7.4	7.3	7.3	7.0	6.6





Report Created: Sat 01 June 2024 12:25:04 GMT+10 (Note: Timing is based on positional data)

[] Ranking at each section and finish

-:--- No data available at this section

NA No data available



Horse/Jockey Name
SERINITE ILLUSION/Sophie Logan
Finish Rank
5
Fastest Section Time (Section)
0:11.09 (L1000)
Top Speed [km/h] (Section)
66.0 (Overall)

Finished



Morphettville SA - Professional

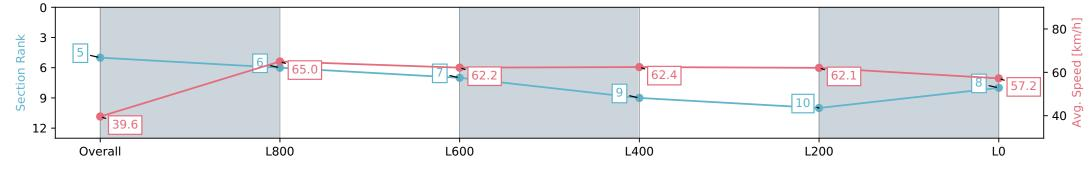
Race 1: Quayclean Handicap - 1100m

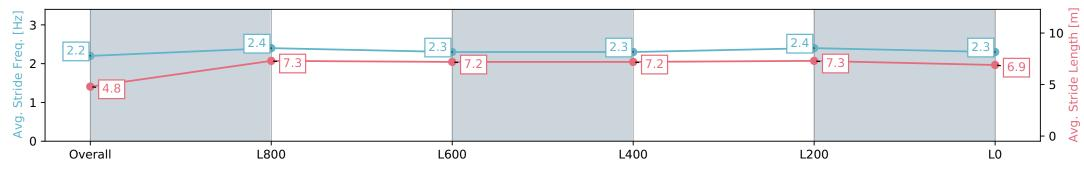
01 June 2024 - 11:34AM



Track Rating: Soft 7, Weather: Overcast, Rail Position: +10m 1200m-W/Post; +8m Remainder

Section	Overall	L800	L600	L400	L200	L0
Section Times	1:07.47 [5] (0:09.09)	0:58.38 [6] (0:11.09)	0:47.29 [7] (0:11.55)	0:35.74 [9] (0:11.56)	0:24.18 [10] (0:11.60)	0:12.58 [8] (0:12.57)
Average Speed [km/h]	39.6	65.0	62.2	62.4	62.1	57.2
Top Speed [km/h]	59.6	66.0	64.9	62.7	63.0	60.4
Avg. Dist. to Rail [m]	6.1	2.3	0.2	0.2	1.2	1.3
Avg. Stride Freq. [Hz]	2.2	2.4	2.3	2.3	2.4	2.3
Avg. Stride Length [m]	4.8	7.3	7.2	7.2	7.3	6.9





Report Created: Sat 01 June 2024 12:25:06 GMT+10 (Note: Timing is based on positional data)

[] Ranking at each section and finish

-:--- No data available at this section

NA No data available




Horse/Jockey Name **SNORE ROOM/Todd Pannell Finish Rank** 6 **Fastest Section Time (Section)** 0:11.02 (L1000) 66.8 (Overall) Top Speed [km/h] (Section)

Finished



Morphettville SA - Professional

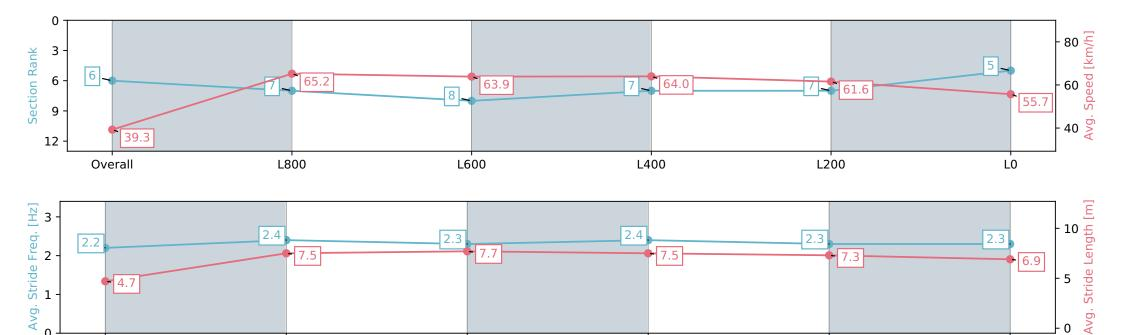
Race 1: Quayclean Handicap - 1100m





Track Rating: Soft 7, Weather: Overcast, Rail Position: +10m 1200m-W/Post; +8m Remainder

Section	Overall	L800	L600	L400	L200	L0
Section Times	1:07.53 [6] (0:09.20)	0:58.33 [7] (0:11.02)	0:47.31 [8] (0:11.31)	0:36.00 [7] (0:11.32)	0:24.68 [7] (0:11.77)	0:12.91 [5] (0:12.91)
Average Speed [km/h]	39.3	65.2	63.9	64.0	61.6	55.7
Top Speed [km/h]	62.2	66.8	64.9	65.2	63.9	59.1
Avg. Dist. to Rail [m]	8.7	3.9	0.6	1.2	4.8	5.4
Avg. Stride Freq. [Hz]	2.2	2.4	2.3	2.4	2.3	2.3
Avg. Stride Length [m]	4.7	7.5	7.7	7.5	7.3	6.9



L400

L600

Report Created: Sat 01 June 2024 12:25:09 GMT+10 (Note: Timing is based on positional data)

L800

Ranking at each section and finish

No data available at this section

Overall

No data available NA

0

Race State



L200

L0


Horse/Jockey Name HARD LEAF/Alana Livesey Finish Rank 7 Fastest Section Time (Section) 0:10.97 (L1000) Top Speed [km/h] (Section) 66.8 (Overall)

Finished



Morphettville SA - Professional

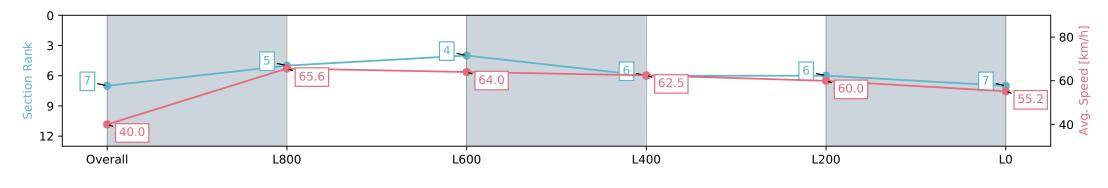
Race 1: Quayclean Handicap - 1100m

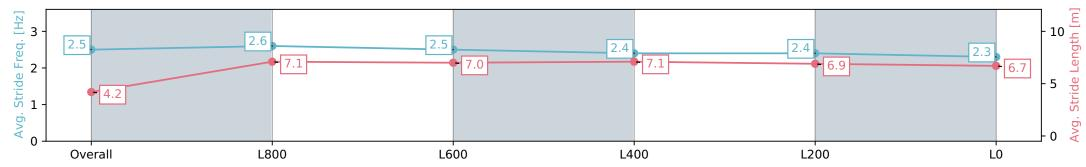




Track Rating: Soft 7, Weather: Overcast, Rail Position: +10m 1200m-W/Post; +8m Remainder

Section	Overall	L800	L600	L400	L200	L0
Section Times	1:07.89 [7] (0:09.02)	0:58.87 [5] (0:10.97)	0:47.90 [4] (0:11.28)	0:36.61 [6] (0:11.54)	0:25.07 [6] (0:12.03)	0:13.04 [7] (0:13.04)
Average Speed [km/h]	40.0	65.6	64.0	62.5	60.0	55.2
Top Speed [km/h]	63.2	66.8	65.8	63.7	61.2	59.6
Avg. Dist. to Rail [m]	4.8	1.7	0.9	0.3	2.6	4.4
Avg. Stride Freq. [Hz]	2.5	2.6	2.5	2.4	2.4	2.3
Avg. Stride Length [m]	4.2	7.1	7.0	7.1	6.9	6.7





Report Created: Sat 01 June 2024 12:25:11 GMT+10 (Note: Timing is based on positional data)

[] Ranking at each section and finish

-:--- No data available at this section

NA No data available

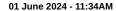


Horse/Jockey Name
TINY BAY/Jake Toeroek
Finish Rank
8
Fastest Section Time (Section)
0:10.94 (L1000)
Top Speed [km/h] (Section)
67.0 (Overall)
Race State
Finished



Morphettville SA - Professional

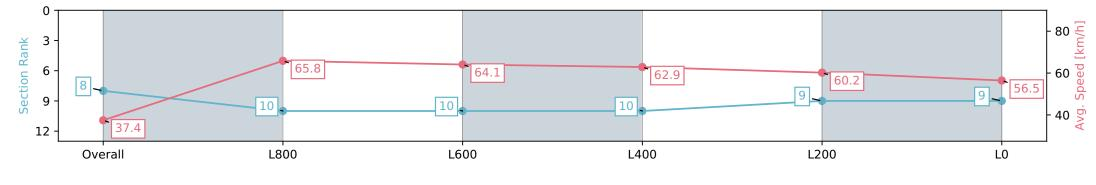
Race 1: Quayclean Handicap - 1100m

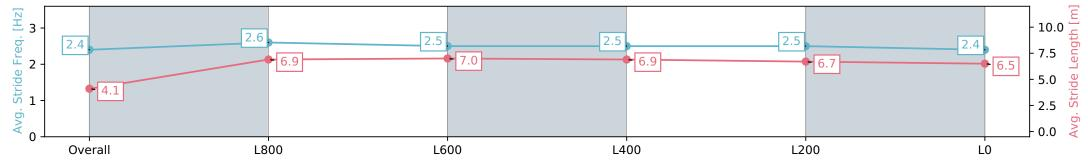




Track Rating: Soft 7, Weather: Overcast, Rail Position: +10m 1200m-W/Post; +8m Remainder

Section	Overall	L800	L600	L400	L200	L0
Section Times	1:07.97 [8] (0:09.61)	0:58.36 [10] (0:10.94)	0:47.42 [10] (0:11.22)	0:36.20 [10] (0:11.44)	0:24.76 [9] (0:12.01)	0:12.75 [9] (0:12.75)
Average Speed [km/h]	37.4	65.8	64.1	62.9	60.2	56.5
Top Speed [km/h]	63.9	67.0	65.6	63.6	61.3	59.4
Avg. Dist. to Rail [m]	9.8	4.1	1.0	0.8	5.0	6.7
Avg. Stride Freq. [Hz]	2.4	2.6	2.5	2.5	2.5	2.4
Avg. Stride Length [m]	4.1	6.9	7.0	6.9	6.7	6.5





Report Created: Sat 01 June 2024 12:25:13 GMT+10 (Note: Timing is based on positional data)

[] Ranking at each section and finish

-:--- No data available at this section

NA No data available



Horse/Jockey Name

SEE YA LATER BABY/Rochelle Milnes

Finish Rank

9

Fastest Section Time (Section)

Top Speed [km/h] (Section)

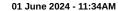
67.9 (Overall)

Finished



Morphettville SA - Professional

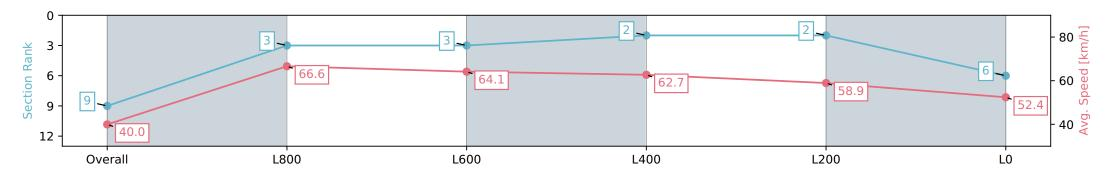
Race 1: Quayclean Handicap - 1100m

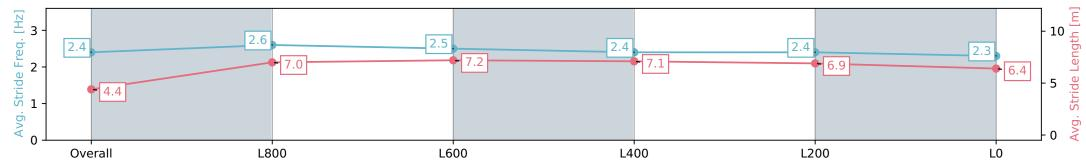




Track Rating: Soft 7, Weather: Overcast, Rail Position: +10m 1200m-W/Post; +8m Remainder

Section	Overall	L800	L600	L400	L200	L0
Section Times	1:08.43 [9] (0:08.99)	0:59.44 [3] (0:10.82)	0:48.62 [3] (0:11.21)	0:37.41 [2] (0:11.44)	0:25.97 [2] (0:12.23)	0:13.74 [6] (0:13.74)
Average Speed [km/h]	40.0	66.6	64.1	62.7	58.9	52.4
Top Speed [km/h]	64.6	67.9	65.2	63.6	60.7	56.2
Avg. Dist. to Rail [m]	4.9	2.4	0.5	0.5	1.2	2.3
Avg. Stride Freq. [Hz]	2.4	2.6	2.5	2.4	2.4	2.3
Avg. Stride Length [m]	4.4	7.0	7.2	7.1	6.9	6.4





Report Created: Sat 01 June 2024 12:25:17 GMT+10 (Note: Timing is based on positional data)

[] Ranking at each section and finish

-:--- No data available at this section

NA No data available




Horse/Jockey Name
DIAMOND BABY/Dom Tourneur
Finish Rank
10
Fastest Section Time (Section)
0:11.08 (L1000)
Top Speed [km/h] (Section)
66.8 (L1000)
Race State
Finished



Morphettville SA - Professional

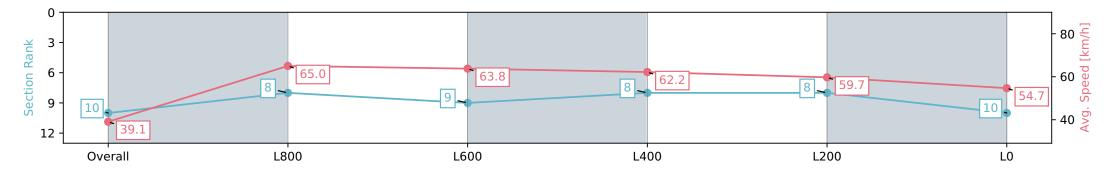
Race 1: Quayclean Handicap - 1100m

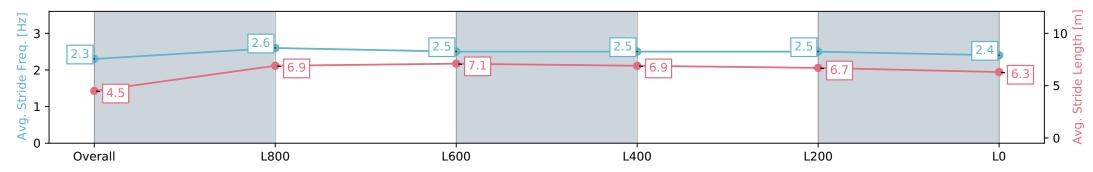




Track Rating: Soft 7, Weather: Overcast, Rail Position: +10m 1200m-W/Post; +8m Remainder

Section	Overall	L800	L600	L400	L200	L0
Section Times	1:08.49 [10] (0:09.23)	0:59.26 [8] (0:11.08)	0:48.18 [9] (0:11.30)	0:36.88 [8] (0:11.59)	0:25.29 [8] (0:12.14)	0:13.15 [10] (0:13.15)
Average Speed [km/h]	39.1	65.0	63.8	62.2	59.7	54.7
Top Speed [km/h]	61.7	66.7	66.8	63.8	61.2	58.0
Avg. Dist. to Rail [m]	7.7	3.0	0.4	0.9	5.1	4.9
Avg. Stride Freq. [Hz]	2.3	2.6	2.5	2.5	2.5	2.4
Avg. Stride Length [m]	4.5	6.9	7.1	6.9	6.7	6.3





Report Created: Sat 01 June 2024 12:25:19 GMT+10 (Note: Timing is based on positional data)

[] Ranking at each section and finish

-:--- No data available at this section

NA No data available

