

Morphettville SA Race 8: The Sportsbet Goodwood - 1200m

11 May 2024 - 4:02PM



Track Rating: Good 4, Weather: Fine, Rail Position: +4m Entire, Sectional 605m

Section Field Time	es						Overall 1:10.56 (0:13.73)	L1000 0:56.84 (0:10.64)	L800 0:46.20 (0:10.98)	L600 0:35.21 (0:11.34)	L400 0:23.88 (0:11.63)	L200 0:12.25 (0:12.25)		
Position	#	Horse/Jockey	Barrier	Top Speed [km/h]	Fastest Section	First 400m							Margin	Distance Travelled From Winner [m]
1	7	BENEDETTA	3	66.9	0:10.86	0:24.77	1:10.57	0:56.66 [4]	0:45.80 [4]	0:34.72 [6]	0:23.41 [6]	0:12.06 [4]	1:10.57	
		Jamie Kah		1200-1000	1000-800		(0:13.91)	(0:10.86)	(0:11.08)	(0:11.31)	(0:11.35)	(0:12.06)		
2	17	STRETAN ANGEL	7	66.5	0:10.99	0:25.09	1:10.60	0:56.50 [9]	0:45.51 [10]	0:34.42 [10]	0:23.31 [9]	0:12.00 [7]	0.03L	+2
		Daniel Stackhouse		1200-1000	1000-800		(0:14.10)	(0:10.99)	(0:11.09)	(0:11.11)	(0:11.31)	(0:12.00)		
3	3	CLIMBING STAR	13	68.2	0:10.93	0:24.95	1:10.83	0:56.81 [7]	0:45.88 [8]	0:34.83 [7]	0:23.63 [7]	0:12.31 [5]	0.23L	+2
		Lachlan Neindorf		1200-1000	1000-800		(0:14.02)	(0:10.93)	(0:11.05)	(0:11.20)	(0:11.32)	(0:12.31)		
4	6	I AM ME	1	68.4	0:10.61	0:24.37	1:10.87	0:57.11 [2]	0:46.50 [1]	0:35.51 [2]	0:24.02 [2]	0:12.34 [6]	0.04L	-2
		Blake Shinn		1200-1000	1000-800		(0:13.76)	(0:10.61)	(0:10.99)	(0:11.49)	(0:11.68)	(0:12.34)		
5	15	OSCAR'S FORTUNE	8	67.3	0:10.81	0:24.53	1:10.90	0:57.18 [1]	0:46.37 [3]	0:35.30 [3]	0:23.95 [3]	0:12.42 [2]	0.03L	-3
		William Pike		1200-1000	1000-800		(0:13.72)	(0:10.81)	(0:11.07)	(0:11.35)	(0:11.53)	(0:12.42)		
6	8	ARKANSAW KID	17	68.5	0:10.67	0:24.44	1:10.98	0:57.21 [3]	0:46.54 [2]	0:35.63 [1]	0:24.29 [1]	0:12.66 [1]	0.08L	-1
		Billy Egan		1200-1000	1000-800		(0:13.77)	(0:10.67)	(0:10.91)	(0:11.34)	(0:11.63)	(0:12.66)		
7	11	WHAT YOU NEED	11	67.2	0:11.06	0:25.23	1:11.00	0:56.83 [11]	0:45.77 [12]	0:34.63 [12]	0:23.56 [12]	0:12.14 [12]	0.02L	+1
		Craig Williams		1000-800	1000-800		(0:14.17)	(0:11.06)	(0:11.14)	(0:11.07)	(0:11.42)	(0:12.14)		
8	4	SGHIRRIPA	15	67.2	0:11.00	0:25.52	1:11.01	0:56.65 [15]	0:45.49 [15]	0:34.38 [15]	0:23.38 [15]	0:12.14 [14]	0.01L	+3
		Craig Newitt		800-600	600-400		(0:14.36)	(0:11.16)	(0:11.11)	(0:11.00)	(0:11.24)	(0:12.14)		
9	16	SKYBIRD	5	67.4	0:10.95	0:24.93	1:11.03	0:57.05 [6]	0:46.10 [7]	0:35.01 [8]	0:23.67 [10]	0:12.30 [9]	0.02L	+0
		Beau Mertens		1200-1000	1000-800		(0:13.98)	(0:10.95)	(0:11.09)	(0:11.34)	(0:11.37)	(0:12.30)		
10	13	GRINZINGER PRINCE	10	66.3	0:10.99	0:25.30	1:11.08	0:56.77 [14]	0:45.78 [14]	0:34.57 [14]	0:23.47 [14]	0:12.11 [15]	0.05L	-3
		Emily Finnegan		800-600	1000-800		(0:14.31)	(0:10.99)	(0:11.21)	(0:11.10)	(0:11.36)	(0:12.11)		

Scratched: Vilana (#1), Learning To Fly (#14)

Report Created: Sat 11 May 2024 17:13:13 GMT+10 (Note: Timing is based on positional data)

[] Position in running at each section and finish

-:--- No data available at this section

NA No data available

Background shading for fastest section

Saddle cloth number

DNFDid not finishDNTDid not track

Page 1/17



Morphettville SA Race 8: The Sportsbet Goodwood - 1200m

11 May 2024 - 4:02PM



Track Rating: Good 4, Weather: Fine, Rail Position: +4m Entire, Sectional 605m

Section Field Time	es						Overall 1:10.56 (0:13.73)	L1000 0:56.84 (0:10.64)	L800 0:46.20 (0:10.98)	L600 0:35.21 (0:11.34)	L400 0:23.88 (0:11.63)	L200 0:12.25 (0:12.25)		
Position	#	Horse/Jockey	Barrier	Top Speed [km/h]	Fastest Section	First 400m							Margin	Distance Travelled From Winner [m]
11	9	JOHNNY ROCKER	12	67.8	0:10.82	0:24.78	1:11.08	0:57.12 [5]	0:46.30 [5]	0:35.31 [5]	0:24.08 [5]	0:12.57 [3]	0.0L	-2
		Rhys McLeod		1200-1000	1000-800		(0:13.96)	(0:10.82)	(0:10.99)	(0:11.23)	(0:11.51)	(0:12.56)		
12	2	AMELIA'S JEWEL	9	67.1	0:10.97	0:25.28	1:11.12	0:56.81 [13]	0:45.84 [13]	0:34.75 [13]	0:23.64 [13]	0:12.30 [11]	0.04L	-5
		Damian Lane		1200-1000	1000-800		(0:14.31)	(0:10.97)	(0:11.09)	(0:11.11)	(0:11.34)	(0:12.30)		
13	10	RUBAMOS	2	67.7	0:10.76	0:24.86	1:11.16	0:57.06 [8]	0:46.30 [6]	0:35.43 [4]	0:24.18 [4]	0:12.47 [8]	0.04L	-8
		Jacob Opperman		1200-1000	1000-800		(0:14.10)	(0:10.76)	(0:10.87)	(0:11.25)	(0:11.71)	(0:12.47)		
14	5	EXTREMELY LUCKY	6	66.4	0:11.04	0:25.16	1:11.25	0:57.13 [10]	0:46.09 [11]	0:35.02 [11]	0:23.85 [11]	0:12.38 [13]	0.09L	+0
		Jake Toeroek		1200-1000	1000-800		(0:14.12)	(0:11.04)	(0:11.07)	(0:11.17)	(0:11.47)	(0:12.38)		
15	12	KARACASU	4	68.1	0:10.89	0:25.07	1:11.34	0:57.16 [12]	0:46.27 [9]	0:35.30 [9]	0:24.11 [8]	0:12.55 [10]	0.09L	-5
		Jason Holder		1200-1000	1000-800		(0:14.18)	(0:10.89)	(0:10.97)	(0:11.19)	(0:11.56)	(0:12.55)		

Scratched: Vilana (#1), Learning To Fly (#14)

Report Created: Sat 11 May 2024 17:13:13 GMT+10 (Note: Timing is based on positional data)

[] Position in running at each section and finish

-:--- No data available at this section

NA No data available

Background shading for fastest section

Saddle cloth number

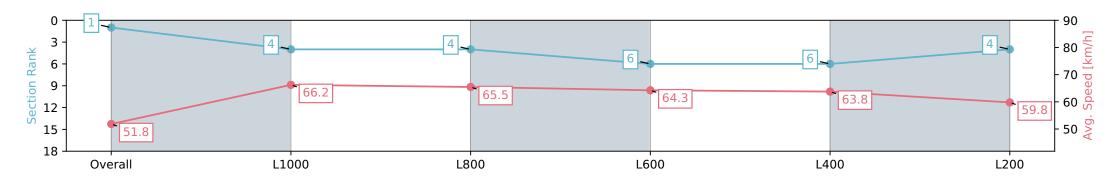
DNF Did not finish

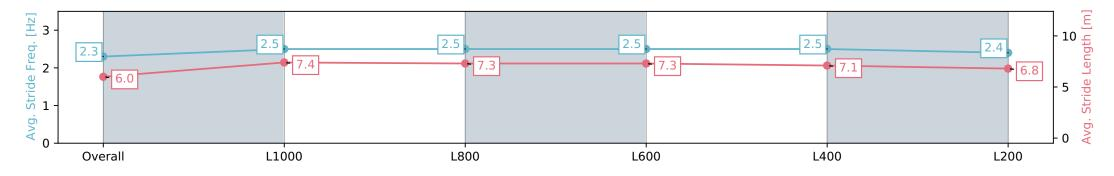
DNT Did not track



Page 2/17

Horse/Jockey Name	BENEI	DETTA/Jamie Kah		Morphettville SA - Professional			
Finish Rank	1			Race 8: The	Sportsbet Goodwood - 1200m		
Fastest Section Time (Section)	0:10.80	6 (L1000)	The second se	1	11 May 2024 - 4:02PM		
Top Speed [km/h] (Section)	66.9 (C	Overall)	RACINGSA		Track Rating: Good 4, Weather: Fine, Rail Position: +4m Entire,		
Race State	Finish	ed		č ,	Sectional 605m		
Section	Overall	L1000	L800	L600	L400	L200	
Section Times	1:10.57 [1] (0:13.91)	0:56.66 [4] (0:10.86)	0:45.80 [4] (0:11.08)	0:34.72 [6] (0:11.31)	0:23.41 [6] (0:11.35)	0:12.06 [4] (0:12.06)	
Average Speed [km/h]	51.8	66.2	65.5	64.3	63.8	59.8	
Top Speed [km/h]	65.2	66.9	66.3	65.5	64.9	63.2	
Avg. Dist. to Rail [m]	3.0	2.4	2.0	1.5	5.5	8.8	
Avg. Stride Freq. [Hz]	2.3	2.5	2.5	2.5	2.5	2.4	
Avg. Stride Length [m]	6.0	7.4	7.3	7.3	7.1	6.8	



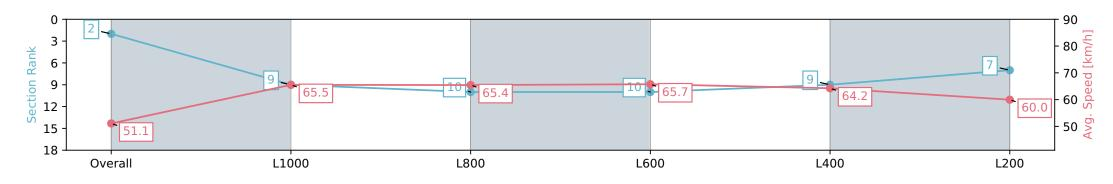


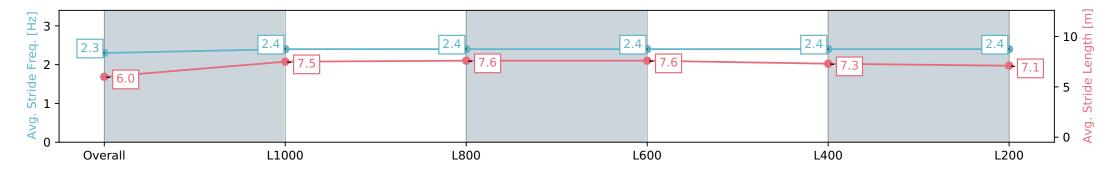
Report Created: Sat 11 May 2024 17:13:16 GMT+10 (Note: Timing is based on positional data)

- [] Ranking at each section and finish
- -:--- No data available at this section
- NA No data available



Horse/Jockey Name	STRE	TAN ANGEL/Daniel Stackhouse		Morphettville SA - Professional			
Finish Rank	2	2		Race 8: The S	portsbet Goodwood - 1200m		
Fastest Section Time (Section)	0:10.9	99 (L1000)	The second se	11 May 2024 - 4:02PM			
Top Speed [km/h] (Section)	66.5 ((Overall)	RACINGS	Δ	Weather: Fine, Rail Position: +4m Entire,	Morphettville	
Race State	Finis	Finished		,	Sectional 605m		
Section	Overall	L1000	L800	L600	L400	L200	
Section Times	1:10.60 [2] (0:14.10)	0:56.50 [9] (0:10.99)	0:45.51 [10] (0:11.09)	0:34.42 [10] (0:11.11)	0:23.31 [9] (0:11.31)	0:12.00 [7] (0:12.00)	
Average Speed [km/h]	51.1	65.5	65.4	65.7	64.2	60.0	
Top Speed [km/h]	66.5	66.3	66.5	66.3	65.0	63.2	
Avg. Dist. to Rail [m]	6.7	4.1	2.4	2.8	7.6	10.4	
Avg. Stride Freq. [Hz]	2.3	2.4	2.4	2.4	2.4	2.4	
Avg. Stride Length [m]	6.0	7.5	7.6	7.6	7.3	7.1	





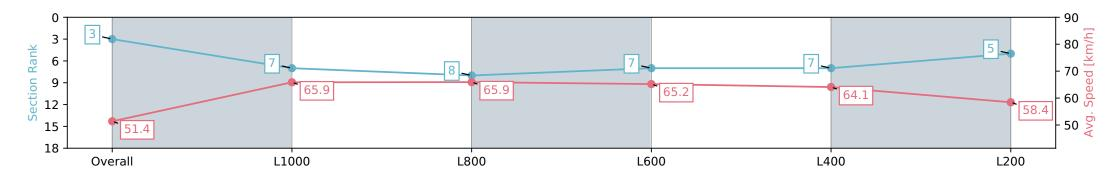
Report Created: Sat 11 May 2024 17:13:19 GMT+10 (Note: Timing is based on positional data)

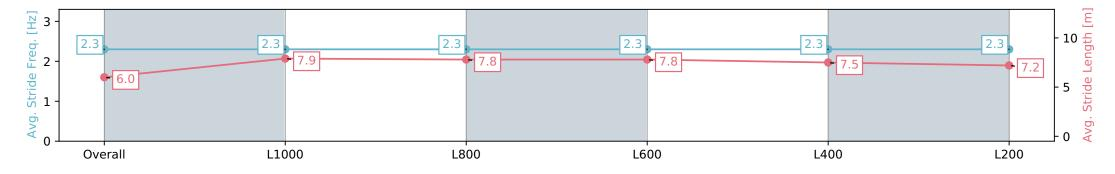
- [] Ranking at each section and finish
- -:--- No data available at this section
- NA No data available



Page 4/17

Horse/Jockey Name	CLIME	BING STAR/Lachlan Neindorf		Morphettville SA - Professional			
Finish Rank	3			Race 8: The Sportsbet Goodwood - 1200m			
Fastest Section Time (Section)	0:10.9	3 (L1000)	The second second	11	11 May 2024 - 4:02PM		
Top Speed [km/h] (Section)	68.2 (0	Overall)	RACINGS	Δ	Track Rating: Good 4, Weather: Fine, Rail Position: +4m Entire,		
Race State	Finish	ed		.	Sectional 605m		
Section	Overall	L1000	L800	L600	L400	L200	
Section Times	1:10.83 [3] (0:14.02)	0:56.81 [7] (0:10.93)	0:45.88 [8] (0:11.05)	0:34.83 [7] (0:11.20)	0:23.63 [7] (0:11.32)	0:12.31 [5] (0:12.31)	
Average Speed [km/h]	51.4	65.9	65.9	65.2	64.1	58.4	
Top Speed [km/h]	68.2	67.3	66.5	66.2	65.2	62.7	
Avg. Dist. to Rail [m]	10.6	4.1	2.7	2.8	7.2	10.2	
Avg. Stride Freq. [Hz]	2.3	2.3	2.3	2.3	2.3	2.3	
Avg. Stride Length [m]	6.0	7.9	7.8	7.8	7.5	7.2	





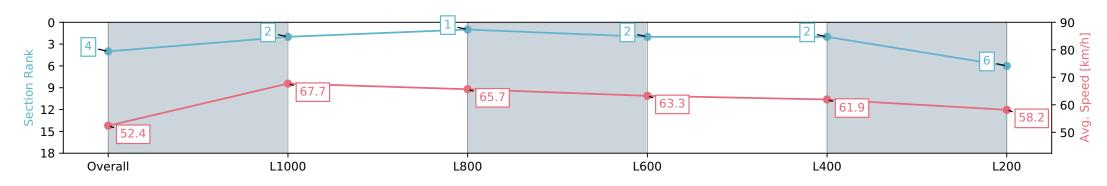
Report Created: Sat 11 May 2024 17:13:22 GMT+10 (Note: Timing is based on positional data)

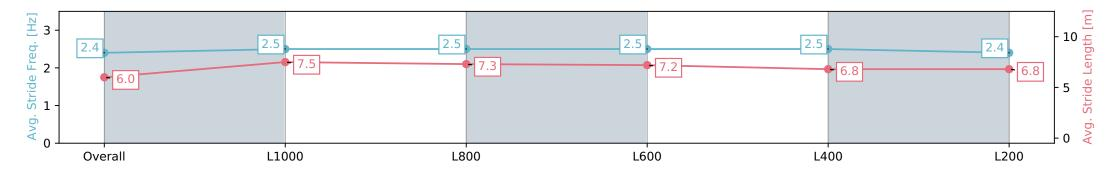
- [] Ranking at each section and finish
- -:--- No data available at this section
- NA No data available



Page 5/17

Horse/Jockey Name I AM ME/Blake Shinn		IE/Blake Shinn		Morphe			
Finish Rank	4			Race 8: The	Sportsbet Goodwood - 1200m		
Fastest Section Time (Section)	0:10.61	1 (L1000)	The second se	1	11 May 2024 - 4:02PM		
Top Speed [km/h] (Section)	68.4 (C	Overall)	RACINGSA	Track Rating: Good 4	Track Rating: Good 4, Weather: Fine, Rail Position: +4m Entire,		
Race State	Finish	Finished		J. J			
Section	Overall	L1000	L800	L600	L400	L200	
Section Times	1:10.87 [4] (0:13.76)	0:57.11 [2] (0:10.61)	0:46.50 [1] (0:10.99)	0:35.51 [2] (0:11.49)	0:24.02 [2] (0:11.68)	0:12.34 [6] (0:12.34)	
Average Speed [km/h]	52.4	67.7	65.7	63.3	61.9	58.2	
Top Speed [km/h]	67.3	68.4	67.4	64.1	66.8	64.8	
Avg. Dist. to Rail [m]	1.7	0.8	0.5	1.7	3.1	4.7	
Avg. Stride Freq. [Hz]	2.4	2.5	2.5	2.5	2.5	2.4	
Avg. Stride Length [m]	6.0	7.5	7.3	7.2	6.8	6.8	



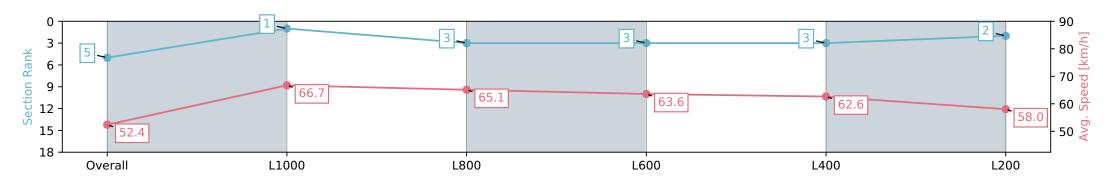


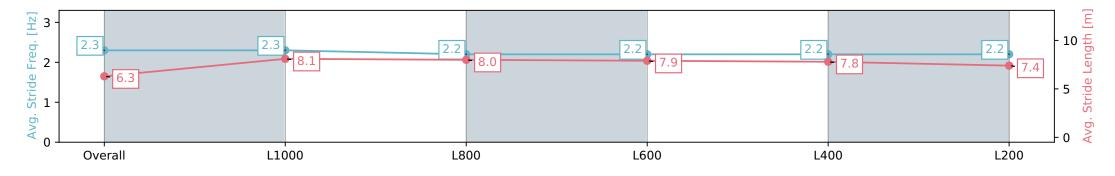
Report Created: Sat 11 May 2024 17:13:24 GMT+10 (Note: Timing is based on positional data)

- [] Ranking at each section and finish
- -:--- No data available at this section
- NA No data available



Horse/Jockey Name	OSCA	R'S FORTUNE/William Pike	JNE/William Pike Morphettville SA - Professional				
Finish Rank	5			Race 8: The	Sportsbet Goodwood - 1200m		
Fastest Section Time (Section)	0:10.8	31 (L1000)	The second se	1	1 May 2024 - 4:02PM		
Top Speed [km/h] (Section)	67.3 (Overall)	RACINGSA	Track Rating: Good 4,	Weather: Fine, Rail Position: +4m Entire,	Morphettville	
Race State	Finisl	ned		. .			
Section	Overall	L1000	L800	L600	L400	L200	
Section Times	1:10.90 [5] (0:13.72)	0:57.18 [1] (0:10.81)	0:46.37 [3] (0:11.07)	0:35.30 [3] (0:11.35)	0:23.95 [3] (0:11.53)	0:12.42 [2] (0:12.42)	
Average Speed [km/h]	52.4	66.7	65.1	63.6	62.6	58.0	
Top Speed [km/h]	67.0	67.3	66.7	64.5	63.2	61.8	
Avg. Dist. to Rail [m]	5.7	2.0	0.6	0.6	4.3	7.7	
Avg. Stride Freq. [Hz]	2.3	2.3	2.2	2.2	2.2	2.2	
Avg. Stride Length [m]	6.3	8.1	8.0	7.9	7.8	7.4	



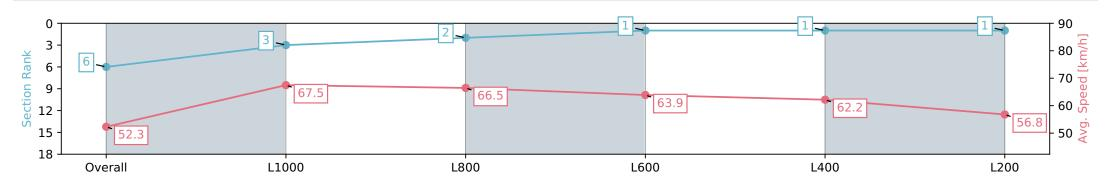


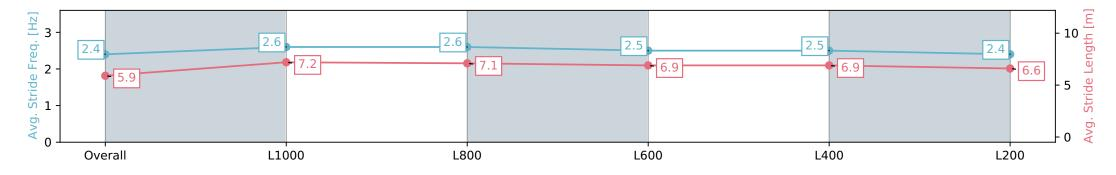
Report Created: Sat 11 May 2024 17:13:27 GMT+10 (Note: Timing is based on positional data)

- [] Ranking at each section and finish
- -:--- No data available at this section
- NA No data available



Horse/Jockey Name ARKANSAW KID/Billy Egan			Morphet	tville SA - Professional			
Finish Rank	6			Race 8: The	Sportsbet Goodwood - 1200m		
Fastest Section Time (Section)	0:10.6	7 (L1000)	The second se	11 May 2024 - 4:02PM			
Top Speed [km/h] (Section)	68.5 (0	Overall)	RACINGSA		Track Rating: Good 4, Weather: Fine, Rail Position: +4m Entire, Sectional 605m		
Race State	Finish	ed		. .			
Section	Overall	L1000	L800	L600	L400	L200	
Section Times	1:10.98 [6] (0:13.77)	0:57.21 [3] (0:10.67)	0:46.54 [2] (0:10.91)	0:35.63 [1] (0:11.34)	0:24.29 [1] (0:11.63)	0:12.66 [1] (0:12.66)	
Average Speed [km/h]	52.3	67.5	66.5	63.9	62.2	56.8	
Top Speed [km/h]	67.8	68.5	68.4	66.0	64.1	61.0	
Avg. Dist. to Rail [m]	11.2	3.7	1.8	1.3	4.2	6.4	
Avg. Stride Freq. [Hz]	2.4	2.6	2.6	2.5	2.5	2.4	
Avg. Stride Length [m]	5.9	7.2	7.1	6.9	6.9	6.6	



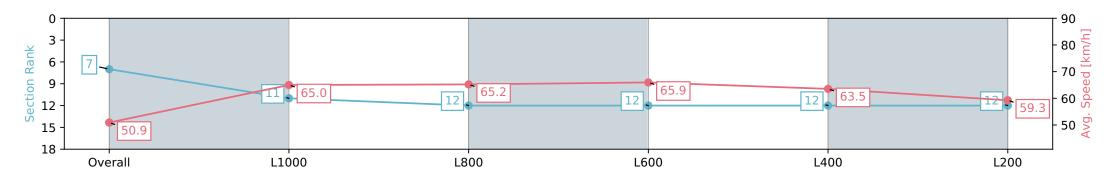


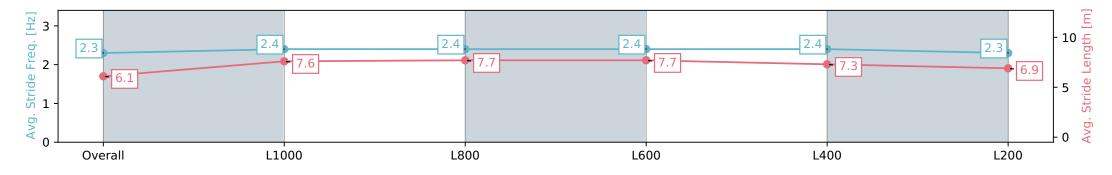
Report Created: Sat 11 May 2024 17:13:30 GMT+10 (Note: Timing is based on positional data)

- [] Ranking at each section and finish
- -:--- No data available at this section
- NA No data available



Horse/Jockey Name	WHAT	YOU NEED/Craig Williams		Morphe	ttville SA - Professional		
Finish Rank	7			Race 8: The	Race 8: The Sportsbet Goodwood - 1200m 11 May 2024 - 4:02PM		
Fastest Section Time (Section)	0:11.0	6 (L1000)	The second se	<u>-</u>			
Top Speed [km/h] (Section)	67.2 (L	_1000)	RACINGSA	Track Rating: Good 4	Track Rating: Good 4, Weather: Fine, Rail Position: +4m Entire,		
Race State	Finish	ed		^o			
Section	Overall	L1000	L800	L600	L400	L200	
Section Times	1:11.00 [7] (0:14.17)	0:56.83 [11] (0:11.06)	0:45.77 [12] (0:11.14)	0:34.63 [12] (0:11.07)	0:23.56 [12] (0:11.42)	0:12.14 [12] (0:12.14)	
Average Speed [km/h]	50.9	65.0	65.2	65.9	63.5	59.3	
Top Speed [km/h]	65.7	66.4	67.2	66.4	65.1	63.9	
Avg. Dist. to Rail [m]	9.2	4.9	2.6	2.5	7.7	11.8	
Avg. Stride Freq. [Hz]	2.3	2.4	2.4	2.4	2.4	2.3	
Avg. Stride Length [m]	6.1	7.6	7.7	7.7	7.3	6.9	





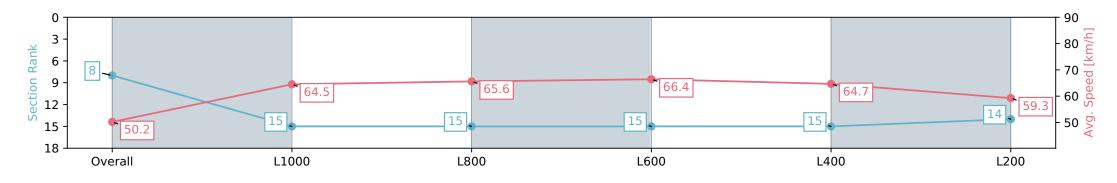
Report Created: Sat 11 May 2024 17:13:33 GMT+10 (Note: Timing is based on positional data)

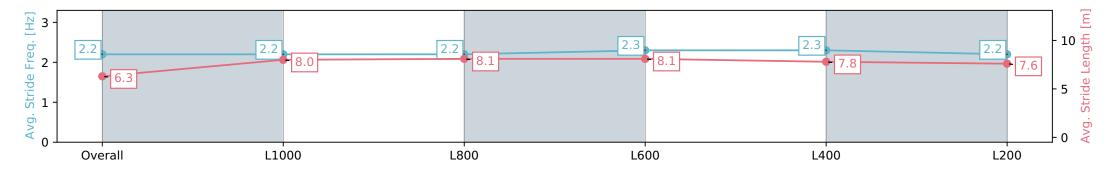
- [] Ranking at each section and finish
- -:--- No data available at this section
- NA No data available



Page 9/17

Horse/Jockey Name	SGHIR	RRIPA/Craig Newitt		Morphe	ttville SA - Professional		
Finish Rank	8			Race 8: The	Sportsbet Goodwood - 1200m		
Fastest Section Time (Section)	0:11.00	0 (L600)	The second s	1	Morphettville		
Top Speed [km/h] (Section)	67.2 (L	_800)	RACINGSA	RACINGSA Track Rating: Good 4, Weather: Fine, Rail Po			
Race State	Finish	Finished		.	Sectional 605m		
Section	Overall	L1000	L800	L600	L400	L200	
Section Times	1:11.01 [8] (0:14.36)	0:56.65 [15] (0:11.16)	0:45.49 [15] (0:11.11)	0:34.38 [15] (0:11.00)	0:23.38 [15] (0:11.24)	0:12.14 [14] (0:12.14)	
Average Speed [km/h]	50.2	64.5	65.6	66.4	64.7	59.3	
Top Speed [km/h]	65.0	65.5	67.1	67.2	66.1	62.9	
Avg. Dist. to Rail [m]	11.2	4.9	3.2	3.0	8.3	12.3	
Avg. Stride Freq. [Hz]	2.2	2.2	2.2	2.3	2.3	2.2	
Avg. Stride Length [m]	6.3	8.0	8.1	8.1	7.8	7.6	





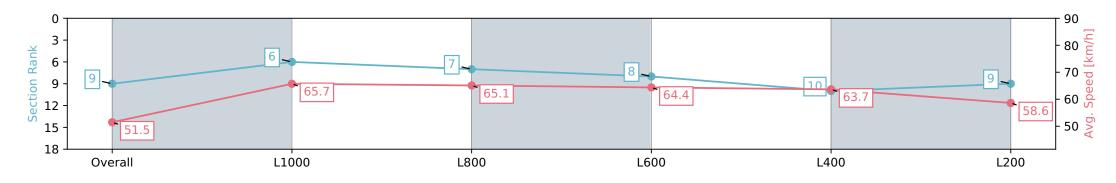
Report Created: Sat 11 May 2024 17:13:35 GMT+10 (Note: Timing is based on positional data)

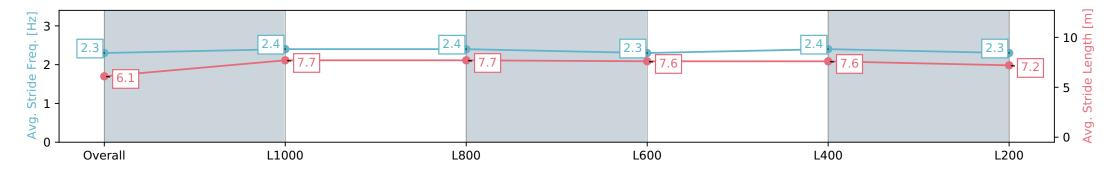
- [] Ranking at each section and finish
- -:--- No data available at this section
- NA No data available



Page 10/17

Horse/Jockey Name SKYBIRD/Beau Mertens			Morphe	ttville SA - Professional			
Finish Rank	9			Race 8: The	Sportsbet Goodwood - 1200m	Morphettyille	
Fastest Section Time (Section)	0:10.95	5 (L1000)	The second se	1	1 May 2024 - 4:02PM		
Top Speed [km/h] (Section)	67.4 (C	Overall)	RACINGSA		Track Rating: Good 4, Weather: Fine, Rail Position: +4m Entire,		
Race State	Finish	Finished			Sectional 605m		
Section	Overall	L1000	L800	L600	L400	L200	
Section Times	1:11.03 [9] (0:13.98)	0:57.05 [6] (0:10.95)	0:46.10 [7] (0:11.09)	0:35.01 [8] (0:11.34)	0:23.67 [10] (0:11.37)	0:12.30 [9] (0:12.30)	
Average Speed [km/h]	51.5	65.7	65.1	64.4	63.7	58.6	
Top Speed [km/h]	66.4	67.4	67.3	65.4	64.8	62.5	
Avg. Dist. to Rail [m]	4.8	2.7	1.2	1.9	7.0	10.7	
Avg. Stride Freq. [Hz]	2.3	2.4	2.4	2.3	2.4	2.3	
Avg. Stride Length [m]	6.1	7.7	7.7	7.6	7.6	7.2	



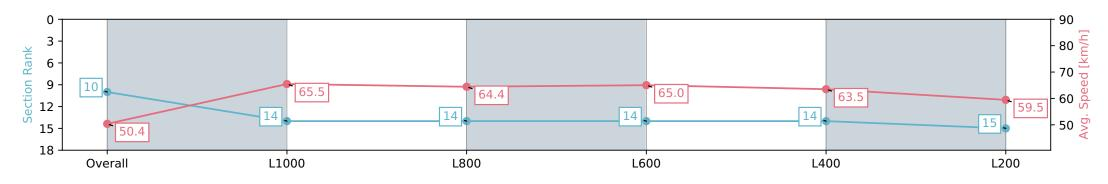


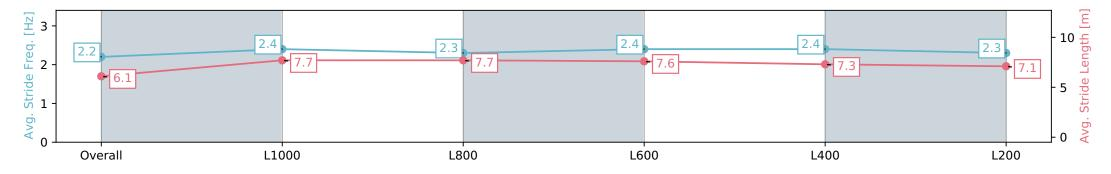
Report Created: Sat 11 May 2024 17:13:38 GMT+10 (Note: Timing is based on positional data)

- [] Ranking at each section and finish
- -:--- No data available at this section
- NA No data available

Page 11/17

Horse/Jockey Name	GRIN	ZINGER PRINCE/Emily Finnegan		Morphe	ttville SA - Professional		
Finish Rank	Finish Rank 10			Race 8: The	Sportsbet Goodwood - 1200m		
Fastest Section Time (Section)	0:10.9	99 (L1000)	m	1	L1 May 2024 - 4:02PM	Morphettville	
Top Speed [km/h] (Section)	66.3 (L800)	RACINGSA	Track Rating: Good 4	Track Rating: Good 4, Weather: Fine, Rail Position: +4m Entire,		
Race State	Finisł	Finished		Č .	Sectional 605m		
Section	Overall	L1000	L800	L600	L400	L200	
Section Times	1:11.08 [10] (0:14.31)	0:56.77 [14] (0:10.99)	0:45.78 [14] (0:11.21)	0:34.57 [14] (0:11.10)	0:23.47 [14] (0:11.36)	0:12.11 [15] (0:12.11)	
Average Speed [km/h]	50.4	65.5	64.4	65.0	63.5	59.5	
Top Speed [km/h]	65.6	65.9	65.8	66.3	65.6	63.6	
Avg. Dist. to Rail [m]	7.6	3.1	1.1	0.9	3.0	4.4	
Avg. Stride Freq. [Hz]	2.2	2.4	2.3	2.4	2.4	2.3	
Avg. Stride Length [m]	6.1	7.7	7.7	7.6	7.3	7.1	





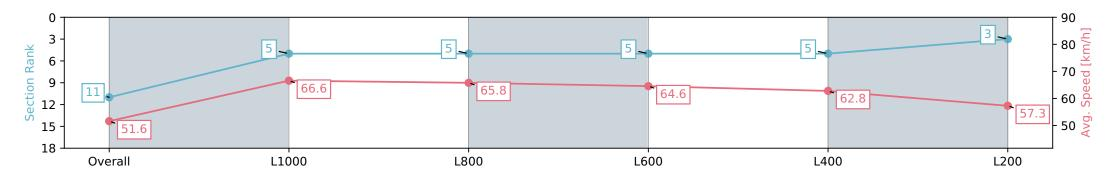
Report Created: Sat 11 May 2024 17:13:42 GMT+10 (Note: Timing is based on positional data)

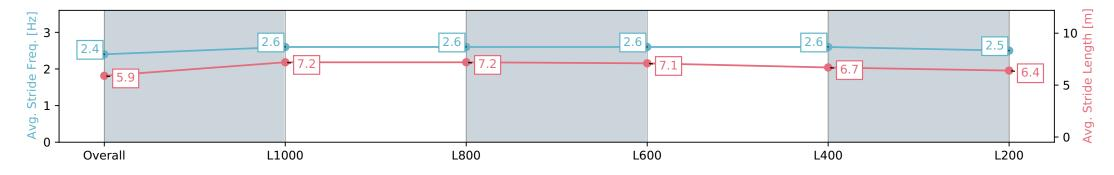
- [] Ranking at each section and finish
- -:--- No data available at this section
- NA No data available



Page 12/17

Horse/Jockey Name	JOHN	INY ROCKER/Rhys McLeod		Morphettville SA - Professional			
Finish Rank 11			Race 8: The	Race 8: The Sportsbet Goodwood - 1200m			
Fastest Section Time (Section)0:10.82 (L1000)		32 (L1000)	The second se	11 May 2024 - 4:02PM			
Top Speed [km/h] (Section)	67.8 (Overall)	RACINGSA	RACINGSA Track Rating: Good 4, Weather: Fine, Rail Position: +4m Entire		Morphettville	
Race State	Race State Finished				Sectional 605m		
Section	Overall	L1000	L800	L600	L400	L200	
Section Times	1:11.08 [11] (0:13.96)	0:57.12 [5] (0:10.82)	0:46.30 [5] (0:10.99)	0:35.31 [5] (0:11.23)	0:24.08 [5] (0:11.51)	0:12.57 [3] (0:12.56)	
Average Speed [km/h]	51.6	66.6	65.8	64.6	62.8	57.3	
Top Speed [km/h]	67.8	67.4	66.7	65.4	64.6	59.8	
Avg. Dist. to Rail [m]	8.8	2.7	1.4	1.1	4.9	8.7	
Avg. Stride Freq. [Hz]	2.4	2.6	2.6	2.6	2.6	2.5	
Avg. Stride Length [m]	5.9	7.2	7.2	7.1	6.7	6.4	





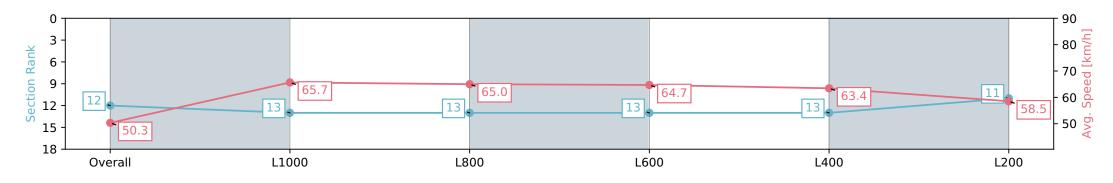
Report Created: Sat 11 May 2024 17:13:45 GMT+10 (Note: Timing is based on positional data)

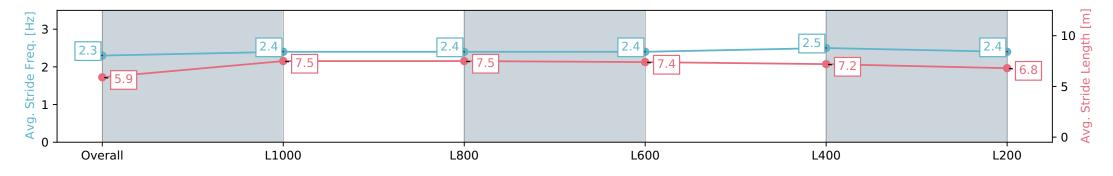
- [] Ranking at each section and finish
- -:--- No data available at this section
- NA No data available



Page 13/17

Horse/Jockey Name	AMEL	IA'S JEWEL/Damian Lane		Morphettville SA - Professional				
Finish Rank 12			Race 8: The	Race 8: The Sportsbet Goodwood - 1200m				
Fastest Section Time (Section)		7 (L1000)			11 May 2024 - 4:02PM			
Top Speed [km/h] (Section)		Overall)	RACINGSA	Track Rating: Good 4, Weather: Fine, Rail Position: +4m Entire,		Morphettville		
Race State Finished		ed		Ū				
Section	Overall	L1000	L800	L600	L400	L200		
Section Times	1:11.12 [12] (0:14.31)	0:56.81 [13] (0:10.97)	0:45.84 [13] (0:11.09)	0:34.75 [13] (0:11.11)	0:23.64 [13] (0:11.34)	0:12.30 [11] (0:12.30)		
Average Speed [km/h]	50.3	65.7	65.0	64.7	63.4	58.5		
Top Speed [km/h]	67.1	66.7	66.3	65.5	64.6	61.8		
Avg. Dist. to Rail [m]	7.0	2.7	0.6	0.3	1.3	2.7		
Avg. Stride Freq. [Hz]	2.3	2.4	2.4	2.4	2.5	2.4		
Avg. Stride Length [m]	5.9	7.5	7.5	7.4	7.2	6.8		



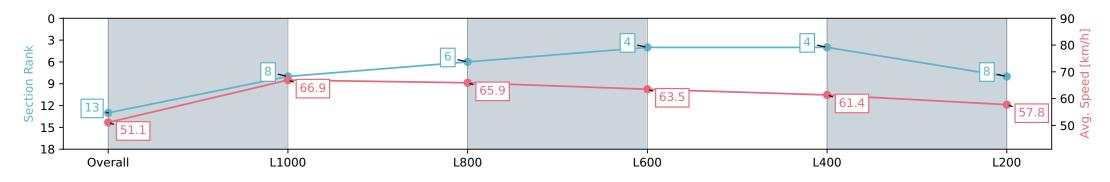


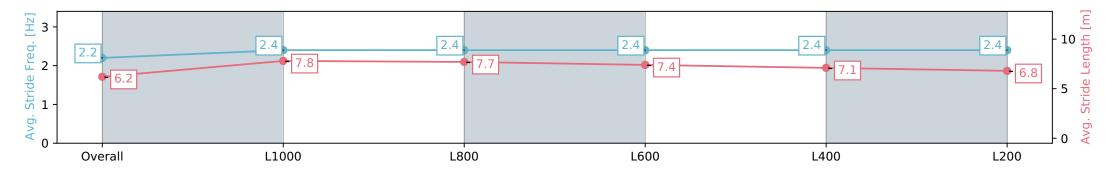
Report Created: Sat 11 May 2024 17:13:47 GMT+10 (Note: Timing is based on positional data)

- [] Ranking at each section and finish
- -:--- No data available at this section
- NA No data available

Page 14/17

Horse/Jockey Name	RUBAN	MOS/Jacob Opperman		Morphettville SA - Professional			
-inish Rank 13		The second se	Race 8: The	Race 8: The Sportsbet Goodwood - 1200m			
Fastest Section Time (Section)0:10.76 (L1000)			11 May 2024 - 4:02PM		Morphettville		
Top Speed [km/h] (Section) 67.7 (Overall)		RACINGSA	CINGSA Track Rating: Good 4, Weather: Fine, Rail Position: +4m Entire,				
Race State	Finished			. .	Sectional 605m		
Section	Overall	L1000	L800	L600	L400	L200	
Section Times	1:11.16 [13] (0:14.10)	0:57.06 [8] (0:10.76)	0:46.30 [6] (0:10.87)	0:35.43 [4] (0:11.25)	0:24.18 [4] (0:11.71)	0:12.47 [8] (0:12.47)	
Average Speed [km/h]	51.1	66.9	65.9	63.5	61.4	57.8	
Top Speed [km/h]	67.0	67.7	67.5	65.2	62.8	61.6	
Avg. Dist. to Rail [m]	1.1	0.2	1.0	1.4	0.6	0.6	
Avg. Stride Freq. [Hz]	2.2	2.4	2.4	2.4	2.4	2.4	
Avg. Stride Length [m]	6.2	7.8	7.7	7.4	7.1	6.8	





Report Created: Sat 11 May 2024 17:13:50 GMT+10 (Note: Timing is based on positional data)

[] Ranking at each section and finish

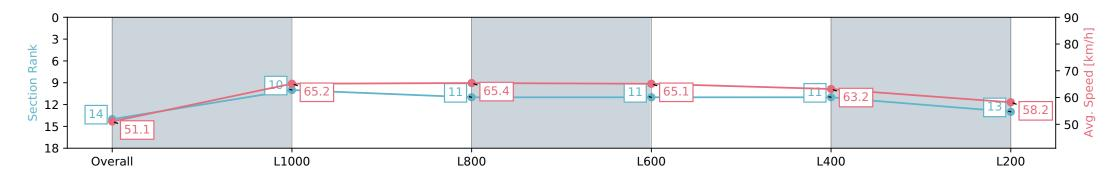
-:--- No data available at this section

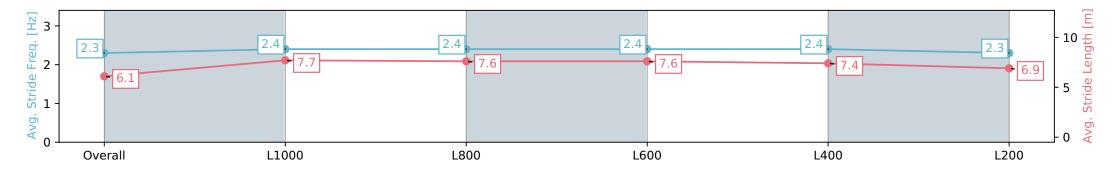
NA No data available



Page 15/17

Horse/Jockey Name	EXTR	EMELY LUCKY/Jake Toeroek		Morphettville SA - Professional				
Finish Rank 14			Race 8: The	Race 8: The Sportsbet Goodwood - 1200m				
Fastest Section Time (Section)0:11.04 (L1000)		4 (L1000)	The second se	1	11 May 2024 - 4:02PM			
Top Speed [km/h] (Section) 66.4 (Overall)		RACINGSA		Track Rating: Good 4, Weather: Fine, Rail Position: +4m Entire,				
Race State	Finished			č ,	Sectional 605m			
Section	Overall	L1000	L800	L600	L400	L200		
Section Times	1:11.25 [14] (0:14.12)	0:57.13 [10] (0:11.04)	0:46.09 [11] (0:11.07)	0:35.02 [11] (0:11.17)	0:23.85 [11] (0:11.47)	0:12.38 [13] (0:12.38)		
Average Speed [km/h]	51.1	65.2	65.4	65.1	63.2	58.2		
Top Speed [km/h]	66.4	66.2	66.1	65.5	64.8	61.3		
Avg. Dist. to Rail [m]	3.6	2.3	1.7	2.0	5.2	7.2		
Avg. Stride Freq. [Hz]	2.3	2.4	2.4	2.4	2.4	2.3		
Avg. Stride Length [m]	6.1	7.7	7.6	7.6	7.4	6.9		





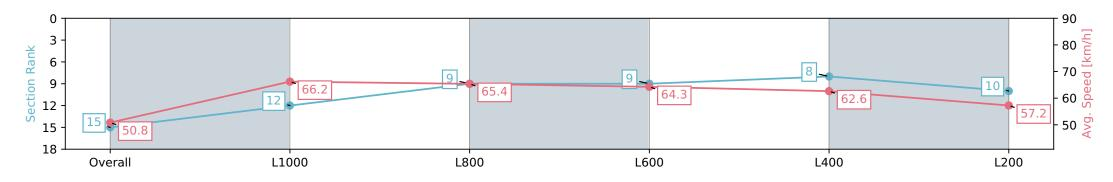
Report Created: Sat 11 May 2024 17:13:52 GMT+10 (Note: Timing is based on positional data)

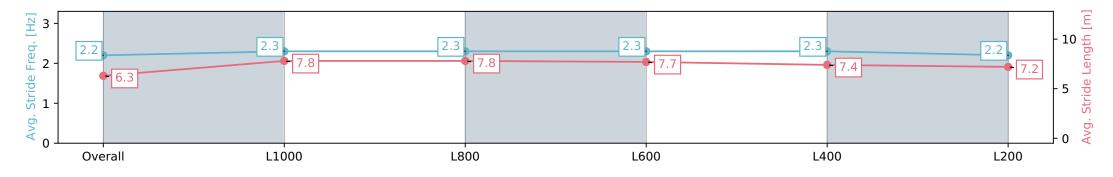
- [] Ranking at each section and finish
- -:--- No data available at this section
- NA No data available



Page 16/17

Horse/Jockey Name KARACASU/Jason Holder				Morphettville SA - Professional			
Finish Rank 15			Race 8: The	Race 8: The Sportsbet Goodwood - 1200m 11 May 2024 - 4:02PM			
Fastest Section Time (Section)0:10.89 (L1000)		The	1				
Top Speed [km/h] (Section)	68.1 (C	Overall)	RACINGSA	Track Rating: Good 4,	Track Rating: Good 4, Weather: Fine, Rail Position: +4m Entire,		
Race State Finished				. .	Sectional 605m		
Section	Overall	L1000	L800	L600	L400	L200	
Section Times	1:11.34 [15] (0:14.18)	0:57.16 [12] (0:10.89)	0:46.27 [9] (0:10.97)	0:35.30 [9] (0:11.19)	0:24.11 [8] (0:11.56)	0:12.55 [10] (0:12.55)	
Average Speed [km/h]	50.8	66.2	65.4	64.3	62.6	57.2	
Top Speed [km/h]	65.6	68.1	67.3	65.7	63.6	61.8	
Avg. Dist. to Rail [m]	2.5	0.3	0.7	0.6	3.5	4.6	
Avg. Stride Freq. [Hz]	2.2	2.3	2.3	2.3	2.3	2.2	
Avg. Stride Length [m]	6.3	7.8	7.8	7.7	7.4	7.2	





Report Created: Sat 11 May 2024 17:13:54 GMT+10 (Note: Timing is based on positional data)

- Ranking at each section and finish []
- No data available at this section -:--.--
- No data available NA

