



20 April 2024 - 4:57PM

### Track Rating: Good 4, Weather: Fine, Rail Position: True

Section Field Time	es						Overall 1:23.05 (0:13.51)	L1200 1:09.54 (0:11.11)	L1000 0:58.43 (0:11.22)	L800 0:47.21 (0:11.37)	L600 0:35.84 (0:11.68)	L400 0:24.16 (0:11.83)	
Position	#	Horse/Jockey	Barrier	Top Speed [km/h]	Fastest Section	First 400m							Distance Travelled From Winner [m]
1	15	JAZZ AFFAIR	8	65.9	0:11.15	0:25.20	1:23.05	1:09.00 [9]	0:57.85 [10]	0:46.49 [9]	0:35.15 [8]	0:23.52 [9]	
		Jacob Opperman		1400-1200	1200-1000		(0:14.05)	(0:11.15)	(0:11.36)	(0:11.34)	(0:11.63)	(0:11.55)	
2	5	EASY CAMPESE	18	66.4	0:10.95	0:24.69	1:23.35	1:09.61 [3]	0:58.66 [2]	0:47.35 [2]	0:36.01 [2]	0:24.44 [2]	+1
		Alana Livesey		1200-1000	1200-1000		(0:13.74)	(0:10.95)	(0:11.31)	(0:11.34)	(0:11.56)	(0:11.81)	
3	7	MARACOURT	7	65.9	0:11.14	0:25.15	1:23.43	1:09.42 [7]	0:58.28 [9]	0:46.95 [7]	0:35.71 [6]	0:24.11 [6]	-3
		Jessica Eaton		1400-1200	1200-1000		(0:14.01)	(0:11.14)	(0:11.33)	(0:11.24)	(0:11.60)	(0:11.70)	
4	2	TEXAN WINDSTORM	11	65.6	0:11.10	0:24.69	1:23.47	1:09.88 [2]	0:58.78 [3]	0:47.34 [3]	0:35.98 [4]	0:24.31 [5]	-1
		Rochelle Milnes		1400-1200	1200-1000		(0:13.59)	(0:11.10)	(0:11.44)	(0:11.36)	(0:11.67)	(0:11.82)	
5	14	HAMSLETTE	2	66.7	0:11.10	0:24.92	1:23.63	1:09.81 [5]	0:58.71 [6]	0:47.45 [4]	0:36.15 [3]	0:24.52 [4]	-3
		Callan Murray		1400-1200	1200-1000		(0:13.82)	(0:11.10)	(0:11.26)	(0:11.30)	(0:11.63)	(0:11.95)	
6	10	THE BRILL BUILDING	9	65.9	0:11.23	0:25.50	1:23.74	1:09.47 [12]	0:58.24 [13]	0:46.82 [13]	0:35.54 [13]	0:24.02 [12]	+6
		Lachlan Neindorf		1400-1200	1200-1000		(0:14.27)	(0:11.23)	(0:11.42)	(0:11.28)	(0:11.52)	(0:11.78)	
7	3	BALLON D'OR	13	66.3	0:11.05	0:25.14	1:23.82	1:09.73 [10]	0:58.68 [8]	0:47.18 [10]	0:35.79 [11]	0:24.19 [11]	+9
		Todd Pannell		1400-1200	1200-1000		(0:14.09)	(0:11.05)	(0:11.50)	(0:11.39)	(0:11.60)	(0:11.72)	
8	8	THREE RINGS	17	67.9	0:10.81	0:24.76	1:23.87	1:09.92 [6]	0:59.11 [4]	0:47.68 [5]	0:36.36 [5]	0:24.78 [3]	+3
		Emily Finnegan		1400-1200	1200-1000		(0:13.95)	(0:10.81)	(0:11.43)	(0:11.32)	(0:11.57)	(0:12.00)	
9	4	ANJOPIN	5	67.4	0:11.10	0:25.39	1:23.99	1:09.70 [13]	0:58.60 [12]	0:47.28 [11]	0:36.01 [10]	0:24.42 [10]	-5
		John Kissick		1400-1200	1200-1000		(0:14.28)	(0:11.10)	(0:11.32)	(0:11.27)	(0:11.59)	(0:11.84)	
10	13	BELLALIQUE	12	66.2	0:11.10	0:25.11	1:24.00	1:09.99 [8]	0:58.89 [7]	0:47.46 [8]	0:36.07 [9]	0:24.53 [7]	+3
		Jake Toeroek		1400-1200	1200-1000		(0:14.01)	(0:11.10)	(0:11.43)	(0:11.39)	(0:11.54)	(0:11.88)	

#### Scratched: Dantela (#9), San Lucido (#16), Flyway (#17), Flambard (#18)

Report Created: Sat 20 April 2024 17:56:46 GMT+10 (Note: Timing is based on positional data)

- Position in running at each section and finish #
- -:--- No data available at this section
- NA No data available

[]

**DNF** Did not finish **DNT** Did not track

Saddle cloth number



Page 1/18





20 April 2024 - 4:57PM

#### Track Rating: Good 4, Weather: Fine, Rail Position: True

Section Field Time	es						Overall 1:23.05 (0:13.51)	L1200 1:09.54 (0:11.11)	L1000 0:58.43 (0:11.22)	L800 0:47.21 (0:11.37)	L600 0:35.84 (0:11.68)	L400 0:24.16 (0:11.83)	
Position	#	Horse/Jockey	Barrier	Top Speed [km/h]	Fastest Section	First 400m							Distance Travelled From Winner [m]
11	6	RISING LEGEND	1	68.4	0:11.10	0:24.61	1:24.01	1:10.50 [1]	0:59.40 [1]	0:48.18 [1]	0:36.81 [1]	0:25.13 [1]	+0
		Jason Holder		1400-1200	1200-1000		(0:13.51)	(0:11.10)	(0:11.22)	(0:11.37)	(0:11.68)	(0:12.10)	
12	12	ZERO INN	4	67.6	0:11.09	0:24.91	1:24.40	1:10.58 [4]	0:59.49 [5]	0:48.13 [6]	0:36.59 [7]	0:24.88 [8]	+11
		Anna Jordsjo		800-600	1200-1000		(0:13.82)	(0:11.09)	(0:11.36)	(0:11.54)	(0:11.71)	(0:11.88)	
13	11	SMOOTH SAILING	10	69.0	0:11.08	0:25.25	1:24.50	1:10.33 [11]	0:59.25 [11]	0:47.78 [12]	0:36.41 [12]	0:24.77 [13]	+6
		Caitlin Jones		600-400	1200-1000		(0:14.17)	(0:11.08)	(0:11.47)	(0:11.37)	(0:11.64)	(0:11.96)	
14	1	HIGH 'N' DRY	3	65.2	0:11.27	0:25.57	1:24.90	1:10.59 [14]	0:59.32 [14]	0:47.73 [14]	0:36.41 [14]	0:24.86 [14]	+0
		Liam Riordan		1000-800	1200-1000		(0:14.31)	(0:11.27)	(0:11.59)	(0:11.32)	(0:11.55)	(0:11.93)	

Scratched: Dantela (#9), San Lucido (#16), Flyway (#17), Flambard (#18)

Report Created: Sat 20 April 2024 17:56:46 GMT+10 (Note: Timing is based on positional data)

#

[] Position in running at each section and finish

-:--- No data available at this section

NA No data available

**DNF** Did not finish

DNT Did not track

Saddle cloth number



Page 2/18





20 April 2024 - 4:57PM

## Track Rating: Good 4, Weather: Fine, Rail Position: True

					•		-				
Section Field Time	es						L200 0:12.33 (0:12.33)				
Position	#	Horse/Jockey	Barrier	Top Speed [km/h]	Fastest Section	First 400m		Margin			Dis Travel Win
1	15	JAZZ AFFAIR	8	65.9	0:11.15	0:25.20	0:11.97 [6]	1:23.05			
		Jacob Opperman		1400-1200	1200-1000		(0:11.97)				
2	5	EASY CAMPESE	18	66.4	0:10.95	0:24.69	0:12.63 [1]	0.3L			
		Alana Livesey		1200-1000	1200-1000		(0:12.63)				
3	7	MARACOURT	7	65.9	0:11.14	0:25.15	0:12.41 [4]	0.08L			
		Jessica Eaton		1400-1200	1200-1000		(0:12.41)				
4	2	TEXAN WINDSTORM	11	65.6	0:11.10	0:24.69	0:12.49 [2]	0.04L			
		Rochelle Milnes		1400-1200	1200-1000		(0:12.49)				
5	14	HAMSLETTE	2	66.7	0:11.10	0:24.92	0:12.57 [5]	0.16L			
		Callan Murray		1400-1200	1200-1000		(0:12.56)				
6	10	THE BRILL BUILDING	9	65.9	0:11.23	0:25.50	0:12.24 [12]	0.11L			4
		Lachlan Neindorf		1400-1200	1200-1000		(0:12.24)				
7	3	BALLON D'OR	13	66.3	0:11.05	0:25.14	0:12.47 [9]	0.08L			4
		Todd Pannell		1400-1200	1200-1000		(0:12.47)				
8	8	THREE RINGS	17	67.9	0:10.81	0:24.76	0:12.78 [7]	0.05L			4
		Emily Finnegan		1400-1200	1200-1000		(0:12.78)				
9	4	ANJOPIN	5	67.4	0:11.10	0:25.39	0:12.58 [11]	0.12L			
		John Kissick		1400-1200	1200-1000		(0:12.57)				
10	13	BELLALIQUE	12	66.2	0:11.10	0:25.11	0:12.65 [8]	0.01L			-
		Jake Toeroek		1400-1200	1200-1000		(0:12.65)				

#### Scratched: Dantela (#9), San Lucido (#16), Flyway (#17), Flambard (#18)

Report Created: Sat 20 April 2024 17:56:46 GMT+10 (Note: Timing is based on positional data)

Position in running at each section and finish # Saddle cloth number

-:--- No data available at this section

NA No data available

[]

**DNF** Did not finish **DNT** Did not track

Page 3/18





20 April 2024 - 4:57PM

## Track Rating: Good 4, Weather: Fine, Rail Position: True

Section Field Time	es						L200 0:12.33 (0:12.33)				
Position	#	Horse/Jockey	Barrier	Top Speed [km/h]	Fastest Section	First 400m		Margin			Distance Travelled From Winner [m]
11	6	RISING LEGEND	1	68.4	0:11.10	0:24.61	0:13.03 [3]	0.01L			+0
		Jason Holder		1400-1200	1200-1000		(0:13.03)				
12	12	ZERO INN	4	67.6	0:11.09	0:24.91	0:13.00 [10]	0.39L			+11
		Anna Jordsjo		800-600	1200-1000		(0:13.00)				
13	11	SMOOTH SAILING	10	69.0	0:11.08	0:25.25	0:12.81 [13]	0.1L			+6
		Caitlin Jones		600-400	1200-1000		(0:12.81)				
14	1	HIGH 'N' DRY	3	65.2	0:11.27	0:25.57	0:12.93 [14]	0.4L			+0
		Liam Riordan		1000-800	1200-1000		(0:12.93)				

#### Scratched: Dantela (#9), San Lucido (#16), Flyway (#17), Flambard (#18)

Report Created: Sat 20 April 2024 17:56:46 GMT+10 (Note: Timing is based on positional data)

#

- [] Position in running at each section and finish
- -:--- No data available at this section
- NA No data available

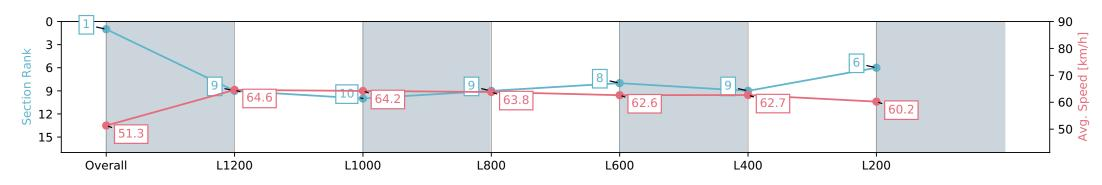
DNF Did not finish

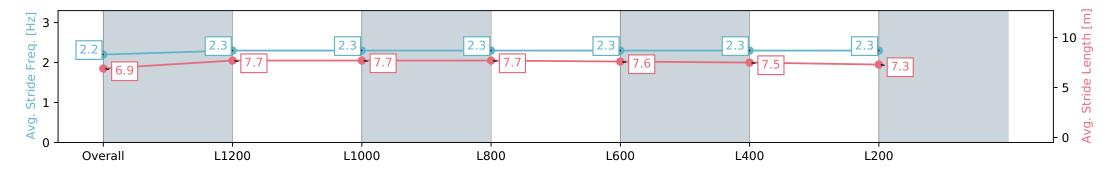
DNT Did not track

Saddle cloth number



Background shading for faster Horse/Jockey Name	st section	JAZZ AFFAIR/Jacob Opperman	ı	Morphettville Parks SA - Professional						
Finish Rank		1		See and the second seco	Race 10: Sportsbet Adelaide					
Fastest Section Time (Section)		0:11.15 (L1200)		The second second	May 11th) Hcp (Heat of Adelaid	le in Autumn Series) - 1400m				
Top Speed [km/h] (Section)		65.9 (Overall)		RACINGSA	20 April 2024	4 - 4:57PM	Morphettville			
Race State		Finished			Track Rating: Good 4, Weath	er: Fine, Rail Position: True				
Section	Overall	L1200	L1000	L800	L600	L400	L200			
Section Times	1:23.05 [1] (0:14.05)	1:09.00 [9] (0:11.15)	0:57.85 [10] (0:11.36)	0:46.49 [9] (0:11.34)	0:35.15 [8] (0:11.63)	0:23.52 [9] (0:11.55)	0:11.97 [6] (0:11.97)			
Average Speed [km/h]	51.3	64.6	64.2	63.8	62.6	62.7	60.2			
Top Speed [km/h]	64.0	65.9	65.9	64.5	63.1	63.4	62.6			
Avg. Dist. to Rail [m]	6.5	2.4	2.5	2.4	2.1	3.8	7.2			
Avg. Stride Freq. [Hz]	2.2	2.3	2.3	2.3	2.3	2.3	2.3			
Avg. Stride Length [m]	6.9	7.7	7.7	7.7	7.6	7.5	7.3			





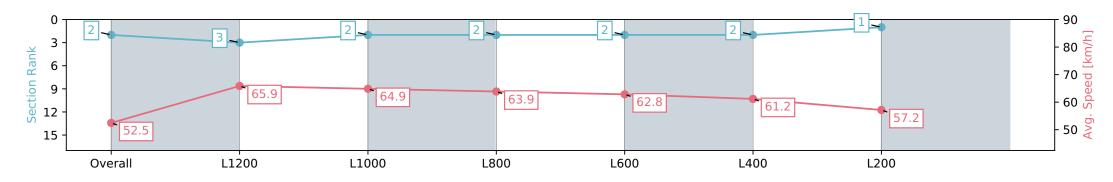
Report Created: Sat 20 April 2024 17:56:50 GMT+10 (Note: Timing is based on positional data)

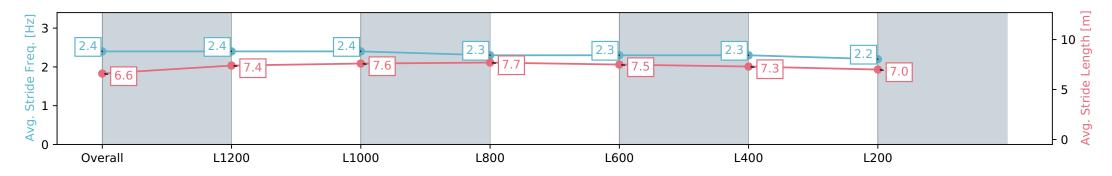
[] Ranking at each section and finish

-:--- No data available at this section



Horse/Jockey Name EASY CAMPESE/Alana Livesey				Morphettville Parks SA - Professional						
Finish Rank		2				Racing Carnival (April 27th-				
Fastest Section Time (Section)		0:10.95 (L1200)		Ma	ay 11th) Hcp (Heat of Adelaid					
Top Speed [km/h] (Section)		66.4 (L1200)		RACINGSA	20 April 202	4 - 4:57PM	Morphettville			
Race State		Finished			Track Rating: Good 4, Weather: Fine, Rail Position: True					
Section	Overall	L1200	L1000	L800	L600	L400	L200			
Section Times	1:23.35 [2] (0:13.74)	1:09.61 [3] (0:10.95)	0:58.66 [2] (0:11.31)	0:47.35 [2] (0:11.34)	0:36.01 [2] (0:11.56)	0:24.44 [2] (0:11.81)	0:12.63 [1] (0:12.63)			
Average Speed [km/h]	52.5	65.9	64.9	63.9	62.8	61.2	57.2			
Top Speed [km/h]	65.7	66.3	66.4	64.8	63.6	62.7	61.9			
Avg. Dist. to Rail [m]	10.4	4.2	3.6	2.5	1.8	2.9	4.5			
Avg. Stride Freq. [Hz]	2.4	2.4	2.4	2.3	2.3	2.3	2.2			
Avg. Stride Length [m]	6.6	7.4	7.6	7.7	7.5	7.3	7.0			





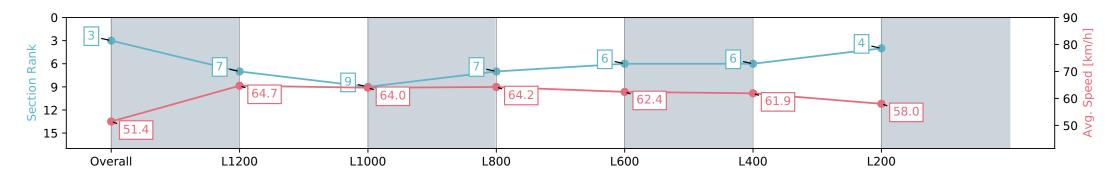
Report Created: Sat 20 April 2024 17:56:53 GMT+10 (Note: Timing is based on positional data)

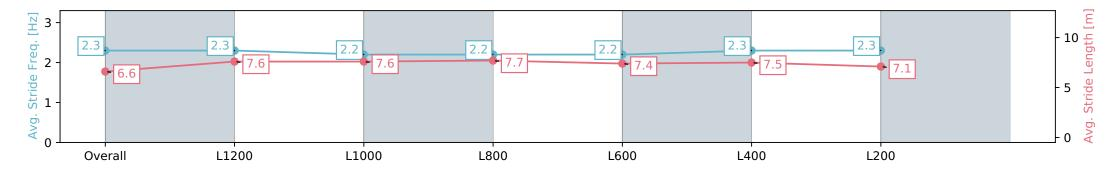
[] Ranking at each section and finish

-:--- No data available at this section



Horse/Jockey Name MARACOURT/Jessica Eaton				Morphettville Parks SA - Professional					
Finish Rank		3			Race 10: Sportsbet Adelaide				
Fastest Section Time (Section)		0:11.14 (L1200)		m. S	May 11th) Hcp (Heat of Adelaic				
Top Speed [km/h] (Section)		65.9 (Overall)		RACINGSA	20 April 202	4 - 4:57PM	Morphettville		
Race State		Finished			Track Rating: Good 4, Weath	•			
Section	Overall	L1200	L1000	L800	L600	L400	L200		
Section Times	1:23.43 [3] (0:14.01)	1:09.42 [7] (0:11.14)	0:58.28 [9] (0:11.33)	0:46.95 [7] (0:11.24)	0:35.71 [6] (0:11.60)	0:24.11 [6] (0:11.70)	0:12.41 [4] (0:12.41)		
Average Speed [km/h]	51.4	64.7	64.0	64.2	62.4	61.9	58.0		
Top Speed [km/h]	65.3	65.9	64.9	65.2	63.6	62.4	61.8		
Avg. Dist. to Rail [m]	5.9	2.1	1.6	1.2	1.1	3.4	7.3		
Avg. Stride Freq. [Hz]	2.3	2.3	2.2	2.2	2.2	2.3	2.3		
Avg. Stride Length [m]	6.6	7.6	7.6	7.7	7.4	7.5	7.1		





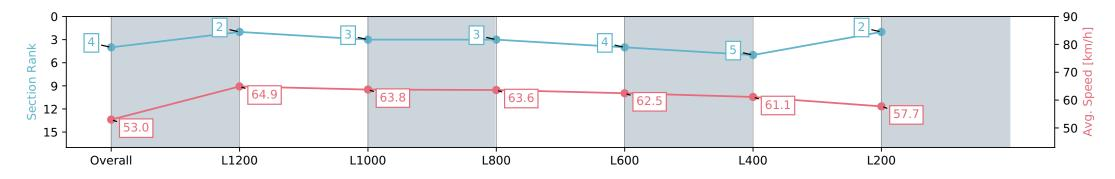
Report Created: Sat 20 April 2024 17:56:56 GMT+10 (Note: Timing is based on positional data)

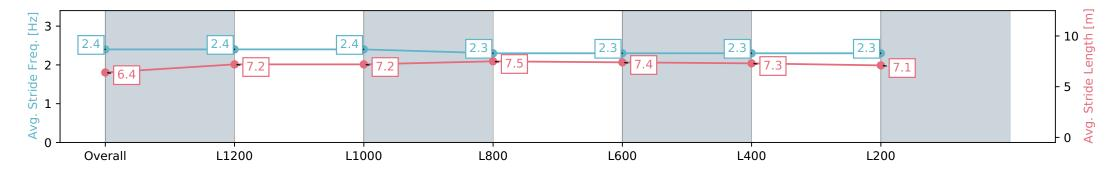
[] Ranking at each section and finish

-:--- No data available at this section



Horse/Jockey Name TEXAN WINDSTORM/Rochelle Milnes			lle Milnes	Morphettville Parks SA - Professional					
Finish Rank	4				Race 10: Sportsbet Adelaide F				
Fastest Section Time (Section)	0	:11.10 (L1200)		The so	May 11th) Hcp (Heat of Adelaid	e in Autumn Series) - 1400m			
Top Speed [km/h] (Section)	6	65.6 (Overall)		RACINGSA	20 April 2024	Morphettville			
Race State	F	inished			Track Rating: Good 4, Weather: Fine, Rail Position: True				
Section	Overall	L1200	L1000	L800	L600	L400	L200		
Section Times	1:23.47 [4] (0:13.59)	1:09.88 [2] (0:11.10)	0:58.78 [3] (0:11.44)	0:47.34 [3] (0:11.36)	0:35.98 [4] (0:11.67)	0:24.31 [5] (0:11.82)	0:12.49 [2] (0:12.49)		
Average Speed [km/h]	53.0	64.9	63.8	63.6	62.5	61.1	57.7		
Top Speed [km/h]	65.3	65.6	65.0	64.8	64.0	62.9	60.8		
Avg. Dist. to Rail [m]	7.2	3.1	2.6	2.1	1.8	2.7	5.3		
Avg. Stride Freq. [Hz]	2.4	2.4	2.4	2.3	2.3	2.3	2.3		
Avg. Stride Length [m]	6.4	7.2	7.2	7.5	7.4	7.3	7.1		





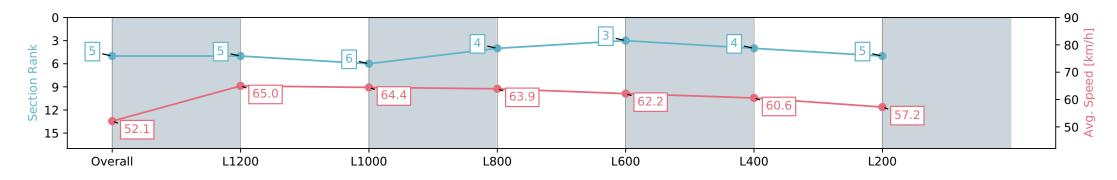
Report Created: Sat 20 April 2024 17:56:59 GMT+10 (Note: Timing is based on positional data)

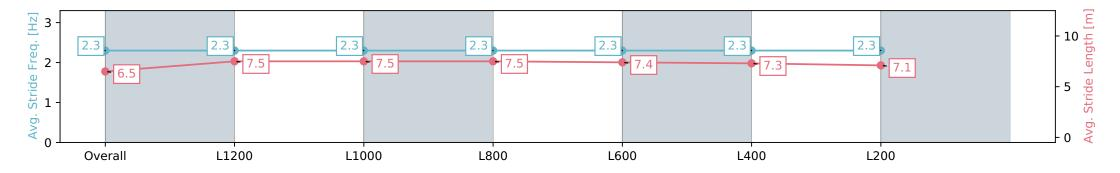
[] Ranking at each section and finish

-:--- No data available at this section



Horse/Jockey Name				Morphettville Parks SA - Professional					
Finish Rank	!	5			Race 10: Sportsbet Adelaide				
Fastest Section Time (Section)		0:11.10 (L1200)		m	May 11th) Hcp (Heat of Adelaid	le in Autumn Series) - 1400m			
Top Speed [km/h] (Section)		66.7 (Overall)		RACINGSA	20 April 2024	4 - 4:57PM	Morphettville		
Race State	I	Finished			Track Rating: Good 4, Weath	-			
Section	Overall	L1200	L1000	L800	L600	L400	L200		
Section Times	1:23.63 [5] (0:13.82)	1:09.81 [5] (0:11.10)	0:58.71 [6] (0:11.26)	0:47.45 [4] (0:11.30)	0:36.15 [3] (0:11.63)	0:24.52 [4] (0:11.95)	0:12.57 [5] (0:12.56)		
Average Speed [km/h]	52.1	65.0	64.4	63.9	62.2	60.6	57.2		
Top Speed [km/h]	66.2	66.7	65.4	65.5	63.6	61.9	59.5		
Avg. Dist. to Rail [m]	3.1	1.8	1.7	1.4	1.2	1.5	2.7		
Avg. Stride Freq. [Hz]	2.3	2.3	2.3	2.3	2.3	2.3	2.3		
Avg. Stride Length [m]	6.5	7.5	7.5	7.5	7.4	7.3	7.1		





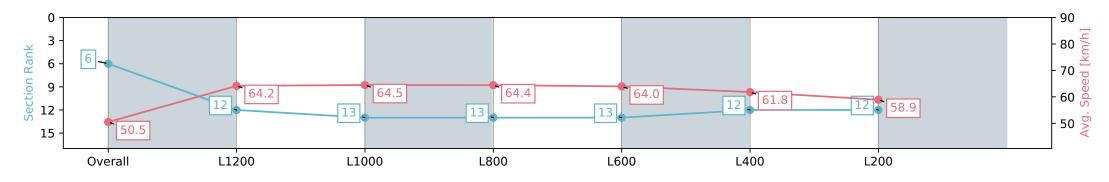
Report Created: Sat 20 April 2024 17:57:03 GMT+10 (Note: Timing is based on positional data)

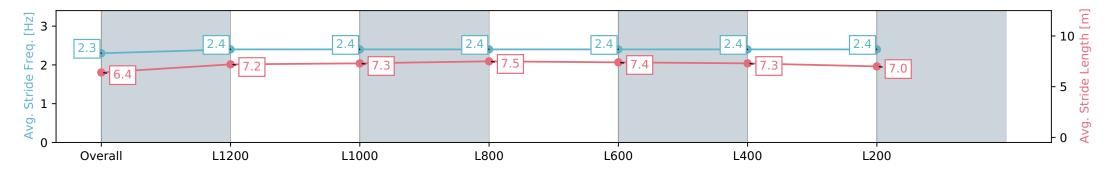
[] Ranking at each section and finish

-:--- No data available at this section



Horse/Jockey Name THE BRILL BUILDING/Lachlan Neindorf			Morphettville Parks SA - Professional				
Finish Rank	e	3			Race 10: Sportsbet Adelaide I		
Fastest Section Time (Section)	C	):11.23 (L1200)		m	May 11th) Hcp (Heat of Adelaid	e in Autumn Series) - 1400m	
Top Speed [km/h] (Section)	e	65.9 (Overall)		RACINGSA	20 April 2024	I - 4:57PM	Morphettville
Race State	F	Finished			Track Rating: Good 4, Weathe	-	
Section	Overall	L1200	L1000	L800	L600	L400	L200
Section Times	1:23.74 [6] (0:14.27)	1:09.47 [12] (0:11.23)	0:58.24 [13] (0:11.42)	0:46.82 [13] (0:11.28)	0:35.54 [13] (0:11.52)	0:24.02 [12] (0:11.78)	0:12.24 [12] (0:12.24)
Average Speed [km/h]	50.5	64.2	64.5	64.4	64.0	61.8	58.9
Top Speed [km/h]	65.3	65.9	65.7	65.4	64.9	63.5	61.4
Avg. Dist. to Rail [m]	6.9	3.5	4.1	4.3	4.1	7.1	11.3
Avg. Stride Freq. [Hz]	2.3	2.4	2.4	2.4	2.4	2.4	2.4
Avg. Stride Length [m]	6.4	7.2	7.3	7.5	7.4	7.3	7.0





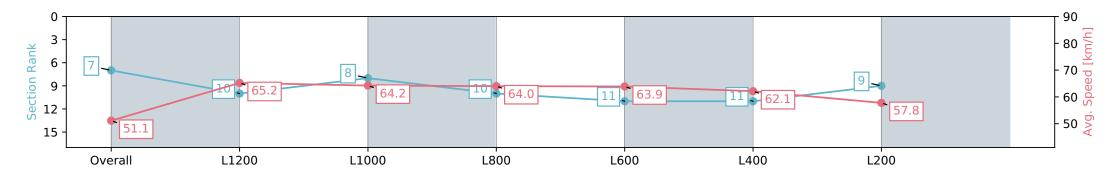
Report Created: Sat 20 April 2024 17:57:06 GMT+10 (Note: Timing is based on positional data)

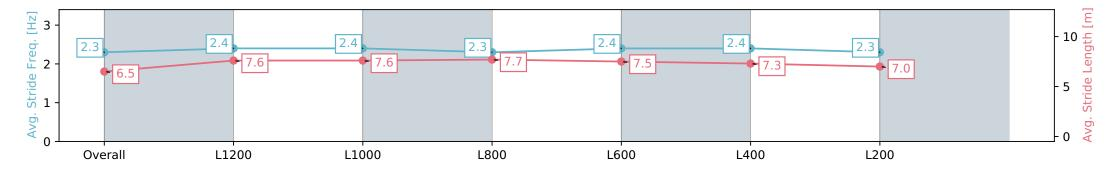
[] Ranking at each section and finish

-:--- No data available at this section



Horse/Jockey Name BALLON D'OR/Todd Pannell				Morphettville Parks SA - Professional					
Finish Rank	7	7				Racing Carnival (April 27th-			
Fastest Section Time (Section)	(	):11.05 (L1200)		Ma	ay 11th) Hcp (Heat of Adelaid				
Top Speed [km/h] (Section)	6	66.3 (Overall)		RACINGSA	20 April 202	4 - 4:57PM	Morphettville		
Race State		Finished			Track Rating: Good 4, Weath	•			
Section	Overall	L1200	L1000	L800	L600	L400	L200		
Section Times	1:23.82 [7] (0:14.09)	1:09.73 [10] (0:11.05)	0:58.68 [8] (0:11.50)	0:47.18 [10] (0:11.39)	0:35.79 [11] (0:11.60)	0:24.19 [11] (0:11.72)	0:12.47 [9] (0:12.47)		
Average Speed [km/h]	51.1	65.2	64.2	64.0	63.9	62.1	57.8		
Top Speed [km/h]	64.9	66.3	65.4	65.1	65.2	63.1	60.8		
Avg. Dist. to Rail [m]	9.9	5.0	5.1	5.3	5.0	6.7	9.7		
Avg. Stride Freq. [Hz]	2.3	2.4	2.4	2.3	2.4	2.4	2.3		
Avg. Stride Length [m]	6.5	7.6	7.6	7.7	7.5	7.3	7.0		





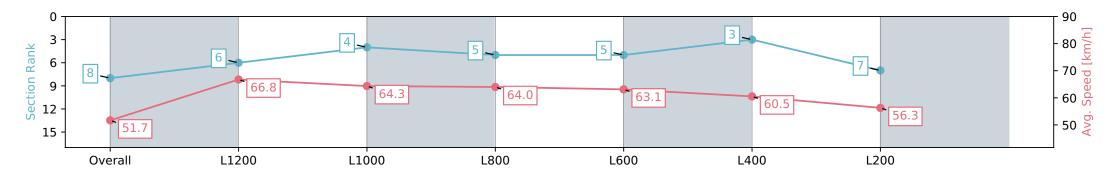
Report Created: Sat 20 April 2024 17:57:09 GMT+10 (Note: Timing is based on positional data)

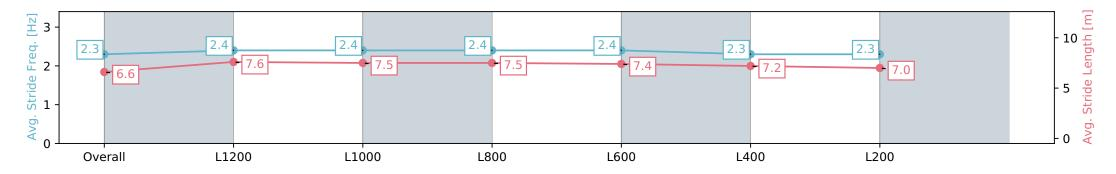
[] Ranking at each section and finish

-:--- No data available at this section



Horse/Jockey Name THREE RINGS/Emily Finnegan				Morphettville Parks SA - Professional					
Finish Rank	8	8			Race 10: Sportsbet Adelaide				
Fastest Section Time (Section)		0:10.81 (L1200)		The So	May 11th) Hcp (Heat of Adelaid	le in Autumn Series) - 1400m			
Top Speed [km/h] (Section)	(	67.9 (Overall)		RACINGSA	20 April 2024	4 - 4:57PM	Morphettville		
Race State		Finished			Track Rating: Good 4, Weath				
Section	Overall	L1200	L1000	L800	L600	L400	L200		
Section Times	1:23.87 [8] (0:13.95)	1:09.92 [6] (0:10.81)	0:59.11 [4] (0:11.43)	0:47.68 [5] (0:11.32)	0:36.36 [5] (0:11.57)	0:24.78 [3] (0:12.00)	0:12.78 [7] (0:12.78)		
Average Speed [km/h]	51.7	66.8	64.3	64.0	63.1	60.5	56.3		
Top Speed [km/h]	66.6	67.9	66.5	66.4	65.0	62.0	60.0		
Avg. Dist. to Rail [m]	10.4	4.8	3.9	3.5	2.6	3.7	5.6		
Avg. Stride Freq. [Hz]	2.3	2.4	2.4	2.4	2.4	2.3	2.3		
Avg. Stride Length [m]	6.6	7.6	7.5	7.5	7.4	7.2	7.0		





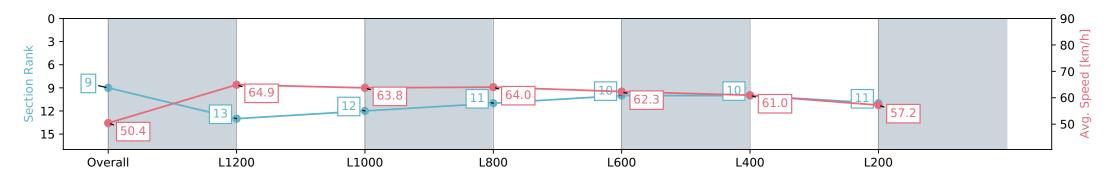
Report Created: Sat 20 April 2024 17:57:12 GMT+10 (Note: Timing is based on positional data)

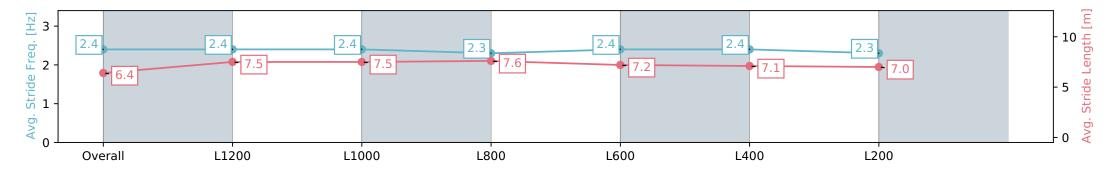
[] Ranking at each section and finish

-:--- No data available at this section



Horse/Jockey Name ANJOPIN/John Kissick			Morphettville Parks SA - Professional				
Finish Rank		9			Race 10: Sportsbet Adelaide Racing Carnival (April 27th- May 11th) Hcp (Heat of Adelaide in Autumn Series) - 1400m 20 April 2024 - 4:57PM Track Rating: Good 4, Weather: Fine, Rail Position: True		
Fastest Section Time (Section)		0:11.10 (L1200)		The second se			
Top Speed [km/h] (Section)		67.4 (Overall)		RACINGSA			
Race State Finis		inished					
Section	Overall	L1200	L1000	L800	L600	L400	L200
Section Times	1:23.99 [9] (0:14.28)	1:09.70 [13] (0:11.10)	0:58.60 [12] (0:11.32)	0:47.28 [11] (0:11.27)	0:36.01 [10] (0:11.59)	0:24.42 [10] (0:11.84)	0:12.58 [11] (0:12.57)
Average Speed [km/h]	50.4	64.9	63.8	64.0	62.3	61.0	57.2
Top Speed [km/h]	67.4	67.3	65.2	65.1	64.8	63.9	61.8
Avg. Dist. to Rail [m]	2.1	0.3	0.8	1.3	0.6	1.2	2.3
Avg. Stride Freq. [Hz]	2.4	2.4	2.4	2.3	2.4	2.4	2.3
Avg. Stride Length [m]	6.4	7.5	7.5	7.6	7.2	7.1	7.0





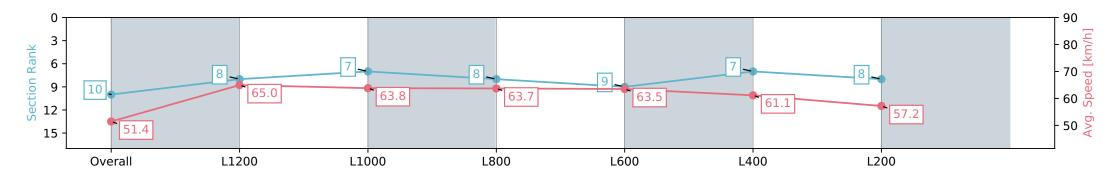
Report Created: Sat 20 April 2024 17:57:16 GMT+10 (Note: Timing is based on positional data)

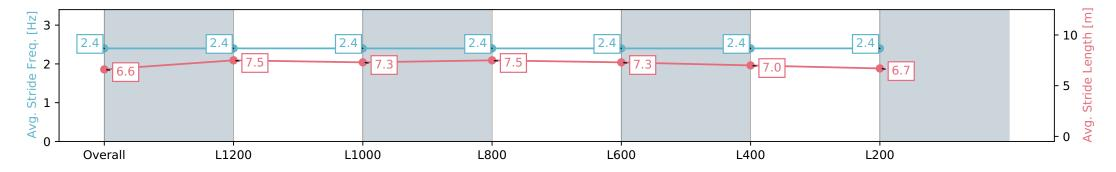
[] Ranking at each section and finish

-:--- No data available at this section



Horse/Jockey Name BELLALIQUE/Jake Toeroek					Morphettville Parks	SA - Professional	
Finish Rank 10			Race 10: Sportsbet Adelaide Racing Carnival (April 27th-				
Fastest Section Time (Section)	astest Section Time (Section) 0:11.10 (L1200)		m s	May 11th) Hcp (Heat of Adelaid			
Top Speed [km/h] (Section)	6	6.2 (Overall)		RACINGSA	20 April 2024	Morphettville	
Race State	Finished			Track Rating: Good 4, Weather: Fine, Rail Position: True			
Section	Overall	L1200	L1000	L800	L600	L400	L200
Section Times	1:24.00 [10] (0:14.01)	1:09.99 [8] (0:11.10)	0:58.89 [7] (0:11.43)	0:47.46 [8] (0:11.39)	0:36.07 [9] (0:11.54)	0:24.53 [7] (0:11.88)	0:12.65 [8] (0:12.65)
Average Speed [km/h]	51.4	65.0	63.8	63.7	63.5	61.1	57.2
Top Speed [km/h]	65.7	66.2	64.7	64.5	64.3	63.8	61.7
Avg. Dist. to Rail [m]	7.5	2.6	2.8	3.2	3.1	7.0	8.8
Avg. Stride Freq. [Hz]	2.4	2.4	2.4	2.4	2.4	2.4	2.4
Avg. Stride Length [m]	6.6	7.5	7.3	7.5	7.3	7.0	6.7





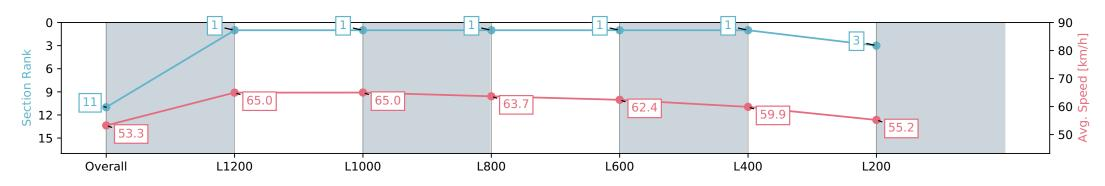
Report Created: Sat 20 April 2024 17:57:19 GMT+10 (Note: Timing is based on positional data)

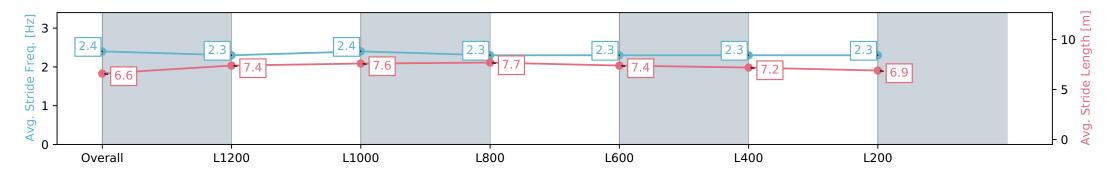
[] Ranking at each section and finish

-:--- No data available at this section



Horse/Jockey Name RISING LEGEND/Jason Holder			Morphettville Parks SA - Professional				
Finish Rank 11		See and the second seco	Race 10: Sportsbet Adelaide Racing Carnival (April 27th-				
Fastest Section Time (Section) 0:11.10 (L12		0:11.10 (L1200)		m	May 11th) Hcp (Heat of Adelaide in Autumn Series) - 1400m		
Top Speed [km/h] (Section) 68.4 (Overall)		RACINGSA	20 April 202	Morphettville			
Race State	Race State Finished			Track Rating: Good 4, Weather: Fine, Rail Position: True			
Section	Overall	L1200	L1000	L800	L600	L400	L200
Section Times	1:24.01 [11] (0:13.51)	1:10.50 [1] (0:11.10)	0:59.40 [1] (0:11.22)	0:48.18 [1] (0:11.37)	0:36.81 [1] (0:11.68)	0:25.13 [1] (0:12.10)	0:13.03 [3] (0:13.03)
Average Speed [km/h]	53.3	65.0	65.0	63.7	62.4	59.9	55.2
Top Speed [km/h]	68.4	66.2	66.3	64.3	63.2	61.5	58.6
Avg. Dist. to Rail [m]	2.1	2.1	2.5	2.4	2.1	3.3	4.4
Avg. Stride Freq. [Hz]	2.4	2.3	2.4	2.3	2.3	2.3	2.3
Avg. Stride Length [m]	6.6	7.4	7.6	7.7	7.4	7.2	6.9





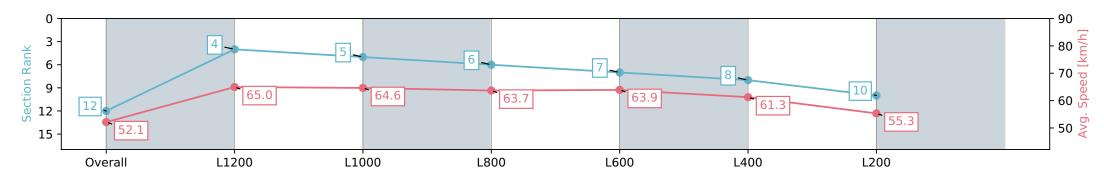
Report Created: Sat 20 April 2024 17:57:22 GMT+10 (Note: Timing is based on positional data)

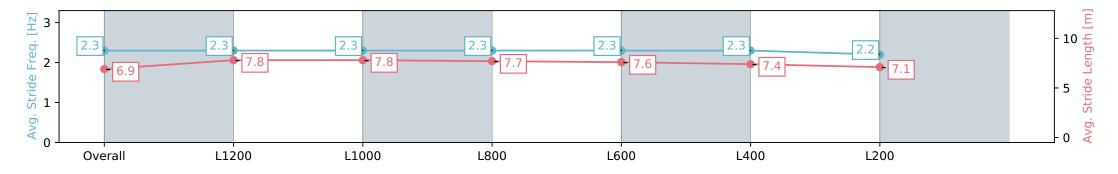
[] Ranking at each section and finish

-:--- No data available at this section



Horse/Jockey Name		ZERO INN/Anna Jordsjo			Morphettville Parks SA - Professional		
Finish Rank 12				Race 10: Sportsbet Adelaide Racing Carnival (April 27th-			
Fastest Section Time (Section)0:11.0		0:11.09 (L1200)		m	May 11th) Hcp (Heat of Adelaide in Autumn Series) - 1400m		Morphettvi
Top Speed [km/h] (Section) 6		67.6 (L800)		RACINGSA	20 April 2024 - 4:57PM		
Race State		Finished			Track Rating: Good 4, Weath		
Section	Overall	L1200	L1000	L800	L600	L400	L200
Section Times	1:24.40 [12] (0:13.82)	1:10.58 [4] (0:11.09)	0:59.49 [5] (0:11.36)	0:48.13 [6] (0:11.54)	0:36.59 [7] (0:11.71)	0:24.88 [8] (0:11.88)	0:13.00 [10] (0:13.00)
Average Speed [km/h]	52.1	65.0	64.6	63.7	63.9	61.3	55.3
Top Speed [km/h]	65.2	65.9	65.9	65.0	67.6	63.0	59.5
Avg. Dist. to Rail [m]	4.3	3.3	3.8	6.4	6.7	5.3	7.7
Avg. Stride Freq. [Hz]	2.3	2.3	2.3	2.3	2.3	2.3	2.2
Avg. Stride Length [m]	6.9	7.8	7.8	7.7	7.6	7.4	7.1





Report Created: Sat 20 April 2024 17:57:25 GMT+10 (Note: Timing is based on positional data)

Ranking at each section and finish []

No data available at this section -:--.--

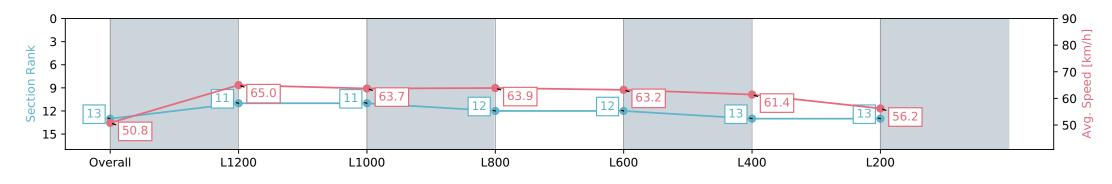
No data available NA

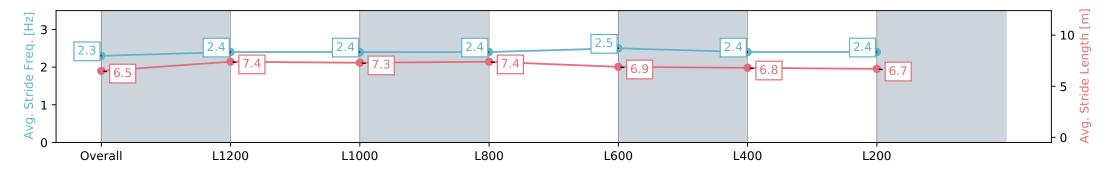






Horse/Jockey Name SMOOTH SAILING/Caitlin Jones				Morphettville Parks SA - Professional			
Finish Rank 13			Race 10: Sportsbet Adelaide Racing Carnival (April 27th-				
Fastest Section Time (Section)	Fastest Section Time (Section)0:11.08 (L1200)		m	May 11th) Hcp (Heat of Adelaide in Autumn Series) - 1400m			
Top Speed [km/h] (Section)	69	.0 (L600)		RACINGSA	20 April 2024	Morphettville	
Race State	Finished			Track Rating: Good 4, Weather: Fine, Rail Position: True			
Section	Overall	L1200	L1000	L800	L600	L400	L200
Section Times	1:24.50 [13] (0:14.17)	1:10.33 [11] (0:11.08)	0:59.25 [11] (0:11.47)	0:47.78 [12] (0:11.37)	0:36.41 [12] (0:11.64)	0:24.77 [13] (0:11.96)	0:12.81 [13] (0:12.81)
Average Speed [km/h]	50.8	65.0	63.7	63.9	63.2	61.4	56.2
Top Speed [km/h]	65.7	67.5	66.3	64.7	67.0	69.0	59.9
Avg. Dist. to Rail [m]	6.4	2.5	2.8	4.2	5.1	5.8	6.4
Avg. Stride Freq. [Hz]	2.3	2.4	2.4	2.4	2.5	2.4	2.4
Avg. Stride Length [m]	6.5	7.4	7.3	7.4	6.9	6.8	6.7





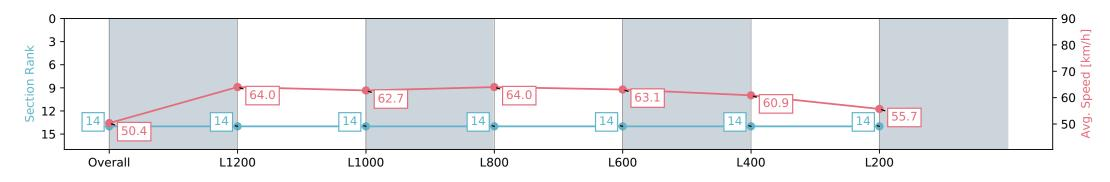
Report Created: Sat 20 April 2024 17:57:28 GMT+10 (Note: Timing is based on positional data)

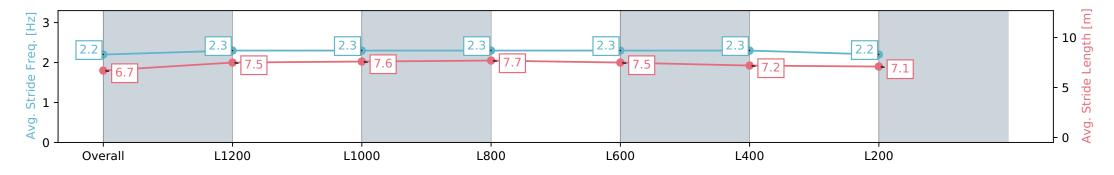
[] Ranking at each section and finish

-:--- No data available at this section



Horse/Jockey Name HIGH 'N' DRY/Liam Riordan			Morphettville Parks SA - Professional				
Finish Rank 14			Race 10: Sportsbet Adelaide Racing Carnival (April 27th-				
Fastest Section Time (Section)0:11.27		0:11.27 (L1200)		N N	May 11th) Hcp (Heat of Adelaide in Autumn Series) - 1400m		Morphettville
Top Speed [km/h] (Section)	Top Speed [km/h] (Section) 65.2 (L1000)		RACINGSA	20 April 202			
Race State	ce State Finished			Track Rating: Good 4, Weather: Fine, Rail Position: True			
Section	Overall	L1200	L1000	L800	L600	L400	L200
Section Times	1:24.90 [14] (0:14.31)	1:10.59 [14] (0:11.27)	0:59.32 [14] (0:11.59)	0:47.73 [14] (0:11.32)	0:36.41 [14] (0:11.55)	0:24.86 [14] (0:11.93)	0:12.93 [14] (0:12.93)
Average Speed [km/h]	50.4	64.0	62.7	64.0	63.1	60.9	55.7
Top Speed [km/h]	64.3	65.1	65.2	65.2	64.4	62.3	59.2
Avg. Dist. to Rail [m]	4.1	1.7	2.1	3.0	2.2	6.6	11.8
Avg. Stride Freq. [Hz]	2.2	2.3	2.3	2.3	2.3	2.3	2.2
Avg. Stride Length [m]	6.7	7.5	7.6	7.7	7.5	7.2	7.1





Report Created: Sat 20 April 2024 17:57:32 GMT+10 (Note: Timing is based on positional data)

[] Ranking at each section and finish

-:--- No data available at this section

