

## Morphettville Parks SA Race 9: Sportsbet Bet With Mates Handicap (Heat of Festival State Sprint Series) - 1250m



20 April 2024 - 4:51PM

## Track Rating: Good 4, Weather: Fine, Rail Position: True

Section Field Tim	es						Overall 1:13.51 (0:16.24)	L1000 0:57.27 (0:11.12)	L800 0:46.14 (0:11.11)	L600 0:35.03 (0:11.41)	L400 0:23.62 (0:11.53)	L200 0:12.10 (0:12.10)		
Position	#	Horse/Jockey	Barrier	Top Speed [km/h]	Fastest Section	First 400m							Margin	Distance Travelled From Winner [m]
1	6	SWEETENED	2	65.9	0:11.12	0:25.02	1:13.52	0:56.92 [5]	0:45.66 [4]	0:34.54 [4]	0:23.27 [4]	0:11.97 [2]	1:13.52	
		Todd Pannell		1000-800	1000-800		(0:16.59)	(0:11.26)	(0:11.12)	(0:11.27)	(0:11.30)	(0:11.97)		
2	17	COSTLESS	4	67.9	0:11.11	0:24.56	1:13.54	0:57.29 [1]	0:46.17 [1]	0:35.06 [1]	0:23.65 [1]	0:12.12 [1]	0.02L	-1
		Stacey Metcalfe		1200-1000	1000-800		(0:16.24)	(0:11.12)	(0:11.11)	(0:11.41)	(0:11.53)	(0:12.12)		
3	9	SIXTEEN REASONS	9	67.4	0:11.08	0:25.28	1:13.63	0:56.94 [7]	0:45.56 [7]	0:34.41 [7]	0:23.33 [6]	0:12.05 [3]	0.09L	+7
		Jake Toeroek		800-600	800-600		(0:16.69)	(0:11.38)	(0:11.15)	(0:11.08)	(0:11.28)	(0:12.05)		
4	16	TRES BELLE	5	66.6	0:11.10	0:25.48	1:13.66	0:56.76 [8]	0:45.39 [9]	0:34.29 [9]	0:23.02 [9]	0:11.81 [6]	0.03L	+2
		Alana Livesey	1	600-400	1000-800		(0:16.90)	(0:11.37)	(0:11.10)	(0:11.27)	(0:11.21)	(0:11.81)		
5	7	EXALTED DAME	3	66.7	0:11.09	0:25.32	1:13.75	0:56.84 [9]	0:45.60 [8]	0:34.51 [8]	0:23.27 [8]	0:11.85 [8]	0.09L	+2
		Jason Holder		1000-800	1000-800		(0:16.91)	(0:11.24)	(0:11.09)	(0:11.24)	(0:11.42)	(0:11.85)		
6	8	FANCIFY	7	67.3	0:11.19	0:25.08	1:13.81	0:57.31 [4]	0:45.91 [5]	0:34.72 [5]	0:23.53 [5]	0:12.16 [4]	0.06L	+7
		Jessica Eaton		1200-1000	1000-800		(0:16.50)	(0:11.40)	(0:11.19)	(0:11.19)	(0:11.37)	(0:12.16)	1	
7	11	CHIPSON	12	67.2	0:11.00	0:25.77	1:13.95	0:56.72 [13]	0:45.23 [13]	0:34.23 [13]	0:23.18 [11]	0:11.88 [9]	0.14L	+1
		Jacob Opperman		1000-800	1000-800		(0:17.22)	(0:11.49)	(0:11.00)	(0:11.05)	(0:11.30)	(0:11.88)		
8	5	STARLITE VALLEY	14	66.4	0:11.23	0:24.94	1:13.98	0:57.62 [3]	0:46.29 [3]	0:35.02 [3]	0:23.79 [3]	0:12.31 [5]	0.03L	+5
		Caitlin Jones		1200-1000	800-600		(0:16.36)	(0:11.33)	(0:11.27)	(0:11.23)	(0:11.48)	(0:12.31)	1	
9	4	BUBBLE OVER	10	67.3	0:11.08	0:25.64	1:13.99	0:56.72 [14]	0:45.48 [11]	0:34.38 [11]	0:23.30 [10]	0:11.91 [10]	0.01L	+3
		Alana Kelly		800-600	800-600		(0:17.26)	(0:11.24)	(0:11.10)	(0:11.08)	(0:11.39)	(0:11.91)		
10	10	TOP HONOURS	1	65.1	0:11.18	0:25.19	1:14.24	0:57.59 [6]	0:46.26 [6]	0:35.08 [6]	0:23.77 [7]	0:12.16 [11]	0.25L	+0
		Liam Riordan		1200-1000	1000-800		(0:16.65)	(0:11.33)	(0:11.18)	(0:11.31)	(0:11.61)	(0:12.16)		

#### Scratched: Pegasi (#2), Jilladora (#14), Jonquest (#15)

Report Created: Mon 22 April 2024 16:15:13 GMT+10 (Note: Timing is based on positional data)

#

[] Position in running at each section and finish

-:--- No data available at this section

NA No data available

Background shading for fastest section

DNF Did not finish

**DNT** Did not track

Saddle cloth number

Page 1/16



# Morphettville Parks SA Race 9: Sportsbet Bet With Mates Handicap (Heat of Festival State Sprint Series) - 1250m



20 April 2024 - 4:51PM

## Track Rating: Good 4, Weather: Fine, Rail Position: True

Section Field Time	es						Overall 1:13.51 (0:16.24)	L1000 0:57.27 (0:11.12)	L800 0:46.14 (0:11.11)	L600 0:35.03 (0:11.41)	L400 0:23.62 (0:11.53)	L200 0:12.10 (0:12.10)		
Position	#	Horse/Jockey	Barrier	Top Speed [km/h]	Fastest Section	First 400m							Margin	Distance Travelled From Winner [m]
11	13	IRISH MIST	6	66.6	0:11.15	0:24.68	1:14.36	0:58.00 [2]	0:46.84 [2]	0:35.69 [2]	0:24.28 [2]	0:12.49 [7]	0.12L	+3
		Teagan Voorham		1200-1000	1000-800		(0:16.35)	(0:11.16)	(0:11.15)	(0:11.41)	(0:11.79)	(0:12.49)		
12	1	HOPON HARRY	8	66.9	0:11.13	0:25.54	1:14.56	0:57.60 [10]	0:46.12 [10]	0:34.99 [10]	0:23.73 [12]	0:12.26 [12]	0.2L	+9
		Nichola Yuen		800-600	1000-800		(0:16.95)	(0:11.48)	(0:11.13)	(0:11.26)	(0:11.47)	(0:12.26)		
13	3	TEST THE LAW	11	66.1	0:11.10	0:25.77	1:14.74	0:57.67 [11]	0:46.15 [12]	0:35.05 [12]	0:23.90 [13]	0:12.32 [13]	0.18L	+7
		Anna Jordsjo		800-600	1000-800		(0:17.07)	(0:11.52)	(0:11.10)	(0:11.15)	(0:11.57)	(0:12.32)		
14	12	ICHIBANSAN	13	64.8	0:11.25	0:26.06	1:18.18	1:01.03 [12]	0:49.16 [14]	0:37.91 [14]	0:26.38 [14]	0:13.91 [14]	3.44L	+5
		Lachlan Neindorf		1000-800	1000-800		(0:17.14)	(0:11.87)	(0:11.25)	(0:11.53)	(0:12.47)	(0:13.91)		

Scratched: Pegasi (#2), Jilladora (#14), Jonquest (#15)

Report Created: Mon 22 April 2024 16:15:13 GMT+10 (Note: Timing is based on positional data)

[] Position in running at each section and finish

-:--- No data available at this section

NA No data available

Background shading for fastest section

# Saddle cloth number DNF Did not finish

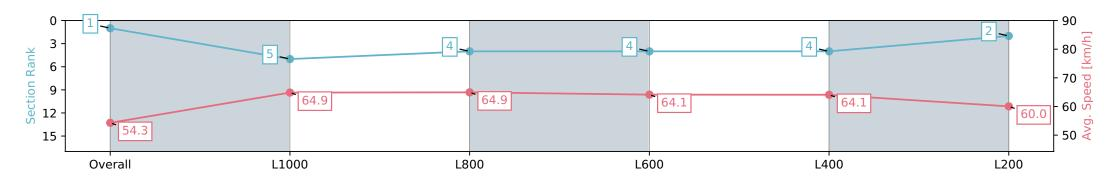
DNT Did not track

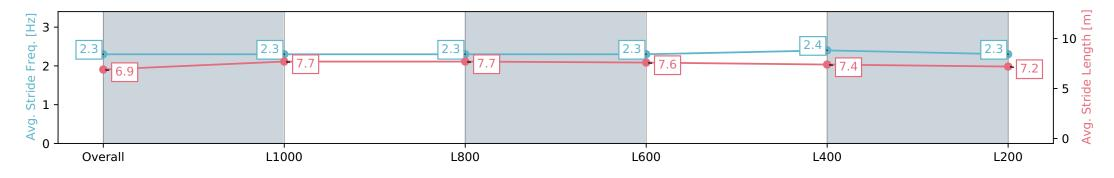


Page 2/16



Horse/Jockey Name SWEETENED/Todd Pannell			Morphettvi	lle Parks SA - Professional			
Finish Rank	1				t Bet With Mates Handicap (Heat of		
Fastest Section Time (Section)	0:11.12	2 (L1000)	The second s	Festival S	Morphettville		
Top Speed [km/h] (Section)	65.9 (L	.1000)	RACINGSA	RACING <b>SA</b> 20 April 2024 - 4:51PM			
Race State	Finish	ed		Track Rating: Goo			
Section	Overall	L1000	L800	L600	L400	L200	
Section Times	1:13.51 [1] (0:16.59)	0:56.92 [5] (0:11.26)	0:45.66 [4] (0:11.12)	0:34.54 [4] (0:11.27)	0:23.27 [4] (0:11.30)	0:11.97 [2] (0:11.97)	
Average Speed [km/h]	54.3	64.9	64.9	64.1	64.1	60.0	
Top Speed [km/h]	65.1	65.5	65.9	65.2	64.5	62.9	
Avg. Dist. to Rail [m]	2.9	2.7	1.6	1.0	3.0	5.8	
Avg. Stride Freq. [Hz]	2.3	2.3	2.3	2.3	2.4	2.3	
Avg. Stride Length [m]	6.9	7.7	7.7	7.6	7.4	7.2	





Report Created: Mon 22 April 2024 16:15:16 GMT+10 (Note: Timing is based on positional data)

[] Ranking at each section and finish

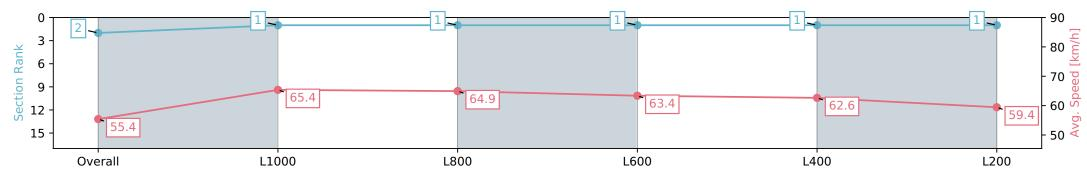
-:--- No data available at this section

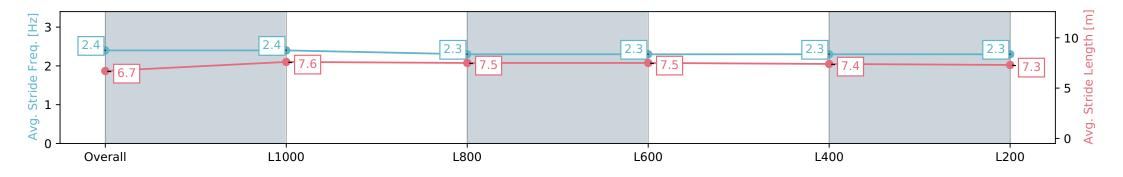
NA No data available



Page 3/16

Horse/Jockey Name COSTLESS/Stacey Metcalfe				Morphettville Parks SA - Professional				
Finish Rank	2			Race 9: Sportsbet Bet With Mates Handicap (Heat of				
Fastest Section Time (Section)	0:11.11	L (L1000)	The second s	Festival	Morphettville			
Top Speed [km/h] (Section)	67.9 (C	Overall)	RACINGSA	:	20 April 2024 - 4:51PM			
Race State	Finish	Finished		Track Rating: Go				
Section	Overall	L1000	L800	L600	L400	L200		
Section Times	1:13.53 [2] (0:16.24)	0:57.29 [1] (0:11.12)	0:46.17 [1] (0:11.11)	0:35.06 [1] (0:11.41)	0:23.65 [1] (0:11.53)	0:12.12 [1] (0:12.12)		
Average Speed [km/h]	55.4	65.4	64.9	63.4	62.6	59.4		
Top Speed [km/h]	67.9	67.9	65.7	64.3	63.5	61.9		
Avg. Dist. to Rail [m]	3.7	1.6	1.3	1.0	2.1	4.4		
Avg. Stride Freq. [Hz]	2.4	2.4	2.3	2.3	2.3	2.3		
Avg. Stride Length [m]	6.7	7.6	7.5	7.5	7.4	7.3		





Report Created: Mon 22 April 2024 16:15:19 GMT+10 (Note: Timing is based on positional data)

[] Ranking at each section and finish

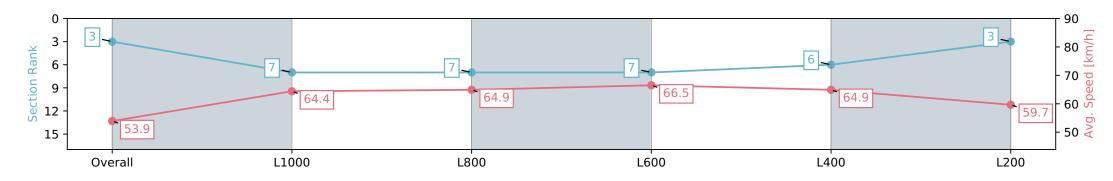
-:--- No data available at this section

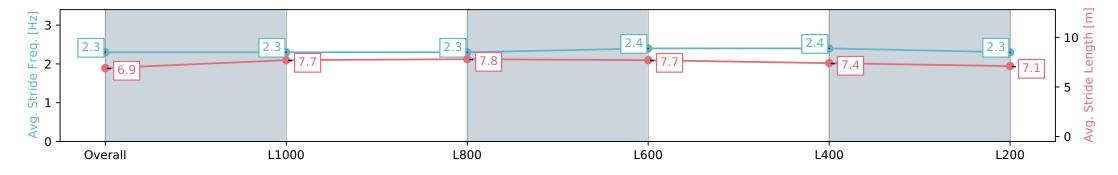
NA No data available



Page 4/16

Horse/Jockey Name	-			Morphettvi			
Finish Rank	3				t Bet With Mates Handicap (Heat of		
Fastest Section Time (Section)		08 (L800)	The second se	Festival S	Festival State Sprint Series) - 1250m		
Top Speed [km/h] (Section)		(L800)	RACINGSA	RACING <b>SA</b> 20 April 2024 - 4:51PM		Morphettville	
Race State		Finished		Track Rating: Goo			
Section	Overall	L1000	L800	L600	L400	L200	
Section Times	1:13.63 [3] (0:16.69)	0:56.94 [7] (0:11.38)	0:45.56 [7] (0:11.15)	0:34.41 [7] (0:11.08)	0:23.33 [6] (0:11.28)	0:12.05 [3] (0:12.05)	
Average Speed [km/h]	53.9	64.4	64.9	66.5	64.9	59.7	
Top Speed [km/h]	64.9	65.1	66.6	67.4	66.9	63.1	
Avg. Dist. to Rail [m]	6.4	3.2	2.9	4.3	7.6	9.7	
Avg. Stride Freq. [Hz]	2.3	2.3	2.3	2.4	2.4	2.3	
Avg. Stride Length [m]	6.9	7.7	7.8	7.7	7.4	7.1	



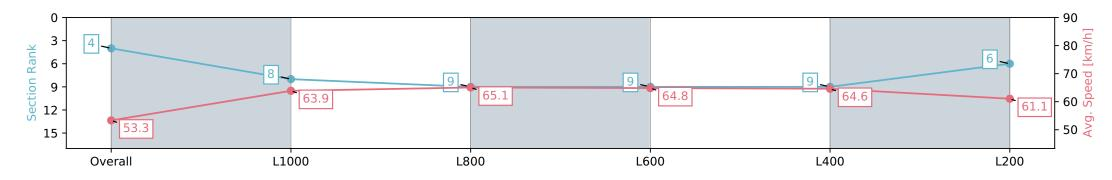


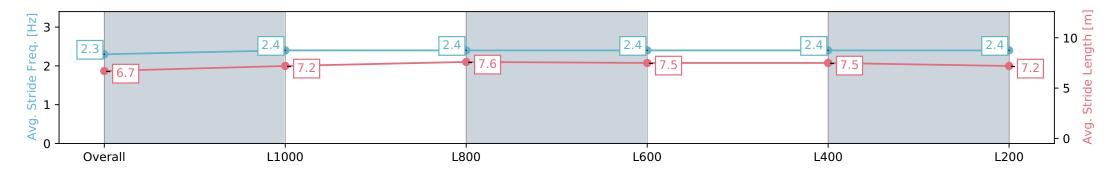
Report Created: Mon 22 April 2024 16:15:22 GMT+10 (Note: Timing is based on positional data)

- [] Ranking at each section and finish
- -:--- No data available at this section
- NA No data available



Horse/Jockey Name	orse/Jockey Name TRES BELLE/Alana Livesey			Morphettville Parks SA - Professional				
Finish Rank	4				t Bet With Mates Handicap (Heat of			
Fastest Section Time (Section)	0:11.10	) (L1000)	the second s	Festival S	Morphettville			
Top Speed [km/h] (Section)	66.6 (L	600)	RACINGSA	2	20 April 2024 - 4:51PM			
Race State	Finish	ed		Track Rating: Goo				
Section	Overall	L1000	L800	L600	L400	L200		
Section Times	1:13.66 [4] (0:16.90)	0:56.76 [8] (0:11.37)	0:45.39 [9] (0:11.10)	0:34.29 [9] (0:11.27)	0:23.02 [9] (0:11.21)	0:11.81 [6] (0:11.81)		
Average Speed [km/h]	53.3	63.9	65.1	64.8	64.6	61.1		
Top Speed [km/h]	65.2	65.2	65.9	66.2	66.6	64.0		
Avg. Dist. to Rail [m]	3.6	1.7	1.6	2.6	5.1	10.3		
Avg. Stride Freq. [Hz]	2.3	2.4	2.4	2.4	2.4	2.4		
Avg. Stride Length [m]	6.7	7.2	7.6	7.5	7.5	7.2		



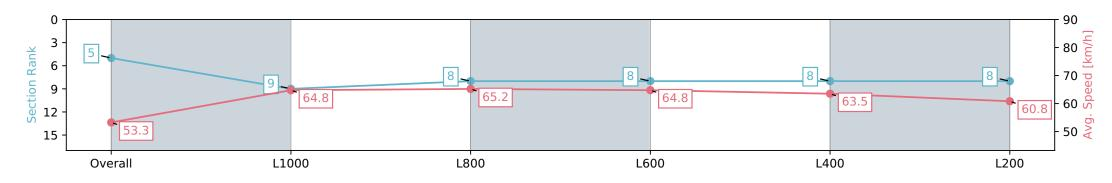


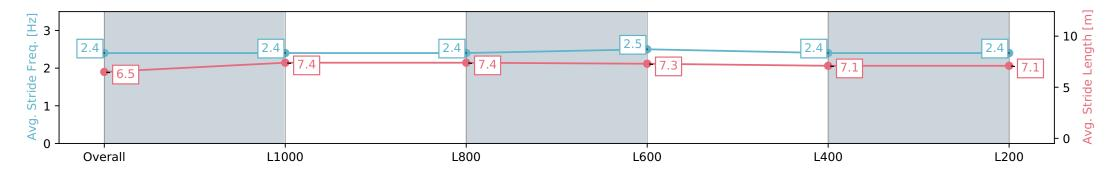
Report Created: Mon 22 April 2024 16:15:25 GMT+10 (Note: Timing is based on positional data)

- [] Ranking at each section and finish
- -:--.- No data available at this section
- NA No data available



Horse/Jockey Name EXALTED DAME/Jason Holder			Morphettv	ille Parks SA - Professional			
Finish Rank	5		A A A A A A A A A A A A A A A A A A A	Race 9: Sportsbet Bet With Mates Handicap (Heat of			
Fastest Section Time (Section)		9 (L1000)	The second	Festival			
Top Speed [km/h] (Section)	66.7 (l	_1000)	RACINGSA		Morphettville		
Race State	Finish	ed		Track Rating: Go			
Section	Overall	L1000	L800	L600	L400	L200	
Section Times	1:13.75 [5] (0:16.91)	0:56.84 [9] (0:11.24)	0:45.60 [8] (0:11.09)	0:34.51 [8] (0:11.24)	0:23.27 [8] (0:11.42)	0:11.85 [8] (0:11.85)	
Average Speed [km/h]	53.3	64.8	65.2	64.8	63.5	60.8	
Top Speed [km/h]	65.7	65.5	66.7	65.5	64.6	64.7	
Avg. Dist. to Rail [m]	2.8	2.3	2.4	2.1	4.4	4.5	
Avg. Stride Freq. [Hz]	2.4	2.4	2.4	2.5	2.4	2.4	
Avg. Stride Length [m]	6.5	7.4	7.4	7.3	7.1	7.1	





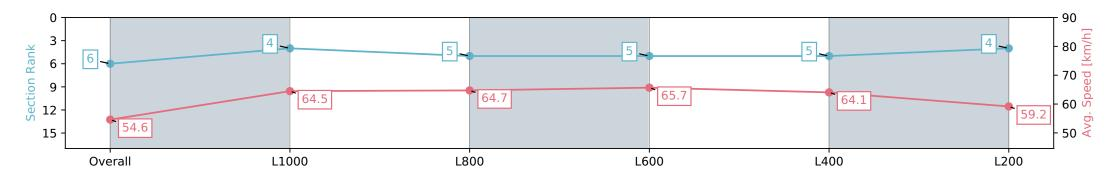
Report Created: Mon 22 April 2024 16:15:28 GMT+10 (Note: Timing is based on positional data)

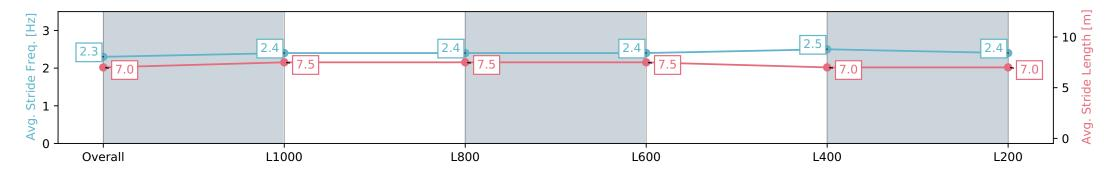
- Ranking at each section and finish []
- No data available at this section -:--.--
- No data available NA



Page 7/16

Horse/Jockey Name	-				lle Parks SA - Professional		
Finish Rank	6				Race 9: Sportsbet Bet With Mates Handicap (Heat of		
Fastest Section Time (Section)	0:11.19	) (L1000)	The second s	Festival S	Festival State Sprint Series) - 1250m		
Top Speed [km/h] (Section)	67.3 (C	overall)	RACINGSA	2	20 April 2024 - 4:51PM		
Race State	Finishe	ed		Track Rating: Goo			
Section	Overall	L1000	L800	L600	L400	L200	
Section Times	1:13.81 [6] (0:16.50)	0:57.31 [4] (0:11.40)	0:45.91 [5] (0:11.19)	0:34.72 [5] (0:11.19)	0:23.53 [5] (0:11.37)	0:12.16 [4] (0:12.16)	
Average Speed [km/h]	54.6	64.5	64.7	65.7	64.1	59.2	
Top Speed [km/h]	67.3	66.4	65.9	66.9	65.2	63.9	
Avg. Dist. to Rail [m]	6.2	3.9	3.1	3.5	5.6	8.0	
Avg. Stride Freq. [Hz]	2.3	2.4	2.4	2.4	2.5	2.4	
Avg. Stride Length [m]	7.0	7.5	7.5	7.5	7.0	7.0	





Report Created: Mon 22 April 2024 16:15:30 GMT+10 (Note: Timing is based on positional data)

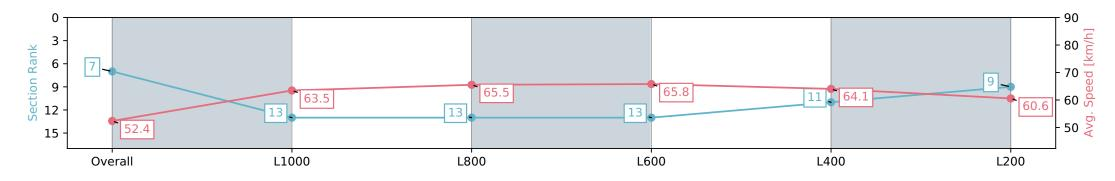
[] Ranking at each section and finish

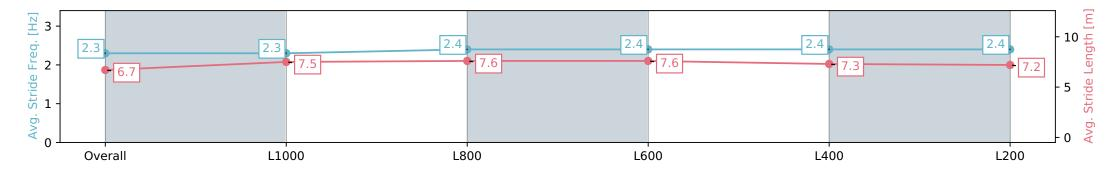
-:--- No data available at this section

NA No data available



Horse/Jockey Name	CHIPS	ON/Jacob Opperman		Morphettvi	ille Parks SA - Professional		
Finish Rank	Finish Rank 7			Race 9: Sportsbet Bet With Mates Handicap (Heat of			
Fastest Section Time (Section)	0:11.00	) (L1000)	The second	Festival S			
Top Speed [km/h] (Section)	67.2 (L	.1000)	RACINGSA	2	Morphettville		
Race State	Finish	Finished		Track Rating: Goo			
Section	Overall	L1000	L800	L600	L400	L200	
Section Times	1:13.94 [7] (0:17.22)	0:56.72 [13] (0:11.49)	0:45.23 [13] (0:11.00)	0:34.23 [13] (0:11.05)	0:23.18 [11] (0:11.30)	0:11.88 [9] (0:11.88)	
Average Speed [km/h]	52.4	63.5	65.5	65.8	64.1	60.6	
Top Speed [km/h]	65.7	65.5	67.2	67.1	65.9	63.6	
Avg. Dist. to Rail [m]	6.1	2.1	1.5	1.6	3.1	2.1	
Avg. Stride Freq. [Hz]	2.3	2.3	2.4	2.4	2.4	2.4	
Avg. Stride Length [m]	6.7	7.5	7.6	7.6	7.3	7.2	





Report Created: Mon 22 April 2024 16:15:33 GMT+10 (Note: Timing is based on positional data)

Ranking at each section and finish []

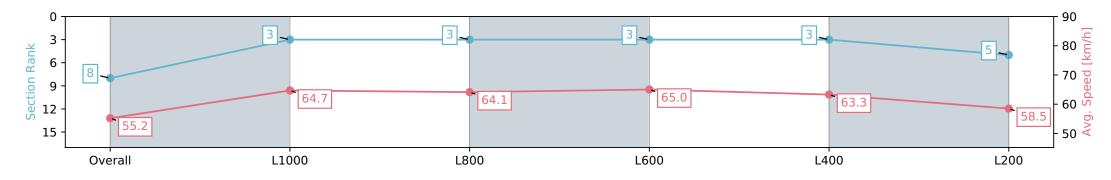
No data available at this section -:--.--

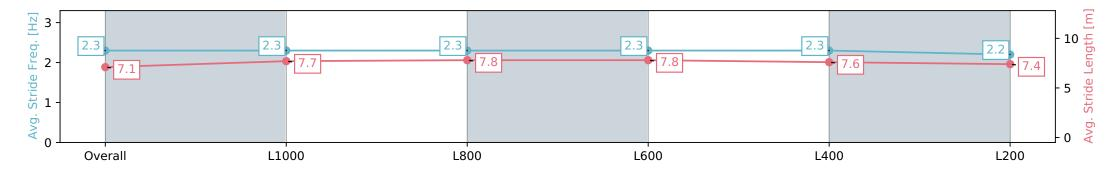
No data available NA





Horse/Jockey Name STARLITE VALLEY/Caitlin Jones			Morphettville Parks SA - Professional				
Finish Rank	8				et Bet With Mates Handicap (Heat of		
Fastest Section Time (Section)		3 (L800)	The second se	Festival			
Top Speed [km/h] (Section)	66.4 (	Overall)	RACINGSA	RACING <b>SA</b> 20 April 2024 - 4:51PM		Morphettville	
Race State	Finish	ed		Track Rating: Go			
Section	Overall	L1000	L800	L600	L400	L200	
Section Times	1:13.98 [8] (0:16.36)	0:57.62 [3] (0:11.33)	0:46.29 [3] (0:11.27)	0:35.02 [3] (0:11.23)	0:23.79 [3] (0:11.48)	0:12.31 [5] (0:12.31)	
Average Speed [km/h]	55.2	64.7	64.1	65.0	63.3	58.5	
Top Speed [km/h]	66.4	66.0	65.1	65.6	64.1	62.2	
Avg. Dist. to Rail [m]	9.7	3.5	2.3	2.5	5.1	7.3	
Avg. Stride Freq. [Hz]	2.3	2.3	2.3	2.3	2.3	2.2	
Avg. Stride Length [m]	7.1	7.7	7.8	7.8	7.6	7.4	





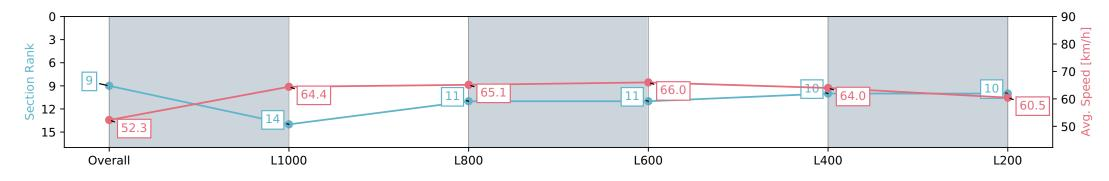
Report Created: Mon 22 April 2024 16:15:36 GMT+10 (Note: Timing is based on positional data)

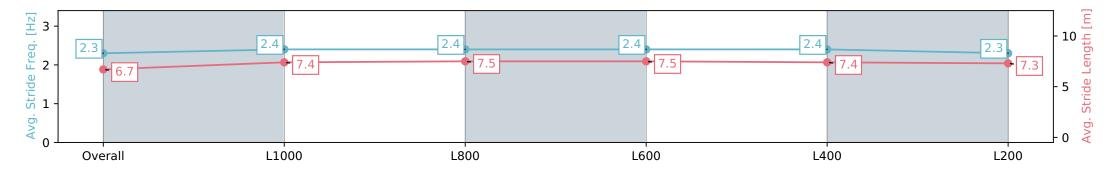
- [] Ranking at each section and finish
- -:--- No data available at this section
- NA No data available



Page 10/16

Horse/Jockey Name BUBBLE OVER/Alana Kelly				Morphettville Parks SA - Professional				
Finish Rank	9				et Bet With Mates Handicap (Heat of			
Fastest Section Time (Section)	0:11.0	8 (L800)	The second s	Festival	Morphettville			
Top Speed [km/h] (Section)	67.3 (L	_800)	RACINGSA	RACING <b>SA</b> 20 April 2024 - 4:51PM				
Race State		ed		Track Rating: Goo				
Section	Overall	L1000	L800	L600	L400	L200		
Section Times	1:13.98 [9] (0:17.26)	0:56.72 [14] (0:11.24)	0:45.48 [11] (0:11.10)	0:34.38 [11] (0:11.08)	0:23.30 [10] (0:11.39)	0:11.91 [10] (0:11.91)		
Average Speed [km/h]	52.3	64.4	65.1	66.0	64.0	60.5		
Top Speed [km/h]	64.8	66.2	65.8	67.3	65.6	63.9		
Avg. Dist. to Rail [m]	5.9	1.4	1.3	2.8	7.0	11.5		
Avg. Stride Freq. [Hz]	2.3	2.4	2.4	2.4	2.4	2.3		
Avg. Stride Length [m]	6.7	7.4	7.5	7.5	7.4	7.3		





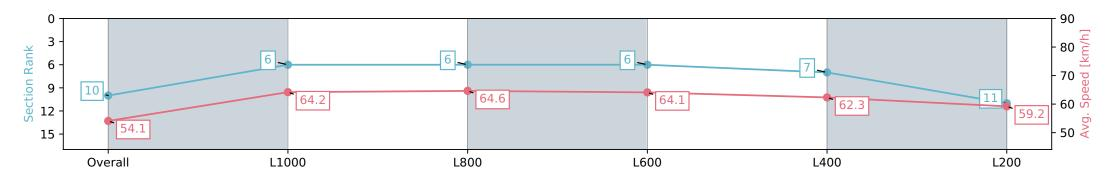
Report Created: Mon 22 April 2024 16:15:38 GMT+10 (Note: Timing is based on positional data)

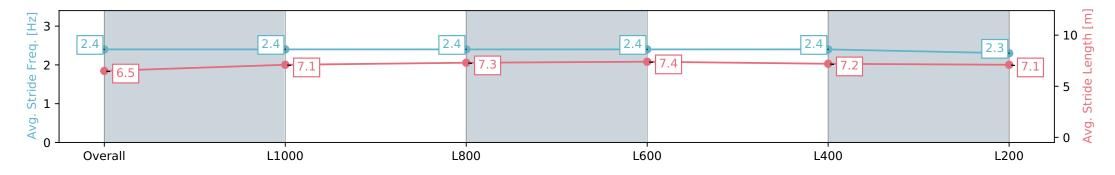
- [] Ranking at each section and finish
- -:--- No data available at this section
- NA No data available



Page 11/16

Horse/Jockey Name	lorse/Jockey Name TOP HONOURS/Liam Riordan			Morphettville Parks SA - Professional				
Finish Rank	10				et Bet With Mates Handicap (Heat of			
Fastest Section Time (Section)	0:11.18	6 (L1000)	The second s	Festival				
Top Speed [km/h] (Section)	65.1 (O	verall)	RACINGSA	:	20 April 2024 - 4:51PM	Morphettville		
Race State	Finishe	ed		Track Rating: Go				
Section	Overall	L1000	L800	L600	L400	L200		
Section Times	1:14.24 [10] (0:16.65)	0:57.59 [6] (0:11.33)	0:46.26 [6] (0:11.18)	0:35.08 [6] (0:11.31)	0:23.77 [7] (0:11.61)	0:12.16 [11] (0:12.16)		
Average Speed [km/h]	54.1	64.2	64.6	64.1	62.3	59.2		
Top Speed [km/h]	65.1	64.9	65.0	64.9	62.9	62.1		
Avg. Dist. to Rail [m]	1.8	1.9	1.4	1.4	2.7	2.3		
Avg. Stride Freq. [Hz]	2.4	2.4	2.4	2.4	2.4	2.3		
Avg. Stride Length [m]	6.5	7.1	7.3	7.4	7.2	7.1		





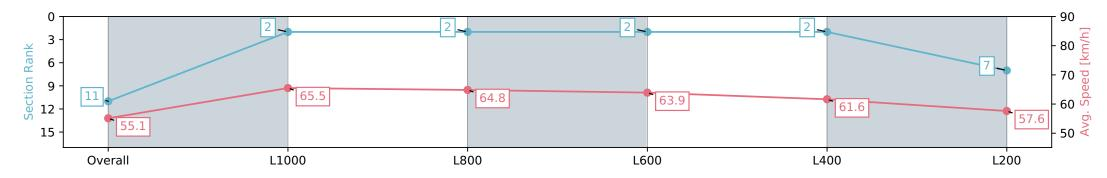
Report Created: Mon 22 April 2024 16:15:41 GMT+10 (Note: Timing is based on positional data)

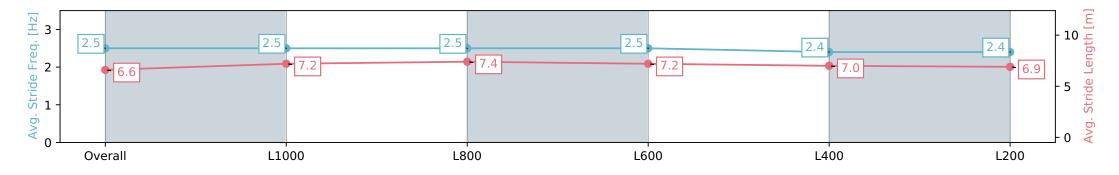
- [] Ranking at each section and finish
- -:--- No data available at this section
- NA No data available



Page 12/16

Horse/Jockey Name	IRISH	MIST/Teagan Voorham		Morphettville Parks SA - Professional			
Finish Rank	11				Race 9: Sportsbet Bet With Mates Handicap (Heat of Festival State Sprint Series) - 1250m		
Fastest Section Time (Section)	stest Section Time (Section) 0:11.15 (L1000)		- And A	Festival S			
Top Speed [km/h] (Section)	66.6 (Overall)		RACINGSA	20 April 2024 - 4:51PM		Morphettville	
Race State	Finished			Track Rating: Goo			
Section	Overall	L1000	L800	L600	L400	L200	
Section Times	1:14.35 [11] (0:16.35)	0:58.00 [2] (0:11.16)	0:46.84 [2] (0:11.15)	0:35.69 [2] (0:11.41)	0:24.28 [2] (0:11.79)	0:12.49 [7] (0:12.49)	
Average Speed [km/h]	55.1	65.5	64.8	63.9	61.6	57.6	
Top Speed [km/h]	66.4	66.6	65.7	64.8	62.7	60.5	
Avg. Dist. to Rail [m]	5.0	2.8	2.1	2.4	4.4	5.8	
Avg. Stride Freq. [Hz]	2.5	2.5	2.5	2.5	2.4	2.4	
Avg. Stride Length [m]	6.6	7.2	7.4	7.2	7.0	6.9	





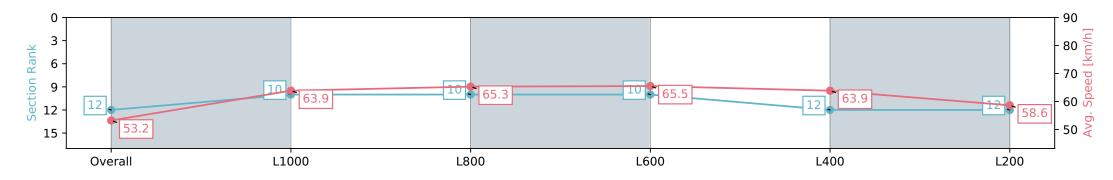
Report Created: Mon 22 April 2024 16:15:43 GMT+10 (Note: Timing is based on positional data)

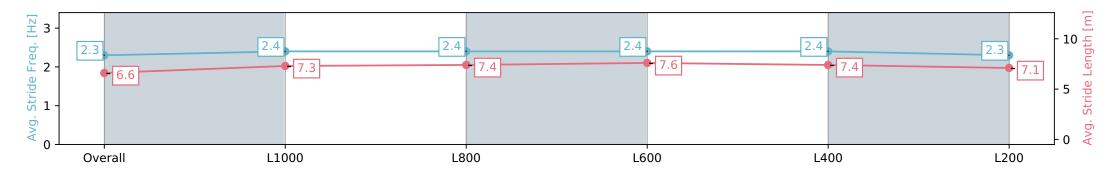
- [] Ranking at each section and finish
- -:--- No data available at this section
- NA No data available



Page 13/16

Horse/Jockey Name	НОРО	N HARRY/Nichola Yuen		Morphettville Parks SA - Professional			
Finish Rank	12				et Bet With Mates Handicap (Heat of		
Fastest Section Time (Section)0:11.13 (L1000)		The second s	Festival				
Top Speed [km/h] (Section)	66.9 (L800)		RACINGSA	20 April 2024 - 4:51PM		Morphettville	
Race State	Finished			Track Rating: Go			
Section	Overall	L1000	L800	L600	L400	L200	
Section Times	1:14.55 [12] (0:16.95)	0:57.60 [10] (0:11.48)	0:46.12 [10] (0:11.13)	0:34.99 [10] (0:11.26)	0:23.73 [12] (0:11.47)	0:12.26 [12] (0:12.26)	
Average Speed [km/h]	53.2	63.9	65.3	65.5	63.9	58.6	
Top Speed [km/h]	64.2	64.3	66.1	66.9	65.3	62.7	
Avg. Dist. to Rail [m]	6.6	3.7	3.6	4.7	7.9	11.2	
Avg. Stride Freq. [Hz]	2.3	2.4	2.4	2.4	2.4	2.3	
Avg. Stride Length [m]	6.6	7.3	7.4	7.6	7.4	7.1	



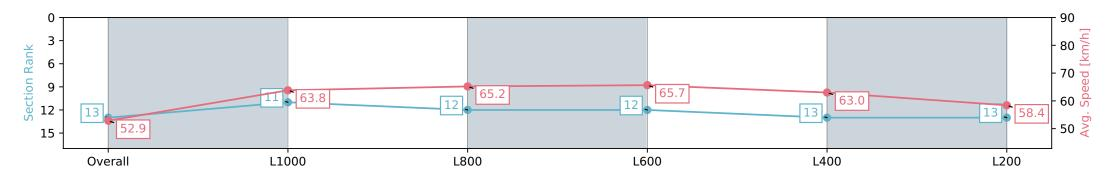


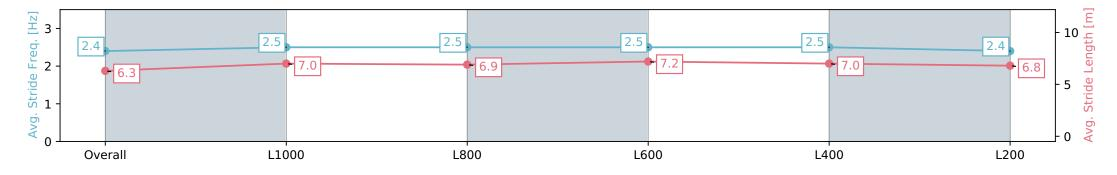
Report Created: Mon 22 April 2024 16:15:46 GMT+10 (Note: Timing is based on positional data)

- [] Ranking at each section and finish
- -:--.- No data available at this section
- NA No data available



Horse/Jockey Name	TEST	ΓHE LAW/Anna Jordsjo		Morphettv	ille Parks SA - Professional	
Finish Rank	13				et Bet With Mates Handicap (Heat of	
Fastest Section Time (Section)	stest Section Time (Section) 0:11.10 (L1000)		The second s	Festival		
Top Speed [km/h] (Section)	ction) 66.1 (L800)		RACINGSA	20 April 2024 - 4:51PM		Morphettville
Race State	Finished			Track Rating: Go		
Section	Overall	L1000	L800	L600	L400	L200
Section Times	1:14.74 [13] (0:17.07)	0:57.67 [11] (0:11.52)	0:46.15 [12] (0:11.10)	0:35.05 [12] (0:11.15)	0:23.90 [13] (0:11.57)	0:12.32 [13] (0:12.32)
Average Speed [km/h]	52.9	63.8	65.2	65.7	63.0	58.4
Top Speed [km/h]	64.2	64.5	65.9	66.1	64.2	60.8
Avg. Dist. to Rail [m]	7.9	3.9	3.1	2.9	7.3	9.6
Avg. Stride Freq. [Hz]	2.4	2.5	2.5	2.5	2.5	2.4
Avg. Stride Length [m]	6.3	7.0	6.9	7.2	7.0	6.8





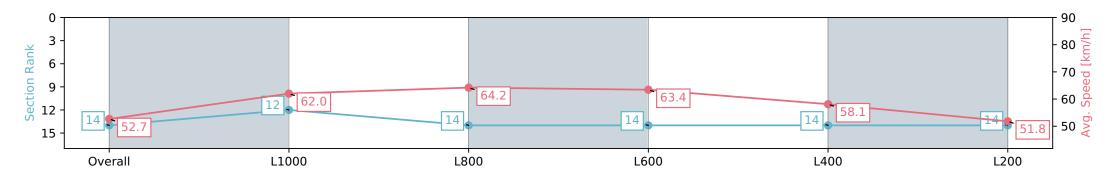
Report Created: Mon 22 April 2024 16:15:48 GMT+10 (Note: Timing is based on positional data)

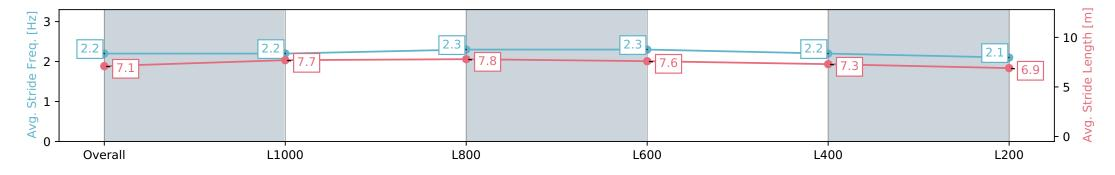
- [] Ranking at each section and finish
- -:--- No data available at this section
- NA No data available



Page 15/16

Horse/Jockey Name	ICHIB	ANSAN/Lachlan Neindorf		Morphettville Parks SA - Professional			
Finish Rank	Rank 14			Race 9: Sportsbet Bet With Mates Handicap (Heat of			
Fastest Section Time (Section)0:11.25 (L1000)		The second s	Festival				
Top Speed [km/h] (Section)	Speed [km/h] (Section) 64.8 (L1000)		RACINGSA	20 April 2024 - 4:51PM		Morphettville	
Race State	Finished			Track Rating: Go			
Section	Overall	L1000	L800	L600	L400	L200	
Section Times	1:18.17 [14] (0:17.14)	1:01.03 [12] (0:11.87)	0:49.16 [14] (0:11.25)	0:37.91 [14] (0:11.53)	0:26.38 [14] (0:12.47)	0:13.91 [14] (0:13.91)	
Average Speed [km/h]	52.7	62.0	64.2	63.4	58.1	51.8	
Top Speed [km/h]	63.2	63.7	64.8	64.7	61.3	54.9	
Avg. Dist. to Rail [m]	8.8	4.1	2.5	2.4	4.2	6.0	
Avg. Stride Freq. [Hz]	2.2	2.2	2.3	2.3	2.2	2.1	
Avg. Stride Length [m]	7.1	7.7	7.8	7.6	7.3	6.9	





Report Created: Mon 22 April 2024 16:15:51 GMT+10 (Note: Timing is based on positional data)

[] Ranking at each section and finish

-:--- No data available at this section

NA No data available



Page 16/16