

Morphettville Parks SA

Race 9: Grand Syndicates Handicap (Heat of Adelaide in Autumn Series) - 1250m

06 April 2024 - 5:16PM



Track Rating: Good 4, Weather: Fine, Rail Position: +9m 1000m-W/Post, +6m
Remainder. Sectional 612m

 Section
 Overall
 L1000
 L800
 L600
 L400
 L200

 Field Times
 1:15.43
 0:58.50
 0:47.25
 0:35.92
 0:24.25
 0:12.42

							(0:16.93)	(0:11.25)	(0:11.33)	(0:11.67)	(0:11.83)	(0:12.42)		
Position	#	Horse/Jockey	Barrier	Top Speed [km/h]	Fastest Section	First 400m							Margin	Distance Travelled From Winner [m]
1	2	DELIGHTFUL SHECKY	2	66.0	0:11.10	0:25.79	1:15.43	0:57.98 [5]	0:46.88 [6]	0:35.41 [6]	0:23.81 [5]	0:12.22 [3]	1:15.43	
		Todd Pannell		1000-800	1000-800		(0:17.45)	(0:11.10)	(0:11.47)	(0:11.60)	(0:11.59)	(0:12.22)		
2	5	CLARENCE	5	69.7	0:11.21	0:25.33	1:15.70	0:58.70 [2]	0:47.49 [2]	0:36.13 [2]	0:24.53 [1]	0:12.70 [1]	1.7L	-5
		Kayla Crowther		1200-1000	1000-800		(0:17.00)	(0:11.21)	(0:11.36)	(0:11.60)	(0:11.83)	(0:12.70)		
3	3	JONQUEST	3	67.3	0:10.89	0:25.73	1:16.03	0:58.51 [6]	0:47.62 [3]	0:36.24 [3]	0:24.60 [3]	0:12.79 [4]	3.7L	+2
		Rochelle Milnes		1000-800	1000-800		(0:17.52)	(0:10.89)	(0:11.38)	(0:11.64)	(0:11.81)	(0:12.79)		
4	7	FLYWAY	7	66.4	0:11.17	0:26.00	1:16.04	0:58.45 [7]	0:47.28 [8]	0:35.95 [7]	0:24.41 [6]	0:12.75 [5]	3.8L	-5
		Jake Toeroek		1000-800	1000-800		(0:17.59)	(0:11.17)	(0:11.33)	(0:11.54)	(0:11.66)	(0:12.75)		
5	6	SAN LUCIDO	6	66.9	0:11.08	0:26.30	1:16.15	0:58.18 [11]	0:47.10 [11]	0:35.74 [11]	0:24.27 [9]	0:12.55 [7]	4.5L	-6
		Dom Tourneur		1200-1000	1000-800		(0:17.97)	(0:11.08)	(0:11.36)	(0:11.47)	(0:11.72)	(0:12.55)		
6	8	IMPORTANT PRODUCT	8	70.0	0:11.26	0:25.33	1:16.17	0:59.25 [1]	0:47.99 [1]	0:36.67 [1]	0:24.94 [2]	0:13.00 [2]	4.6L	+0
		Samuel Payne		1200-1000	1000-800		(0:16.92)	(0:11.26)	(0:11.32)	(0:11.73)	(0:11.94)	(0:13.00)		
7	13	FREE VINO	13	66.6	0:11.20	0:25.75	1:16.21	0:58.87 [4]	0:47.67 [5]	0:36.03 [8]	0:24.25 [11]	0:12.48 [8]	4.8L	+0
		Carleen Hefel		1000-800	1000-800		(0:17.34)	(0:11.20)	(0:11.64)	(0:11.78)	(0:11.77)	(0:12.48)		
8	4	ANNIHILATE	4	66.1	0:11.17	0:26.03	1:16.27	0:58.59 [10]	0:47.42 [10]	0:36.05 [9]	0:24.54 [8]	0:12.77 [6]	5.2L	+2
		Teagan Voorham		1000-800	1000-800		(0:17.68)	(0:11.17)	(0:11.37)	(0:11.51)	(0:11.77)	(0:12.77)		
9	1	AIGUILETTE	1	67.0	0:11.08	0:26.33	1:16.78	0:58.77 [12]	0:47.69 [12]	0:36.34 [12]	0:24.84 [10]	0:12.98 [10]	8.4L	+3
		Margaret Collett		1000-800	1000-800		(0:18.01)	(0:11.08)	(0:11.35)	(0:11.50)	(0:11.86)	(0:12.98)		
10	12	SIR REGINALD	12	67.4	0:11.07	0:25.99	1:16.83	0:59.17 [8]	0:48.10 [7]	0:36.88 [4]	0:25.22 [4]	0:13.06 [9]	8.6L	+4
		Jacob Opperman		1000-800	1000-800		(0:17.66)	(0:11.07)	(0:11.22)	(0:11.66)	(0:12.16)	(0:13.06)		

Scratched: Prince Reichweite (#11), Falaise (#14), Two Times Twice (#15)

Report Created: Sat 06 April 2024 18:47:32 GMT+11 (Note: Timing is based on positional data)

[] Position in running at each section and finish

No data available

No data available at this section

Saddle cloth number

Background shading for fastest section





Morphettville Parks SA

Race 9: Grand Syndicates Handicap (Heat of Adelaide in Autumn Series) - 1250m



06 April 2024 - 5:16PM

Track Rating: Good 4, Weather: Fine, Rail Position: +9m 1000m-W/Post, +6m

Remainder, Sectional 612m

Section Field Time	es						Overall 1:15.43 (0:16.93)	L1000 0:58.50 (0:11.25)	L800 0:47.25 (0:11.33)	L600 0:35.92 (0:11.67)	L400 0:24.25 (0:11.83)	L200 0:12.42 (0:12.42)		
Position	#	Horse/Jockey	Barrier	Top Speed [km/h]	Fastest Section	First 400m							Margin	Distance Travelled From Winner [m]
11	9	COMMANDER MEROO	9	66.0	0:11.11	0:26.04	1:16.99	0:59.32 [9]	0:48.21 [9]	0:36.58 [10]	0:25.01 [12]	0:13.05 [12]	9.7L	-1
		Stacey Metcalfe		1000-800	1000-800		(0:17.67)	(0:11.11)	(0:11.63)	(0:11.56)	(0:11.96)	(0:13.05)		
12	10	IT'S A MISTAKE	10	66.8	0:11.30	0:25.56	1:17.13	0:59.95 [3]	0:48.65 [4]	0:37.15 [5]	0:25.41 [7]	0:13.26 [11]	10.5L	-4
		Nichola Yuen		1200-1000	1000-800		(0:17.18)	(0:11.30)	(0:11.50)	(0:11.74)	(0:12.15)	(0:13.26)		

Scratched: Prince Reichweite (#11), Falaise (#14), Two Times Twice (#15)

Report Created: Sat 06 April 2024 18:47:32 GMT+11 (Note: Timing is based on positional data)

[] Position in running at each section and finish .:-.-- No data available at this section

No data available

Saddle cloth number

Background shading

Background shading for fastest section



Horse/Jockey Name	DELIGHTFUL SHECKY
Finish Rank	1
Fastest Section Time (Section)	0:11.10 (L1000)
Top Speed [km/h] (Section)	66.0 (L1000)
Race State	Finished



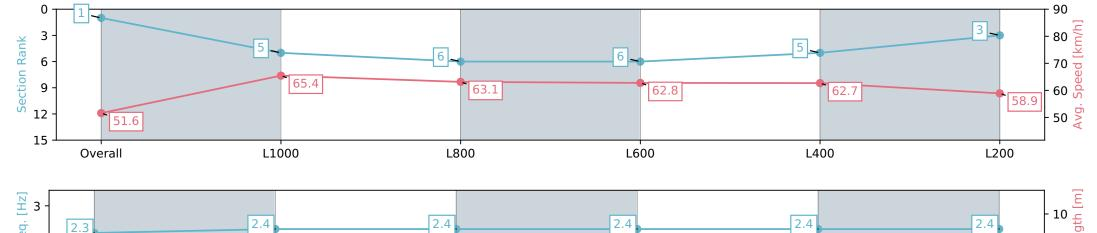
Race 9: Grand Syndicates Handicap (Heat of Adelaide in Autumn Series) - 1250m

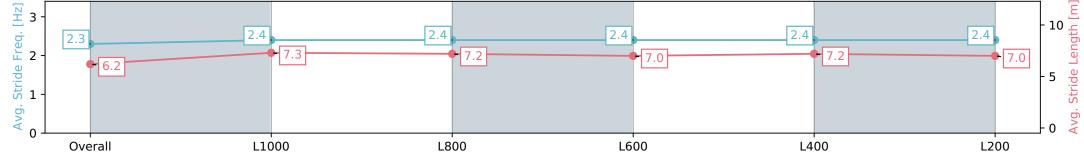
06 April 2024 - 5:16PM



Track Rating: Good 4, Weather: Fine, Rail Position: +9m 1000m-W/ Post, +6m Remainder. Sectional 612m

Section	Overall	L1000	L800	L600	L400	L200
Section Times	1:15.43 [1] (0:17.45)	0:57.98 [5] (0:11.10)	0:46.88 [6] (0:11.47)	0:35.41 [6] (0:11.60)	0:23.81 [5] (0:11.59)	0:12.22 [3] (0:12.22)
Average Speed [km/h]	51.6	65.4	63.1	62.8	62.7	58.9
Top Speed [km/h]	66.0	66.0	65.9	63.6	63.5	61.9
Avg. Dist. to Rail [m]	2.9	2.2	3.1	2.3	4.6	7.7
Avg. Stride Freq. [Hz]	2.3	2.4	2.4	2.4	2.4	2.4
Avg. Stride Length [m]	6.2	7.3	7.2	7.0	7.2	7.0





Report Created: Sat 06 April 2024 18:47:35 GMT+11 (Note: Timing is based on positional data)

[] Ranking at each section and finish

-:--.- No data available at this section



Horse/Jockey Name	CLARENCE
Finish Rank	2
Fastest Section Time (Section)	0:11.21 (L1000)
Top Speed [km/h] (Section)	69.7 (Overall)
Race State	Finished



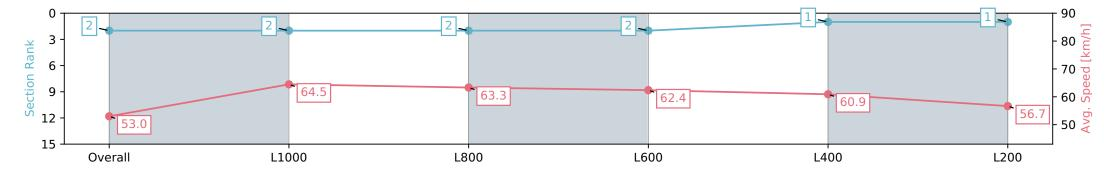
Race 9: Grand Syndicates Handicap (Heat of Adelaide in Autumn Series) - 1250m

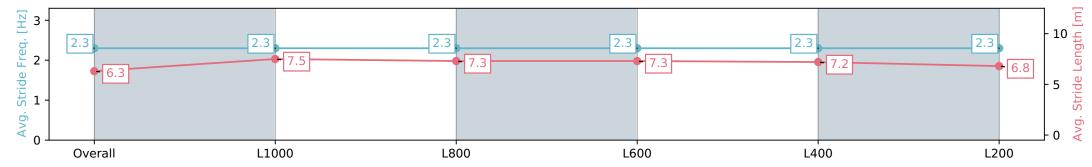
06 April 2024 - 5:16PM



Track Rating: Good 4, Weather: Fine, Rail Position: +9m 1000m-W/ Post, +6m Remainder. Sectional 612m

Section	Overall	L1000	L800	L600	L400	L200
Section Times	1:15.70 [2] (0:17.00)	0:58.70 [2] (0:11.21)	0:47.49 [2] (0:11.36)	0:36.13 [2] (0:11.60)	0:24.53 [1] (0:11.83)	0:12.70 [1] (0:12.70)
Average Speed [km/h]	53.0	64.5	63.3	62.4	60.9	56.7
Top Speed [km/h]	69.7	68.6	64.7	63.0	63.0	59.3
Avg. Dist. to Rail [m]	5.6	0.7	0.5	0.6	1.8	4.2
Avg. Stride Freq. [Hz]	2.3	2.3	2.3	2.3	2.3	2.3
Avg. Stride Length [m]	6.3	7.5	7.3	7.3	7.2	6.8





Report Created: Sat 06 April 2024 18:47:37 GMT+11 (Note: Timing is based on positional data)

[] Ranking at each section and finish

-:--- No data available at this section



Horse/Jockey Name	JONQUEST	
Finish Rank	3	
Fastest Section Time (Section)	0:10.89 (L1000)	
Top Speed [km/h] (Section)	67.3 (L1000)	
Race State	Finished	



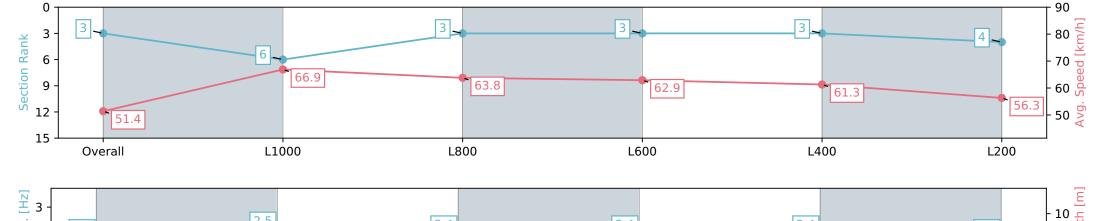
Race 9: Grand Syndicates Handicap (Heat of Adelaide in Autumn Series) - 1250m

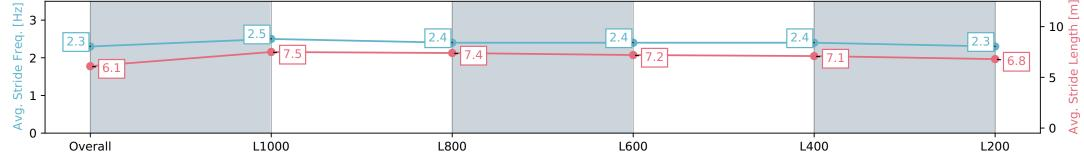
06 April 2024 - 5:16PM



Track Rating: Good 4, Weather: Fine, Rail Position: +9m 1000m-W/ Post, +6m Remainder. Sectional 612m

Section	Overall	L1000	L800	L600	L400	L200
Section Times	1:16.03 [3] (0:17.52)	0:58.51 [6] (0:10.89)	0:47.62 [3] (0:11.38)	0:36.24 [3] (0:11.64)	0:24.60 [3] (0:11.81)	0:12.79 [4] (0:12.79)
Average Speed [km/h]	51.4	66.9	63.8	62.9	61.3	56.3
Top Speed [km/h]	66.3	67.3	66.1	63.5	62.3	60.5
Avg. Dist. to Rail [m]	4.5	2.9	3.9	2.8	3.7	6.1
Avg. Stride Freq. [Hz]	2.3	2.5	2.4	2.4	2.4	2.3
Avg. Stride Length [m]	6.1	7.5	7.4	7.2	7.1	6.8





Report Created: Sat 06 April 2024 18:47:40 GMT+11 (Note: Timing is based on positional data)

[] Ranking at each section and finish

:--.- No data available at this section



Horse/Jockey Name	FLYWAY
Finish Rank	4
Fastest Section Time (Section)	0:11.17 (L1000)
Top Speed [km/h] (Section)	66.4 (L1000)
Race State	Finished



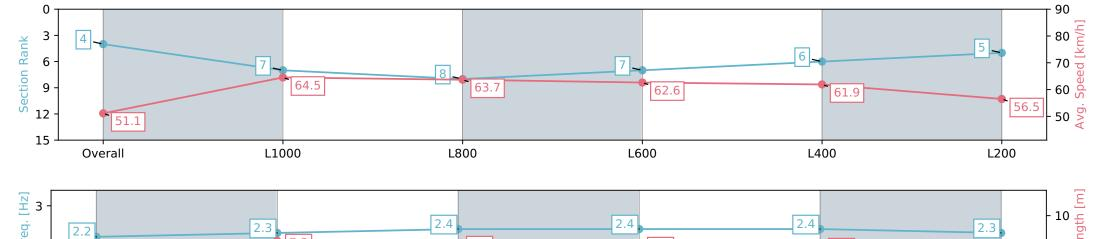
Race 9: Grand Syndicates Handicap (Heat of Adelaide in Autumn Series) - 1250m

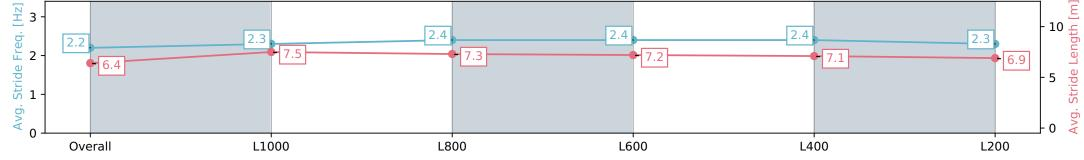
06 April 2024 - 5:16PM



Track Rating: Good 4, Weather: Fine, Rail Position: +9m 1000m-W/ Post, +6m Remainder. Sectional 612m

Section	Overall	L1000	L800	L600	L400	L200
Section Times	1:16.04 [4] (0:17.59)	0:58.45 [7] (0:11.17)	0:47.28 [8] (0:11.33)	0:35.95 [7] (0:11.54)	0:24.41 [6] (0:11.66)	0:12.75 [5] (0:12.75)
Average Speed [km/h]	51.1	64.5	63.7	62.6	61.9	56.5
Top Speed [km/h]	65.4	66.4	64.7	64.2	63.4	60.4
Avg. Dist. to Rail [m]	1.6	0.7	0.7	1.0	1.6	2.0
Avg. Stride Freq. [Hz]	2.2	2.3	2.4	2.4	2.4	2.3
Avg. Stride Length [m]	6.4	7.5	7.3	7.2	7.1	6.9





Report Created: Sat 06 April 2024 18:47:42 GMT+11 (Note: Timing is based on positional data)

[] Ranking at each section and finish

-:--.- No data available at this section



Horse/Jockey Name	SAN LUCIDO
Finish Rank	5
Fastest Section Time (Section)	0:11.08 (L1000)
Top Speed [km/h] (Section)	66.9 (Overall)
Race State	Finished



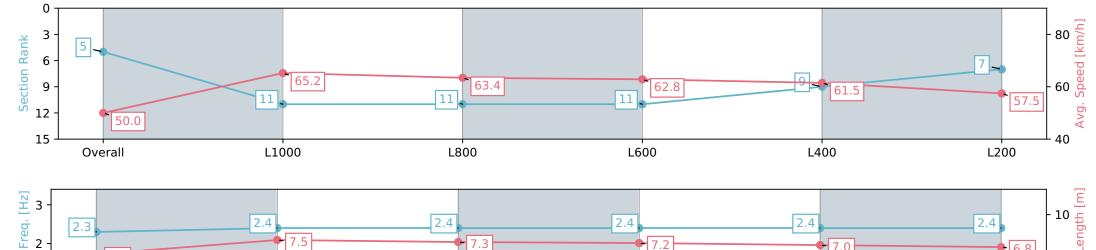
Race 9: Grand Syndicates Handicap (Heat of Adelaide in Autumn Series) - 1250m

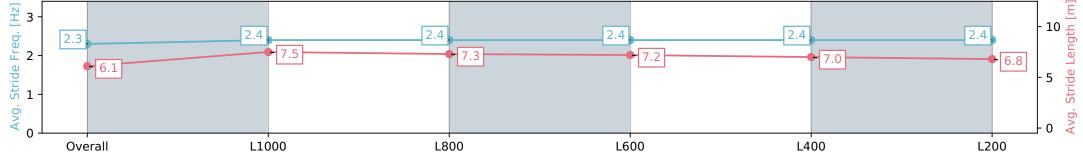
06 April 2024 - 5:16PM



Track Rating: Good 4, Weather: Fine, Rail Position: +9m 1000m-W/ Post, +6m Remainder. Sectional 612m

Section	Overall	L1000	L800	L600	L400	L200
Section Times	1:16.15 [5] (0:17.97)	0:58.18 [11] (0:11.08)	0:47.10 [11] (0:11.36)	0:35.74 [11] (0:11.47)	0:24.27 [9] (0:11.72)	0:12.55 [7] (0:12.55)
Average Speed [km/h]	50.0	65.2	63.4	62.8	61.5	57.5
Top Speed [km/h]	66.9	66.7	65.1	64.0	62.9	60.5
Avg. Dist. to Rail [m]	5.2	1.1	0.9	0.4	0.8	3.0
Avg. Stride Freq. [Hz]	2.3	2.4	2.4	2.4	2.4	2.4
Avg. Stride Length [m]	6.1	7.5	7.3	7.2	7.0	6.8





Report Created: Sat 06 April 2024 18:47:45 GMT+11 (Note: Timing is based on positional data)

[] Ranking at each section and finish

-:--.- No data available at this section



Horse/Jockey Name	IMPORTANT PRODUCT
Finish Rank	6
Fastest Section Time (Section)	0:11.26 (L1000)
Top Speed [km/h] (Section)	70.0 (Overall)
Race State	Finished



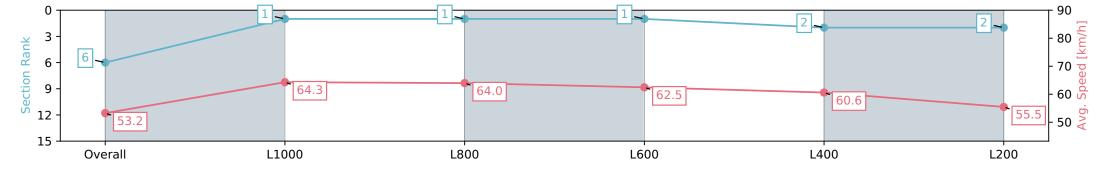
Race 9: Grand Syndicates Handicap (Heat of Adelaide in Autumn Series) - 1250m

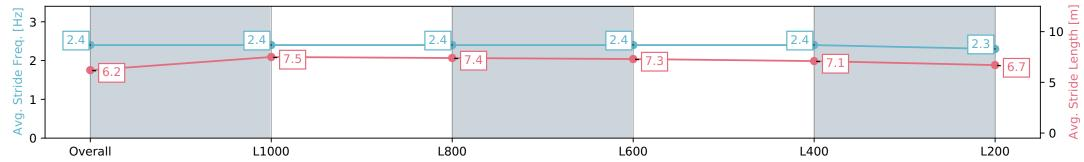
06 April 2024 - 5:16PM



Track Rating: Good 4, Weather: Fine, Rail Position: +9m 1000m-W/ Post, +6m Remainder. Sectional 612m

Section	Overall	L1000	L800	L600	L400	L200
Section Times	1:16.17 [6] (0:16.92)	0:59.25 [1] (0:11.26)	0:47.99 [1] (0:11.32)	0:36.67 [1] (0:11.73)	0:24.94 [2] (0:11.94)	0:13.00 [2] (0:13.00)
Average Speed [km/h]	53.2	64.3	64.0	62.5	60.6	55.5
Top Speed [km/h]	70.0	69.4	64.6	63.5	62.4	59.1
Avg. Dist. to Rail [m]	6.6	1.3	2.0	2.9	3.9	4.7
Avg. Stride Freq. [Hz]	2.4	2.4	2.4	2.4	2.4	2.3
Avg. Stride Length [m]	6.2	7.5	7.4	7.3	7.1	6.7





Report Created: Sat 06 April 2024 18:47:47 GMT+11 (Note: Timing is based on positional data)

[] Ranking at each section and finish

-:--.- No data available at this section



Horse/Jockey Name	FREE VINO
Finish Rank	7
Fastest Section Time (Section)	0:11.20 (L1000)
Top Speed [km/h] (Section)	66.6 (L1000)
Race State	Finished



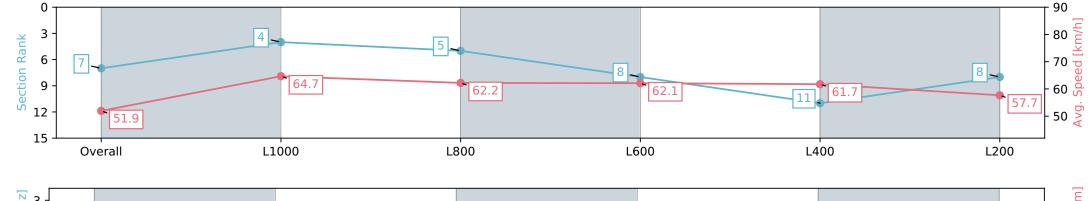
Race 9: Grand Syndicates Handicap (Heat of Adelaide in Autumn Series) - 1250m

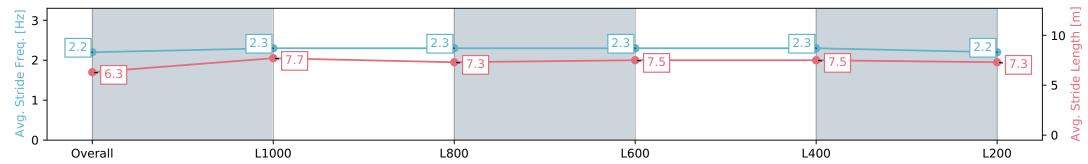
06 April 2024 - 5:16PM



Track Rating: Good 4, Weather: Fine, Rail Position: +9m 1000m-W/ Post, +6m Remainder. Sectional 612m

Section	Overall	L1000	L800	L600	L400	L200
Section Times	1:16.21 [7] (0:17.34)	0:58.87 [4] (0:11.20)	0:47.67 [5] (0:11.64)	0:36.03 [8] (0:11.78)	0:24.25 [11] (0:11.77)	0:12.48 [8] (0:12.48)
Average Speed [km/h]	51.9	64.7	62.2	62.1	61.7	57.7
Top Speed [km/h]	66.0	66.6	63.8	62.6	62.6	60.8
Avg. Dist. to Rail [m]	2.6	1.7	2.0	2.8	4.7	5.3
Avg. Stride Freq. [Hz]	2.2	2.3	2.3	2.3	2.3	2.2
Avg. Stride Length [m]	6.3	7.7	7.3	7.5	7.5	7.3





Report Created: Sat 06 April 2024 18:47:50 GMT+11 (Note: Timing is based on positional data)

[] Ranking at each section and finish

-:--.- No data available at this section



Horse/Jockey Name	ANNIHILATE
Finish Rank	8
Fastest Section Time (Section)	0:11.17 (L1000)
Top Speed [km/h] (Section)	66.1 (L1000)
Race State	Finished



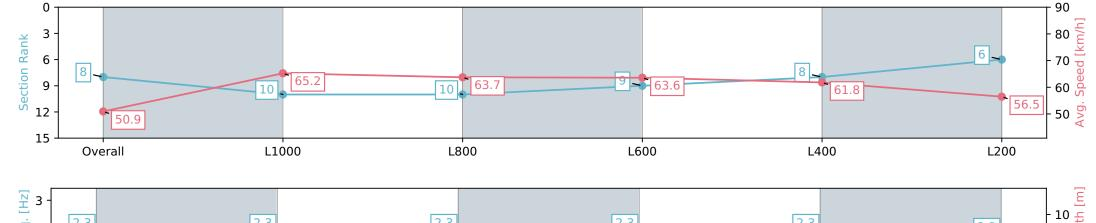
Race 9: Grand Syndicates Handicap (Heat of Adelaide in Autumn Series) - 1250m

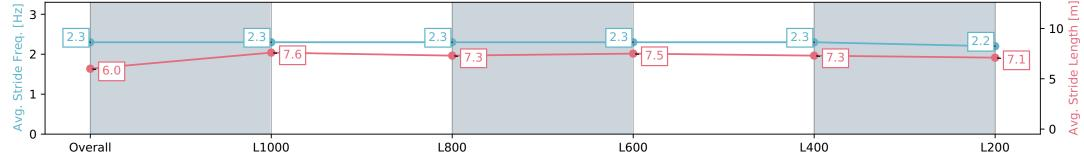
06 April 2024 - 5:16PM



Track Rating: Good 4, Weather: Fine, Rail Position: +9m 1000m-W/ Post, +6m Remainder. Sectional 612m

Section	Overall	L1000	L800	L600	L400	L200
Section Times	1:16.27 [8] (0:17.68)	0:58.59 [10] (0:11.17)	0:47.42 [10] (0:11.37)	0:36.05 [9] (0:11.51)	0:24.54 [8] (0:11.77)	0:12.77 [6] (0:12.77)
Average Speed [km/h]	50.9	65.2	63.7	63.6	61.8	56.5
Top Speed [km/h]	66.0	66.1	65.0	64.6	63.3	59.8
Avg. Dist. to Rail [m]	4.7	2.6	2.9	3.2	5.5	5.4
Avg. Stride Freq. [Hz]	2.3	2.3	2.3	2.3	2.3	2.2
Avg. Stride Length [m]	6.0	7.6	7.3	7.5	7.3	7.1





Report Created: Sat 06 April 2024 18:47:53 GMT+11 (Note: Timing is based on positional data)

[] Ranking at each section and finish

:--.- No data available at this section



Horse/Jockey Name	AIGUILETTE
Finish Rank	9
Fastest Section Time (Section)	0:11.08 (L1000)
Top Speed [km/h] (Section)	67.0 (L1000)
Race State	Finished



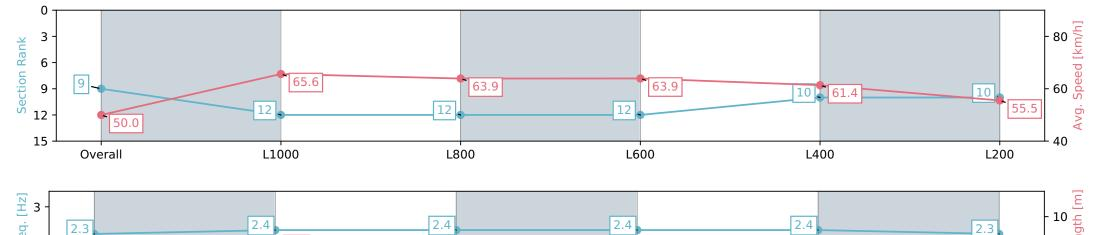
Race 9: Grand Syndicates Handicap (Heat of Adelaide in Autumn Series) - 1250m

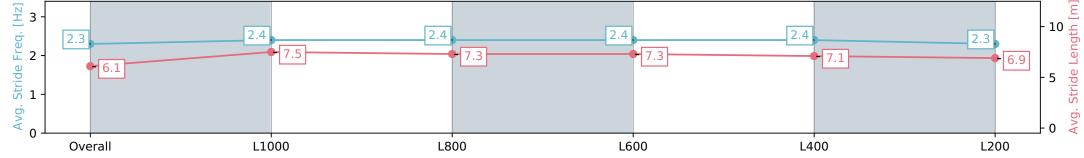
06 April 2024 - 5:16PM



Track Rating: Good 4, Weather: Fine, Rail Position: +9m 1000m-W/ Post, +6m Remainder. Sectional 612m

Section	Overall	L1000	L800	L600	L400	L200
Section Times	1:16.78 [9] (0:18.01)	0:58.77 [12] (0:11.08)	0:47.69 [12] (0:11.35)	0:36.34 [12] (0:11.50)	0:24.84 [10] (0:11.86)	0:12.98 [10] (0:12.98)
Average Speed [km/h]	50.0	65.6	63.9	63.9	61.4	55.5
Top Speed [km/h]	66.9	67.0	65.1	64.7	63.5	58.9
Avg. Dist. to Rail [m]	5.7	2.1	3.2	3.6	6.3	8.0
Avg. Stride Freq. [Hz]	2.3	2.4	2.4	2.4	2.4	2.3
Avg. Stride Length [m]	6.1	7.5	7.3	7.3	7.1	6.9





Report Created: Sat 06 April 2024 18:47:56 GMT+11 (Note: Timing is based on positional data)

[] Ranking at each section and finish

-:--- No data available at this section



Horse/Jockey Name	SIR REGINALD
Finish Rank	10
Fastest Section Time (Section)	0:11.07 (L1000)
Top Speed [km/h] (Section)	67.4 (L1000)
Race State	Finished



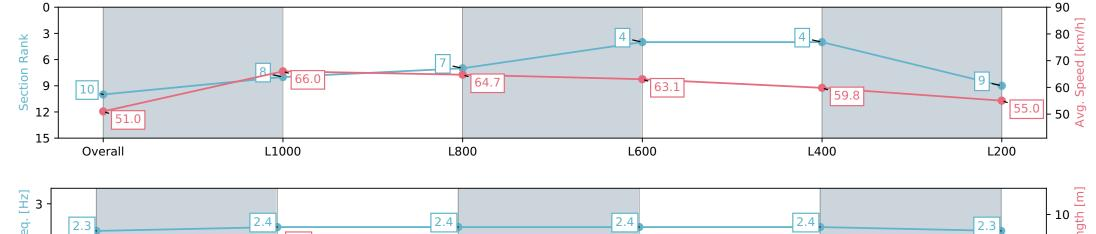
Race 9: Grand Syndicates Handicap (Heat of Adelaide in Autumn Series) - 1250m

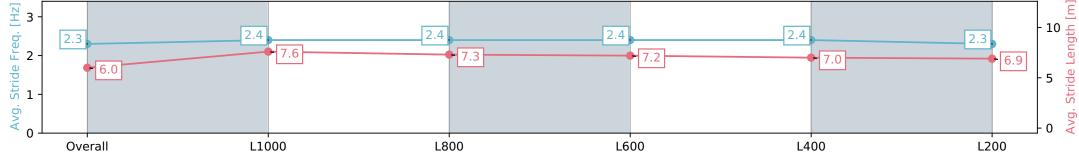
06 April 2024 - 5:16PM



Track Rating: Good 4, Weather: Fine, Rail Position: +9m 1000m-W/ Post, +6m Remainder. Sectional 612m

Section	Overall	L1000	L800	L600	L400	L200
Section Times	1:16.83 [10] (0:17.66)	0:59.17 [8] (0:11.07)	0:48.10 [7] (0:11.22)	0:36.88 [4] (0:11.66)	0:25.22 [4] (0:12.16)	0:13.06 [9] (0:13.06)
Average Speed [km/h]	51.0	66.0	64.7	63.1	59.8	55.0
Top Speed [km/h]	67.0	67.4	67.0	64.7	61.0	58.9
Avg. Dist. to Rail [m]	6.7	3.5	4.0	3.7	5.5	6.5
Avg. Stride Freq. [Hz]	2.3	2.4	2.4	2.4	2.4	2.3
Avg. Stride Length [m]	6.0	7.6	7.3	7.2	7.0	6.9





Report Created: Sat 06 April 2024 18:47:58 GMT+11 (Note: Timing is based on positional data)

[] Ranking at each section and finish

-:--.- No data available at this section



Horse/Jockey Name	COMMANDER MEROO
Finish Rank	11
Fastest Section Time (Section)	0:11.11 (L1000)
Top Speed [km/h] (Section)	66.0 (L1000)
Race State	Finished



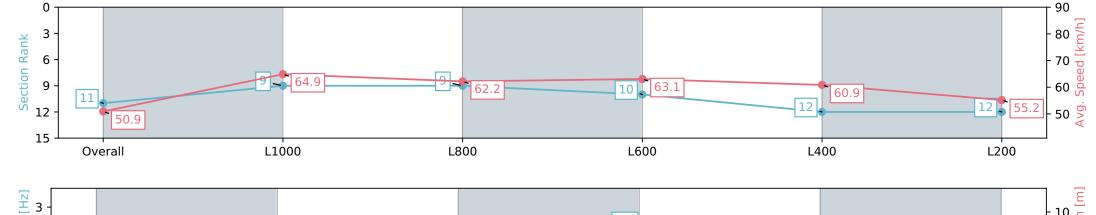
Race 9: Grand Syndicates Handicap (Heat of Adelaide in Autumn Series) - 1250m

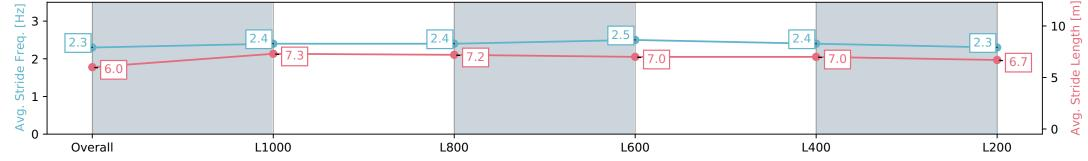
06 April 2024 - 5:16PM



Track Rating: Good 4, Weather: Fine, Rail Position: +9m 1000m-W/ Post, +6m Remainder. Sectional 612m

Section	Overall	L1000	L800	L600	L400	L200
Section Times	1:16.99 [11] (0:17.67)	0:59.32 [9] (0:11.11)	0:48.21 [9] (0:11.63)	0:36.58 [10] (0:11.56)	0:25.01 [12] (0:11.96)	0:13.05 [12] (0:13.05)
Average Speed [km/h]	50.9	64.9	62.2	63.1	60.9	55.2
Top Speed [km/h]	66.0	66.0	63.9	64.6	63.1	57.5
Avg. Dist. to Rail [m]	1.9	0.5	1.3	2.5	6.1	6.2
Avg. Stride Freq. [Hz]	2.3	2.4	2.4	2.5	2.4	2.3
Avg. Stride Length [m]	6.0	7.3	7.2	7.0	7.0	6.7





Report Created: Sat 06 April 2024 18:48:01 GMT+11 (Note: Timing is based on positional data)

[] Ranking at each section and finish

-:--- No data available at this section



Horse/Jockey Name	IT'S A MISTAKE
Finish Rank	12
Fastest Section Time (Section)	0:11.30 (L1000)
Top Speed [km/h] (Section)	66.8 (Overall)
Race State	Finished



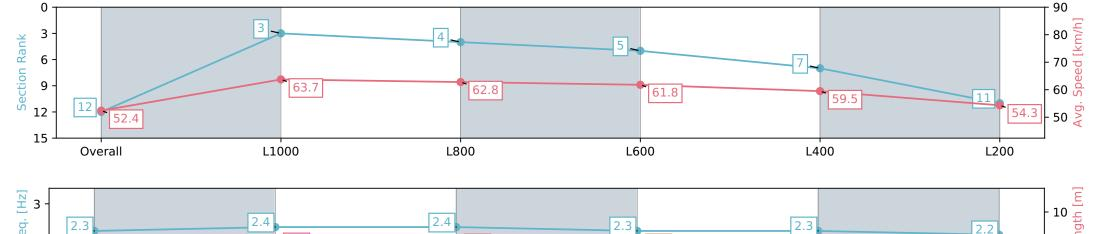
Race 9: Grand Syndicates Handicap (Heat of Adelaide in Autumn Series) - 1250m

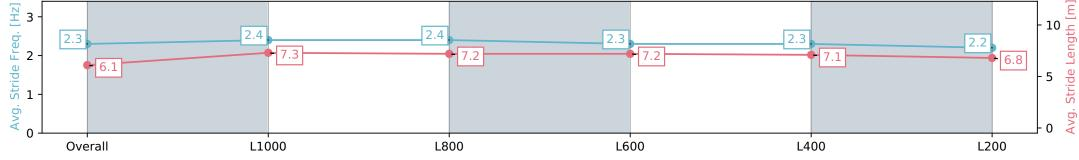
06 April 2024 - 5:16PM



Track Rating: Good 4, Weather: Fine, Rail Position: +9m 1000m-W/ Post, +6m Remainder. Sectional 612m

Section	Overall	L1000	L800	L600	L400	L200
Section Times	1:17.13 [12] (0:17.18)	0:59.95 [3] (0:11.30)	0:48.65 [4] (0:11.50)	0:37.15 [5] (0:11.74)	0:25.41 [7] (0:12.15)	0:13.26 [11] (0:13.26)
Average Speed [km/h]	52.4	63.7	62.8	61.8	59.5	54.3
Top Speed [km/h]	66.8	66.2	64.7	63.0	61.5	57.3
Avg. Dist. to Rail [m]	3.8	0.8	1.6	1.4	2.7	3.6
Avg. Stride Freq. [Hz]	2.3	2.4	2.4	2.3	2.3	2.2
Avg. Stride Length [m]	6.1	7.3	7.2	7.2	7.1	6.8





Report Created: Sat 06 April 2024 18:48:04 GMT+11 (Note: Timing is based on positional data)

[] Ranking at each section and finish

-:--- No data available at this section

