

## **Morphettville Parks SA**

## Race 8: Petaluma Handicap (Heat of Festival State Sprint Series) - 1000m



16 March 2024 - 4:38PM

Track Rating: Good 4, Weather: Fine, Rail Position: +6m 1000m -W/Post, +3m Remainder; Sectional 608m

Section Field Time	es						Overall 0:58.47 (0:13.67)	L800 0:44.80 (0:10.33)	L600 0:34.47 (0:11.04)	L400 0:23.42 (0:11.51)	L200 0:11.91 (0:11.91)		
Position	#	Horse/Jockey	Barrier	Top Speed [km/h]	Fastest Section	First 400m						Margin	Distance Travelled From Winner [m]
1	5	STORYTELLER	5	71.7	0:10.27	0:24.54	0:58.47	0:44.20 [8]	0:33.93 [6]	0:23.15 [5]	0:11.72 [4]	0:58.47	
		Todd Pannell		800-600	800-600		(0:14.27)	(0:10.27)	(0:10.78)	(0:11.43)	(0:11.72)		
2	2	LARKHAM	2	69.5	0:10.52	0:25.00	0:58.60	0:44.12 [11]	0:33.60 [11]	0:22.78 [11]	0:11.71 [8]	0.13L	+7
		Alana Livesey		800-600	800-600		(0:14.48)	(0:10.52)	(0:10.82)	(0:11.07)	(0:11.71)		
3	7	BABAYKA	7	70.8	0:10.40	0:24.20	0:58.60	0:44.80 [3]	0:34.40 [2]	0:23.47 [2]	0:12.02 [2]	0:58.60	+2
		Stacey Metcalfe		800-600	800-600		(0:13.80)	(0:10.40)	(0:10.93)	(0:11.45)	(0:12.02)		
4	11	THEBIGSOSSO	11	70.4	0:10.50	0:24.62	0:58.67	0:44.55 [6]	0:34.05 [7]	0:23.15 [7]	0:11.86 [6]	0.07L	+5
		Callan Murray		800-600	800-600		(0:14.12)	(0:10.50)	(0:10.90)	(0:11.28)	(0:11.86)		
5	10	PRINCE REICHWEITE	10	69.6	0:10.48	0:24.78	0:58.70	0:44.40 [9]	0:33.92 [9]	0:23.04 [9]	0:11.71 [11]	0.03L	+3
		Caitlin Jones		800-600	800-600		(0:14.30)	(0:10.48)	(0:10.88)	(0:11.33)	(0:11.71)		
6	12	LITTLE RICH BOY	12	70.3	0:10.55	0:24.35	0:58.77	0:44.97 [2]	0:34.42 [5]	0:23.31 [6]	0:11.84 [10]	0.07L	+6
		Jason Holder		800-600	800-600		(0:13.80)	(0:10.55)	(0:11.11)	(0:11.47)	(0:11.84)		
7	9	KUBLAI	9	69.9	0:10.42	0:24.32	0:58.81	0:44.91 [5]	0:34.49 [4]	0:23.53 [4]	0:12.05 [5]	0.04L	+5
		Rochelle Milnes		800-600	800-600		(0:13.90)	(0:10.42)	(0:10.96)	(0:11.48)	(0:12.05)		
8	1	IMPORTANT PRODUCT	1	70.5	0:10.38	0:24.26	0:58.93	0:45.05 [4]	0:34.67 [3]	0:23.77 [3]	0:12.29 [3]	0.12L	+7
		Jake Toeroek		800-600	800-600		(0:13.88)	(0:10.38)	(0:10.90)	(0:11.48)	(0:12.28)		
9	8	FOSTER STREET	8	68.9	0:10.61	0:24.99	0:58.94	0:44.56 [10]	0:33.95 [10]	0:23.13 [10]	0:12.02 [9]	0.01L	+5

(0:14.38)

0:58.95

(0:14.26)

0:24.78

(0:10.61)

0:44.69 [7]

(0:10.52)

(0:10.82)

0:34.17 [8]

(0:10.85)

(0:11.11)

0:23.32 [8]

(0:11.20)

(0:12.02)

0:12.12 [7]

(0:12.12)

Scratched: Dawn Issue (#3), Game Cove (#13)

No data available

ZUFASTA

10

Dom Tourneur

Nichola Yuen

Report Created: Sat 16 March 2024 17:31:02 GMT+11 (Note: Timing is based on positional data)

[] Position in running at each section and finish

No data available at this section

# Saddle cloth number

800-600

70.4

800-600

Background shading for fastest section

800-600

0:10.52

800-600



0.01L

+6



## **Morphettville Parks SA**

## Race 8: Petaluma Handicap (Heat of Festival State Sprint Series) -1000m



16 March 2024 - 4:38PM

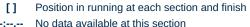
Track Rating: Good 4, Weather: Fine, Rail Position: +6m 1000m -W/Post, +3m

Remainder; Sectional 608m

								-					
Section Field Tim	es						Overall 0:58.47	L800 0:44.80	L600 0:34.47	L400 0:23.42	L200 0:11.91		
							(0:13.67)	(0:10.33)	(0:11.04)	(0:11.51)	(0:11.91)		
Position	#	Horse/Jockey	Barrier	Top Speed [km/h]	Fastest Section	First 400m						Margin	Distance Travelled From Winner [m]
11	4	LIMITED RISK	4	72.8	0:10.33	0:24.00	0:59.20	0:45.53 [1]	0:35.20 [1]	0:24.16 [1]	0:12.65 [1]	0.25L	+2
		Kavla Crowther		1000-800	800-600		(0:13.67)	(0:10.33)	(0:11.04)	(0:11.51)	(0:12.65)		

Scratched: Dawn Issue (#3), Game Cove (#13)

Report Created: Sat 16 March 2024 17:31:02 GMT+11 (Note: Timing is based on positional data)



Saddle cloth number



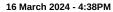


# Horse/Jockey Name STORYTELLER Finish Rank 1 Fastest Section Time (Section) 0:10.27 (L800) Top Speed [km/h] (Section) 71.7 (L800) Race State Finished



## Morphettville Parks SA - Professional

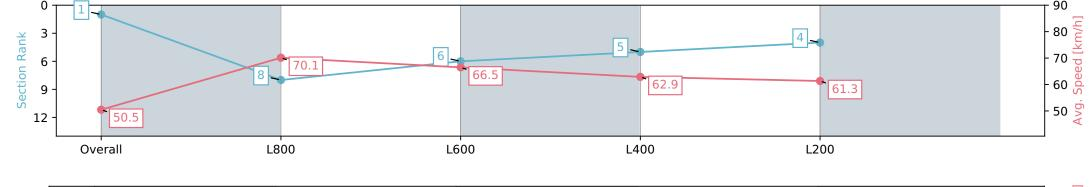
Race 8: Petaluma Handicap (Heat of Festival State Sprint Series) - 1000m

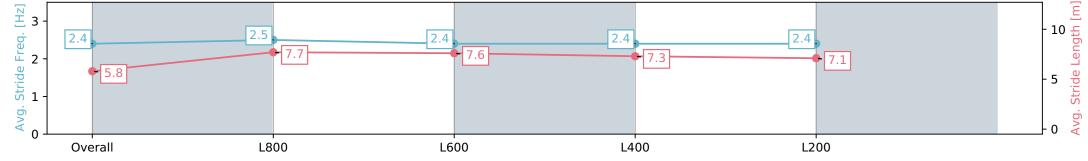




Track Rating: Good 4, Weather: Fine, Rail Position: +6m 1000m -W/ Post, +3m Remainder; Sectional 608m

Section	Overall	L1000	L800	L600	L400
Section Times	0:58.47 [1] (0:14.27)	0:44.20 [8] (0:10.27)	0:33.93 [6] (0:10.78)	0:23.15 [5] (0:11.43)	0:11.72 [4] (0:11.72)
Average Speed [km/h]	50.5	70.1	66.5	62.9	61.3
Top Speed [km/h]	71.2	71.7	69.3	63.8	63.1
Avg. Dist. to Rail [m]	3.5	0.7	0.7	0.6	2.0
Avg. Stride Freq. [Hz]	2.4	2.5	2.4	2.4	2.4
Avg. Stride Length [m]	5.8	7.7	7.6	7.3	7.1





Report Created: Sat 16 March 2024 17:31:05 GMT+11 (Note: Timing is based on positional data)

[] Ranking at each section and finish

-:--.- No data available at this section



Horse/Jockey Name	LARKHAM
Finish Rank	2
Fastest Section Time (Section)	0:10.52 (L800)
Top Speed [km/h] (Section)	69.5 (L800)
Race State	Finished



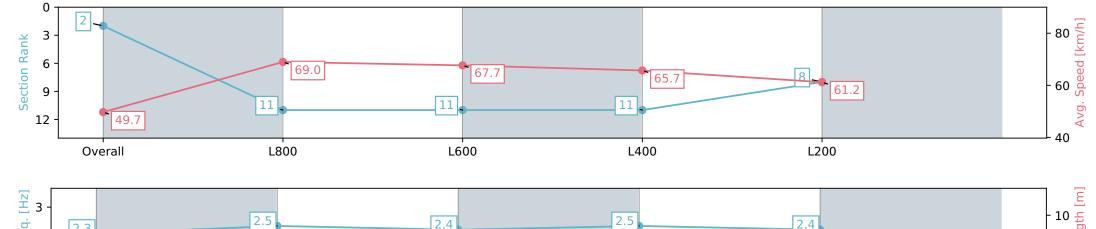
Race 8: Petaluma Handicap (Heat of Festival State Sprint Series) - 1000m

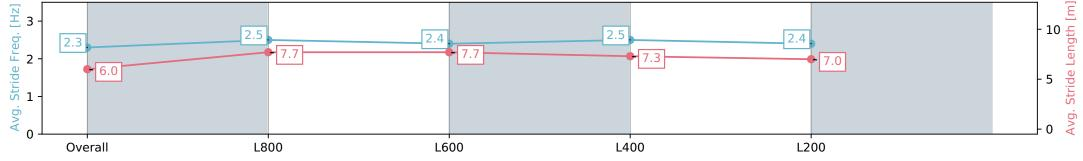
16 March 2024 - 4:38PM



Track Rating: Good 4, Weather: Fine, Rail Position: +6m 1000m -W/ Post, +3m Remainder; Sectional 608m

Section	Overall	L1000	L800	L600	L400
Section Times	0:58.60 [2] (0:14.48)	0:44.12 [11] (0:10.52)	0:33.60 [11] (0:10.82)	0:22.78 [11] (0:11.07)	0:11.71 [8] (0:11.71)
Average Speed [km/h]	49.7	69.0	67.7	65.7	61.2
Top Speed [km/h]	68.1	69.5	68.5	67.5	64.0
Avg. Dist. to Rail [m]	8.1	2.8	2.8	7.3	8.8
Avg. Stride Freq. [Hz]	2.3	2.5	2.4	2.5	2.4
Avg. Stride Length [m]	6.0	7.7	7.7	7.3	7.0





Report Created: Sat 16 March 2024 17:31:07 GMT+11 (Note: Timing is based on positional data)

[] Ranking at each section and finish

-:--- No data available at this section

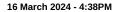


# Horse/Jockey Name BABAYKA Finish Rank 3 Fastest Section Time (Section) Top Speed [km/h] (Section) Race State BABAYKA 3 Fastest Section Time (Section) 70.8 (L800) Finished



## Morphettville Parks SA - Professional

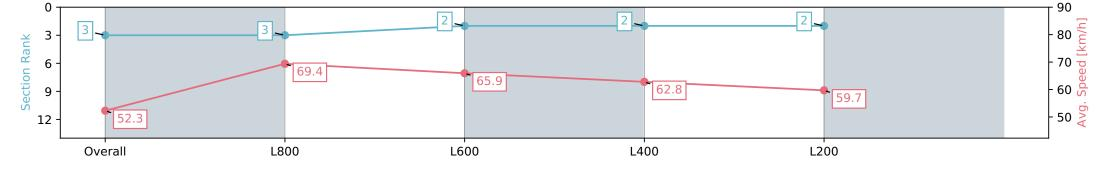
Race 8: Petaluma Handicap (Heat of Festival State Sprint Series) - 1000m

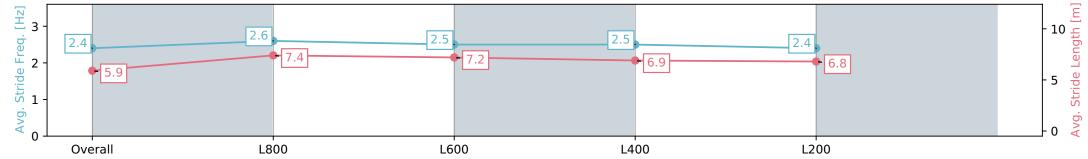




Track Rating: Good 4, Weather: Fine, Rail Position: +6m 1000m -W/ Post, +3m Remainder; Sectional 608m

Section	Overall	L1000	L800	L600	L400
Section Times	0:58.60 [3] (0:13.80)	0:44.80 [3] (0:10.40)	0:34.40 [2] (0:10.93)	0:23.47 [2] (0:11.45)	0:12.02 [2] (0:12.02)
Average Speed [km/h]	52.3	69.4	65.9	62.8	59.7
Top Speed [km/h]	70.4	70.8	67.0	63.7	61.8
Avg. Dist. to Rail [m]	8.1	2.1	0.5	0.5	2.5
Avg. Stride Freq. [Hz]	2.4	2.6	2.5	2.5	2.4
Avg. Stride Length [m]	5.9	7.4	7.2	6.9	6.8





Report Created: Sat 16 March 2024 17:31:09 GMT+11 (Note: Timing is based on positional data)

[] Ranking at each section and finish

-:--.- No data available at this section



Horse/Jockey Name	THEBIGSOSSO	
Finish Rank	4	
Fastest Section Time (Section)	0:10.50 (L800)	
Top Speed [km/h] (Section)	70.4 (L800)	
Race State	Finished	



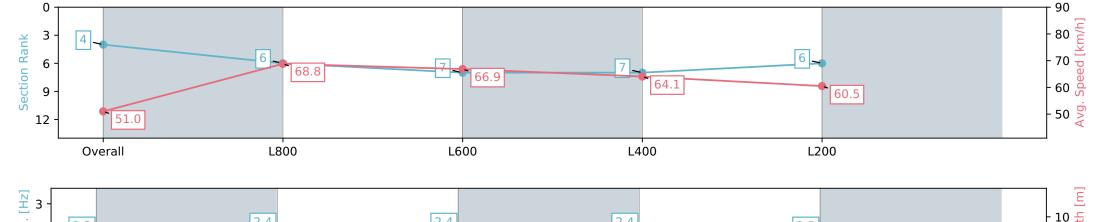
Race 8: Petaluma Handicap (Heat of Festival State Sprint Series) - 1000m

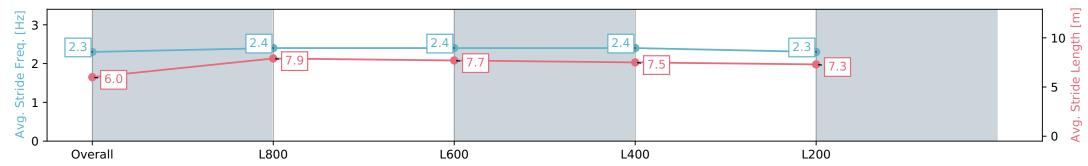
16 March 2024 - 4:38PM



Track Rating: Good 4, Weather: Fine, Rail Position: +6m 1000m -W/ Post, +3m Remainder; Sectional 608m

Section	Overall	L1000	L800	L600	L400
Section Times	0:58.67 [4] (0:14.12)	0:44.55 [6] (0:10.50)	0:34.05 [7] (0:10.90)	0:23.15 [7] (0:11.28)	0:11.86 [6] (0:11.86)
Average Speed [km/h]	51.0	68.8	66.9	64.1	60.5
Top Speed [km/h]	68.7	70.4	67.7	65.5	63.4
Avg. Dist. to Rail [m]	3.8	1.9	1.8	5.0	7.3
Avg. Stride Freq. [Hz]	2.3	2.4	2.4	2.4	2.3
Avg. Stride Length [m]	6.0	7.9	7.7	7.5	7.3





Report Created: Sat 16 March 2024 17:31:12 GMT+11 (Note: Timing is based on positional data)

[] Ranking at each section and finish

:--.- No data available at this section



Horse/Jockey Name	PRINCE REICHWEITE
Finish Rank	5
Fastest Section Time (Section)	0:10.48 (L800)
Top Speed [km/h] (Section)	69.6 (L800)
Race State	Finished



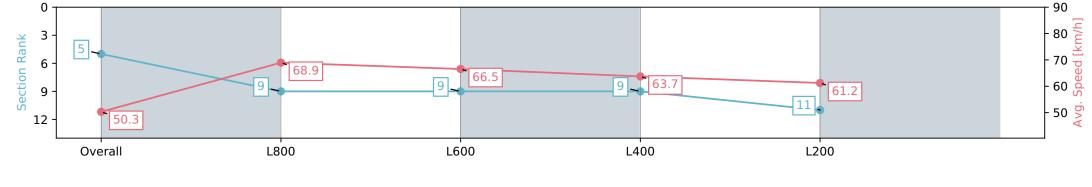
Race 8: Petaluma Handicap (Heat of Festival State Sprint Series) - 1000m

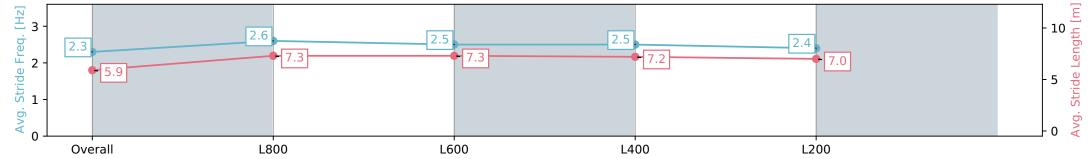
16 March 2024 - 4:38PM



Track Rating: Good 4, Weather: Fine, Rail Position: +6m 1000m -W/ Post, +3m Remainder; Sectional 608m

Section	Overall	L1000	L800	L600	L400
Section Times	0:58.70 [5] (0:14.30)	0:44.40 [9] (0:10.48)	0:33.92 [9] (0:10.88)	0:23.04 [9] (0:11.33)	0:11.71 [11] (0:11.71)
Average Speed [km/h]	50.3	68.9	66.5	63.7	61.2
Top Speed [km/h]	69.0	69.6	67.5	65.5	62.9
Avg. Dist. to Rail [m]	3.8	1.1	1.1	1.8	2.7
Avg. Stride Freq. [Hz]	2.3	2.6	2.5	2.5	2.4
Avg. Stride Length [m]	5.9	7.3	7.3	7.2	7.0





Report Created: Sat 16 March 2024 17:31:14 GMT+11 (Note: Timing is based on positional data)

[] Ranking at each section and finish

-:--.- No data available at this section




# Horse/Jockey Name LITTLE RICH BOY Finish Rank 6 Fastest Section Time (Section) Top Speed [km/h] (Section) Race State LITTLE RICH BOY 6 70.3 (L800) Finished



## Morphettville Parks SA - Professional

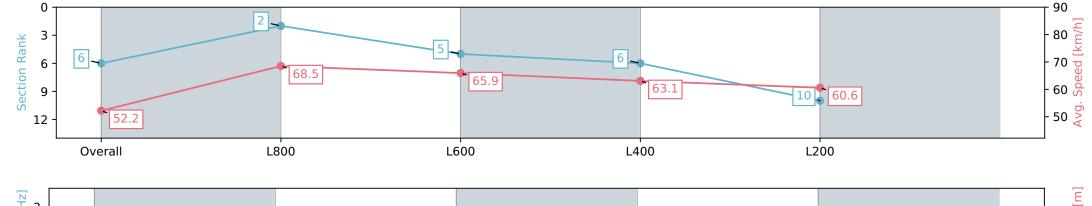
Race 8: Petaluma Handicap (Heat of Festival State Sprint Series) - 1000m

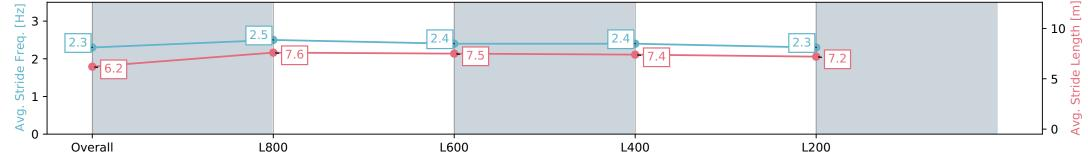




Track Rating: Good 4, Weather: Fine, Rail Position: +6m 1000m -W/ Post, +3m Remainder; Sectional 608m

Section	Overall	L1000	L800	L600	L400
Section Times	0:58.77 [6] (0:13.80)	0:44.97 [2] (0:10.55)	0:34.42 [5] (0:11.11)	0:23.31 [6] (0:11.47)	0:11.84 [10] (0:11.84)
Average Speed [km/h]	52.2	68.5	65.9	63.1	60.6
Top Speed [km/h]	70.0	70.3	67.4	63.6	62.7
Avg. Dist. to Rail [m]	1.3	0.7	2.9	3.3	3.3
Avg. Stride Freq. [Hz]	2.3	2.5	2.4	2.4	2.3
Avg. Stride Length [m]	6.2	7.6	7.5	7.4	7.2





Report Created: Sat 16 March 2024 17:31:16 GMT+11 (Note: Timing is based on positional data)

[] Ranking at each section and finish

-:--- No data available at this section



### 



## **Morphettville Parks SA - Professional**

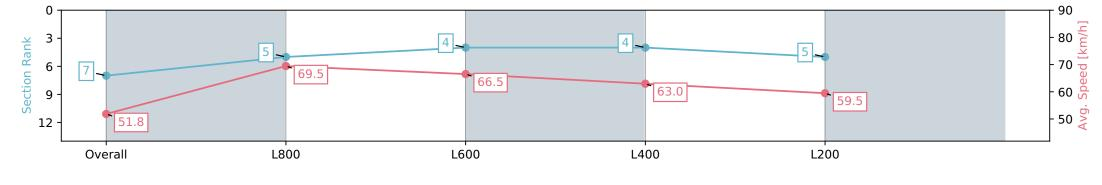
Race 8: Petaluma Handicap (Heat of Festival State Sprint Series) - 1000m

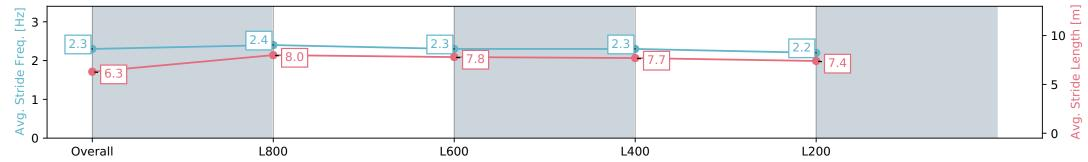
16 March 2024 - 4:38PM



Track Rating: Good 4, Weather: Fine, Rail Position: +6m 1000m -W/ Post, +3m Remainder; Sectional 608m

Section	Overall	L1000	L800	L600	L400
Section Times	0:58.81 [7] (0:13.90)	0:44.91 [5] (0:10.42)	0:34.49 [4] (0:10.96)	0:23.53 [4] (0:11.48)	0:12.05 [5] (0:12.05)
Average Speed [km/h]	51.8	69.5	66.5	63.0	59.5
Top Speed [km/h]	68.5	69.9	68.2	64.5	61.7
Avg. Dist. to Rail [m]	5.7	2.5	1.9	2.9	4.3
Avg. Stride Freq. [Hz]	2.3	2.4	2.3	2.3	2.2
Avg. Stride Length [m]	6.3	8.0	7.8	7.7	7.4





Report Created: Sat 16 March 2024 17:31:18 GMT+11 (Note: Timing is based on positional data)

[] Ranking at each section and finish

:--.- No data available at this section



Horse/Jockey Name	IMPORTANT PRODUCT
Finish Rank	8
Fastest Section Time (Section)	0:10.38 (L800)
Top Speed [km/h] (Section)	70.5 (L800)
Race State	Finished



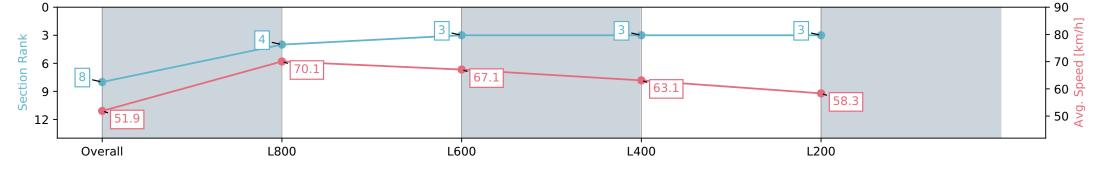
Race 8: Petaluma Handicap (Heat of Festival State Sprint Series) - 1000m

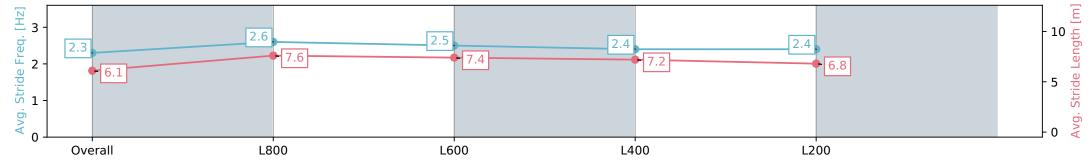
16 March 2024 - 4:38PM



Track Rating: Good 4, Weather: Fine, Rail Position: +6m 1000m -W/ Post, +3m Remainder; Sectional 608m

Section	Overall	L1000	L800	L600	L400
Section Times	0:58.93 [8] (0:13.88)	0:45.05 [4] (0:10.38)	0:34.67 [3] (0:10.90)	0:23.77 [3] (0:11.48)	0:12.29 [3] (0:12.28)
Average Speed [km/h]	51.9	70.1	67.1	63.1	58.3
Top Speed [km/h]	69.0	70.5	68.9	65.7	61.0
Avg. Dist. to Rail [m]	7.2	3.7	2.8	4.0	5.6
Avg. Stride Freq. [Hz]	2.3	2.6	2.5	2.4	2.4
Avg. Stride Length [m]	6.1	7.6	7.4	7.2	6.8





Report Created: Sat 16 March 2024 17:31:21 GMT+11 (Note: Timing is based on positional data)

[] Ranking at each section and finish


-:--.- No data available at this section



Horse/Jockey Name	FOSTER STREET
Finish Rank	9
Fastest Section Time (Section)	0:10.61 (L800)
Top Speed [km/h] (Section)	68.9 (L800)
Race State	Finished



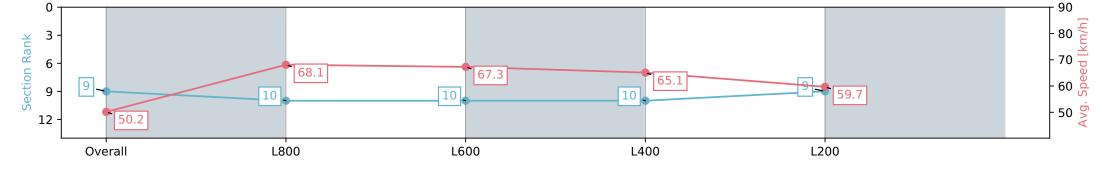
Race 8: Petaluma Handicap (Heat of Festival State Sprint Series) - 1000m

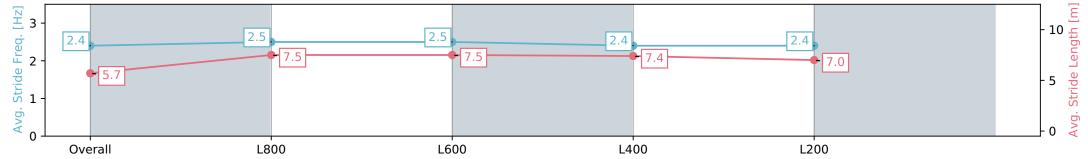




Track Rating: Good 4, Weather: Fine, Rail Position: +6m 1000m -W/ Post, +3m Remainder; Sectional 608m

Section	Overall	L1000	L800	L600	L400
Section Times	0:58.94 [9] (0:14.38)	0:44.56 [10] (0:10.61)	0:33.95 [10] (0:10.82)	0:23.13 [10] (0:11.11)	0:12.02 [9] (0:12.02)
Average Speed [km/h]	50.2	68.1	67.3	65.1	59.7
Top Speed [km/h]	68.1	68.9	67.3	67.1	62.6
Avg. Dist. to Rail [m]	5.5	2.0	1.8	3.4	6.5
Avg. Stride Freq. [Hz]	2.4	2.5	2.5	2.4	2.4
Avg. Stride Length [m]	5.7	7.5	7.5	7.4	7.0





Report Created: Sat 16 March 2024 17:31:23 GMT+11 (Note: Timing is based on positional data)

[] Ranking at each section and finish

-:--- No data available at this section



# Horse/Jockey Name ZUFASTA Finish Rank 10 Fastest Section Time (Section) 0:10.52 (L800) Top Speed [km/h] (Section) 70.4 (L800) Race State Finished



## Morphettville Parks SA - Professional

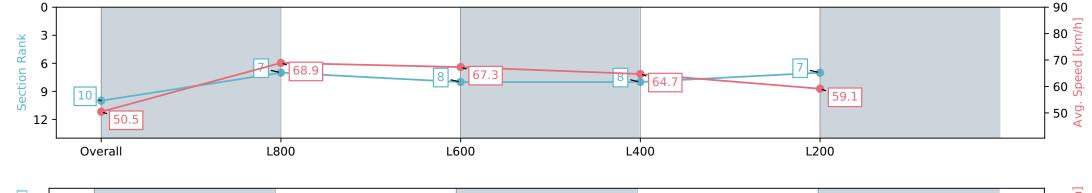
Race 8: Petaluma Handicap (Heat of Festival State Sprint Series) - 1000m

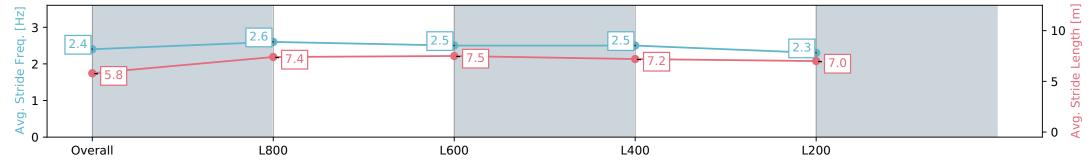
16 March 2024 - 4:38PM



Track Rating: Good 4, Weather: Fine, Rail Position: +6m 1000m -W/ Post, +3m Remainder; Sectional 608m

Section	Overall	L1000	L800	L600	L400
Section Times	0:58.95 [10] (0:14.26)	0:44.69 [7] (0:10.52)	0:34.17 [8] (0:10.85)	0:23.32 [8] (0:11.20)	0:12.12 [7] (0:12.12)
Average Speed [km/h]	50.5	68.9	67.3	64.7	59.1
Top Speed [km/h]	67.8	70.4	68.1	66.5	63.0
Avg. Dist. to Rail [m]	6.6	2.7	2.1	5.5	7.5
Avg. Stride Freq. [Hz]	2.4	2.6	2.5	2.5	2.3
Avg. Stride Length [m]	5.8	7.4	7.5	7.2	7.0





Report Created: Sat 16 March 2024 17:31:25 GMT+11 (Note: Timing is based on positional data)

[] Ranking at each section and finish

-:--- No data available at this section



# Horse/Jockey Name LIMITED RISK Finish Rank 11 Fastest Section Time (Section) Top Speed [km/h] (Section) Race State LIMITED RISK 11 Finished



## **Morphettville Parks SA - Professional**

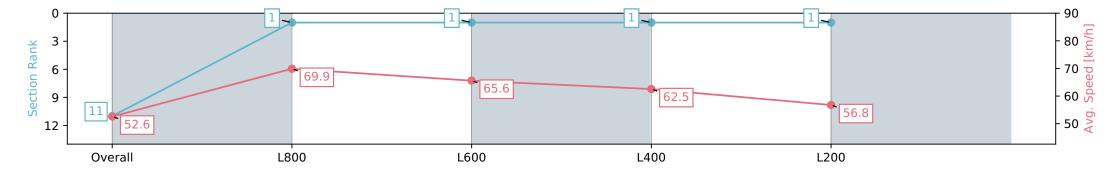
Race 8: Petaluma Handicap (Heat of Festival State Sprint Series) - 1000m

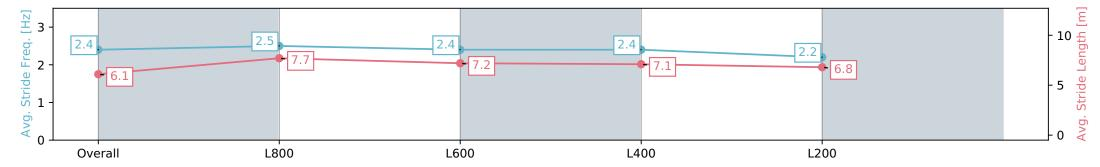
16 March 2024 - 4:38PM



Track Rating: Good 4, Weather: Fine, Rail Position: +6m 1000m -W/ Post, +3m Remainder; Sectional 608m

Section	Overall	L1000	L800	L600	L400
Section Times	0:59.20 [11] (0:13.67)	0:45.53 [1] (0:10.33)	0:35.20 [1] (0:11.04)	0:24.16 [1] (0:11.51)	0:12.65 [1] (0:12.65)
Average Speed [km/h]	52.6	69.9	65.6	62.5	56.8
Top Speed [km/h]	72.8	72.2	67.8	63.7	60.7
Avg. Dist. to Rail [m]	1.6	0.7	0.7	0.8	0.3
Avg. Stride Freq. [Hz]	2.4	2.5	2.4	2.4	2.2
Avg. Stride Length [m]	6.1	7.7	7.2	7.1	6.8





Report Created: Sat 16 March 2024 17:31:28 GMT+11 (Note: Timing is based on positional data)

[] Ranking at each section and finish

-:--- No data available at this section

