

Morphettville Parks SA

Race 5: Triple M Handicap (Heat of Adelaide in Autumn Series) - 1250m

16 March 2024 - 2:49PM



Track Rating: Good 4, Weather: Fine, Rail Position: +6m 1000m -W/Post, +3m Remainder; Sectional 608m

					iter	inaniaor,	ocotional o							
Section Field Time	es						Overall 1:14.70 (0:16.64)	L1000 0:58.06 (0:10.82)	L800 0:47.24 (0:11.23)	L600 0:36.01 (0:11.48)	L400 0:24.53 (0:12.22)	L200 0:12.31 (0:12.31)		
Position	#	Horse/Jockey	Barrier	Top Speed [km/h]	Fastest Section	First 400m							Margin	Distance Travelled From Winner [m]
1	6	TRES BELLE	6	68.0	0:10.94	0:25.67	1:14.70	0:57.21 [13]	0:46.27 [11]	0:34.95 [10]	0:23.50 [9]	0:12.03 [6]	1:14.70	
		Jake Toeroek		1000-800	1000-800		(0:17.49)	(0:10.94)	(0:11.32)	(0:11.45)	(0:11.47)	(0:12.03)		
2	5	CARARADA	5	67.5	0:10.95	0:25.51	1:14.70	0:57.32 [9]	0:46.37 [9]	0:35.09 [9]	0:23.62 [7]	0:12.09 [4]	1:14.70	-1
		Jason Holder		1000-800	1000-800		(0:17.38)	(0:10.95)	(0:11.28)	(0:11.47)	(0:11.53)	(0:12.09)		
3	14	TOBIWASHI	14	68.7	0:10.95	0:24.88	1:15.04	0:58.30 [2]	0:47.35 [2]	0:36.06 [2]	0:24.63 [2]	0:12.66 [1]	0.34L	-3
		Alana Livesey		1000-800	1000-800		(0:16.74)	(0:10.95)	(0:11.28)	(0:11.43)	(0:11.97)	(0:12.66)		
4	10	EXALTED KATE	10	67.0	0:10.95	0:25.54	1:15.05	0:57.77 [8]	0:46.82 [8]	0:35.57 [6]	0:23.99 [6]	0:12.41 [5]	0.01L	+9
		Rochelle Milnes		1000-800	1000-800		(0:17.28)	(0:10.95)	(0:11.25)	(0:11.57)	(0:11.57)	(0:12.41)		
5	7	BABY ALEX	7	66.1	0:11.08	0:25.89	1:15.11	0:57.52 [14]	0:46.44 [13]	0:35.08 [13]	0:23.60 [13]	0:12.20 [9]	0.06L	+1
		Todd Pannell		1000-800	1000-800		(0:17.59)	(0:11.08)	(0:11.36)	(0:11.48)	(0:11.40)	(0:12.20)		
6	3	ANDREW'S MEMORY	3	67.5	0:11.06	0:25.22	1:15.14	0:58.15 [5]	0:47.09 [6]	0:35.77 [4]	0:24.30 [4]	0:12.61 [3]	0.03L	+0
		Jeffrey Maund		1000-800	1000-800		(0:16.99)	(0:11.06)	(0:11.32)	(0:11.47)	(0:11.69)	(0:12.61)	1	
7	1	HUMBOLDT	1	67.9	0:11.05	0:25.61	1:15.18	0:57.79 [10]	0:46.74 [12]	0:35.36 [12]	0:23.68 [12]	0:12.19 [10]	0.04L	+3
		Jessica Eaton		1200-1000	1000-800		(0:17.39)	(0:11.05)	(0:11.38)	(0:11.68)	(0:11.49)	(0:12.19)		
8	13	MISS VIGNETTE	13	68.8	0:10.98	0:25.10	1:15.31	0:58.42 [4]	0:47.44 [4]	0:36.04 [3]	0:24.60 [3]	0:12.84 [2]	0.13L	-1
		Emily Finnegan		1200-1000	1000-800		(0:16.89)	(0:10.98)	(0:11.40)	(0:11.44)	(0:11.76)	(0:12.84)	1	
9	12	FANTASTIC HOST	12	66.2	0:11.22	0:25.89	1:15.47	0:57.99 [12]	0:46.77 [14]	0:35.38 [14]	0:23.67 [14]	0:12.22 [12]	0.16L	+6
		Caitlin Jones		1200-1000	1000-800		(0:17.48)	(0:11.22)	(0:11.39)	(0:11.71)	(0:11.45)	(0:12.22)		
10	11	SEAFARING	11	67.4	0:10.98	0:25.59	1:15.50	0:58.09 [11]	0:47.11 [10]	0:35.74 [11]	0:24.07 [11]	0:12.40 [11]	0.03L	+0
		Dom Tourneur		1000-800	1000-800		(0:17.41)	(0:10.98)	(0:11.37)	(0:11.67)	(0:11.67)	(0:12.40)		

Scratched: Frusciante (#15), Hisway (#16)

Report Created: Sat 16 March 2024 15:35:17 GMT+11 (Note: Timing is based on positional data)

Position in running at each section and finish #

-:--- No data available at this section

NA No data available

[]

Background shading for fastest section

Saddle cloth number

,

Page 1/16



Morphettville Parks SA

Race 5: Triple M Handicap (Heat of Adelaide in Autumn Series) - 1250m

16 March 2024 - 2:49PM



Track Rating: Good 4, Weather: Fine, Rail Position: +6m 1000m -W/Post, +3m Remainder; Sectional 608m

Section Field Time	es						Overall 1:14.70 (0:16.64)	L1000 0:58.06 (0:10.82)	L800 0:47.24 (0:11.23)	L600 0:36.01 (0:11.48)	L400 0:24.53 (0:12.22)	L200 0:12.31 (0:12.31)		
Position	#	Horse/Jockey	Barrier	Top Speed [km/h]	Fastest Section	First 400m							Margin	Distance Travelled From Winner [m]
11	4	BYWATERS ROAD	4	66.7	0:10.98	0:25.24	1:15.62	0:58.56 [6]	0:47.58 [5]	0:36.11 [7]	0:24.59 [5]	0:12.86 [8]	0.12L	-2
		Sheridan Clarke		1200-1000	1000-800		(0:17.06)	(0:10.98)	(0:11.47)	(0:11.52)	(0:11.73)	(0:12.86)		
12	9	DIDWEWIN	9	66.3	0:11.09	0:25.38	1:16.04	0:58.96 [7]	0:47.87 [7]	0:36.43 [8]	0:24.68 [10]	0:12.73 [13]	0.42L	+1
		Sophie Logan		800-600	1000-800		(0:17.08)	(0:11.09)	(0:11.44)	(0:11.75)	(0:11.95)	(0:12.73)		
13	2	DUTHY STREET	2	69.9	0:10.83	0:24.69	1:16.59	0:59.96 [1]	0:49.13 [1]	0:37.91 [1]	0:26.42 [1]	0:13.85 [7]	0.55L	-6
		Samuel Payne		1200-1000	1000-800		(0:16.63)	(0:10.83)	(0:11.22)	(0:11.49)	(0:12.56)	(0:13.85)		
14	8	CALL IT A HUNCH	8	67.9	0:11.08	0:25.06	1:17.72	1:00.95 [3]	0:49.87 [3]	0:38.33 [5]	0:26.63 [8]	0:14.39 [14]	1.13L	+5
		Nichola Yuen		1000-800	1000-800		(0:16.77)	(0:11.08)	(0:11.54)	(0:11.70)	(0:12.24)	(0:14.39)		

Scratched: Frusciante (#15), Hisway (#16)

Report Created: Sat 16 March 2024 15:35:17 GMT+11 (Note: Timing is based on positional data)

#

- [] Position in running at each section and finish
- -:--- No data available at this section

NA No data available

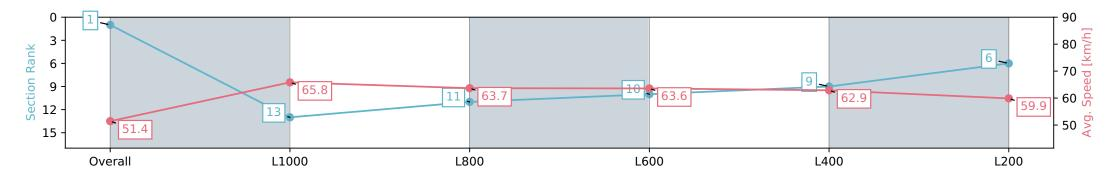
Background shading for fastest section

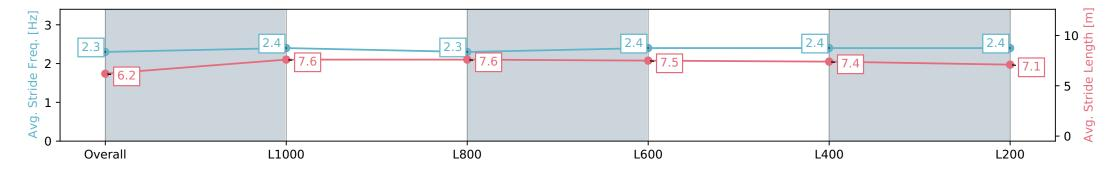
Saddle cloth number



Page 2/16

Horse/Jockey Name	TRES	BELLE		Morphettvil	le Parks SA - Professional	
Finish Rank	1			Race 5: Triple M Handicap (Heat of Adelaide in Autur Series) - 1250m		
Fastest Section Time (Section)	0:10.94	4 (L1000)	The second se		16 March 2024 - 2:49PM	
Top Speed [km/h] (Section)	68.0 (L	_1000)	RACINGSA			
Race State	Finished				/eather: Fine, Rail Position: +6m 1000m -W/ Remainder; Sectional 608m	
Section	Overall	L1000	L800	L600	L400	L200
Section Times	1:14.70 [1] (0:17.49)	0:57.21 [13] (0:10.94)	0:46.27 [11] (0:11.32)	0:34.95 [10] (0:11.45)	0:23.50 [9] (0:11.47)	0:12.03 [6] (0:12.03)
Average Speed [km/h]	51.4	65.8	63.7	63.6	62.9	59.9
Top Speed [km/h]	66.9	68.0	64.9	64.2	64.1	61.9
Avg. Dist. to Rail [m]	5.1	0.5	0.6	1.8	2.3	2.3
Avg. Stride Freq. [Hz]	2.3	2.4	2.3	2.4	2.4	2.4
Avg. Stride Length [m]	6.2	7.6	7.6	7.5	7.4	7.1





Report Created: Sat 16 March 2024 15:35:20 GMT+11 (Note: Timing is based on positional data)

Ranking at each section and finish []

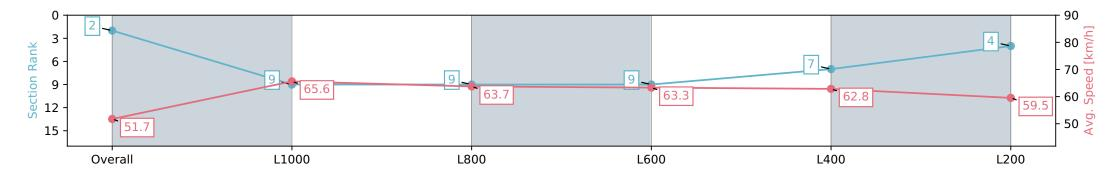
No data available at this section -0----

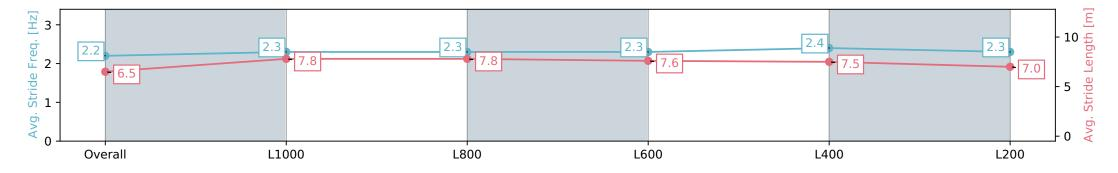
No data available NA



Page 3/16

Horse/Jockey Name	CARAF	RADA		Morphettvi	le Parks SA - Professional		
Finish Rank	2			Race 5: Triple M Ha	Race 5: Triple M Handicap (Heat of Adelaide in Autumn Series) - 1250m		
Fastest Section Time (Section)			The second se		,		
Top Speed [km/h] (Section)	Fop Speed [km/h] (Section) 67.5 (L1000)		RACINGSA		16 March 2024 - 2:49PM		
Race State	Finishe	Finished			/eather: Fine, Rail Position: +6m 1000m -W/ n Remainder; Sectional 608m		
Section	Overall	L1000	L800	L600	L400	L200	
Section Times	1:14.70 [2] (0:17.38)	0:57.32 [9] (0:10.95)	0:46.37 [9] (0:11.28)	0:35.09 [9] (0:11.47)	0:23.62 [7] (0:11.53)	0:12.09 [4] (0:12.09)	
Average Speed [km/h]	51.7	65.6	63.7	63.3	62.8	59.5	
Top Speed [km/h]	67.2	67.5	65.4	63.9	63.9	61.9	
Avg. Dist. to Rail [m]	2.0	0.5	0.2	1.3	4.8	5.9	
Avg. Stride Freq. [Hz]	2.2	2.3	2.3	2.3	2.4	2.3	
Avg. Stride Length [m]	6.5	7.8	7.8	7.6	7.5	7.0	





Report Created: Sat 16 March 2024 15:35:23 GMT+11 (Note: Timing is based on positional data)

Ranking at each section and finish []

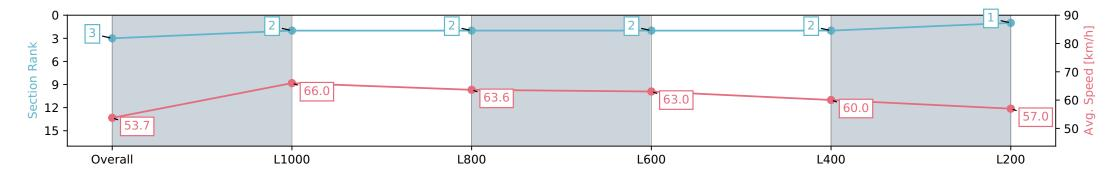
No data available at this section -:--.--

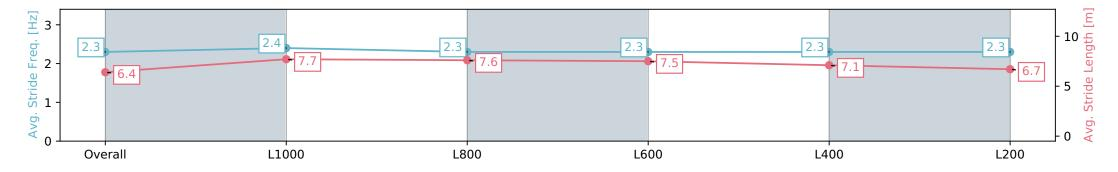
No data available NA



Page 4/16

Horse/Jockey Name	TOBI	WASHI		Morphettville Parks SA - Professional				
Finish Rank	3			Race 5: Triple M Handicap (Heat of Adelaide in Autumn				
Fastest Section Time (Section)		95 (L1000)	The second s	Series) - 1250m				
Top Speed [km/h] (Section)	68.7 (L1000)	RACINGSA	16 March 2024 - 2:49PM		Morphettville		
Race State	Finisł	ned			Weather: Fine, Rail Position: +6m 1000m -W/ m Remainder; Sectional 608m			
Section	Overall	L1000	L800	L600	L400	L200		
Section Times	1:15.04 [3] (0:16.74)	0:58.30 [2] (0:10.95)	0:47.35 [2] (0:11.28)	0:36.06 [2] (0:11.43)	0:24.63 [2] (0:11.97)	0:12.66 [1] (0:12.66)		
Average Speed [km/h]	53.7	66.0	63.6	63.0	60.0	57.0		
Top Speed [km/h]	67.4	68.7	65.6	64.7	63.0	58.8		
Avg. Dist. to Rail [m]	3.3	0.5	0.7	0.4	1.3	2.9		
Avg. Stride Freq. [Hz]	2.3	2.4	2.3	2.3	2.3	2.3		
Avg. Stride Length [m]	6.4	7.7	7.6	7.5	7.1	6.7		





Report Created: Sat 16 March 2024 15:35:25 GMT+11 (Note: Timing is based on positional data)

Ranking at each section and finish []

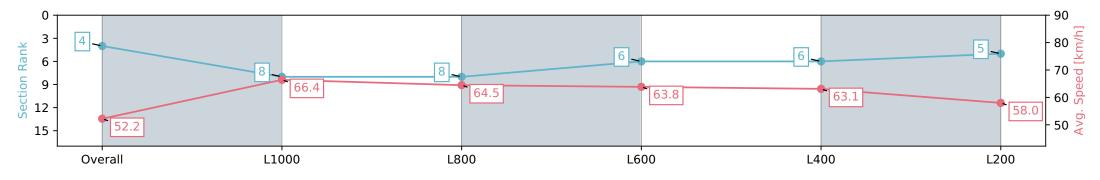
No data available at this section -0----

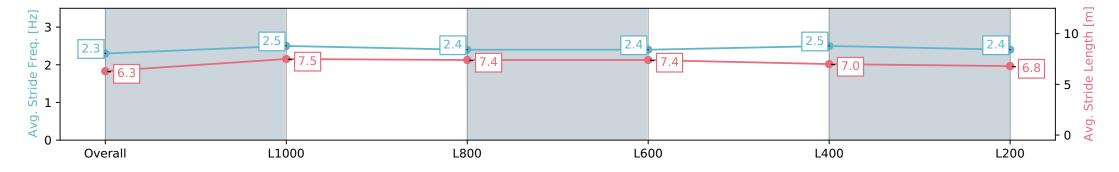
No data available NA



Page 5/16

Horse/Jockey Name	EXALT	ED KATE		Morphettvi	ille Parks SA - Professional	
Finish Rank	4		Sent 1	Race 5: Triple M H	andicap (Heat of Adelaide in Autumn	
Fastest Section Time (Section)	0:10.9	5 (L1000)	The	Series) - 1250m		
Top Speed [km/h] (Section)	67.0 (L	.1000)	RACINGSA		16 March 2024 - 2:49PM	
Race State	Finish	Finished		Track Rating: Good 4, Weather: Fine, Rail Position: +6m 1000m -W/ Post, +3m Remainder; Sectional 608m		
Section	Overall	L1000	L800	L600	L400	L200
Section Times	1:15.05 [4] (0:17.28)	0:57.77 [8] (0:10.95)	0:46.82 [8] (0:11.25)	0:35.57 [6] (0:11.57)	0:23.99 [6] (0:11.57)	0:12.41 [5] (0:12.41)
Average Speed [km/h]	52.2	66.4	64.5	63.8	63.1	58.0
Top Speed [km/h]	66.8	67.0	66.8	65.4	65.1	61.8
Avg. Dist. to Rail [m]	8.3	2.0	2.1	5.0	7.7	8.7
Avg. Stride Freq. [Hz]	2.3	2.5	2.4	2.4	2.5	2.4
Avg. Stride Length [m]	6.3	7.5	7.4	7.4	7.0	6.8





Report Created: Sat 16 March 2024 15:35:28 GMT+11 (Note: Timing is based on positional data)

Ranking at each section and finish []

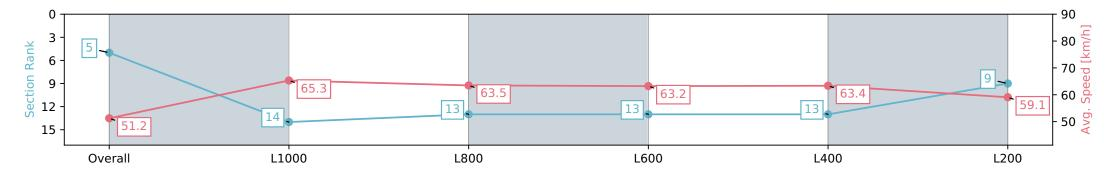
No data available at this section -----

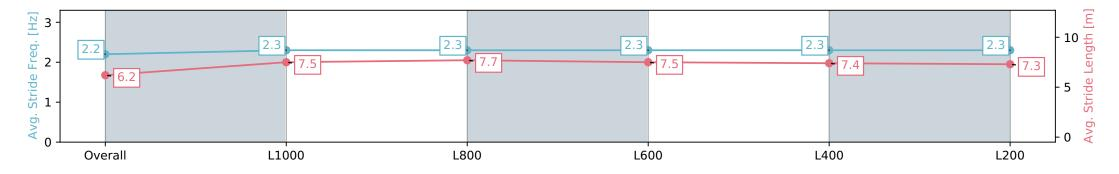
No data available NA



Page 6/16

Horse/Jockey Name	BABY	ALEX		Morphettville Parks SA - Professional				
Finish Rank					ndicap (Heat of Adelaide in Autumn Series) - 1250m			
Fastest Section Time (Section)	0:11.0	8 (L1000)	The second se)	•			
Top Speed [km/h] (Section)	66.1 (L	_1000)	RACINGSA	k	March 2024 - 2:49PM	Morphettville		
Race State	Finish	Finished			Track Rating: Good 4, Weather: Fine, Rail Position: +6m 1000m -W/ Post, +3m Remainder; Sectional 608m			
Section	Overall	L1000	L800	L600	L400	L200		
Section Times	1:15.11 [5] (0:17.59)	0:57.52 [14] (0:11.08)	0:46.44 [13] (0:11.36)	0:35.08 [13] (0:11.48)	0:23.60 [13] (0:11.40)	0:12.20 [9] (0:12.20)		
Average Speed [km/h]	51.2	65.3	63.5	63.2	63.4	59.1		
Top Speed [km/h]	65.9	66.1	64.8	64.2	64.2	61.5		
Avg. Dist. to Rail [m]	7.0	1.2	0.8	1.3	3.1	6.9		
Avg. Stride Freq. [Hz]	2.2	2.3	2.3	2.3	2.3	2.3		
Avg. Stride Length [m]	6.2	7.5	7.7	7.5	7.4	7.3		





Report Created: Sat 16 March 2024 15:35:30 GMT+11 (Note: Timing is based on positional data)

Ranking at each section and finish []

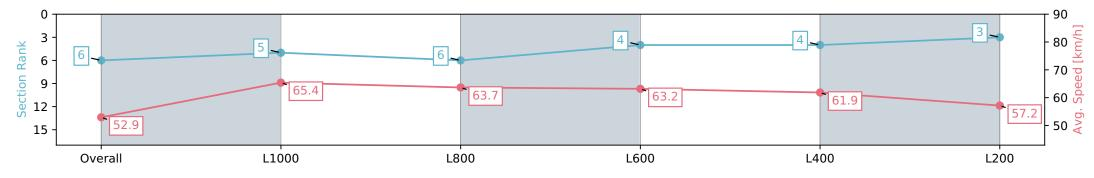
No data available at this section -0----

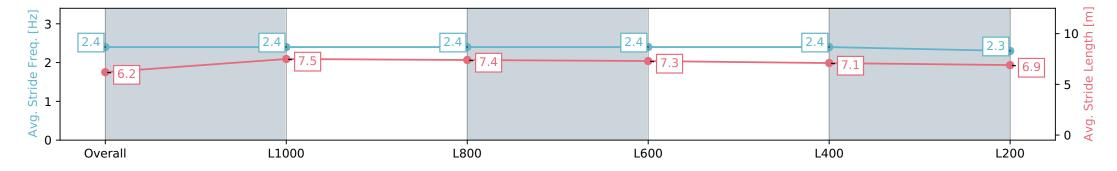
No data available NA



Page 7/16

Horse/Jockey Name	ANDR	EW'S MEMORY		Morphettvi	lle Parks SA - Professional	
Finish Rank	6			Race 5: Triple M Ha	Race 5: Triple M Handicap (Heat of Adelaide in Autumn Series) - 1250m	
Fastest Section Time (Section)	astest Section Time (Section) 0:11.06 (L1000)		The second se	m so		Morphettville
op Speed [km/h] (Section) 67.5		.1000)	RACINGSA		16 March 2024 - 2:49PM	
Race State	Finish	Finished		Track Rating: Good 4, Weather: Fine, Rail Position: +6m 1000m -W/ Post, +3m Remainder; Sectional 608m		
Section	Overall	L1000	L800	L600	L400	L200
Section Times	1:15.14 [6] (0:16.99)	0:58.15 [5] (0:11.06)	0:47.09 [6] (0:11.32)	0:35.77 [4] (0:11.47)	0:24.30 [4] (0:11.69)	0:12.61 [3] (0:12.61)
Average Speed [km/h]	52.9	65.4	63.7	63.2	61.9	57.2
Top Speed [km/h]	67.4	67.5	65.7	64.0	63.8	61.1
Avg. Dist. to Rail [m]	2.3	0.9	0.8	1.2	3.4	4.9
Avg. Stride Freq. [Hz]	2.4	2.4	2.4	2.4	2.4	2.3
Avg. Stride Length [m]	6.2	7.5	7.4	7.3	7.1	6.9





Report Created: Sat 16 March 2024 15:35:33 GMT+11 (Note: Timing is based on positional data)

Ranking at each section and finish []

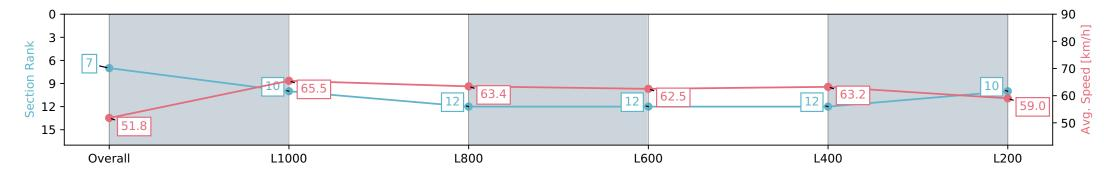
No data available at this section -----

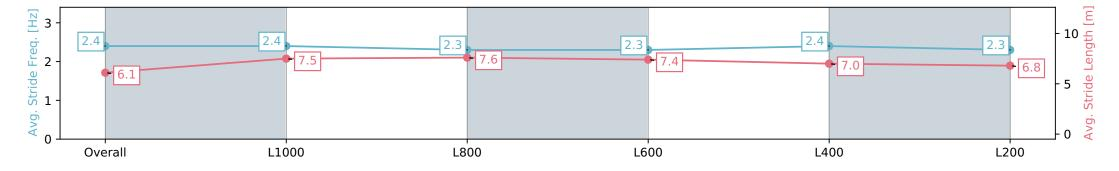
No data available NA



Page 8/16

Horse/Jockey Name	HUMB	HUMBOLDT		Morphettville Parks SA - Professional				
Finish Rank	7		Sent.		ndicap (Heat of Adelaide in Autumn Series) - 1250m			
Fastest Section Time (Section)	0:11.0	5 (L1000)	The second se		,			
Top Speed [km/h] (Section)	67.9 (0	Overall)	RACINGSA		March 2024 - 2:49PM	Morphettville		
Race State	Finish	Finished			Track Rating: Good 4, Weather: Fine, Rail Position: +6m 1000m -W/ Post, +3m Remainder; Sectional 608m			
Section	Overall	L1000	L800	L600	L400	L200		
Section Times	1:15.18 [7] (0:17.39)	0:57.79 [10] (0:11.05)	0:46.74 [12] (0:11.38)	0:35.36 [12] (0:11.68)	0:23.68 [12] (0:11.49)	0:12.19 [10] (0:12.19)		
Average Speed [km/h]	51.8	65.5	63.4	62.5	63.2	59.0		
Top Speed [km/h]	67.9	67.8	65.1	63.4	64.3	62.3		
Avg. Dist. to Rail [m]	5.0	1.1	0.9	2.4	5.7	8.2		
Avg. Stride Freq. [Hz]	2.4	2.4	2.3	2.3	2.4	2.3		
Avg. Stride Length [m]	6.1	7.5	7.6	7.4	7.0	6.8		





Report Created: Sat 16 March 2024 15:35:35 GMT+11 (Note: Timing is based on positional data)

Ranking at each section and finish []

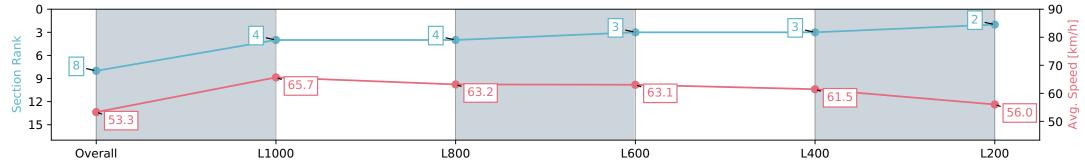
No data available at this section -0----

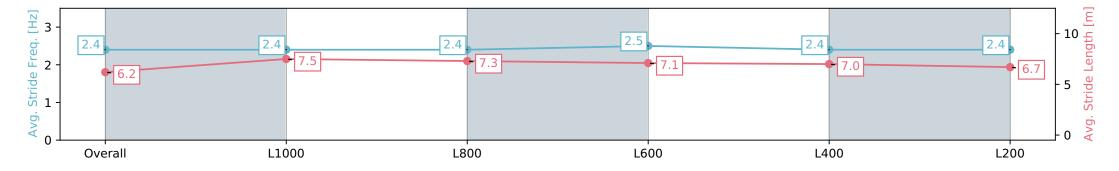
No data available NA



Page 9/16

Horse/Jockey Name	MISS \	/IGNETTE		Morphettville Parks SA - Professional				
Finish Rank	8		The second se	Race 5: Triple M Ha	andicap (Heat of Adelaide in Autumn			
Fastest Section Time (Section)	0:10.98	B (L1000)	The second		Series) - 1250m 16 March 2024 - 2:49PM			
Top Speed [km/h] (Section)	68.8 (C)verall)	RACINGSA					
Race State	Finish	Finished			Track Rating: Good 4, Weather: Fine, Rail Position: +6m 1000m -W/ Post, +3m Remainder; Sectional 608m			
Section	Overall	L1000	L800	L600	L400	L200		
Section Times	1:15.31 [8] (0:16.89)	0:58.42 [4] (0:10.98)	0:47.44 [4] (0:11.40)	0:36.04 [3] (0:11.44)	0:24.60 [3] (0:11.76)	0:12.84 [2] (0:12.84)		
Average Speed [km/h]	53.3	65.7	63.2	63.1	61.5	56.0		
Top Speed [km/h]	68.8	68.7	65.0	64.3	64.0	59.3		
Avg. Dist. to Rail [m]	4.1	0.6	0.3	0.7	3.0	4.5		
Avg. Stride Freq. [Hz]	2.4	2.4	2.4	2.5	2.4	2.4		
Avg. Stride Length [m]	6.2	7.5	7.3	7.1	7.0	6.7		





Report Created: Sat 16 March 2024 15:35:38 GMT+11 (Note: Timing is based on positional data)

Ranking at each section and finish []

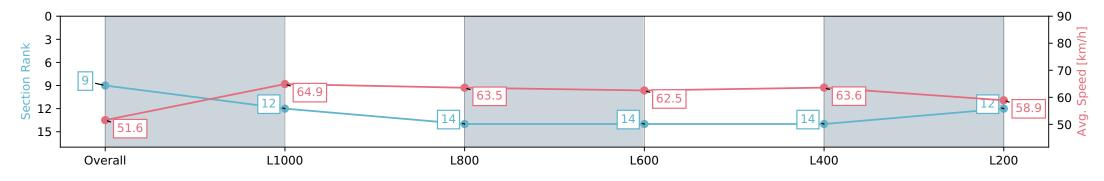
No data available at this section -0----

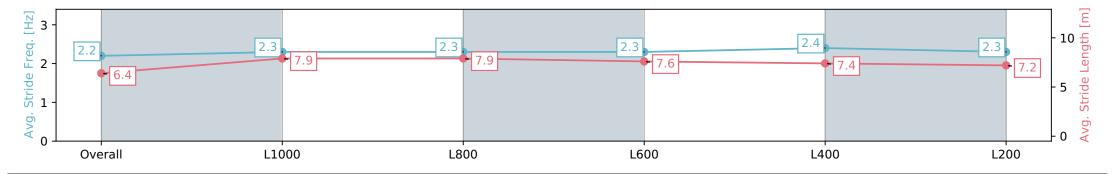
No data available NA



Page 10/16

P/Jockey Name FANTASTIC HOST				le Parks SA - Professional	
9	9				
0:11.22	0:11.22 (L1000)				Morphettville
66.2 (O	66.2 (Overall)			16 March 2024 - 2:49PM	
Finishe	Finished				-
Overall	L1000	L800	L600	L400	L200
1:15.47 [9] (0:17.48)	0:57.99 [12] (0:11.22)	0:46.77 [14] (0:11.39)	0:35.38 [14] (0:11.71)	0:23.67 [14] (0:11.45)	0:12.22 [12] (0:12.22)
51.6	64.9	63.5	62.5	63.6	58.9
66.2	65.9	64.3	63.7	65.3	61.7
6.7	2.3	2.0	3.1	6.6	7.4
2.2	2.3	2.3	2.3	2.4	2.3
6.4	7.9	7.9	7.6	7.4	7.2
	9 0:11.22 66.2 (O Finishe 0verall 1:15.47 [9] (0:17.48) 51.6 66.2 6.7 2.2	9 0:11.22 (L1000) 66.2 (Overall) Finished Overall L1000 1:15.47 [9] 0:57.99 [12] (0:17.48) (0:11.22) 51.6 64.9 66.2 65.9 67.7 2.3 2.2 2.3	9 0:11.22 (L1000) Second state 66.2 (Overall) Finished Facingsa Voverall L1000 L800 1:15.47 [9] 0:57.99 [12] 0:46.77 [14] (0:11.22) 0:46.77 [14] (0:11.39) 51.6 64.9 63.5 66.2 65.9 64.3 67.7 2.3 2.0 2.2 2.3 2.3	PANTASTIC HOST Race 5: Triple M Ha 9	9 Race 5: Triple M Handicap (Heat of Adelaide in Autumn Series) - 1250m 66.2 (Overall) EACINGSA Race 5: Triple M Handicap (Heat of Adelaide in Autumn Series) - 1250m 66.2 (Overall) Is March 2024 - 2:49PM Finished Tack Rating: Good 4, Weather: Fine, Rail Position: +6m 1000m -W/ Post, +3m Remainder; Sectional 608m Overall L1000 L800 L600 L400 1:15.47 [9] 0:57.99 [12] 0:46.77 [14] 0:35.38 [14] 0:23.67 [14] 0:11.45) 51.6 64.9 63.5 62.5 63.6 63.7 65.3 65.3 66.2 65.9 64.3 63.7 65.3 65.3 65.3 6.7 2.3 2.0 3.1 6.6 6.6 2.2 2.3 2.3 2.3 2.3 2.4





Report Created: Sat 16 March 2024 15:35:41 GMT+11 (Note: Timing is based on positional data)

Ranking at each section and finish []

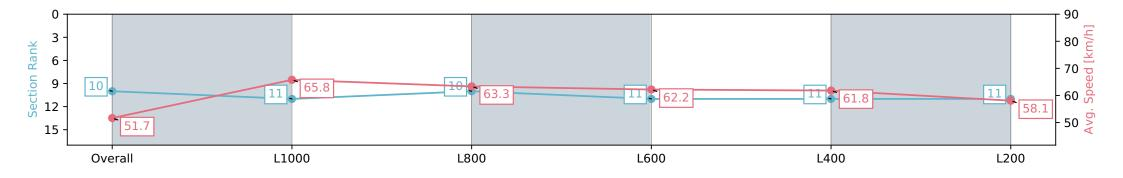
No data available at this section -:--.--

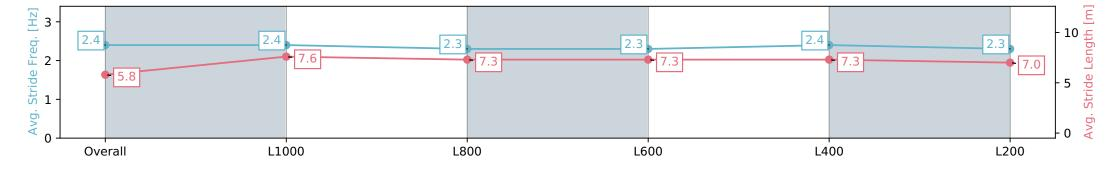
No data available NA



Page 11/16

Horse/Jockey Name	SEAFA	RING		Morphettville Parks SA - Professional				
Finish Rank	10			Race 5: Triple M Ha	ndicap (Heat of Adelaide in Autumn Series) - 1250m			
Fastest Section Time (Section)	0:10.98	3 (L1000)	The		16 March 2024 - 2:49PM			
Top Speed [km/h] (Section)	67.4 (L1	1000)	RACINGSA					
Race State	Finishe	≥d			/eather: Fine, Rail Position: +6m 1000m -W/ n Remainder; Sectional 608m			
Section	Overall	L1000	L800	L600	L400	L200		
Section Times	1:15.50 [10] (0:17.41)	0:58.09 [11] (0:10.98)	0:47.11 [10] (0:11.37)	0:35.74 [11] (0:11.67)	0:24.07 [11] (0:11.67)	0:12.40 [11] (0:12.40)		
Average Speed [km/h]	51.7	65.8	63.3	62.2	61.8	58.1		
Top Speed [km/h]	67.0	67.4	65.2	63.2	63.3	62.2		
Avg. Dist. to Rail [m]	1.4	0.9	1.0	1.3	1.7	4.6		
Avg. Stride Freq. [Hz]	2.4	2.4	2.3	2.3	2.4	2.3		
Avg. Stride Length [m]	5.8	7.6	7.3	7.3	7.3	7.0		





Report Created: Sat 16 March 2024 15:35:43 GMT+11 (Note: Timing is based on positional data)

Ranking at each section and finish []

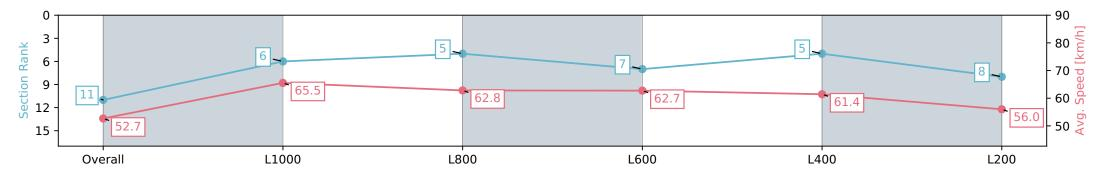
No data available at this section -0----

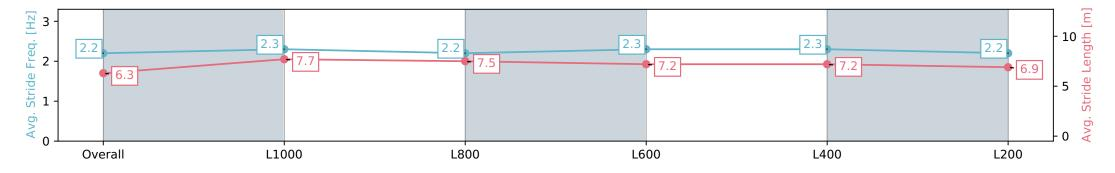
No data available NA



Page 12/16

Horse/Jockey Name BYWATERS ROAD								
Finish Rank	Rank 11			Race 5: Triple M Handicap (Heat of Adelaide in Autumn Series) - 1250m				
Fastest Section Time (Section) 0:10.98 (L1000)		The second se						
Top Speed [km/h] (Section)	66.7 (O	verall)	RACINGSA	16 March 2024 - 2:49PM RACINGSA Track Rating: Good 4, Weather: Fine, Rail Position: +6m 1000m -W/ Post, +3m Remainder; Sectional 608m		Morphettville		
Race State	Finishe	ed						
Section	Overall	L1000	L800	L600	L400	L200		
Section Times	1:15.62 [11] (0:17.06)	0:58.56 [6] (0:10.98)	0:47.58 [5] (0:11.47)	0:36.11 [7] (0:11.52)	0:24.59 [5] (0:11.73)	0:12.86 [8] (0:12.86)		
Average Speed [km/h]	52.7	65.5	62.8	62.7	61.4	56.0		
Top Speed [km/h]	66.7	66.6	65.0	63.1	62.9	59.1		
Avg. Dist. to Rail [m]	1.6	0.7	0.6	0.6	0.9	1.9		
Avg. Stride Freq. [Hz]	2.2	2.3	2.2	2.3	2.3	2.2		
Avg. Stride Length [m]	6.3	7.7	7.5	7.2	7.2	6.9		





Report Created: Sat 16 March 2024 15:35:46 GMT+11 (Note: Timing is based on positional data)

[] Ranking at each section and finish

-:--- No data available at this section

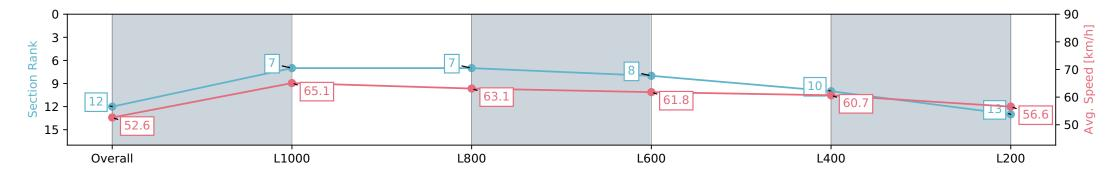
NA No data available

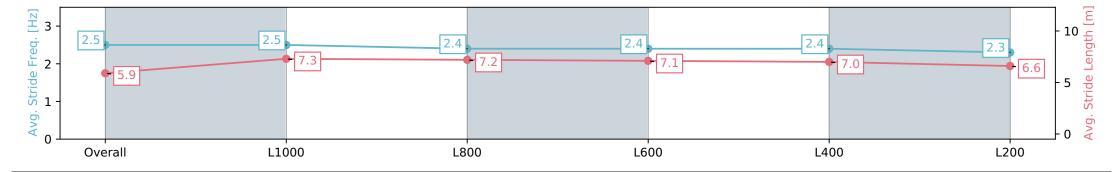
..



Page 13/16

Horse/Jockey Name	DIDWE	EWIN		Morphettville Parks SA - Professional			
Finish Rank	12			Race 5: Triple M H	Race 5: Triple M Handicap (Heat of Adelaide in Autumn Series) - 1250m		
Fastest Section Time (Section)0:11.09 (L1000)		The second	16 March 2024 - 2:49PM				
Top Speed [km/h] (Section) 66.3 (L800)		RACINGSA	RACINGSA		Morphettville		
Race State	ce State Finished			Track Rating: Good 4, Weather: Fine, Rail Position: +6m 1000m -W/ Post, +3m Remainder; Sectional 608m			
Section	Overall	L1000	L800	L600	L400	L200	
Section Times	1:16.04 [12] (0:17.08)	0:58.96 [7] (0:11.09)	0:47.87 [7] (0:11.44)	0:36.43 [8] (0:11.75)	0:24.68 [10] (0:11.95)	0:12.73 [13] (0:12.73)	
Average Speed [km/h]	52.6	65.1	63.1	61.8	60.7	56.6	
Top Speed [km/h]	66.1	66.0	66.3	63.0	61.4	59.9	
Avg. Dist. to Rail [m]	4.6	0.5	0.6	1.7	3.5	5.1	
Avg. Stride Freq. [Hz]	2.5	2.5	2.4	2.4	2.4	2.3	
Avg. Stride Length [m]	5.9	7.3	7.2	7.1	7.0	6.6	





Report Created: Sat 16 March 2024 15:35:49 GMT+11 (Note: Timing is based on positional data)

Ranking at each section and finish []

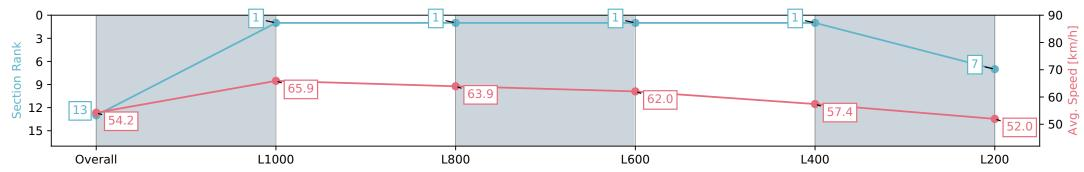
No data available at this section -0----

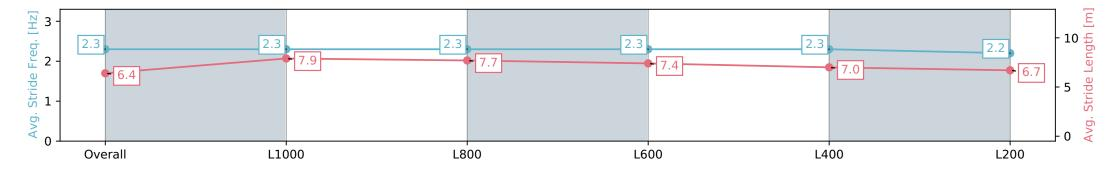
No data available NA



Page 14/16

Horse/Jockey Name DUTHY STREET				Morphettville Parks SA - Professional			
Finish Rank 13		Contraction of the second s	Race 5: Triple M Handicap (Heat of Adelaide in Autumn Series) - 1250m 16 March 2024 - 2:49PM		Morphettville		
Fastest Section Time (Section)0:10.83 (L1000)		- And					
Top Speed [km/h] (Section)69.9 (Overall)		RACINGSA					
Race State	Finished			Track Rating: Good 4, Weather: Fine, Rail Position: +6m 1000m -W/ Post, +3m Remainder; Sectional 608m			
Section	Overall	L1000	L800	L600	L400	L200	
Section Times	1:16.59 [13] (0:16.63)	0:59.96 [1] (0:10.83)	0:49.13 [1] (0:11.22)	0:37.91 [1] (0:11.49)	0:26.42 [1] (0:12.56)	0:13.85 [7] (0:13.85)	
Average Speed [km/h]	54.2	65.9	63.9	62.0	57.4	52.0	
Top Speed [km/h]	69.9	68.2	66.1	63.1	59.7	55.6	
Avg. Dist. to Rail [m]	7.6	1.3	1.7	1.2	0.8	1.0	
Avg. Stride Freq. [Hz]	2.3	2.3	2.3	2.3	2.3	2.2	
Avg. Stride Length [m]	6.4	7.9	7.7	7.4	7.0	6.7	





Report Created: Sat 16 March 2024 15:35:52 GMT+11 (Note: Timing is based on positional data)

Ranking at each section and finish []

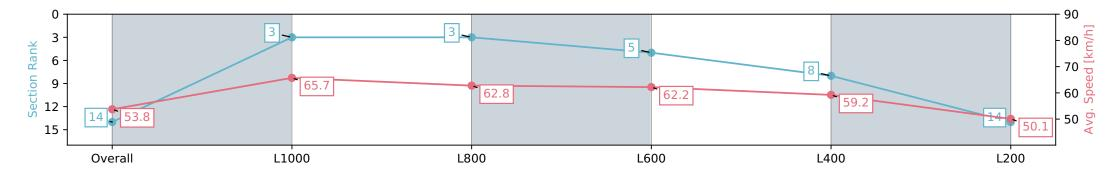
No data available at this section -0----

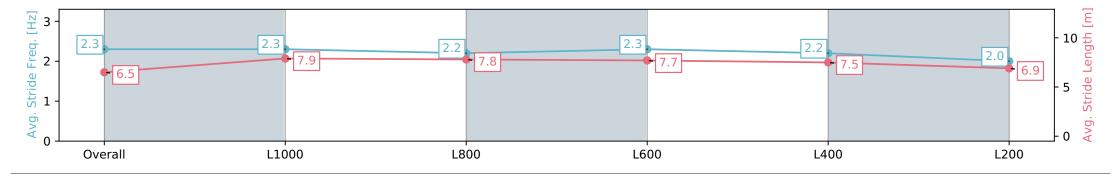
No data available NA



Page 15/16

orse/Jockey Name CALL IT A HUNCH				Morphettville Parks SA - Professional			
Finish Rank	14			Race 5: Triple M Handicap (Heat of Adelaide in Autumn Series) - 1250m			
Fastest Section Time (Section)0:11.08 (L1000)			The second se		Morphettville		
Top Speed [km/h] (Section) 67.9 (L1000)			RACINGSA	16 March 2024 - 2:49PM Track Rating: Good 4, Weather: Fine, Rail Position: +6m 1000m -W/ Post, +3m Remainder; Sectional 608m			
Race State	ce State Finished						
Section	Overall	L1000	L800	L600	L400	L200	
Section Times	1:17.72 [14] (0:16.77)	1:00.95 [3] (0:11.08)	0:49.87 [3] (0:11.54)	0:38.33 [5] (0:11.70)	0:26.63 [8] (0:12.24)	0:14.39 [14] (0:14.39)	
Average Speed [km/h]	53.8	65.7	62.8	62.2	59.2	50.1	
Top Speed [km/h]	67.4	67.9	64.2	62.6	62.1	57.8	
Avg. Dist. to Rail [m]	6.4	2.3	2.0	2.4	4.0	6.4	
Avg. Stride Freq. [Hz]	2.3	2.3	2.2	2.3	2.2	2.0	
Avg. Stride Length [m]	6.5	7.9	7.8	7.7	7.5	6.9	





Report Created: Sat 16 March 2024 15:35:55 GMT+11 (Note: Timing is based on positional data)

Ranking at each section and finish []

No data available at this section -0----

No data available NA



Page 16/16