

Morphettville SA Race 8: Thomas Farms Manihi Classic - 1100m

11 March 2024 - 4:57PM

Track Rating: Good 4, Weather: Fine, Rail Position: True



Section Field Time	es						Overall 1:03.35 (0:08.37)	L1000 0:54.98 (0:10.42)	L800 0:44.56 (0:10.69)	L600 0:33.88 (0:10.94)	L400 0:22.94 (0:11.00)	L200 0:11.94 (0:11.94)		
Position	#	Horse/Jockey	Barrier	Top Speed [km/h]	Fastest Section	First 400m							Margin	Distance Travelled From Winner [m]
1	9	AUSTMARR	8	70.4	0:08.36	0:24.05	1:03.35	0:54.99 [1]	0:44.57 [1]	0:33.89 [1]	0:22.95 [1]	0:11.95 [1]	1:03.35	
		Jamie Kah		800-600	1000-800		(0:08.36)	(0:10.42)	(0:10.68)	(0:10.94)	(0:11.00)	(0:11.95)		
2	8	ASTON RAPOVA	3	69.1	0:08.95	0:25.09	1:03.92	0:54.97 [10]	0:44.16 [10]	0:33.61 [10]	0:22.87 [8]	0:11.88 [6]	3.5L	-1
		Alana Kelly		600-400	1000-800		(0:08.95)	(0:10.81)	(0:10.55)	(0:10.74)	(0:10.99)	(0:11.88)		
3	6	CELSIUS STAR	4	69.1	0:08.57	0:24.44	1:03.97	0:55.39 [3]	0:44.77 [4]	0:34.08 [5]	0:23.10 [6]	0:12.06 [4]	3.8L	+1
		Lachlan Neindorf		800-600	1000-800		(0:08.57)	(0:10.62)	(0:10.69)	(0:10.98)	(0:11.04)	(0:12.06)		
4	13	WALK LIKE AN ANGEL	5	69.9	0:08.94	0:24.76	1:04.05	0:55.11 [9]	0:44.58 [7]	0:33.97 [7]	0:23.13 [7]	0:11.91 [7]	4.3L	+0
		Jason Holder		800-600	1000-800		(0:08.94)	(0:10.53)	(0:10.61)	(0:10.84)	(0:11.22)	(0:11.91)	1	
5	2	AITCH TWO OH	1	70.2	0:08.85	0:24.46	1:04.10	0:55.25 [8]	0:44.84 [5]	0:34.28 [4]	0:23.41 [3]	0:12.28 [3]	4.6L	-4
		Jake Toeroek		800-600	1000-800		(0:08.85)	(0:10.41)	(0:10.56)	(0:10.87)	(0:11.13)	(0:12.28)		
6	1	LARIMER STREET	2	70.2	0:08.77	0:24.62	1:04.15	0:55.38 [6]	0:44.79 [6]	0:34.20 [6]	0:23.29 [5]	0:12.18 [5]	4.9L	-1
		Craig Williams		800-600	1000-800		(0:08.77)	(0:10.59)	(0:10.59)	(0:10.91)	(0:11.11)	(0:12.18)		
7	5	GREY RIVER	13	70.0	0:08.56	0:24.30	1:04.20	0:55.64 [2]	0:45.21 [2]	0:34.56 [2]	0:23.64 [2]	0:12.40 [2]	5.2L	+1
		Todd Pannell		800-600	1000-800		(0:08.56)	(0:10.43)	(0:10.65)	(0:10.92)	(0:11.24)	(0:12.40)		
8	12	ANJOPIN	6	69.4	0:09.04	0:25.12	1:04.20	0:55.16 [11]	0:44.38 [11]	0:33.75 [11]	0:22.94 [10]	0:11.84 [9]	5.2L	+5
		Harry Coffey		600-400	1000-800		(0:09.04)	(0:10.78)	(0:10.63)	(0:10.81)	(0:11.10)	(0:11.84)		
9	10	SWEETENED	7	69.4	0:08.81	0:24.95	1:04.22	0:55.41 [7]	0:44.61 [9]	0:34.03 [8]	0:23.13 [9]	0:11.85 [10]	5.3L	+6
		Ben Price		400-200	1000-800		(0:08.81)	(0:10.80)	(0:10.57)	(0:10.90)	(0:11.28)	(0:11.85)		
10	3	STRUCK BY	9	70.5	0:08.69	0:24.54	1:04.69	0:56.00 [5]	0:45.49 [3]	0:34.90 [3]	0:23.86 [4]	0:12.41 [8]	8.2L	+5
		Alana Livesey		600-400	1000-800		(0:08.69)	(0:10.51)	(0:10.59)	(0:11.04)	(0:11.45)	(0:12.41)		

Scratched: Viviane (#4), Penthouse (#7), Sixteen Reasons (#11)

Report Created: Mon 11 March 2024 17:47:27 GMT+11 (Note: Timing is based on positional data)

Position in running at each section and finish #

-:--.- No data available at this section

NA No data available

[]

Background shading for fastest section

Saddle cloth number

Page 1/13



Morphettville SA Race 8: Thomas Farms Manihi Classic - 1100m

11 March 2024 - 4:57PM



Track Rating: Good 4, Weather: Fine, Rail Position: True

Section Field Tim	es						Overall 1:03.35 (0:08.37)	L1000 0:54.98 (0:10.42)	L800 0:44.56 (0:10.69)	L600 0:33.88 (0:10.94)	L400 0:22.94 (0:11.00)	L200 0:11.94 (0:11.94)		
Position	#	Horse/Jockey	Barrier	Top Speed [km/h]	Fastest Section	First 400m							Margin	Distance Travelled From Winner [m]
11	14	STORM VOYAGER	10	68.1	0:08.67	0:24.86	1:05.38	0:56.71 [4]	0:45.89 [8]	0:35.12 [9]	0:24.05 [11]	0:12.55 [11]	12.4L	+6
		Will Price		600-400	1000-800		(0:08.67)	(0:10.82)	(0:10.77)	(0:11.07)	(0:11.50)	(0:12.55)		

Scratched: Viviane (#4), Penthouse (#7), Sixteen Reasons (#11)

Report Created: Mon 11 March 2024 17:47:27 GMT+11 (Note: Timing is based on positional data)

#

[] Position in running at each section and finish

-:--- No data available at this section

NA No data available

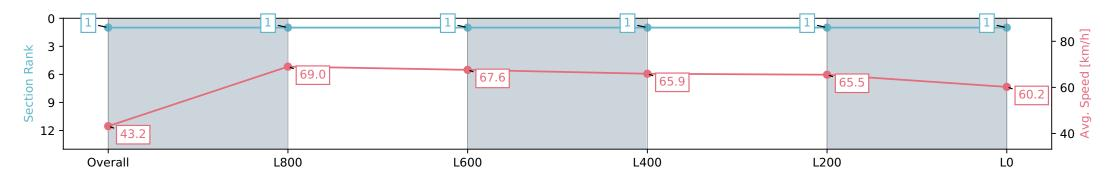
Background shading for fastest section

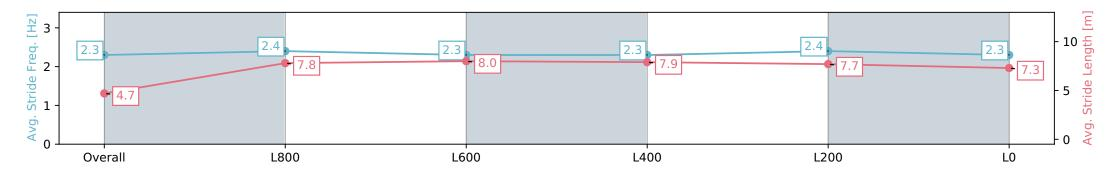
Saddle cloth number



Page 2/13

Horse/Jockey Name	-			Morph		
Finish Rank	1			-	nas Farms Manihi Classic - 1100m	
astest Section Time (Section) 0:		6 (Overall)	The second second			
Top Speed [km/h] (Section)	70.4 (L	.1000)	RACINGSA	11 March 2024 - 4:57PM Track Rating: Good 4, Weather: Fine, Rail Position: True		Morphettville
Race State	Finish	ed				-
Section	Overall	L1000	L800	L600	L400	L200
Section Times	1:03.35 [1] (0:08.36)	0:54.99 [1] (0:10.42)	0:44.57 [1] (0:10.68)	0:33.89 [1] (0:10.94)	0:22.95 [1] (0:11.00)	0:11.95 [1] (0:11.95)
Average Speed [km/h]	43.2	69.0	67.6	65.9	65.5	60.2
Top Speed [km/h]	66.5	70.4	69.4	66.5	66.1	64.7
Avg. Dist. to Rail [m]	8.8	4.3	0.8	0.2	0.9	1.8
Avg. Stride Freq. [Hz]	2.3	2.4	2.3	2.3	2.4	2.3
Avg. Stride Length [m]	4.7	7.8	8.0	7.9	7.7	7.3





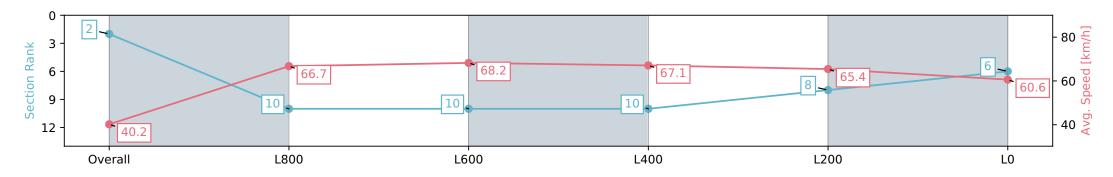
Report Created: Mon 11 March 2024 17:47:30 GMT+11 (Note: Timing is based on positional data)

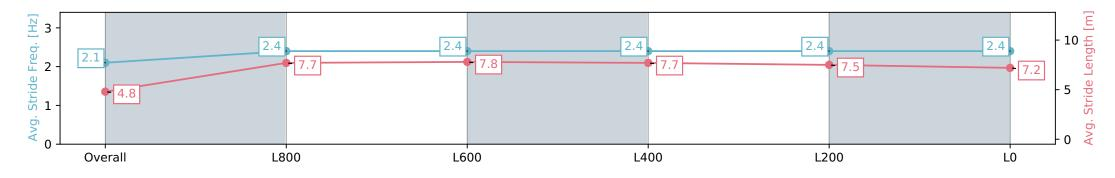
[] Ranking at each section and finish

-:--- No data available at this section



Horse/Jockey Name	ASTO	N RAPOVA		Morphe	ttville SA - Professional		
Finish Rank	2			-	as Farms Manihi Classic - 1100m		
Fastest Section Time (Section)	0:08.9	95 (Overall)	the second s				
Top Speed [km/h] (Section)	69.1 (L800)	RACINGSA		11 March 2024 - 4:57PM		
Race State	Finisl	ned		Track Rating: Good 4, Weather: Fine, Rail Position: True		-	
Section	Overall	L1000	L800	L600	L400	L200	
Section Times	1:03.92 [2] (0:08.95)	0:54.97 [10] (0:10.81)	0:44.16 [10] (0:10.55)	0:33.61 [10] (0:10.74)	0:22.87 [8] (0:10.99)	0:11.88 [6] (0:11.88)	
Average Speed [km/h]	40.2	66.7	68.2	67.1	65.4	60.6	
Top Speed [km/h]	62.1	68.5	69.1	67.8	66.6	64.3	
Avg. Dist. to Rail [m]	3.8	1.5	0.5	0.2	1.5	3.8	
Avg. Stride Freq. [Hz]	2.1	2.4	2.4	2.4	2.4	2.4	
Avg. Stride Length [m]	4.8	7.7	7.8	7.7	7.5	7.2	





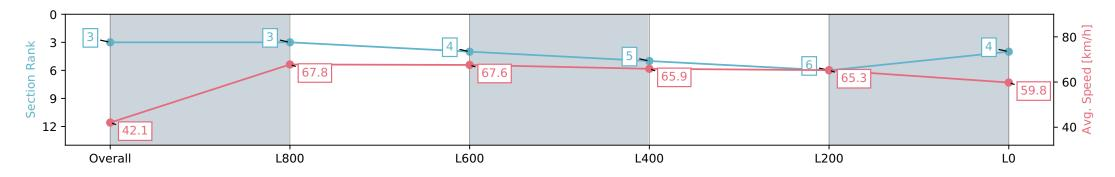
Report Created: Mon 11 March 2024 17:47:32 GMT+11 (Note: Timing is based on positional data)

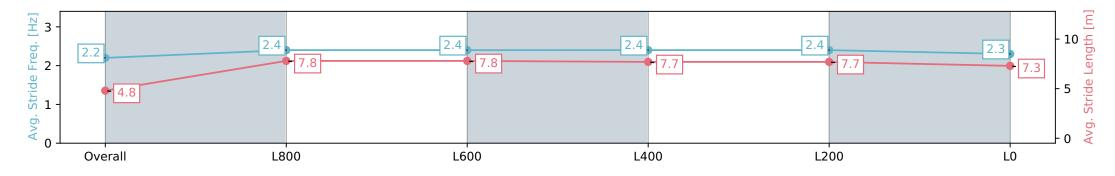
[] Ranking at each section and finish

-:--- No data available at this section



Horse/Jockey Name CELSIUS STAR		IUS STAR		Morphe	ettville SA - Professional	
Finish Rank	3			-	as Farms Manihi Classic - 1100m	
Fastest Section Time (Section)		7 (Overall)	The second s			
Top Speed [km/h] (Section)	69.1 (L1000)	RACINGSA		11 March 2024 - 4:57PM	
Race State	Finish	ed		Track Rating: Go		
Section	Overall	L1000	L800	L600	L400	L200
Section Times	1:03.97 [3] (0:08.57)	0:55.39 [3] (0:10.62)	0:44.77 [4] (0:10.69)	0:34.08 [5] (0:10.98)	0:23.10 [6] (0:11.04)	0:12.06 [4] (0:12.06)
Average Speed [km/h]	42.1	67.8	67.6	65.9	65.3	59.8
Top Speed [km/h]	63.9	69.1	68.9	66.9	66.3	64.0
Avg. Dist. to Rail [m]	4.8	2.6	1.4	0.7	3.1	5.7
Avg. Stride Freq. [Hz]	2.2	2.4	2.4	2.4	2.4	2.3
Avg. Stride Length [m]	4.8	7.8	7.8	7.7	7.7	7.3





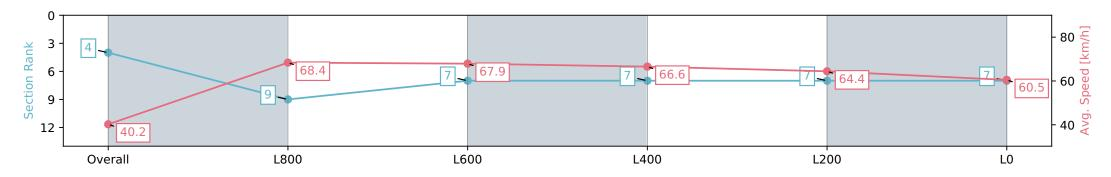
Report Created: Mon 11 March 2024 17:47:35 GMT+11 (Note: Timing is based on positional data)

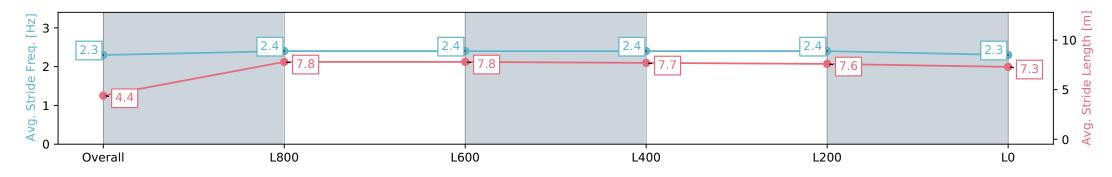
[] Ranking at each section and finish

-:--- No data available at this section



Horse/Jockey Name		LIKE AN ANGEL		Morphe			
Finish Rank	4			-	as Farms Manihi Classic - 1100m		
Fastest Section Time (Section)	0:08.9	4 (Overall)	The second s				
Top Speed [km/h] (Section)	69.9 (L	.1000)	RACINGSA		1 March 2024 - 4:57PM od 4, Weather: Fine, Rail Position: True	Morphettville	
Race State	Finish	Finished		Track Rating: Go			
Section	Overall	L1000	L800	L600	L400	L200	
Section Times	1:04.05 [4] (0:08.94)	0:55.11 [9] (0:10.53)	0:44.58 [7] (0:10.61)	0:33.97 [7] (0:10.84)	0:23.13 [7] (0:11.22)	0:11.91 [7] (0:11.91)	
Average Speed [km/h]	40.2	68.4	67.9	66.6	64.4	60.5	
Top Speed [km/h]	64.9	69.9	68.7	67.4	65.8	64.0	
Avg. Dist. to Rail [m]	4.2	1.3	0.5	0.7	4.3	6.2	
Avg. Stride Freq. [Hz]	2.3	2.4	2.4	2.4	2.4	2.3	
Avg. Stride Length [m]	4.4	7.8	7.8	7.7	7.6	7.3	





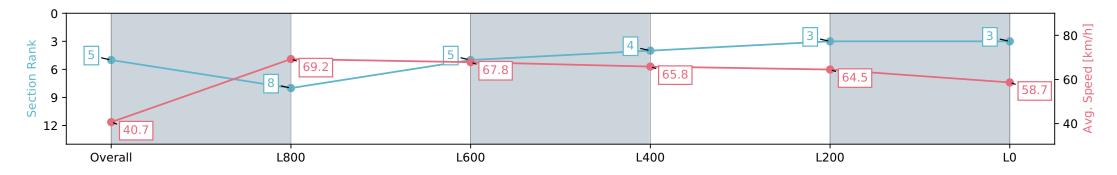
Report Created: Mon 11 March 2024 17:47:38 GMT+11 (Note: Timing is based on positional data)

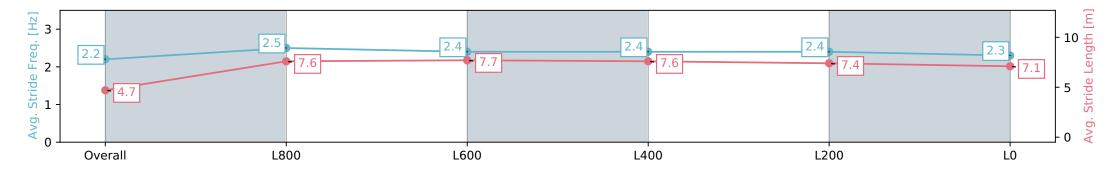
[] Ranking at each section and finish

-:--- No data available at this section



Horse/Jockey Name AITCH TWO OH			Morphe	Morphettville SA - Professional		
Finish Rank	5			-	as Farms Manihi Classic - 1100m	
Fastest Section Time (Section)0:08.8		5 (Overall)	m to			
Top Speed [km/h] (Section)	70.2 (L	.1000)	RACINGSA		11 March 2024 - 4:57PM	
Race State	Finish	ed		Track Rating: Go		
Section	Overall	L1000	L800	L600	L400	L200
Section Times	1:04.10 [5] (0:08.85)	0:55.25 [8] (0:10.41)	0:44.84 [5] (0:10.56)	0:34.28 [4] (0:10.87)	0:23.41 [3] (0:11.13)	0:12.28 [3] (0:12.28)
Average Speed [km/h]	40.7	69.2	67.8	65.8	64.5	58.7
Top Speed [km/h]	67.4	70.2	70.0	67.1	65.9	62.4
Avg. Dist. to Rail [m]	3.3	0.9	0.9	1.5	0.6	0.3
Avg. Stride Freq. [Hz]	2.2	2.5	2.4	2.4	2.4	2.3
Avg. Stride Length [m]	4.7	7.6	7.7	7.6	7.4	7.1





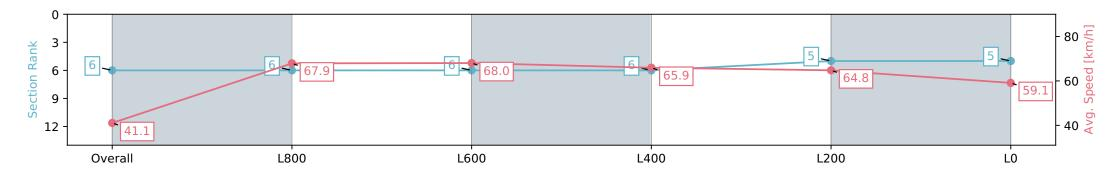
Report Created: Mon 11 March 2024 17:47:41 GMT+11 (Note: Timing is based on positional data)

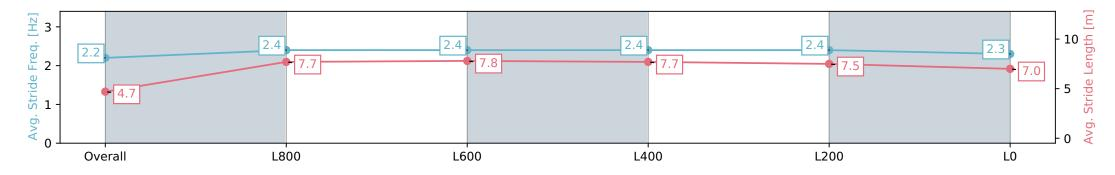
[] Ranking at each section and finish

-:--- No data available at this section



Horse/Jockey Name	-			Morphe	ettville SA - Professional		
Finish Rank	6			-	as Farms Manihi Classic - 1100m		
Fastest Section Time (Section)	0:08.7	7 (Overall)	The second s				
Top Speed [km/h] (Section)	70.2 (L	.1000)	RACINGSA		1 March 2024 - 4:57PM	Morphettville	
Race State	Finish	ed		Track Rating: Go			
Section	Overall	L1000	L800	L600	L400	L200	
Section Times	1:04.15 [6] (0:08.77)	0:55.38 [6] (0:10.59)	0:44.79 [6] (0:10.59)	0:34.20 [6] (0:10.91)	0:23.29 [5] (0:11.11)	0:12.18 [5] (0:12.18)	
Average Speed [km/h]	41.1	67.9	68.0	65.9	64.8	59.1	
Top Speed [km/h]	64.0	70.2	69.4	66.7	65.6	63.9	
Avg. Dist. to Rail [m]	2.9	1.6	0.7	0.5	0.8	3.4	
Avg. Stride Freq. [Hz]	2.2	2.4	2.4	2.4	2.4	2.3	
Avg. Stride Length [m]	4.7	7.7	7.8	7.7	7.5	7.0	





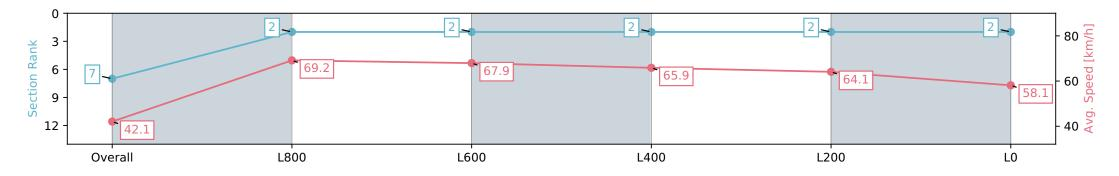
Report Created: Mon 11 March 2024 17:47:44 GMT+11 (Note: Timing is based on positional data)

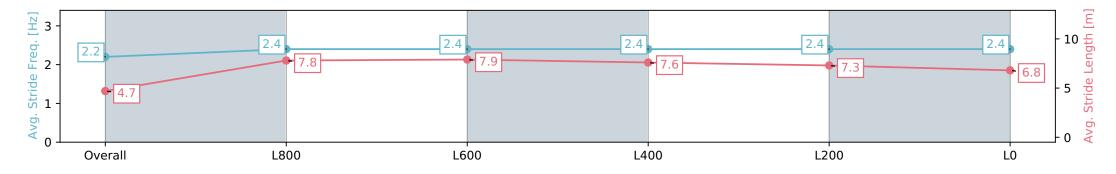
[] Ranking at each section and finish

-:--- No data available at this section



Horse/Jockey Name	GREY	RIVER		Morph	ettville SA - Professional	
Finish Rank	7			Race 8: Thomas Farms Manihi Classic - 1100m		
Fastest Section Time (Section)	0:08.5	6 (Overall)	The second second			
Top Speed [km/h] (Section)	70.0 (L	.1000)	RACINGSA	11 March 2024 - 4:57PM		Morphettville
Race State	Finish	ed		Track Rating: Go		
Section	Overall	L1000	L800	L600	L400	L200
Section Times	1:04.20 [7] (0:08.56)	0:55.64 [2] (0:10.43)	0:45.21 [2] (0:10.65)	0:34.56 [2] (0:10.92)	0:23.64 [2] (0:11.24)	0:12.40 [2] (0:12.40)
Average Speed [km/h]	42.1	69.2	67.9	65.9	64.1	58.1
Top Speed [km/h]	65.9	70.0	69.3	67.5	65.5	63.3
Avg. Dist. to Rail [m]	12.0	5.8	1.6	0.2	1.1	2.4
Avg. Stride Freq. [Hz]	2.2	2.4	2.4	2.4	2.4	2.4
Avg. Stride Length [m]	4.7	7.8	7.9	7.6	7.3	6.8





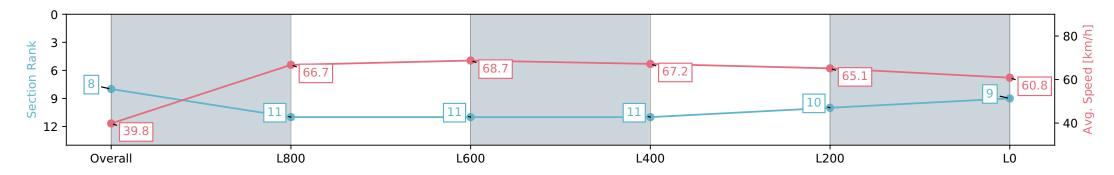
Report Created: Mon 11 March 2024 17:47:47 GMT+11 (Note: Timing is based on positional data)

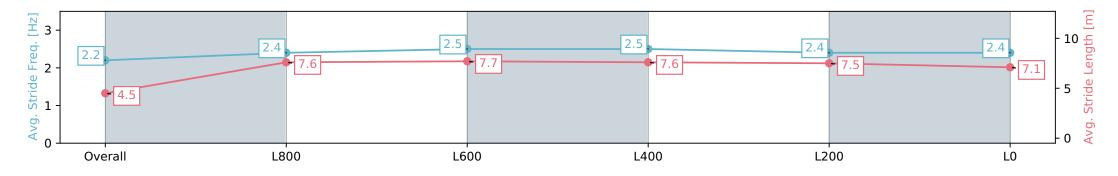
[] Ranking at each section and finish

-:--- No data available at this section



Horse/Jockey Name	ANJO	PIN		Morphe	ettville SA - Professional		
Finish Rank	8			-	as Farms Manihi Classic - 1100m		
Fastest Section Time (Section)	0:09.0	4 (Overall)	and the second se				
Top Speed [km/h] (Section)	69.4 (L	_800)	RACINGSA	11 March 2024 - 4:57PM Track Rating: Good 4, Weather: Fine, Rail Position: True		Morphettville	
Race State	Finish	ed		Track Rating: Go	-		
Section	Overall	L1000	L800	L600	L400	L200	
Section Times	1:04.20 [8] (0:09.04)	0:55.16 [11] (0:10.78)	0:44.38 [11] (0:10.63)	0:33.75 [11] (0:10.81)	0:22.94 [10] (0:11.10)	0:11.84 [9] (0:11.84)	
Average Speed [km/h]	39.8	66.7	68.7	67.2	65.1	60.8	
Top Speed [km/h]	62.1	69.2	69.4	68.8	66.9	64.2	
Avg. Dist. to Rail [m]	6.6	3.5	3.4	1.9	4.7	7.7	
Avg. Stride Freq. [Hz]	2.2	2.4	2.5	2.5	2.4	2.4	
Avg. Stride Length [m]	4.5	7.6	7.7	7.6	7.5	7.1	





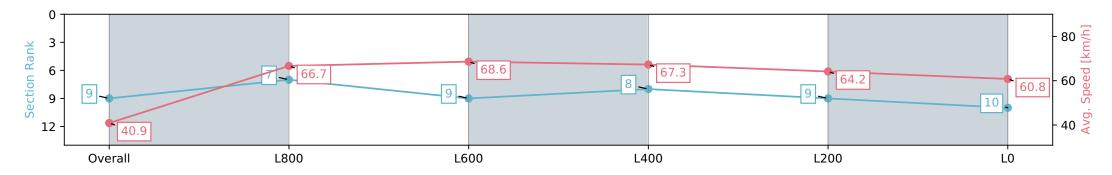
Report Created: Mon 11 March 2024 17:47:50 GMT+11 (Note: Timing is based on positional data)

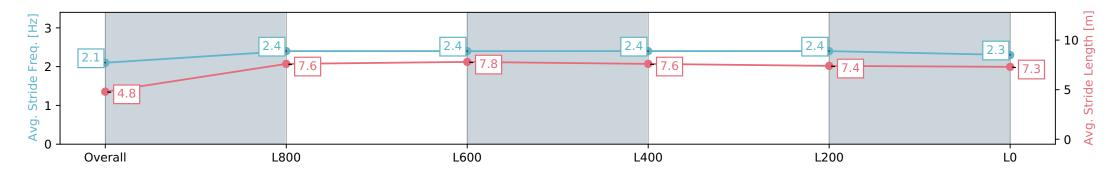
[] Ranking at each section and finish

-:--- No data available at this section



Horse/Jockey Name SWEETENED			Morphe	ettville SA - Professional			
Finish Rank	9			-	as Farms Manihi Classic - 1100m		
Fastest Section Time (Section)	0:08.8	1 (Overall)	The second s				
Top Speed [km/h] (Section)	69.4 (l	_600)	RACINGSA	11 March 2024 - 4:57PM Track Rating: Good 4, Weather: Fine, Rail Position: True		Morphettville	
Race State	Finish	ed		Track Rating: Go			
Section	Overall	L1000	L800	L600	L400	L200	
Section Times	1:04.22 [9] (0:08.81)	0:55.41 [7] (0:10.80)	0:44.61 [9] (0:10.57)	0:34.03 [8] (0:10.90)	0:23.13 [9] (0:11.28)	0:11.85 [10] (0:11.85)	
Average Speed [km/h]	40.9	66.7	68.6	67.3	64.2	60.8	
Top Speed [km/h]	62.8	68.5	69.3	69.4	65.6	63.2	
Avg. Dist. to Rail [m]	7.6	3.7	2.2	3.5	5.7	8.2	
Avg. Stride Freq. [Hz]	2.1	2.4	2.4	2.4	2.4	2.3	
Avg. Stride Length [m]	4.8	7.6	7.8	7.6	7.4	7.3	





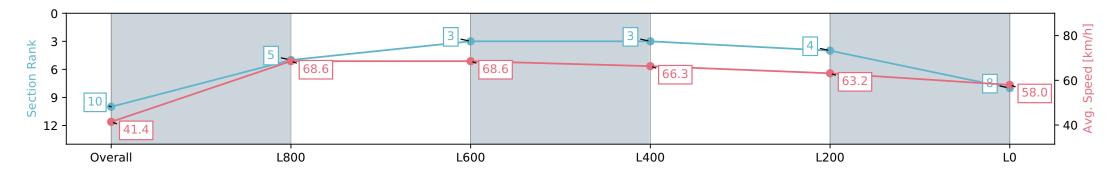
Report Created: Mon 11 March 2024 17:47:53 GMT+11 (Note: Timing is based on positional data)

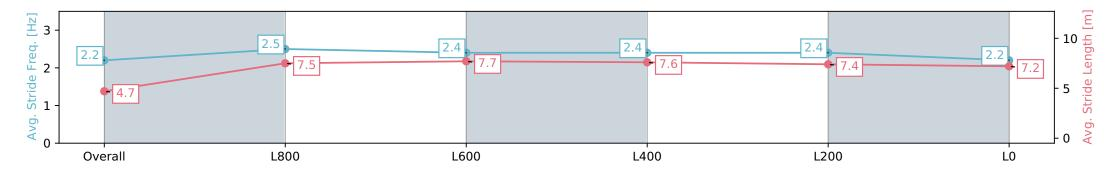
[] Ranking at each section and finish

-:--- No data available at this section



Horse/Jockey Name	STRUG	СКВҮ		Morphe	ettville SA - Professional	
Finish Rank	10			-	as Farms Manihi Classic - 1100m	
Fastest Section Time (Section)	0:08.69	9 (Overall)	The second s			
Top Speed [km/h] (Section)	70.5 (L	.800)	RACINGSA	11 March 2024 - 4:57PM Track Rating: Good 4, Weather: Fine, Rail Position: True		Morphettville
Race State	Finish	ed		Track Rating: Go		
Section	Overall	L1000	L800	L600	L400	L200
Section Times	1:04.69 [10] (0:08.69)	0:56.00 [5] (0:10.51)	0:45.49 [3] (0:10.59)	0:34.90 [3] (0:11.04)	0:23.86 [4] (0:11.45)	0:12.41 [8] (0:12.41)
Average Speed [km/h]	41.4	68.6	68.6	66.3	63.2	58.0
Top Speed [km/h]	65.3	69.5	70.5	66.9	65.6	61.3
Avg. Dist. to Rail [m]	9.4	3.9	2.6	3.1	3.5	5.2
Avg. Stride Freq. [Hz]	2.2	2.5	2.4	2.4	2.4	2.2
Avg. Stride Length [m]	4.7	7.5	7.7	7.6	7.4	7.2





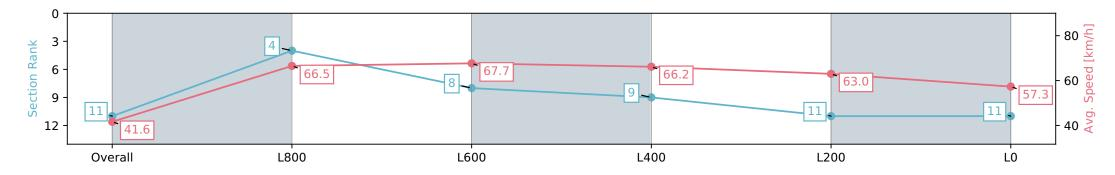
Report Created: Mon 11 March 2024 17:47:55 GMT+11 (Note: Timing is based on positional data)

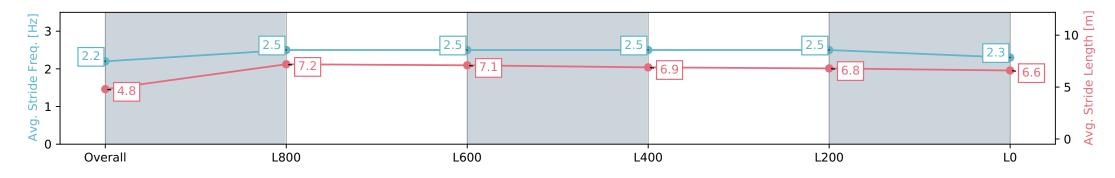
[] Ranking at each section and finish

-:--- No data available at this section



Horse/Jockey Name STORM VOYAGER				Morphettville SA - Professional			
Finish Rank	11			Race 8: Thomas Farms Manihi Classic - 1100m 11 March 2024 - 4:57PM			
Fastest Section Time (Section)	0:08.6	7 (Overall)	The second s				
Top Speed [km/h] (Section)	68.1 (L	_800)	RACINGSA			Morphettville	
Race State	Finished			Track Rating: Good 4, Weather: Fine, Rail Position: True			
Section	Overall	L1000	L800	L600	L400	L200	
Section Times	1:05.38 [11] (0:08.67)	0:56.71 [4] (0:10.82)	0:45.89 [8] (0:10.77)	0:35.12 [9] (0:11.07)	0:24.05 [11] (0:11.50)	0:12.55 [11] (0:12.55)	
Average Speed [km/h]	41.6	66.5	67.7	66.2	63.0	57.3	
Top Speed [km/h]	63.4	67.9	68.1	68.1	64.8	61.4	
Avg. Dist. to Rail [m]	11.1	5.1	3.3	3.2	4.7	5.8	
Avg. Stride Freq. [Hz]	2.2	2.5	2.5	2.5	2.5	2.3	
Avg. Stride Length [m]	4.8	7.2	7.1	6.9	6.8	6.6	





Report Created: Mon 11 March 2024 17:47:58 GMT+11 (Note: Timing is based on positional data)

[] Ranking at each section and finish

-:--- No data available at this section

