

Morphettville SA

Race 3: Dominant Handicap - 1050m

11 March 2024 - 1:40PM

Track Rating: Good 4, Weather: Fine, Rail Position: True



Section Field Time	s						Overall 1:01.62 (0:05.37)	L1000 0:56.25 (0:11.23)	L800 0:45.02 (0:11.00)	L600 0:34.02 (0:11.26)	L400 0:22.76 (0:11.30)	L200 0:11.45 (0:11.45)		
Position	#	Horse/Jockey	Barrier	Top Speed [km/h]	Fastest Section	First 400m							Margin	Distance Travelled From Winner [m]
1	4	BOOGNISH	6	67.3	0:05.67	0:25.33	1:01.62	0:55.95 [6]	0:44.51 [6]	0:33.50 [7]	0:22.26 [5]	0:11.27 [3]	1:01.62	
		Jamie Kah		200-0	1000-800		(0:05.67)	(0:11.44)	(0:11.01)	(0:11.24)	(0:10.99)	(0:11.27)		
2	1	BON'S YOUR BACK	1	66.6	0:05.52	0:25.09	1:01.91	0:56.39 [5]	0:45.05 [3]	0:34.04 [3]	0:22.80 [3]	0:11.65 [2]	2.0L	-1
		Damian Lane		600-400	1000-800		(0:05.52)	(0:11.34)	(0:11.01)	(0:11.24)	(0:11.15)	(0:11.65)		
3	3	TOSEN WATER	2	66.3	0:05.51	0:25.15	1:02.02	0:56.51 [4]	0:45.09 [4]	0:34.07 [4]	0:22.78 [4]	0:11.61 [5]	2.7L	+1
		Nichola Yuen		600-400	1000-800		(0:05.51)	(0:11.42)	(0:11.02)	(0:11.28)	(0:11.17)	(0:11.61)		
4	8	JILLADORA	9	67.4	0:05.68	0:25.38	1:02.18	0:56.50 [7]	0:45.03 [7]	0:34.06 [6]	0:22.78 [7]	0:11.51 [6]	3.8L	+2
		Margaret Collett		600-400	1000-800		(0:05.68)	(0:11.47)	(0:10.97)	(0:11.28)	(0:11.27)	(0:11.51)		
5	6	EMERALD COURT	7	67.0	0:05.36	0:24.80	1:02.24	0:56.88 [1]	0:45.65 [1]	0:34.64 [1]	0:23.38 [1]	0:12.08 [1]	4.2L	+0
		Sophie Logan		600-400	1000-800		(0:05.36)	(0:11.23)	(0:11.01)	(0:11.26)	(0:11.30)	(0:12.08)		
6	5	WILLASTON	4	67.6	0:05.45	0:24.92	1:02.53	0:57.08 [3]	0:45.91 [2]	0:34.89 [2]	0:23.44 [2]	0:12.15 [4]	6.2L	+3
		Alana Livesey		800-600	1000-800		(0:05.45)	(0:11.17)	(0:11.02)	(0:11.45)	(0:11.28)	(0:12.15)		
7	10	BRAZANO	10	67.2	0:05.37	0:25.28	1:02.74	0:57.37 [2]	0:45.70 [5]	0:34.72 [5]	0:23.37 [6]	0:12.00 [7]	7.7L	+5
		Kerrin McEvoy		600-400	1000-800		(0:05.37)	(0:11.67)	(0:10.98)	(0:11.35)	(0:11.37)	(0:12.00)		

Scratched: Winning Revolution (#2), Little Bit Chai (#7), Storyteller (#9)



Position in running at each section and finish

No data available at this section

No data available

Saddle cloth number

Background shading for fastest section



Horse/Jockey Name

BOOGNISH

Finish Rank

1

Fastest Section Time (Section)

Top Speed [km/h] (Section)

Race State

BOOGNISH

1

67.3 (L400)

Finished



Morphettville SA - Professional

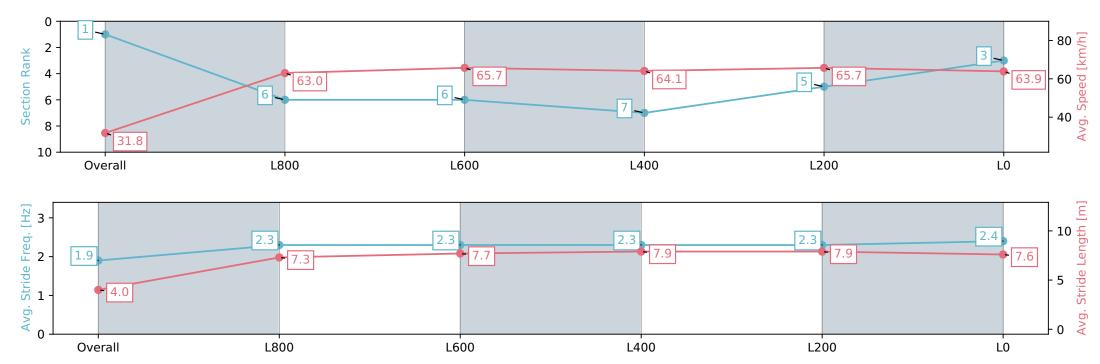
Race 3: Dominant Handicap - 1050m

11 March 2024 - 1:40PM





Section	Overall	L1000	L800	L600	L400	L200
Section Times	1:01.62 [1] (0:05.67)	0:55.95 [6] (0:11.44)	0:44.51 [6] (0:11.01)	0:33.50 [7] (0:11.24)	0:22.26 [5] (0:10.99)	0:11.27 [3] (0:11.27)
Average Speed [km/h]	31.8	63.0	65.7	64.1	65.7	63.9
Top Speed [km/h]	54.8	66.1	66.7	65.4	67.3	65.6
Avg. Dist. to Rail [m]	6.1	2.2	1.1	0.6	1.7	0.9
Avg. Stride Freq. [Hz]	1.9	2.3	2.3	2.3	2.3	2.4
Avg. Stride Length [m]	4.0	7.3	7.7	7.9	7.9	7.6



Report Created: Mon 11 March 2024 14:25:34 GMT+11 (Note: Timing is based on positional data)

[] Ranking at each section and finish

:--.- No data available at this section



Horse/Jockey Name

BON'S YOUR BACK

Finish Rank

2

Fastest Section Time (Section)

Top Speed [km/h] (Section)

Race State

BON'S YOUR BACK

2

Finished



Morphettville SA - Professional

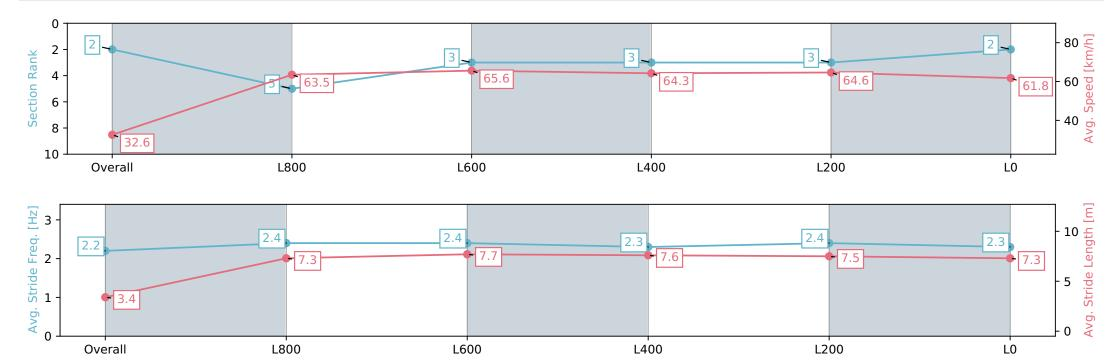
Race 3: Dominant Handicap - 1050m

11 March 2024 - 1:40PM





Section	Overall	L1000	L800	L600	L400	L200
Section Times	1:01.91 [2] (0:05.52)	0:56.39 [5] (0:11.34)	0:45.05 [3] (0:11.01)	0:34.04 [3] (0:11.24)	0:22.80 [3] (0:11.15)	0:11.65 [2] (0:11.65)
Average Speed [km/h]	32.6	63.5	65.6	64.3	64.6	61.8
Top Speed [km/h]	56.3	66.1	66.6	64.9	65.5	64.4
Avg. Dist. to Rail [m]	2.7	0.8	0.5	0.6	1.8	3.8
Avg. Stride Freq. [Hz]	2.2	2.4	2.4	2.3	2.4	2.3
Avg. Stride Length [m]	3.4	7.3	7.7	7.6	7.5	7.3



Report Created: Mon 11 March 2024 14:25:37 GMT+11 (Note: Timing is based on positional data)

Ranking at each section and finish

:--.- No data available at this section



Horse/Jockey Name	TOSEN WATER
Finish Rank	3
Fastest Section Time (Section)	0:05.51 (Overall)
Top Speed [km/h] (Section)	66.3 (L800)
Race State	Finished



Morphettville SA - Professional

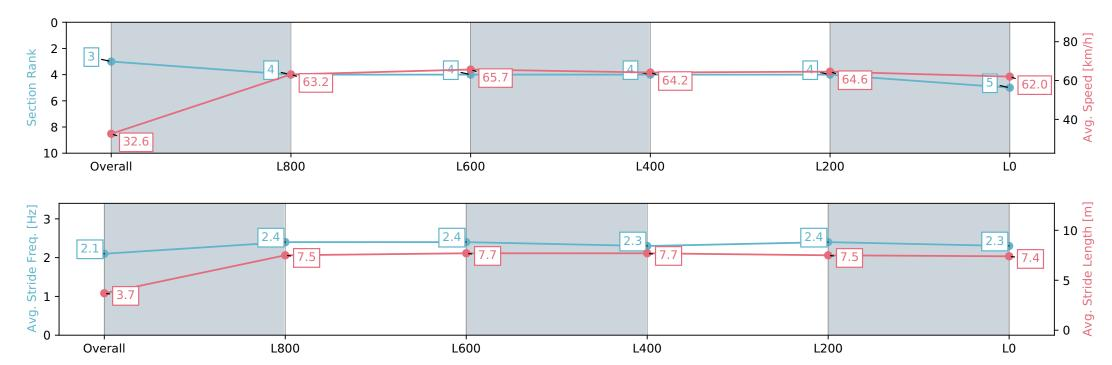
Race 3: Dominant Handicap - 1050m

11 March 2024 - 1:40PM





Section	Overall	L1000	L800	L600	L400	L200
Section Times	1:02.02 [3] (0:05.51)	0:56.51 [4] (0:11.42)	0:45.09 [4] (0:11.02)	0:34.07 [4] (0:11.28)	0:22.78 [4] (0:11.17)	0:11.61 [5] (0:11.61)
Average Speed [km/h]	32.6	63.2	65.7	64.2	64.6	62.0
Top Speed [km/h]	55.6	66.0	66.3	65.3	65.4	64.8
Avg. Dist. to Rail [m]	4.0	2.4	1.6	1.1	2.9	5.1
Avg. Stride Freq. [Hz]	2.1	2.4	2.4	2.3	2.4	2.3
Avg. Stride Length [m]	3.7	7.5	7.7	7.7	7.5	7.4



Report Created: Mon 11 March 2024 14:25:40 GMT+11 (Note: Timing is based on positional data)

[] Ranking at each section and finish

:--.- No data available at this section



Horse/Jockey Name

JILLADORA

Finish Rank

4

Fastest Section Time (Section)

Top Speed [km/h] (Section)

Race State

JILLADORA

4

Finish Rank

Finished



Morphettville SA - Professional

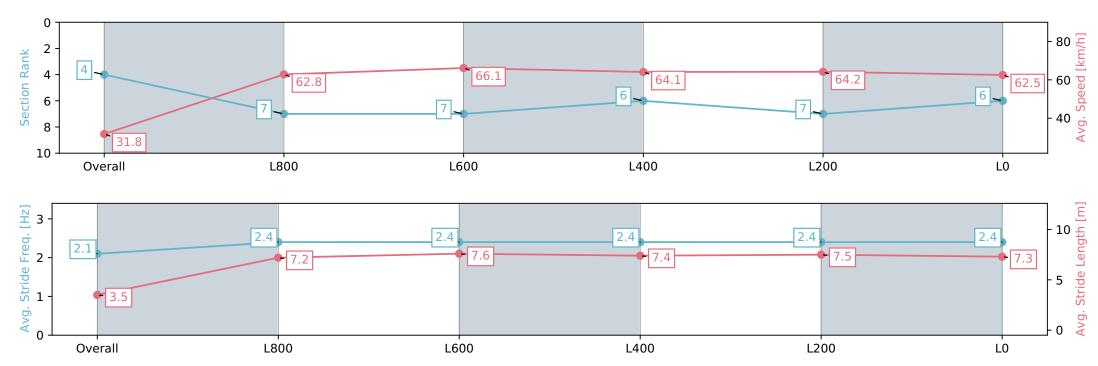
Race 3: Dominant Handicap - 1050m

11 March 2024 - 1:40PM





Section	Overall	L1000	L800	L600	L400	L200
Section Times	1:02.18 [4] (0:05.68)	0:56.50 [7] (0:11.47)	0:45.03 [7] (0:10.97)	0:34.06 [6] (0:11.28)	0:22.78 [7] (0:11.27)	0:11.51 [6] (0:11.51)
Average Speed [km/h]	31.8	62.8	66.1	64.1	64.2	62.5
Top Speed [km/h]	54.4	66.3	67.4	64.9	65.7	64.4
Avg. Dist. to Rail [m]	7.6	3.5	1.9	1.3	2.4	5.8
Avg. Stride Freq. [Hz]	2.1	2.4	2.4	2.4	2.4	2.4
Avg. Stride Length [m]	3.5	7.2	7.6	7.4	7.5	7.3



Report Created: Mon 11 March 2024 14:25:43 GMT+11 (Note: Timing is based on positional data)

[] Ranking at each section and finish

-:--- No data available at this section



Horse/Jockey Name EMERALD COURT

Finish Rank 5

Fastest Section Time (Section) 0:05.36 (Overall)

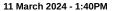
Top Speed [km/h] (Section) 67.0 (L800)

Race State Finished



Morphettville SA - Professional

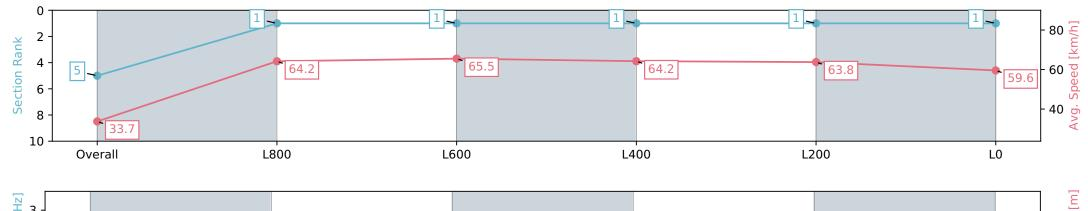
Race 3: Dominant Handicap - 1050m







Section	Overall	L1000	L800	L600	L400	L200
Section Times	1:02.24 [5] (0:05.36)	0:56.88 [1] (0:11.23)	0:45.65 [1] (0:11.01)	0:34.64 [1] (0:11.26)	0:23.38 [1] (0:11.30)	0:12.08 [1] (0:12.08)
Average Speed [km/h]	33.7	64.2	65.5	64.2	63.8	59.6
Top Speed [km/h]	56.9	66.9	67.0	65.7	64.3	63.3
Avg. Dist. to Rail [m]	7.3	2.7	0.6	1.0	1.2	2.3
Avg. Stride Freq. [Hz]	2.3	2.5	2.5	2.4	2.4	2.4
Avg. Stride Length [m]	3.5	7.1	7.3	7.4	7.3	7.0



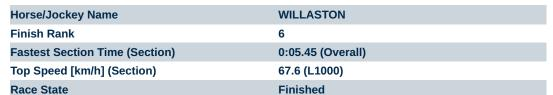


Report Created: Mon 11 March 2024 14:25:46 GMT+11 (Note: Timing is based on positional data)

[] Ranking at each section and finish

:--.- No data available at this section







Morphettville SA - Professional

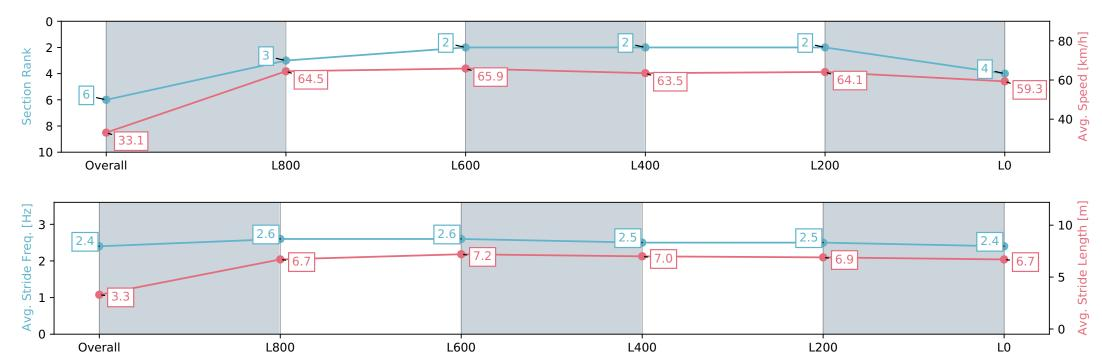
Race 3: Dominant Handicap - 1050m

11 March 2024 - 1:40PM





Section	Overall	L1000	L800	L600	L400	L200
Section Times	1:02.53 [6] (0:05.45)	0:57.08 [3] (0:11.17)	0:45.91 [2] (0:11.02)	0:34.89 [2] (0:11.45)	0:23.44 [2] (0:11.28)	0:12.15 [4] (0:12.15)
Average Speed [km/h]	33.1	64.5	65.9	63.5	64.1	59.3
Top Speed [km/h]	55.7	67.6	66.8	65.6	66.0	62.1
Avg. Dist. to Rail [m]	5.3	3.8	2.0	2.2	3.1	3.1
Avg. Stride Freq. [Hz]	2.4	2.6	2.6	2.5	2.5	2.4
Avg. Stride Length [m]	3.3	6.7	7.2	7.0	6.9	6.7



Report Created: Mon 11 March 2024 14:25:49 GMT+11 (Note: Timing is based on positional data)

[] Ranking at each section and finish

:--.- No data available at this section



Horse/Jockey Name BRAZANO

Finish Rank 7

Fastest Section Time (Section) 0:05.37 (Overall)

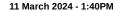
Top Speed [km/h] (Section) 67.2 (L800)

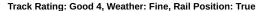
Race State Finished



Morphettville SA - Professional

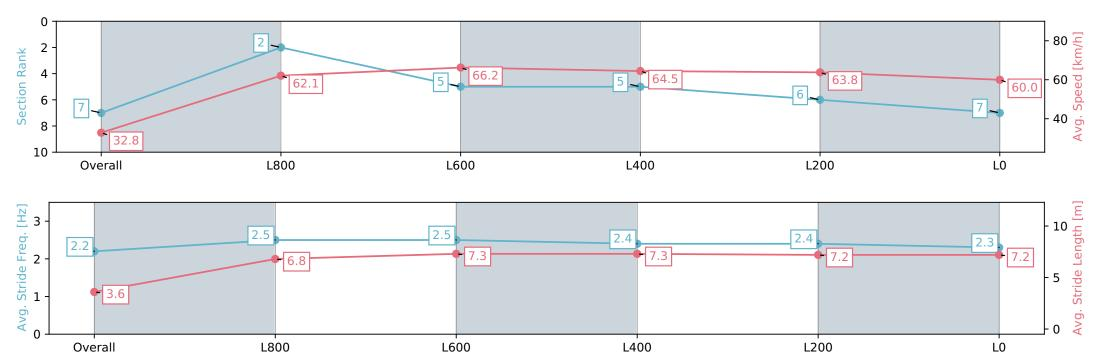
Race 3: Dominant Handicap - 1050m







Section	Overall	L1000	L800	L600	L400	L200
Section Times	1:02.74 [7] (0:05.37)	0:57.37 [2] (0:11.67)	0:45.70 [5] (0:10.98)	0:34.72 [5] (0:11.35)	0:23.37 [6] (0:11.37)	0:12.00 [7] (0:12.00)
Average Speed [km/h]	32.8	62.1	66.2	64.5	63.8	60.0
Top Speed [km/h]	56.3	65.8	67.2	65.4	65.3	65.1
Avg. Dist. to Rail [m]	8.7	5.2	2.8	3.0	5.5	8.1
Avg. Stride Freq. [Hz]	2.2	2.5	2.5	2.4	2.4	2.3
Avg. Stride Length [m]	3.6	6.8	7.3	7.3	7.2	7.2
Avg. Stride Freq. [Hz]	2.2	2.5	2.5	2.4	2.4	2.3



Report Created: Mon 11 March 2024 14:25:51 GMT+11 (Note: Timing is based on positional data)

[] Ranking at each section and finish

:--.- No data available at this section

