

Morphettville Parks SA

Race 8: AIG Security Handicap - 1400m

02 March 2024 - 4:37PM



Track Rating: Good 4, Weather: Fine, Rail Position: +6m 1000m-W/Post, +3m Remainder, Sectional 608m

Section Field Time	es						Overall 1:23.27 (0:14.07)	L1200 1:09.20 (0:11.26)	L1000 0:57.94 (0:11.36)	L800 0:46.57 (0:11.51)	L600 0:35.07 (0:11.49)	L400 0:23.57 (0:11.42)	
Position	#	Horse/Jockey	Barrier	Top Speed [km/h]	Fastest Section	First 400m							Distance Travelled From Winner [m]
1	10	TAPINFORPAR	1	64.7	0:11.30	0:25.88	1:23.27	1:08.69 [5]	0:57.39 [4]	0:45.97 [4]	0:34.59 [4]	0:23.28 [4]	
		Jacob Opperman		1000-800	1200-1000		(0:14.57)	(0:11.30)	(0:11.42)	(0:11.38)	(0:11.31)	(0:11.43)	
2	7	LE FERRARI	7	66.6	0:11.27	0:25.72	1:23.39	1:09.06 [3]	0:57.67 [3]	0:46.33 [3]	0:34.80 [3]	0:23.53 [3]	+3
		Jason Holder		600-400	600-400		(0:14.33)	(0:11.39)	(0:11.34)	(0:11.53)	(0:11.27)	(0:11.40)	
3	4	PEGASI	5	65.4	0:11.24	0:25.51	1:23.46	1:09.19 [2]	0:57.95 [2]	0:46.60 [2]	0:35.09 [2]	0:23.76 [2]	+1
		Dom Tourneur		400-200	1200-1000		(0:14.27)	(0:11.24)	(0:11.35)	(0:11.51)	(0:11.33)	(0:11.40)	
4	1	MY KHALIFA	3	67.4	0:11.21	0:26.52	1:23.76	1:08.75 [8]	0:57.24 [8]	0:45.77 [8]	0:34.50 [6]	0:23.29 [6]	+7
		Margaret Collett		600-400	600-400		(0:15.01)	(0:11.51)	(0:11.47)	(0:11.27)	(0:11.21)	(0:11.25)	
5	6	LAKE'S FOLLY	2	65.1	0:11.28	0:26.41	1:23.82	1:08.90 [7]	0:57.41 [7]	0:45.91 [7]	0:34.46 [8]	0:23.17 [8]	+1
		Rochelle Milnes		600-400	600-400		(0:14.92)	(0:11.49)	(0:11.50)	(0:11.45)	(0:11.28)	(0:11.30)	
6	9	DISAGREEABLE MISS	8	65.0	0:11.24	0:26.28	1:23.84	1:09.04 [6]	0:57.55 [6]	0:46.03 [6]	0:34.50 [7]	0:23.26 [7]	+1
		Teagan Voorham		600-400	600-400		(0:14.80)	(0:11.49)	(0:11.52)	(0:11.53)	(0:11.24)	(0:11.32)	
7	5	EXALTED FIRE	9	65.0	0:11.35	0:25.94	1:23.98	1:09.54 [4]	0:58.04 [5]	0:46.51 [5]	0:35.16 [5]	0:23.73 [5]	+4
		Jessica Eaton		600-400	800-600		(0:14.44)	(0:11.50)	(0:11.53)	(0:11.35)	(0:11.43)	(0:11.59)	
8	3	SHAQUERO	6	65.1	0:11.27	0:25.33	1:24.01	1:09.95 [1]	0:58.68 [1]	0:47.32 [1]	0:35.81 [1]	0:24.33 [1]	-1
		Jake Toeroek		1200-1000	1200-1000		(0:14.06)	(0:11.27)	(0:11.36)	(0:11.51)	(0:11.48)	(0:11.54)	

Scratched: He's Our Bonneval (#2), Ironedge (#8)

Report Created: Sat 02 March 2024 17:24:59 GMT+11 (Note: Timing is based on positional data)

Position in running at each section and finish No data available at this section

Background shading for fastest section





Morphettville Parks SA

Race 8: AIG Security Handicap - 1400m

02 March 2024 - 4:37PM



Track Rating: Good 4, Weather: Fine, Rail Position: +6m 1000m-W/Post, +3m Remainder, Sectional 608m

Section L200 **Field Times** 0:12.16 (0:12.16)

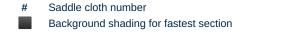
							(
Position	#	Horse/Jockey	Barrier	Top Speed [km/h]	Fastest Section	First 400m		Margin			Distance Travelled From Winner [m]
1	10	TAPINFORPAR	1	64.7	0:11.30	0:25.88	0:11.85 [4]	1:23.27			
		Jacob Opperman		1000-800	1200-1000		(0:11.85)				
2	7	LE FERRARI	7	66.6	0:11.27	0:25.72	0:12.13 [3]	0.8L			+3
		Jason Holder		600-400	600-400		(0:12.13)				
3	4	PEGASI	5	65.4	0:11.24	0:25.51	0:12.36 [1]	1.2L			+1
		Dom Tourneur		400-200	1200-1000		(0:12.36)				
4	1	MY KHALIFA	3	67.4	0:11.21	0:26.52	0:12.04 [5]	3.2L			+7
		Margaret Collett		600-400	600-400		(0:12.04)				
5	6	LAKE'S FOLLY	2	65.1	0:11.28	0:26.41	0:11.87 [8]	3.5L			+1
		Rochelle Milnes		600-400	600-400		(0:11.87)				
6	9	DISAGREEABLE MISS	8	65.0	0:11.24	0:26.28	0:11.94 [7]	3.7L		·	+1
		Teagan Voorham		600-400	600-400		(0:11.94)				
7	5	EXALTED FIRE	9	65.0	0:11.35	0:25.94	0:12.14 [6]	4.6L			+4
		Jessica Eaton		600-400	800-600		(0:12.14)				
8	3	SHAQUERO	6	65.1	0:11.27	0:25.33	0:12.79 [2]	4.7L			-1
		Jake Toeroek		1200-1000	1200-1000		(0:12.79)				

Scratched: He's Our Bonneval (#2), Ironedge (#8)

Report Created: Sat 02 March 2024 17:24:59 GMT+11 (Note: Timing is based on positional data)

Position in running at each section and finish No data available at this section

No data available





Horse/Jockey Name TAPINFORPAR
Finish Rank 1
Fastest Section Time (Section) 0:11.30 (L1200)

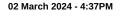
64.7 (L1000)

Finished



Morphettville Parks SA - Professional

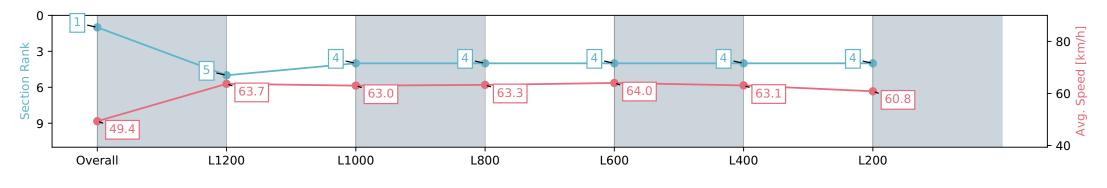
Race 8: AIG Security Handicap - 1400m

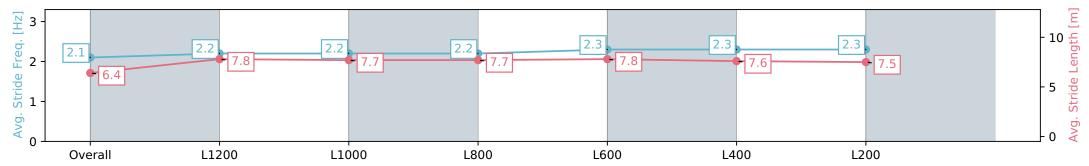




Track Rating: Good 4, Weather: Fine, Rail Position: +6m 1000m-W/ Post, +3m Remainder, Sectional 608m

Section	Overall	L1200	L1000	L800	L600	L400	L200
Section Times	1:23.27 [1] (0:14.57)	1:08.69 [5] (0:11.30)	0:57.39 [4] (0:11.42)	0:45.97 [4] (0:11.38)	0:34.59 [4] (0:11.31)	0:23.28 [4] (0:11.43)	0:11.85 [4] (0:11.85)
Average Speed [km/h]	49.4	63.7	63.0	63.3	64.0	63.1	60.8
Top Speed [km/h]	63.9	64.4	64.7	63.6	64.6	64.4	62.6
Avg. Dist. to Rail [m]	1.2	1.0	0.8	0.6	1.0	1.4	1.0
Avg. Stride Freq. [Hz]	2.1	2.2	2.2	2.2	2.3	2.3	2.3
Avg. Stride Length [m]	6.4	7.8	7.7	7.7	7.8	7.6	7.5





Report Created: Sat 02 March 2024 17:25:02 GMT+11 (Note: Timing is based on positional data)

[] Ranking at each section and finish

-:--- No data available at this section

NA No data available

Top Speed [km/h] (Section)



Horse/Jockey Name LE FERRARI

Finish Rank 2

Fastest Section Time (Section) 0:11.27 (L600)

66.6 (L600)

Finished



Morphettville Parks SA - Professional

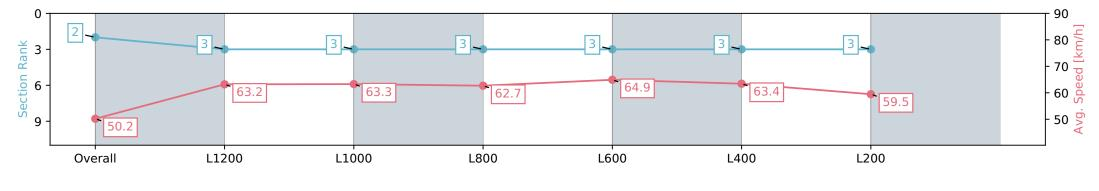
Race 8: AIG Security Handicap - 1400m

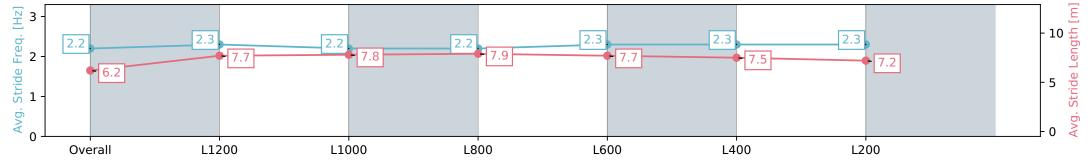
02 March 2024 - 4:37PM



Track Rating: Good 4, Weather: Fine, Rail Position: +6m 1000m-W/ Post, +3m Remainder, Sectional 608m

Section	Overall	L1200	L1000	L800	L600	L400	L200
Section Times	1:23.39 [2] (0:14.33)	1:09.06 [3] (0:11.39)	0:57.67 [3] (0:11.34)	0:46.33 [3] (0:11.53)	0:34.80 [3] (0:11.27)	0:23.53 [3] (0:11.40)	0:12.13 [3] (0:12.13)
Average Speed [km/h]	50.2	63.2	63.3	62.7	64.9	63.4	59.5
Top Speed [km/h]	63.5	65.1	64.2	63.9	66.6	66.3	61.9
Avg. Dist. to Rail [m]	3.5	1.2	0.4	0.8	2.8	2.5	3.5
Avg. Stride Freq. [Hz]	2.2	2.3	2.2	2.2	2.3	2.3	2.3
Avg. Stride Length [m]	6.2	7.7	7.8	7.9	7.7	7.5	7.2





Report Created: Sat 02 March 2024 17:25:05 GMT+11 (Note: Timing is based on positional data)

[] Ranking at each section and finish

-:--- No data available at this section

NA No data available

Top Speed [km/h] (Section)



Horse/Jockey Name PEGASI
Finish Rank 3
Fastest Section Time (Section) 0:11.24 (L1200)

65.4 (L400)

Finished



Morphettville Parks SA - Professional

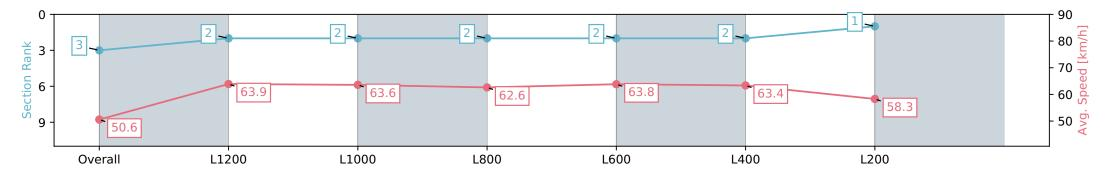
Race 8: AIG Security Handicap - 1400m

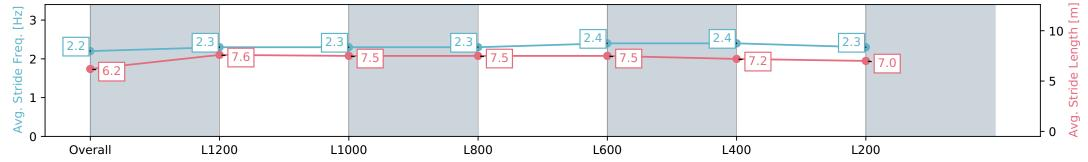
02 March 2024 - 4:37PM



Track Rating: Good 4, Weather: Fine, Rail Position: +6m 1000m-W/ Post, +3m Remainder, Sectional 608m

Section	Overall	L1200	L1000	L800	L600	L400	L200
Section Times	1:23.46 [3] (0:14.27)	1:09.19 [2] (0:11.24)	0:57.95 [2] (0:11.35)	0:46.60 [2] (0:11.51)	0:35.09 [2] (0:11.33)	0:23.76 [2] (0:11.40)	0:12.36 [1] (0:12.36)
Average Speed [km/h]	50.6	63.9	63.6	62.6	63.8	63.4	58.3
Top Speed [km/h]	64.8	65.0	64.8	63.6	65.3	65.4	62.3
Avg. Dist. to Rail [m]	2.0	0.8	0.6	0.6	1.0	1.6	2.8
Avg. Stride Freq. [Hz]	2.2	2.3	2.3	2.3	2.4	2.4	2.3
Avg. Stride Length [m]	6.2	7.6	7.5	7.5	7.5	7.2	7.0





Report Created: Sat 02 March 2024 17:25:08 GMT+11 (Note: Timing is based on positional data)

[] Ranking at each section and finish

-:--- No data available at this section

NA No data available

Top Speed [km/h] (Section)



Horse/Jockey Name MY KHALIFA
Finish Rank 4
Fastest Section Time (Section) 0:11.21 (L600)

67.4 (L600)

Finished



Morphettville Parks SA - Professional

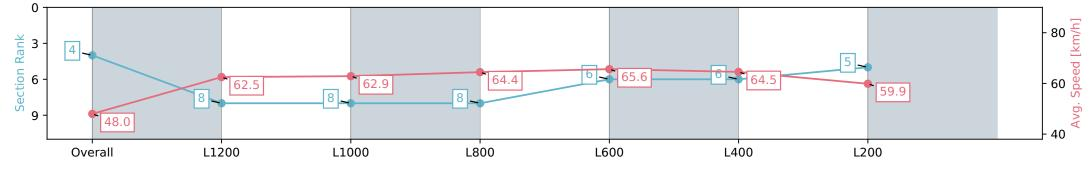
Race 8: AIG Security Handicap - 1400m

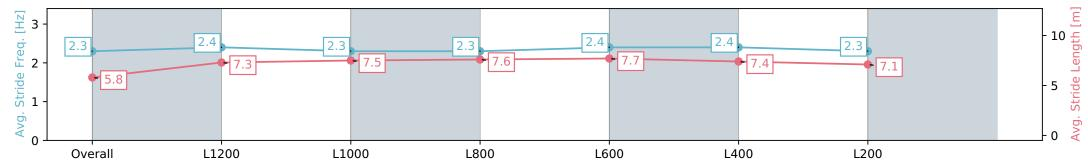
02 March 2024 - 4:37PM



Track Rating: Good 4, Weather: Fine, Rail Position: +6m 1000m-W/ Post, +3m Remainder, Sectional 608m

Section	Overall	L1200	L1000	L800	L600	L400	L200
Section Times	1:23.76 [4] (0:15.01)	1:08.75 [8] (0:11.51)	0:57.24 [8] (0:11.47)	0:45.77 [8] (0:11.27)	0:34.50 [6] (0:11.21)	0:23.29 [6] (0:11.25)	0:12.04 [5] (0:12.04)
Average Speed [km/h]	48.0	62.5	62.9	64.4	65.6	64.5	59.9
Top Speed [km/h]	62.6	64.4	64.4	65.6	67.4	66.3	63.5
Avg. Dist. to Rail [m]	2.8	1.2	1.0	2.2	4.0	4.1	4.2
Avg. Stride Freq. [Hz]	2.3	2.4	2.3	2.3	2.4	2.4	2.3
Avg. Stride Length [m]	5.8	7.3	7.5	7.6	7.7	7.4	7.1





Report Created: Sat 02 March 2024 17:25:10 GMT+11 (Note: Timing is based on positional data)

[] Ranking at each section and finish

-:--- No data available at this section

NA No data available

Top Speed [km/h] (Section)



Horse/Jockey Name LAKE'S FOLLY
Finish Rank 5
Fastest Section Time (Section) 0:11.28 (L600)

65.1 (L600)

Finished



Morphettville Parks SA - Professional

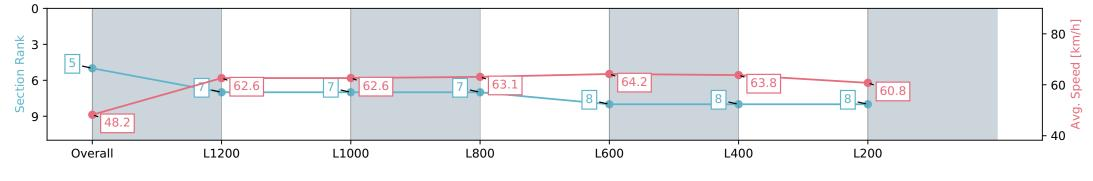
Race 8: AIG Security Handicap - 1400m

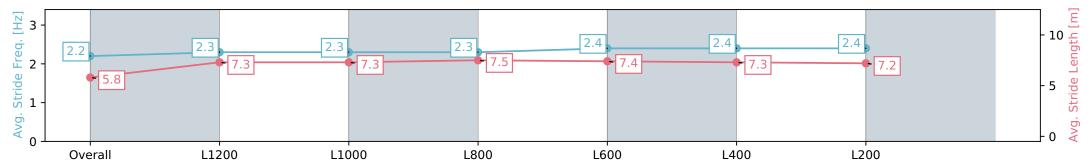
02 March 2024 - 4:37PM



Track Rating: Good 4, Weather: Fine, Rail Position: +6m 1000m-W/ Post, +3m Remainder, Sectional 608m

Section	Overall	L1200	L1000	L800	L600	L400	L200
Section Times	1:23.82 [5] (0:14.92)	1:08.90 [7] (0:11.49)	0:57.41 [7] (0:11.50)	0:45.91 [7] (0:11.45)	0:34.46 [8] (0:11.28)	0:23.17 [8] (0:11.30)	0:11.87 [8] (0:11.87)
Average Speed [km/h]	48.2	62.6	62.6	63.1	64.2	63.8	60.8
Top Speed [km/h]	61.7	63.5	64.0	64.1	65.1	65.0	63.2
Avg. Dist. to Rail [m]	2.4	1.2	0.9	1.2	1.2	1.7	2.9
Avg. Stride Freq. [Hz]	2.2	2.3	2.3	2.3	2.4	2.4	2.4
Avg. Stride Length [m]	5.8	7.3	7.3	7.5	7.4	7.3	7.2





Report Created: Sat 02 March 2024 17:25:13 GMT+11 (Note: Timing is based on positional data)

[] Ranking at each section and finish

-:--- No data available at this section

NA No data available

Top Speed [km/h] (Section)



Horse/Jockey Name DISAGREEABLE MISS
Finish Rank 6
Fastest Section Time (Section) 0:11.24 (L600)

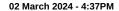
65.0 (L600)

Finished



Morphettville Parks SA - Professional

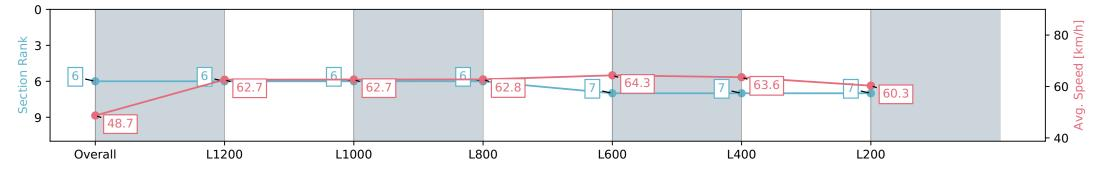
Race 8: AIG Security Handicap - 1400m

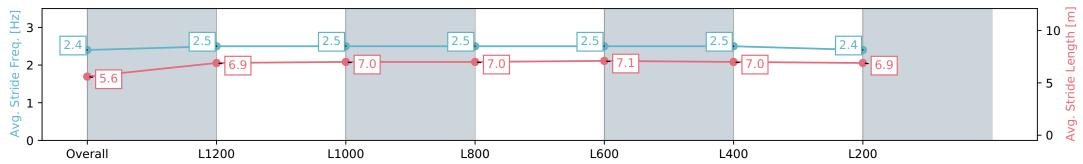




Track Rating: Good 4, Weather: Fine, Rail Position: +6m 1000m-W/ Post, +3m Remainder, Sectional 608m

Section	Overall	L1200	L1000	L800	L600	L400	L200
Section Times	1:23.84 [6] (0:14.80)	1:09.04 [6] (0:11.49)	0:57.55 [6] (0:11.52)	0:46.03 [6] (0:11.53)	0:34.50 [7] (0:11.24)	0:23.26 [7] (0:11.32)	0:11.94 [7] (0:11.94)
Average Speed [km/h]	48.7	62.7	62.7	62.8	64.3	63.6	60.3
Top Speed [km/h]	62.0	64.3	64.5	64.9	65.0	64.6	63.5
Avg. Dist. to Rail [m]	4.6	1.4	1.0	1.7	0.8	0.2	1.0
Avg. Stride Freq. [Hz]	2.4	2.5	2.5	2.5	2.5	2.5	2.4
Avg. Stride Length [m]	5.6	6.9	7.0	7.0	7.1	7.0	6.9





Report Created: Sat 02 March 2024 17:25:16 GMT+11 (Note: Timing is based on positional data)

[] Ranking at each section and finish

-:--- No data available at this section

NA No data available

Top Speed [km/h] (Section)



Horse/Jockey Name EXALTED FIRE
Finish Rank 7
Fastest Section Time (Section) 0:11.35 (L800)

65.0 (L600)

Finished



Morphettville Parks SA - Professional

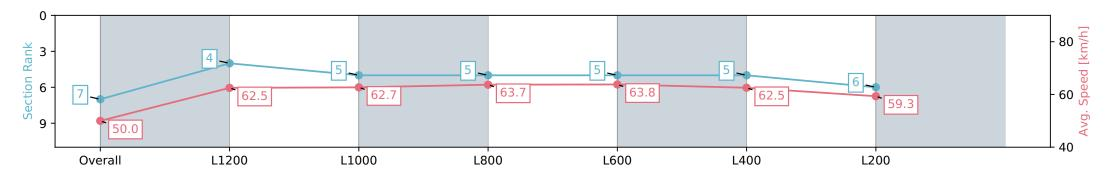
Race 8: AIG Security Handicap - 1400m

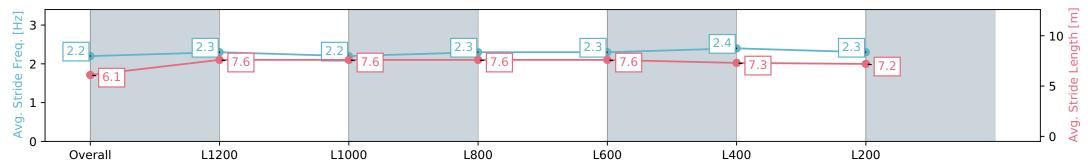
02 March 2024 - 4:37PM



Track Rating: Good 4, Weather: Fine, Rail Position: +6m 1000m-W/ Post, +3m Remainder, Sectional 608m

Section	Overall	L1200	L1000	L800	L600	L400	L200
Section Times	1:23.98 [7] (0:14.44)	1:09.54 [4] (0:11.50)	0:58.04 [5] (0:11.53)	0:46.51 [5] (0:11.35)	0:35.16 [5] (0:11.43)	0:23.73 [5] (0:11.59)	0:12.14 [6] (0:12.14)
Average Speed [km/h]	50.0	62.5	62.7	63.7	63.8	62.5	59.3
Top Speed [km/h]	62.9	64.3	63.9	64.4	65.0	64.0	62.3
Avg. Dist. to Rail [m]	5.8	1.5	1.1	1.7	2.5	2.7	3.4
Avg. Stride Freq. [Hz]	2.2	2.3	2.2	2.3	2.3	2.4	2.3
Avg. Stride Length [m]	6.1	7.6	7.6	7.6	7.6	7.3	7.2





Report Created: Sat 02 March 2024 17:25:19 GMT+11 (Note: Timing is based on positional data)

[] Ranking at each section and finish

-:--- No data available at this section

NA No data available

Top Speed [km/h] (Section)



Horse/Jockey Name SHAQUERO
Finish Rank 8
Fastest Section Time (Section) 0:11.27 (L1200)

65.1 (L1200)

Finished



Morphettville Parks SA - Professional

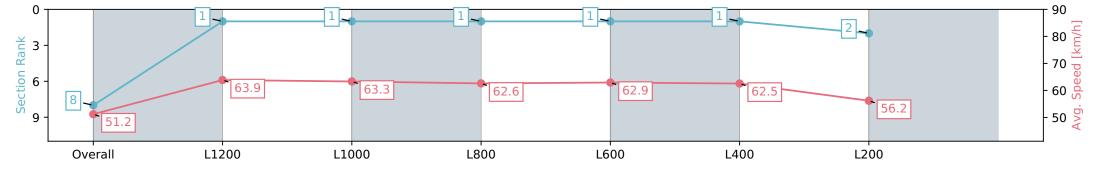
Race 8: AIG Security Handicap - 1400m

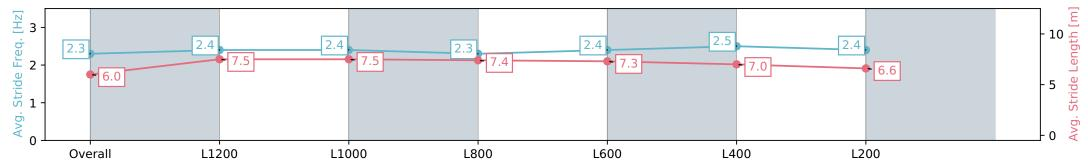
02 March 2024 - 4:37PM



Track Rating: Good 4, Weather: Fine, Rail Position: +6m 1000m-W/ Post, +3m Remainder, Sectional 608m

Section	Overall	L1200	L1000	L800	L600	L400	L200
Section Times	1:24.01 [8] (0:14.06)	1:09.95 [1] (0:11.27)	0:58.68 [1] (0:11.36)	0:47.32 [1] (0:11.51)	0:35.81 [1] (0:11.48)	0:24.33 [1] (0:11.54)	0:12.79 [2] (0:12.79)
Average Speed [km/h]	51.2	63.9	63.3	62.6	62.9	62.5	56.2
Top Speed [km/h]	64.6	65.1	64.2	63.3	64.2	63.7	62.1
Avg. Dist. to Rail [m]	3.6	1.5	0.6	0.3	0.7	0.9	0.6
Avg. Stride Freq. [Hz]	2.3	2.4	2.4	2.3	2.4	2.5	2.4
Avg. Stride Length [m]	6.0	7.5	7.5	7.4	7.3	7.0	6.6





Report Created: Sat 02 March 2024 17:25:22 GMT+11 (Note: Timing is based on positional data)

[] Ranking at each section and finish

-:--- No data available at this section

NA No data available

Top Speed [km/h] (Section)

