

Morphettville Parks SA

Race 4: TAB Adelaide Cup Day - Monday March 11th Handicap - 1000m





Track Rating: Good 4, Weather: Fine, Rail Position: +6m 1000m-W/Post, +3m Remainder, Sectional 608m

| Section Field Time | es | | | | | | Overall 0:57.42 (0:13.22) | L800 0:44.20 (0:10.37) | L600 0:33.83 (0:10.81) | L400 0:23.02 (0:11.20) | L200 0:11.81 (0:11.81) | | |
|-----------------------|----|------------------|---------|---------------------|--------------------|---------------|---------------------------------|------------------------------|------------------------------|------------------------------|------------------------------|--------|------------------------------------------|
| Position | # | Horse/Jockey | Barrier | Top Speed [km/h] | Fastest Section | First 400m | | | | | | Margi | Distance Travelled From Winner [m] |
| 1 | 8 | RUN LIKE HELL | 2 | 70.6 | 0:10.39 | 0:23.76 | 0:57.42 | 0:44.05 [3] | 0:33.66 [3] | 0:22.78 [3] | 0:11.82 [1] | 0:57.4 | 2 |
| | | Jake Toeroek | | 800-600 | 800-600 | | (0:13.37) | (0:10.39) | (0:10.88) | (0:10.96) | (0:11.82) | | |
| 2 | 7 | QEYAADY | 3 | 70.0 | 0:10.52 | 0:23.93 | 0:57.43 | 0:44.02 [4] | 0:33.50 [4] | 0:22.57 [4] | 0:11.50 [4] | 0:57.4 | +0 |
| | | Rochelle Milnes | | 800-600 | 800-600 | | (0:13.41) | (0:10.52) | (0:10.93) | (0:11.07) | (0:11.50) | | |
| 3 | 9 | LARKHAM | 4 | 69.9 | 0:10.52 | 0:23.99 | 0:57.54 | 0:44.07 [5] | 0:33.55 [5] | 0:22.61 [5] | 0:11.59 [5] | 0.8L | +3 |
| | | Alana Livesey | | 800-600 | 800-600 | | (0:13.47) | (0:10.52) | (0:10.94) | (0:11.02) | (0:11.59) | | |
| 4 | 3 | HOWL | 10 | 71.4 | 0:10.31 | 0:24.51 | 0:57.58 | 0:43.38 [9] | 0:33.07 [9] | 0:22.34 [8] | 0:11.42 [8] | 1.1L | -2 |
| | | Jason Holder | | 800-600 | 800-600 | | (0:14.20) | (0:10.31) | (0:10.73) | (0:10.92) | (0:11.42) | | |
| 5 | 4 | BRISTLER | 5 | 71.2 | 0:10.43 | 0:23.65 | 0:57.60 | 0:44.38 [1] | 0:33.95 [2] | 0:23.05 [2] | 0:11.95 [3] | 1.2L | -2 |
| | | Lachlan Neindorf | | 800-600 | 800-600 | | (0:13.22) | (0:10.43) | (0:10.90) | (0:11.10) | (0:11.95) | | |
| 6 | 6 | OLD TIME ROCK | 8 | 69.7 | 0:10.57 | 0:24.42 | 0:57.61 | 0:43.77 [8] | 0:33.19 [8] | 0:22.36 [9] | 0:11.51 [7] | 1.2L | +1 |
| | | Harry Grace | | 800-600 | 800-600 | | (0:13.84) | (0:10.57) | (0:10.83) | (0:10.85) | (0:11.51) | | |
| 7 | 5 | LONRODEX | 7 | 70.0 | 0:10.49 | 0:24.12 | 0:57.66 | 0:44.03 [6] | 0:33.54 [6] | 0:22.58 [7] | 0:11.58 [6] | 1.6L | +3 |
| | | Todd Pannell | | 800-600 | 800-600 | | (0:13.63) | (0:10.49) | (0:10.96) | (0:11.00) | (0:11.57) | | |
| 8 | 2 | LUNAR HERO | 1 | 72.1 | 0:10.31 | 0:23.59 | 0:57.84 | 0:44.56 [2] | 0:34.25 [1] | 0:23.44 [1] | 0:12.23 [2] | 2.8L | -5 |
| | | Callan Murray | | 800-600 | 800-600 | | (0:13.28) | (0:10.31) | (0:10.81) | (0:11.21) | (0:12.23) | | |
| 9 | 1 | EL SALTO | 9 | 70.8 | 0:10.37 | 0:24.20 | 0:58.31 | 0:44.48 [7] | 0:34.11 [7] | 0:23.24 [6] | 0:12.14 [9] | 5.9L | +0 |
| | | Samuel Payne | | 800-600 | 800-600 | | (0:13.83) | (0:10.37) | (0:10.87) | (0:11.10) | (0:12.14) | | |

Scratched: Demon Blood (#10)

Report Created: Sat 02 March 2024 16:32:40 GMT+11 (Note: Timing is based on positional data)

[] Position in running at each section and finish

-- No data available at this section

No data available

Background shading for fastest section

Saddle cloth number



| Horse/Jockey Name | RUN LIKE HELL |
|--------------------------------|----------------|
| Finish Rank | 1 |
| Fastest Section Time (Section) | 0:10.39 (L800) |
| Top Speed [km/h] (Section) | 70.6 (L800) |
| Race State | Finished |



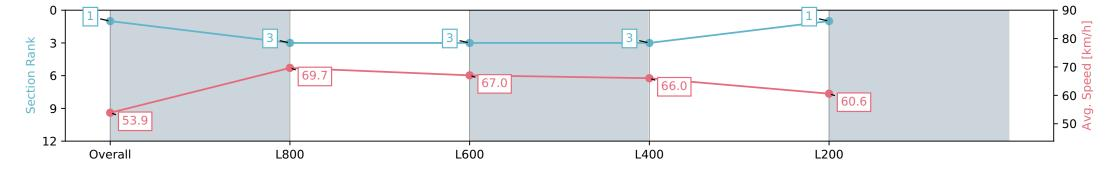
Race 4: TAB Adelaide Cup Day - Monday March 11th Handicap - 1000m

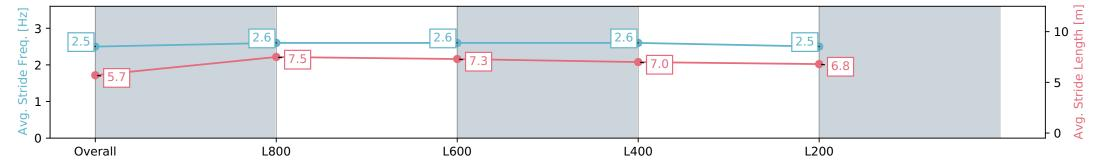
02 March 2024 - 2:12PM



Track Rating: Good 4, Weather: Fine, Rail Position: +6m 1000m-W/ Post, +3m Remainder, Sectional 608m

| Section | Overall | L1000 | L800 | L600 | L400 |
|------------------------|--------------------------|--------------------------|--------------------------|--------------------------|--------------------------|
| Section Times | 0:57.42 [1] (0:13.37) | 0:44.05 [3] (0:10.39) | 0:33.66 [3] (0:10.88) | 0:22.78 [3] (0:10.96) | 0:11.82 [1] (0:11.82) |
| Average Speed [km/h] | 53.9 | 69.7 | 67.0 | 66.0 | 60.6 |
| Top Speed [km/h] | 69.7 | 70.6 | 68.7 | 67.3 | 64.3 |
| Avg. Dist. to Rail [m] | 2.4 | 1.9 | 2.2 | 3.2 | 3.2 |
| Avg. Stride Freq. [Hz] | 2.5 | 2.6 | 2.6 | 2.6 | 2.5 |
| Avg. Stride Length [m] | 5.7 | 7.5 | 7.3 | 7.0 | 6.8 |





Report Created: Sat 02 March 2024 16:32:43 GMT+11 (Note: Timing is based on positional data)

[] Ranking at each section and finish

-:--.- No data available at this section



| Horse/Jockey Name | QEYAADY | |
|--------------------------------|----------------|--|
| Finish Rank | 2 | |
| Fastest Section Time (Section) | 0:10.52 (L800) | |
| Top Speed [km/h] (Section) | 70.0 (L800) | |
| Race State | Finished | |



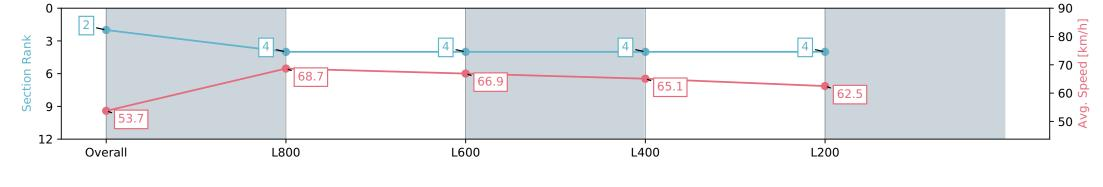
Race 4: TAB Adelaide Cup Day - Monday March 11th Handicap - 1000m

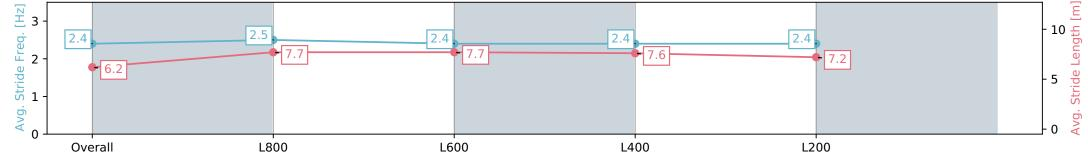
02 March 2024 - 2:12PM



Track Rating: Good 4, Weather: Fine, Rail Position: +6m 1000m-W/ Post, +3m Remainder, Sectional 608m

| Section | Overall | L1000 | L800 | L600 | L400 |
|------------------------|--------------------------|--------------------------|--------------------------|--------------------------|--------------------------|
| Section Times | 0:57.43 [2] (0:13.41) | 0:44.02 [4] (0:10.52) | 0:33.50 [4] (0:10.93) | 0:22.57 [4] (0:11.07) | 0:11.50 [4] (0:11.50) |
| Average Speed [km/h] | 53.7 | 68.7 | 66.9 | 65.1 | 62.5 |
| Top Speed [km/h] | 69.8 | 70.0 | 68.1 | 66.8 | 64.7 |
| Avg. Dist. to Rail [m] | 4.6 | 2.2 | 2.2 | 2.3 | 5.6 |
| Avg. Stride Freq. [Hz] | 2.4 | 2.5 | 2.4 | 2.4 | 2.4 |
| Avg. Stride Length [m] | 6.2 | 7.7 | 7.7 | 7.6 | 7.2 |





Report Created: Sat 02 March 2024 16:32:45 GMT+11 (Note: Timing is based on positional data)

[] Ranking at each section and finish

-:--.- No data available at this section



| Horse/Jockey Name | LARKHAM |
|--------------------------------|----------------|
| Finish Rank | 3 |
| Fastest Section Time (Section) | 0:10.52 (L800) |
| Top Speed [km/h] (Section) | 69.9 (L800) |
| Race State | Finished |



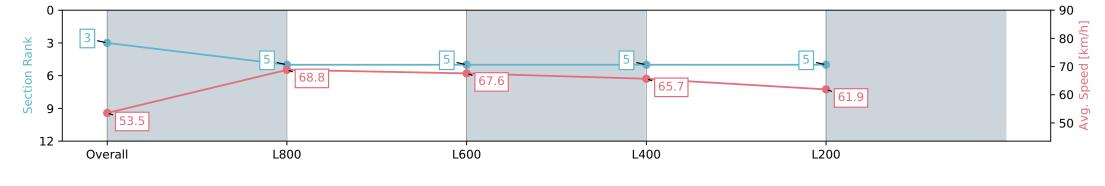
Race 4: TAB Adelaide Cup Day - Monday March 11th Handicap - 1000m

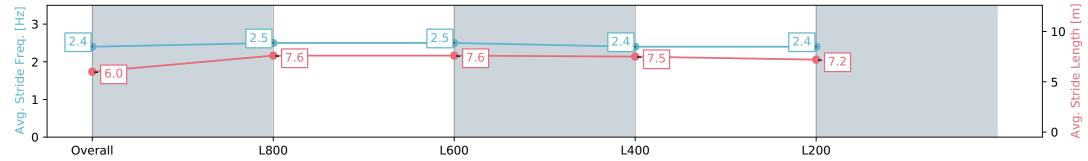
02 March 2024 - 2:12PM



Track Rating: Good 4, Weather: Fine, Rail Position: +6m 1000m-W/ Post, +3m Remainder, Sectional 608m

| Section | Overall | L1000 | L800 | L600 | L400 |
|------------------------|--------------------------|--------------------------|--------------------------|--------------------------|--------------------------|
| Section Times | 0:57.54 [3] (0:13.47) | 0:44.07 [5] (0:10.52) | 0:33.55 [5] (0:10.94) | 0:22.61 [5] (0:11.02) | 0:11.59 [5] (0:11.59) |
| Average Speed [km/h] | 53.5 | 68.8 | 67.6 | 65.7 | 61.9 |
| Top Speed [km/h] | 69.2 | 69.9 | 68.9 | 67.7 | 65.0 |
| Avg. Dist. to Rail [m] | 4.6 | 2.9 | 4.2 | 3.5 | 5.9 |
| Avg. Stride Freq. [Hz] | 2.4 | 2.5 | 2.5 | 2.4 | 2.4 |
| Avg. Stride Length [m] | 6.0 | 7.6 | 7.6 | 7.5 | 7.2 |





Report Created: Sat 02 March 2024 16:32:48 GMT+11 (Note: Timing is based on positional data)

[] Ranking at each section and finish

-:--- No data available at this section



| Horse/Jockey Name | HOWL | |
|--------------------------------|----------------|--|
| Finish Rank | 4 | |
| Fastest Section Time (Section) | 0:10.31 (L800) | |
| Top Speed [km/h] (Section) | 71.4 (L800) | |
| Race State | Finished | |



Race 4: TAB Adelaide Cup Day - Monday March 11th Handicap - 1000m

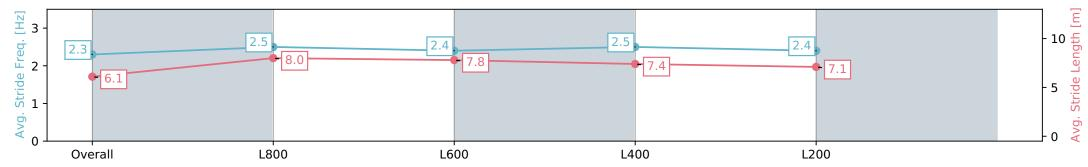
02 March 2024 - 2:12PM



Track Rating: Good 4, Weather: Fine, Rail Position: +6m 1000m-W/ Post, +3m Remainder, Sectional 608m

| Section | Overall | L1000 | L800 | L600 | L400 |
|------------------------|--------------------------|--------------------------|--------------------------|--------------------------|--------------------------|
| Section Times | 0:57.58 [4] (0:14.20) | 0:43.38 [9] (0:10.31) | 0:33.07 [9] (0:10.73) | 0:22.34 [8] (0:10.92) | 0:11.42 [8] (0:11.42) |
| Average Speed [km/h] | 50.7 | 70.2 | 67.5 | 66.0 | 62.7 |
| Top Speed [km/h] | 70.1 | 71.4 | 69.0 | 66.7 | 65.4 |
| Avg. Dist. to Rail [m] | 5.7 | 2.3 | 1.0 | 1.4 | 2.3 |
| Avg. Stride Freq. [Hz] | 2.3 | 2.5 | 2.4 | 2.5 | 2.4 |
| Avg. Stride Length [m] | 6.1 | 8.0 | 7.8 | 7.4 | 7.1 |





Report Created: Sat 02 March 2024 16:32:50 GMT+11 (Note: Timing is based on positional data)

[] Ranking at each section and finish

-:--- No data available at this section



| Horse/Jockey Name | BRISTLER |
|--------------------------------|----------------|
| Finish Rank | 5 |
| Fastest Section Time (Section) | 0:10.43 (L800) |
| Top Speed [km/h] (Section) | 71.2 (L800) |
| Race State | Finished |



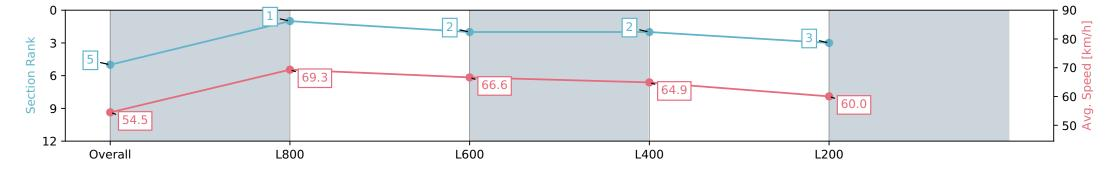
Race 4: TAB Adelaide Cup Day - Monday March 11th Handicap - 1000m

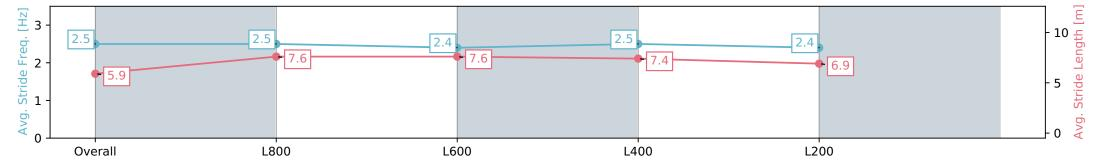
02 March 2024 - 2:12PM



Track Rating: Good 4, Weather: Fine, Rail Position: +6m 1000m-W/ Post, +3m Remainder, Sectional 608m

| Section | Overall | L1000 | L800 | L600 | L400 |
|------------------------|--------------------------|--------------------------|--------------------------|--------------------------|--------------------------|
| Section Times | 0:57.60 [5] (0:13.22) | 0:44.38 [1] (0:10.43) | 0:33.95 [2] (0:10.90) | 0:23.05 [2] (0:11.10) | 0:11.95 [3] (0:11.95) |
| Average Speed [km/h] | 54.5 | 69.3 | 66.6 | 64.9 | 60.0 |
| Top Speed [km/h] | 71.1 | 71.2 | 67.6 | 66.0 | 63.5 |
| Avg. Dist. to Rail [m] | 4.9 | 2.1 | 1.3 | 0.8 | 1.6 |
| Avg. Stride Freq. [Hz] | 2.5 | 2.5 | 2.4 | 2.5 | 2.4 |
| Avg. Stride Length [m] | 5.9 | 7.6 | 7.6 | 7.4 | 6.9 |





Report Created: Sat 02 March 2024 16:32:53 GMT+11 (Note: Timing is based on positional data)

[] Ranking at each section and finish

-:--- No data available at this section



| Horse/Jockey Name | OLD TIME ROCK |
|--------------------------------|----------------|
| Finish Rank | 6 |
| Fastest Section Time (Section) | 0:10.57 (L800) |
| Top Speed [km/h] (Section) | 69.7 (L800) |
| Race State | Finished |



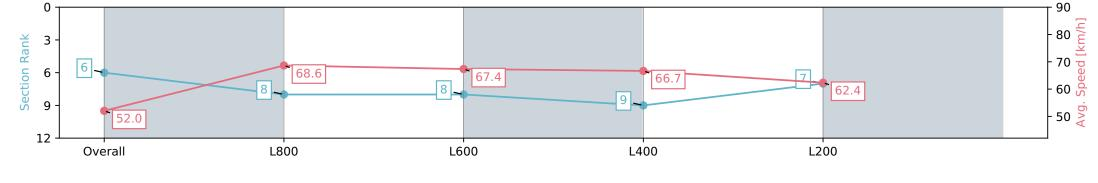
Race 4: TAB Adelaide Cup Day - Monday March 11th Handicap - 1000m

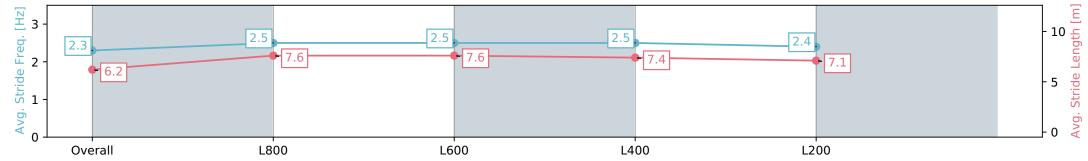
02 March 2024 - 2:12PM



Track Rating: Good 4, Weather: Fine, Rail Position: +6m 1000m-W/ Post, +3m Remainder, Sectional 608m

| Section | Overall | L1000 | L800 | L600 | L400 |
|------------------------|--------------------------|--------------------------|--------------------------|--------------------------|--------------------------|
| Section Times | 0:57.61 [6] (0:13.84) | 0:43.77 [8] (0:10.57) | 0:33.19 [8] (0:10.83) | 0:22.36 [9] (0:10.85) | 0:11.51 [7] (0:11.51) |
| Average Speed [km/h] | 52.0 | 68.6 | 67.4 | 66.7 | 62.4 |
| Top Speed [km/h] | 68.4 | 69.7 | 69.0 | 68.0 | 65.0 |
| Avg. Dist. to Rail [m] | 8.4 | 3.9 | 2.2 | 2.6 | 3.7 |
| Avg. Stride Freq. [Hz] | 2.3 | 2.5 | 2.5 | 2.5 | 2.4 |
| Avg. Stride Length [m] | 6.2 | 7.6 | 7.6 | 7.4 | 7.1 |





Report Created: Sat 02 March 2024 16:32:55 GMT+11 (Note: Timing is based on positional data)

[] Ranking at each section and finish

-:--.- No data available at this section



| Horse/Jockey Name | LONRODEX |
|--------------------------------|----------------|
| Finish Rank | 7 |
| Fastest Section Time (Section) | 0:10.49 (L800) |
| Top Speed [km/h] (Section) | 70.0 (L800) |
| Race State | Finished |



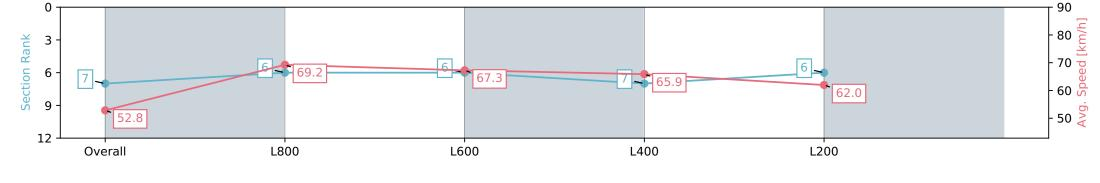
Race 4: TAB Adelaide Cup Day - Monday March 11th Handicap - 1000m

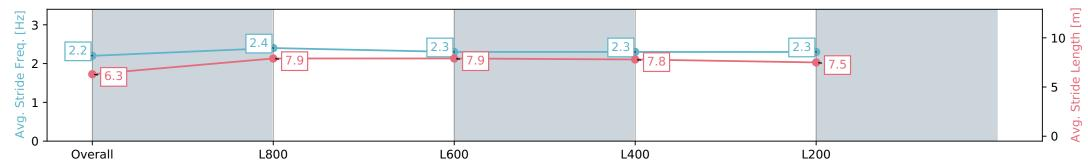
02 March 2024 - 2:12PM



Track Rating: Good 4, Weather: Fine, Rail Position: +6m 1000m-W/ Post, +3m Remainder, Sectional 608m

| Section | Overall | L1000 | L800 | L600 | L400 |
|------------------------|--------------------------|--------------------------|--------------------------|--------------------------|--------------------------|
| Section Times | 0:57.66 [7] (0:13.63) | 0:44.03 [6] (0:10.49) | 0:33.54 [6] (0:10.96) | 0:22.58 [7] (0:11.00) | 0:11.58 [6] (0:11.57) |
| Average Speed [km/h] | 52.8 | 69.2 | 67.3 | 65.9 | 62.0 |
| Top Speed [km/h] | 68.9 | 70.0 | 70.0 | 67.5 | 64.9 |
| Avg. Dist. to Rail [m] | 5.5 | 2.9 | 4.0 | 4.8 | 7.6 |
| Avg. Stride Freq. [Hz] | 2.2 | 2.4 | 2.3 | 2.3 | 2.3 |
| Avg. Stride Length [m] | 6.3 | 7.9 | 7.9 | 7.8 | 7.5 |





Report Created: Sat 02 March 2024 16:32:58 GMT+11 (Note: Timing is based on positional data)

[] Ranking at each section and finish

-:--- No data available at this section



| Horse/Jockey Name | LUNAR HERO |
|--------------------------------|----------------|
| Finish Rank | 8 |
| Fastest Section Time (Section) | 0:10.31 (L800) |
| Top Speed [km/h] (Section) | 72.1 (L800) |
| Race State | Finished |



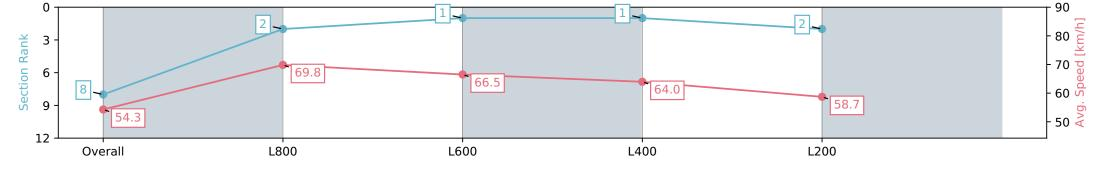
Race 4: TAB Adelaide Cup Day - Monday March 11th Handicap - 1000m

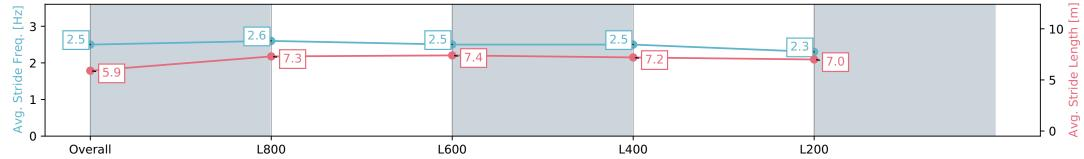
02 March 2024 - 2:12PM



Track Rating: Good 4, Weather: Fine, Rail Position: +6m 1000m-W/ Post, +3m Remainder, Sectional 608m

| Section | Overall | L1000 | L800 | L600 | L400 |
|------------------------|--------------------------|--------------------------|--------------------------|--------------------------|--------------------------|
| Section Times | 0:57.84 [8] (0:13.28) | 0:44.56 [2] (0:10.31) | 0:34.25 [1] (0:10.81) | 0:23.44 [1] (0:11.21) | 0:12.23 [2] (0:12.23) |
| Average Speed [km/h] | 54.3 | 69.8 | 66.5 | 64.0 | 58.7 |
| Top Speed [km/h] | 71.6 | 72.1 | 68.6 | 65.9 | 62.0 |
| Avg. Dist. to Rail [m] | 1.6 | 0.7 | 0.5 | 1.0 | 0.8 |
| Avg. Stride Freq. [Hz] | 2.5 | 2.6 | 2.5 | 2.5 | 2.3 |
| Avg. Stride Length [m] | 5.9 | 7.3 | 7.4 | 7.2 | 7.0 |





Report Created: Sat 02 March 2024 16:33:00 GMT+11 (Note: Timing is based on positional data)

[] Ranking at each section and finish

-:--- No data available at this section



Horse/Jockey Name EL SALTO Finish Rank 9 Fastest Section Time (Section) 0:10.37 (L800) Top Speed [km/h] (Section) 70.8 (L800) Race State Finished



Morphettville Parks SA - Professional

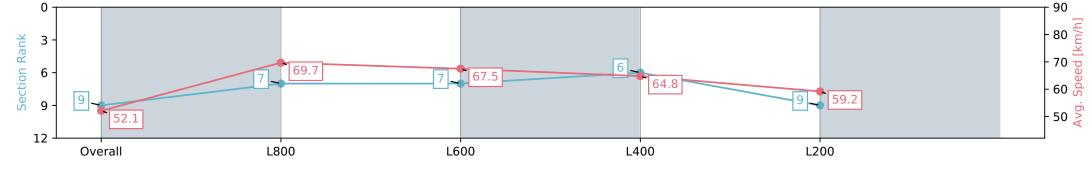
Race 4: TAB Adelaide Cup Day - Monday March 11th Handicap - 1000m

02 March 2024 - 2:12PM



Track Rating: Good 4, Weather: Fine, Rail Position: +6m 1000m-W/ Post, +3m Remainder, Sectional 608m

| Section | Overall | L1000 | L800 | L600 | L400 |
|------------------------|--------------------------|--------------------------|--------------------------|--------------------------|--------------------------|
| Section Times | 0:58.31 [9] (0:13.83) | 0:44.48 [7] (0:10.37) | 0:34.11 [7] (0:10.87) | 0:23.24 [6] (0:11.10) | 0:12.14 [9] (0:12.14) |
| Average Speed [km/h] | 52.1 | 69.7 | 67.5 | 64.8 | 59.2 |
| Top Speed [km/h] | 70.5 | 70.8 | 69.0 | 66.5 | 63.6 |
| Avg. Dist. to Rail [m] | 4.5 | 2.0 | 3.3 | 0.5 | 1.2 |
| Avg. Stride Freq. [Hz] | 2.2 | 2.4 | 2.4 | 2.4 | 2.3 |
| Avg. Stride Length [m] | 6.3 | 7.7 | 7.7 | 7.5 | 7.3 |





Report Created: Sat 02 March 2024 16:33:03 GMT+11 (Note: Timing is based on positional data)

[] Ranking at each section and finish

-:--- No data available at this section

