

Morphettville Parks SA Race 1: Thomas Farms Handicap - 1000m

02 March 2024 - 12:27PM



Track Rating: Good 4, Weather: Fine, Rail Position: +6m 1000m-W/Post, +3m

Remainder, Sectional 608m

Sectio Field	on Times							Overall 0:59.40 (0:14.23)	L800 0:45.17 (0:11.09)	L600 0:34.08 (0:11.70)	L400 0:22.38 (0:11.32)	L200 0:11.07 (0:11.07)		
Posit	tion #	#	Horse/Jockey	Barrier	Top Speed [km/h]	Fastest Section	First 400m						Marg	n Distance Travelled From Winner [m]
1	2	2	DYER	3	67.3	0:11.07	0:25.32	0:59.40	0:45.17 [2]	0:34.08 [1]	0:22.39 [1]	0:11.07 [1]	0:59.4	0
			Jessica Eaton		800-600	200-0		(0:14.23)	(0:11.09)	(0:11.69)	(0:11.32)	(0:11.07)		
2	;	3	MESROUR	4	66.9	0:10.95	0:25.78	0:59.50	0:44.85 [5]	0:33.72 [6]	0:22.16 [4]	0:10.95 [3]	0.7L	+6
			Lachlan Neindorf		200-0	200-0		(0:14.65)	(0:11.13)	(0:11.56)	(0:11.21)	(0:10.95)		
3	:	1	DARKNCONFIDENTIAL	1	66.3	0:10.99	0:25.60	0:59.86	0:45.25 [4]	0:34.26 [4]	0:22.57 [3]	0:11.19 [4]	3.2L	+0
			Jason Holder		800-600	800-600		(0:14.61)	(0:10.99)	(0:11.69)	(0:11.38)	(0:11.19)		
4		4	SPOTLIGHTS	7	68.9	0:11.15	0:25.38	1:00.03	0:45.80 [1]	0:34.65 [2]	0:22.89 [2]	0:11.49 [2]	4.4L	+3
			Todd Pannell		1000-800	800-600		(0:14.23)	(0:11.15)	(0:11.76)	(0:11.40)	(0:11.49)		
5	(6	UKI RAIN	5	66.4	0:11.04	0:25.52	1:00.04	0:45.56 [3]	0:34.52 [3]	0:22.61 [5]	0:11.20 [5]	4.5L	+4
			Justin Potter		800-600	800-600		(0:14.48)	(0:11.04)	(0:11.91)	(0:11.41)	(0:11.20)		
6	-	7	SIR AALI	2	66.2	0:10.96	0:25.75	1:00.55	0:45.76 [6]	0:34.80 [5]	0:22.90 [6]	0:11.38 [6]	8.1L	+7
			Margaret Collett		800-600	800-600		(0:14.79)	(0:10.96)	(0:11.90)	(0:11.52)	(0:11.38)		

Scratched: Caporiko (#5)

Report Created: Sat 02 March 2024 13:14:41 GMT+11 (Note: Timing is based on positional data)

#

[] Position in running at each section and finish

-:--- No data available at this section

NA No data available

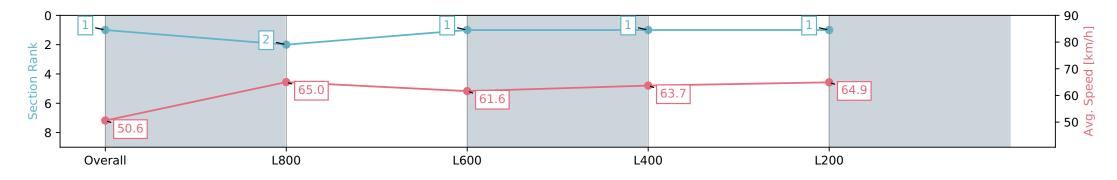
Background shading for fastest section

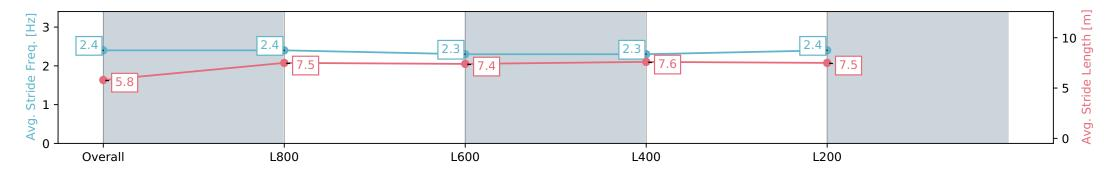
Saddle cloth number



Page 1/7

Horse/Jockey Name	DYER			Morphettville Parks SA - Professional			
Finish Rank	1			Race 1: Thomas Farms Handicap - 1000m			
Fastest Section Time (Section)	0:11.07 (L200)		The second	02 March 2024 - 12:27PM			
Top Speed [km/h] (Section)	67.3 (L800)		RACINGSA	Track Rating: Good 4, Weather: Fine, Rail Position: +6m 1000m-W/	Morphettville		
Race State	Finished			Post, +3m Remainder, Sectional 608m			
Section	Overall	L1000	L800	L600	L400		
Section Times	0:59.40 [1] (0:14.23)	0:45.17 [2] (0:11.09)	0:34.08 [1] (0:11.69)	0:22.39 [1] (0:11.32)	0:11.07 [1] (0:11.07)		
Average Speed [km/h]	50.6	65.0	61.6	63.7	64.9		
Top Speed [km/h]	66.2	67.3	61.8	66.1	66.3		
Avg. Dist. to Rail [m]	2.2	0.4	0.3	1.0	0.3		
Avg. Stride Freq. [Hz]	2.4	2.4	2.3	2.3	2.4		
Avg. Stride Length [m]	5.8	7.5	7.4	7.6	7.5		





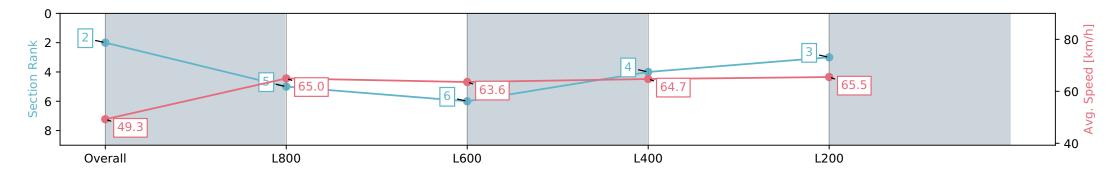
Report Created: Sat 02 March 2024 13:14:43 GMT+11 (Note: Timing is based on positional data)

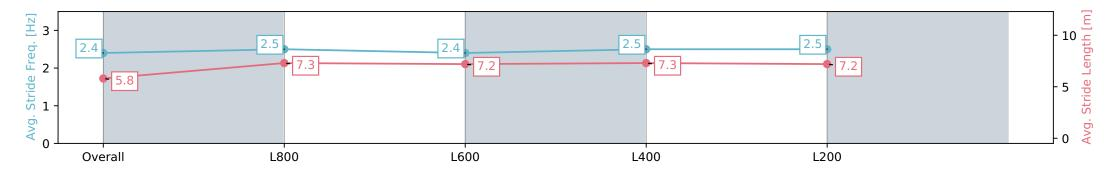
[] Ranking at each section and finish

-:--- No data available at this section



Horse/Jockey Name	MESROUR		Morphettville Parks SA - Professional				
Finish Rank	2			Race 1: Thomas Farms Handicap - 1000m	Morphettville		
Fastest Section Time (Section)	0:10.95 (L200)			02 March 2024 - 12:27PM			
Top Speed [km/h] (Section)	66.9 (L200)		RACINGSA	Track Rating: Good 4, Weather: Fine, Rail Position: +6m 1000m-W			
Race State	Finished			Post, +3m Remainder, Sectional 608m			
Section	Overall	L1000	L800	L600	L400		
Section Times	0:59.50 [2] (0:14.65)	0:44.85 [5] (0:11.13)	0:33.72 [6] (0:11.56)	0:22.16 [4] (0:11.21)	0:10.95 [3] (0:10.95)		
Average Speed [km/h]	49.3	65.0	63.6	64.7	65.5		
Top Speed [km/h]	64.5	65.9	64.8	66.4	66.9		
Avg. Dist. to Rail [m]	3.3	2.0	3.4	4.8	3.6		
Avg. Stride Freq. [Hz]	2.4	2.5	2.4	2.5	2.5		
Avg. Stride Length [m]	5.8	7.3	7.2	7.3	7.2		





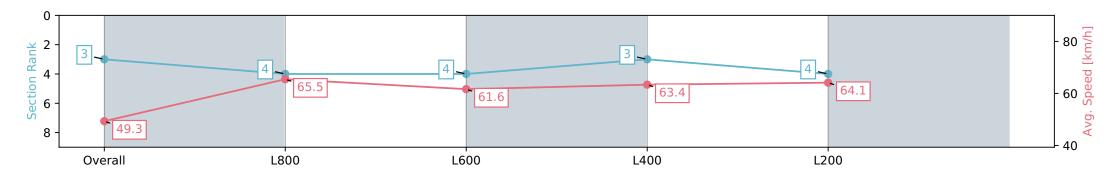
Report Created: Sat 02 March 2024 13:14:46 GMT+11 (Note: Timing is based on positional data)

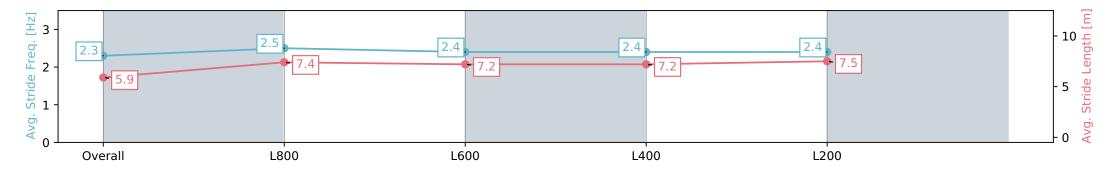
[] Ranking at each section and finish

-:--- No data available at this section



Horse/Jockey Name	DARKNCO	NFIDENTIAL	Morphettville Parks SA - Professional			
Finish Rank	3			Race 1: Thomas Farms Handicap - 1000m		
Fastest Section Time (Section)	0:10.99 (L8	00)	RACINGSA	02 March 2024 - 12:27PM	Morphettville	
Top Speed [km/h] (Section)	66.3 (L800)			Track Rating: Good 4, Weather: Fine, Rail Position: +6m 1000m-W/		
Race State	Finished	Finished		Post, +3m Remainder, Sectional 608m		
Section	Overall	L1000	L800	L600	L400	
Section Times	0:59.86 [3] (0:14.61)	0:45.25 [4] (0:10.99)	0:34.26 [4] (0:11.69)	0:22.57 [3] (0:11.38)	0:11.19 [4] (0:11.19)	
Average Speed [km/h]	49.3	65.5	61.6	63.4	64.1	
Top Speed [km/h]	66.1	66.3	63.0	65.0	65.4	
Avg. Dist. to Rail [m]	1.6	0.3	0.5	1.2	0.9	
Avg. Stride Freq. [Hz]	2.3	2.5	2.4	2.4	2.4	
Avg. Stride Length [m]	5.9	7.4	7.2	7.2	7.5	





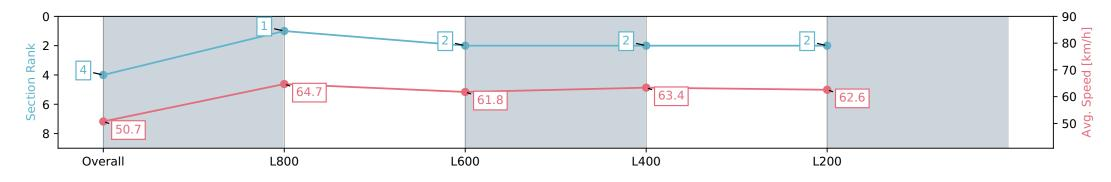
Report Created: Sat 02 March 2024 13:14:48 GMT+11 (Note: Timing is based on positional data)

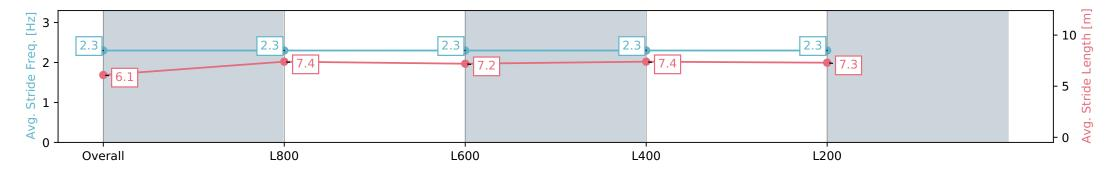
[] Ranking at each section and finish

-:--- No data available at this section



Horse/Jockey Name	SPOTLIGHTS		Morphettville Parks SA - Professional				
Finish Rank	4			Race 1: Thomas Farms Handicap - 1000m			
Fastest Section Time (Section)	0:11.15 (L800)			02 March 2024 - 12:27PM			
Top Speed [km/h] (Section)	68.9 (Overall)		RACINGSA	Track Rating: Good 4, Weather: Fine, Rail Position: +6m 1000m-W/	Morphettville		
Race State	Finished			Post, +3m Remainder, Sectional 608m			
Section	Overall	L1000	L800	L600	L400		
Section Times	1:00.03 [4] (0:14.23)	0:45.80 [1] (0:11.15)	0:34.65 [2] (0:11.76)	0:22.89 [2] (0:11.40)	0:11.49 [2] (0:11.49)		
Average Speed [km/h]	50.7	64.7	61.8	63.4	62.6		
Top Speed [km/h]	68.9	66.2	62.6	64.2	63.6		
Avg. Dist. to Rail [m]	4.6	1.5	1.5	2.9	2.7		
Avg. Stride Freq. [Hz]	2.3	2.3	2.3	2.3	2.3		
Avg. Stride Length [m]	6.1	7.4	7.2	7.4	7.3		





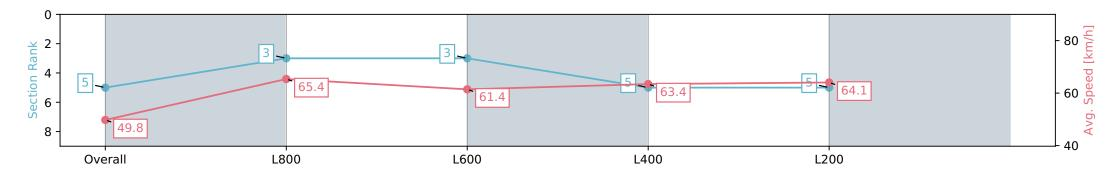
Report Created: Sat 02 March 2024 13:14:51 GMT+11 (Note: Timing is based on positional data)

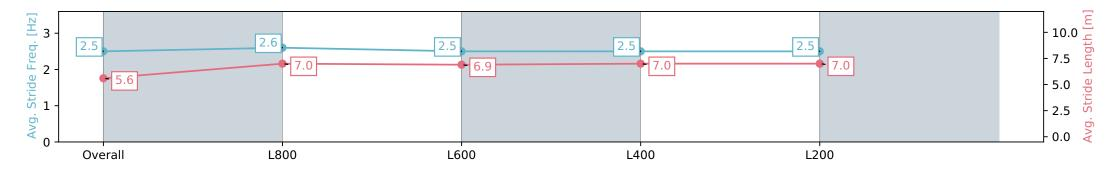
[] Ranking at each section and finish

-:--- No data available at this section



Horse/Jockey Name	UKI RAIN			Morphettville Parks SA - Professional	
Finish Rank	5			Race 1: Thomas Farms Handicap - 1000m	
Fastest Section Time (Section)	0:11.04 (L800)		The second	02 March 2024 - 12:27PM	
Top Speed [km/h] (Section)	66.4 (L800)		RACING <mark>SA</mark>	Track Rating: Good 4, Weather: Fine, Rail Position: +6m 1000m-W/	Morphettville
Race State	Finished			Post, +3m Remainder, Sectional 608m	
Section	Overall	L1000	L800	L600	L400
Section Times	1:00.04 [5] (0:14.48)	0:45.56 [3] (0:11.04)	0:34.52 [3] (0:11.91)	0:22.61 [5] (0:11.41)	0:11.20 [5] (0:11.20)
Average Speed [km/h]	49.8	65.4	61.4	63.4	64.1
Top Speed [km/h]	65.8	66.4	63.3	65.6	65.7
Avg. Dist. to Rail [m]	3.4	1.0	2.6	4.6	2.3
Avg. Stride Freq. [Hz]	2.5	2.6	2.5	2.5	2.5
Avg. Stride Length [m]	5.6	7.0	6.9	7.0	7.0





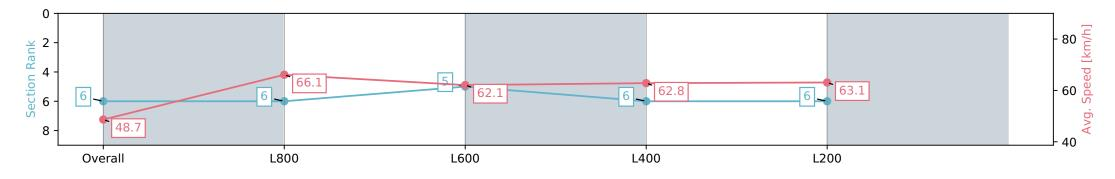
Report Created: Sat 02 March 2024 13:14:53 GMT+11 (Note: Timing is based on positional data)

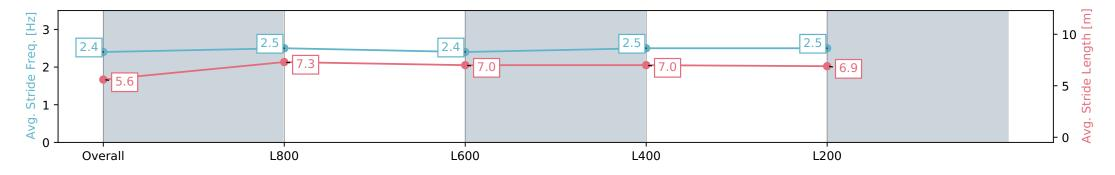
[] Ranking at each section and finish

-:--- No data available at this section



Horse/Jockey Name	SIR AALI		Morphettville Parks SA - Professional				
Finish Rank	6			Race 1: Thomas Farms Handicap - 1000m	Morphettville		
Fastest Section Time (Section)	0:10.96 (L800)		The second se	02 March 2024 - 12:27PM			
Top Speed [km/h] (Section)	66.2 (L800)		RACINGSA	Track Rating: Good 4, Weather: Fine, Rail Position: +6m 1000m-W.			
Race State	Finished			Post, +3m Remainder, Sectional 608m			
Section	Overall	L1000	L800	L600	L400		
Section Times	1:00.55 [6] (0:14.79)	0:45.76 [6] (0:10.96)	0:34.80 [5] (0:11.90)	0:22.90 [6] (0:11.52)	0:11.38 [6] (0:11.38)		
Average Speed [km/h]	48.7	66.1	62.1	62.8	63.1		
Top Speed [km/h]	64.8	66.2	65.8	64.4	64.1		
Avg. Dist. to Rail [m]	2.4	2.0	4.2	4.2	4.1		
Avg. Stride Freq. [Hz]	2.4	2.5	2.4	2.5	2.5		
Avg. Stride Length [m]	5.6	7.3	7.0	7.0	6.9		





Report Created: Sat 02 March 2024 13:14:56 GMT+11 (Note: Timing is based on positional data)

[] Ranking at each section and finish

-:--- No data available at this section

