

Section

Morphettville SA

Race 5: Cinderella Stakes - 1050m

24 February 2024 - 2:48PM

Track Rating: Good 4, Weather: Fine, Rail Position: +8m 1200m-W/Post; +5m

L1000

L800

L600

L400

L200

Remainder, Sectional 610m

Overall



Field Time	es						1:01.41 (0:05.40)	0:56.01 (0:10.64)	0:45.37 (0:10.45)	0:34.92 (0:11.09)	0:23.83 (0:11.65)	0:12.18 (0:12.18)		
Position	#	Horse/Jockey	Barrier	Top Speed [km/h]	Fastest Section	First 400m							Margin	Distance Travelled From Winner [m]
1	10	HERASTAR	15	70.2	0:05.68	0:24.49	1:01.41	0:55.73 [7]	0:44.87 [9]	0:34.27 [9]	0:23.23 [9]	0:11.85 [8]	1:01.41	
		Paul Gatt		800-600	1000-800		(0:05.68)	(0:10.86)	(0:10.60)	(0:11.04)	(0:11.38)	(0:11.85)		
2	6	AD ASTRA	14	70.8	0:05.66	0:24.28	1:01.51	0:55.85 [6]	0:45.10 [7]	0:34.53 [7]	0:23.56 [7]	0:11.98 [7]	0.7L	+3
		Jessica Eaton		800-600	1000-800		(0:05.66)	(0:10.75)	(0:10.56)	(0:10.97)	(0:11.57)	(0:11.98)		
3	8	FLYING STRAZ	4	70.3	0:05.64	0:24.20	1:01.58	0:55.94 [5]	0:45.26 [5]	0:34.77 [5]	0:23.74 [5]	0:12.17 [5]	1.1L	-2
		Will Price		800-600	1000-800		(0:05.64)	(0:10.68)	(0:10.49)	(0:11.03)	(0:11.56)	(0:12.17)		
4	3	VILLE DE LUMIERE	5	70.4	0:05.56	0:24.31	1:01.74	0:56.17 [3]	0:45.40 [6]	0:34.83 [6]	0:23.80 [6]	0:12.36 [3]	2.1L	+1
		Jake Noonan		600-400	1000-800		(0:05.56)	(0:10.77)	(0:10.56)	(0:11.03)	(0:11.44)	(0:12.36)		
5	13	PURE AQUA	7	70.9	0:05.80	0:24.52	1:01.76	0:55.96 [9]	0:45.22 [8]	0:34.69 [8]	0:23.77 [8]	0:12.16 [9]	2.3L	-2
		Jake Toeroek		800-600	1000-800		(0:05.80)	(0:10.74)	(0:10.53)	(0:10.92)	(0:11.61)	(0:12.16)		
6	2	DUCHESS OF SUSSEX	1	70.3	0:05.40	0:24.04	1:01.83	0:56.43 [1]	0:45.66 [4]	0:35.22 [3]	0:24.09 [3]	0:12.46 [2]	2.8L	-1
		Lachlan Neindorf		600-400	1000-800		(0:05.40)	(0:10.77)	(0:10.44)	(0:11.13)	(0:11.63)	(0:12.46)		
7	9	GOOD PAR	10	70.6	0:05.91	0:24.86	1:02.14	0:56.23 [12]	0:45.23 [13]	0:34.64 [11]	0:23.55 [12]	0:11.96 [12]	4.7L	+2
		Teagan Voorham		600-400	1000-800		(0:05.91)	(0:11.00)	(0:10.59)	(0:11.09)	(0:11.59)	(0:11.96)		
8	14	SCANDALIST	9	70.2	0:06.01	0:24.74	1:02.15	0:56.14 [14]	0:45.30 [11]	0:34.79 [10]	0:23.60 [11]	0:12.21 [10]	4.8L	+6
		Jacob Opperman		600-400	1000-800		(0:06.01)	(0:10.84)	(0:10.51)	(0:11.19)	(0:11.39)	(0:12.21)		
9	1	TALISAY	13	68.3	0:05.83	0:25.25	1:02.17	0:56.34 [10]	0:45.22 [14]	0:34.26 [14]	0:23.16 [14]	0:11.76 [14]	4.9L	+0
		Ben Price		800-600	1000-800		(0:05.83)	(0:11.12)	(0:10.96)	(0:11.10)	(0:11.40)	(0:11.76)		
10	11	IN LOVE	2	72.4	0:05.78	0:23.91	1:02.25	0:56.47 [8]	0:46.17 [2]	0:35.66 [2]	0:24.68 [1]	0:13.02 [1]	5.4L	-7
		Jarrod Fry		800-600	1000-800		(0:05.78)	(0:10.30)	(0:10.51)	(0:10.98)	(0:11.66)	(0:13.02)		

Scratched: Mind Shift (#4)

Report Created: Sat 24 February 2024 15:35:16 GMT+11 (Note: Timing is based on positional data)

[] Position in running at each section and finish

- No data available at this section

No data available

NA

Saddle cloth number

Background shading for fastest section





Morphettville SA

Race 5: Cinderella Stakes - 1050m

24 February 2024 - 2:48PM



Track Rating: Good 4, Weather: Fine, Rail Position: +8m 1200m-W/Post; +5m

Remainder. Sectional 610m

Section Field Tim	es						Overall 1:01.41 (0:05.40)	L1000 0:56.01 (0:10.64)	L800 0:45.37 (0:10.45)	L600 0:34.92 (0:11.09)	L400 0:23.83 (0:11.65)	L200 0:12.18 (0:12.18)		
Position	#	Horse/Jockey	Barrier	Top Speed [km/h]	Fastest Section	First 400m							Margin	Distance Travelled From Winner [m]
11	5	MINATO	11	69.0	0:05.88	0:24.89	1:02.50	0:56.62 [11]	0:45.69 [10]	0:34.97 [12]	0:24.01 [10]	0:12.47 [11]	7.1L	-3
		Callan Murray		800-600	1000-800		(0:05.88)	(0:10.93)	(0:10.72)	(0:10.96)	(0:11.54)	(0:12.47)		
12	7	CAMPARI TWIST	8	72.1	0:05.53	0:23.79	1:02.55	0:57.02 [2]	0:46.52 [1]	0:36.07 [1]	0:24.83 [2]	0:13.17 [4]	7.4L	+1
		Dom Tourneur		600-400	1000-800		(0:05.53)	(0:10.50)	(0:10.45)	(0:11.24)	(0:11.66)	(0:13.17)		
13	12	PALM OF JUMEIRAH	12	71.2	0:05.64	0:24.08	1:02.71	0:57.07 [4]	0:46.55 [3]	0:36.03 [4]	0:24.91 [4]	0:13.22 [6]	8.4L	+3
		Kayla Crowther		800-600	1000-800		(0:05.64)	(0:10.52)	(0:10.52)	(0:11.12)	(0:11.69)	(0:13.22)		
14	15	SO GRAND	3	69.1	0:05.98	0:24.98	1:02.88	0:56.90 [13]	0:45.97 [12]	0:35.30 [13]	0:24.01 [13]	0:12.64 [13]	9.5L	-1
		Todd Pannell		800-600	1000-800		(0:05.98)	(0:10.93)	(0:10.67)	(0:11.28)	(0:11.37)	(0:12.64)		

Scratched: Mind Shift (#4)

Report Created: Sat 24 February 2024 15:35:16 GMT+11 (Note: Timing is based on positional data)

[] Position in running at each section and finish .:-.-- No data available at this section

nisn #

Saddle cloth number





Horse/Jockey Name
HERASTAR

Finish Rank
1

Fastest Section Time (Section)
0:05.68 (Overall)

Top Speed [km/h] (Section)
70.2 (L1000)

Finished



Morphettville SA - Professional

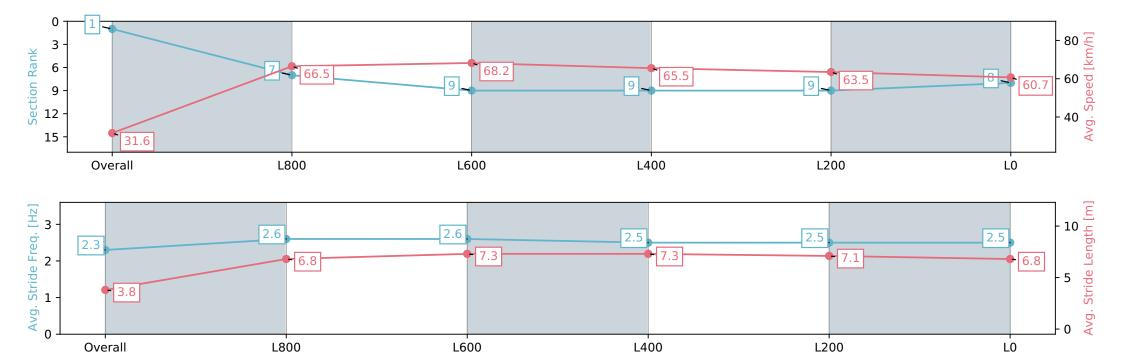
Race 5: Cinderella Stakes - 1050m

24 February 2024 - 2:48PM



Track Rating: Good 4, Weather: Fine, Rail Position: +8m 1200m-W/ Post; +5m Remainder. Sectional 610m

Section	Overall	L1000	L800	L600	L400	L200
Section Times	1:01.41 [1] (0:05.68)	0:55.73 [7] (0:10.86)	0:44.87 [9] (0:10.60)	0:34.27 [9] (0:11.04)	0:23.23 [9] (0:11.38)	0:11.85 [8] (0:11.85)
Average Speed [km/h]	31.6	66.5	68.2	65.5	63.5	60.7
Top Speed [km/h]	57.4	70.2	69.1	67.4	64.6	63.2
Avg. Dist. to Rail [m]	13.5	6.7	1.6	0.9	3.1	5.9
Avg. Stride Freq. [Hz]	2.3	2.6	2.6	2.5	2.5	2.5
Avg. Stride Length [m]	3.8	6.8	7.3	7.3	7.1	6.8



Report Created: Sat 24 February 2024 15:35:19 GMT+11 (Note: Timing is based on positional data)

[] Ranking at each section and finish

-:--.- No data available at this section

NA No data available



Horse/Jockey Name AD ASTRA

Finish Rank 2

Fastest Section Time (Section) 0:05.66 (Overall)

Top Speed [km/h] (Section) 70.8 (L1000)

Finished



Morphettville SA - Professional

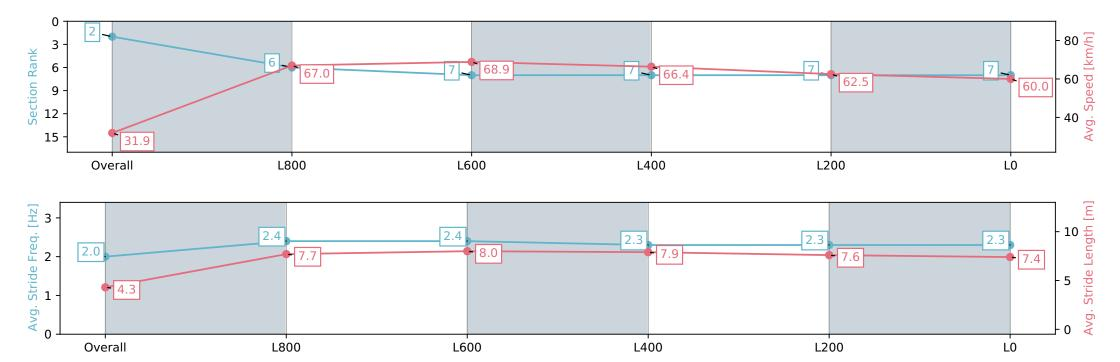
Race 5: Cinderella Stakes - 1050m

24 February 2024 - 2:48PM



Track Rating: Good 4, Weather: Fine, Rail Position: +8m 1200m-W/ Post; +5m Remainder. Sectional 610m

Section	Overall	L1000	L800	L600	L400	L200
Section Times	1:01.51 [2] (0:05.66)	0:55.85 [6] (0:10.75)	0:45.10 [7] (0:10.56)	0:34.53 [7] (0:10.97)	0:23.56 [7] (0:11.57)	0:11.98 [7] (0:11.98)
Average Speed [km/h]	31.9	67.0	68.9	66.4	62.5	60.0
Top Speed [km/h]	58.0	70.8	70.3	68.1	64.4	62.0
Avg. Dist. to Rail [m]	12.4	7.3	3.0	2.0	5.7	7.3
Avg. Stride Freq. [Hz]	2.0	2.4	2.4	2.3	2.3	2.3
Avg. Stride Length [m]	4.3	7.7	8.0	7.9	7.6	7.4





[] Ranking at each section and finish

:--.- No data available at this section

NA No data available



Horse/Jockey Name FLYING STRAZ
Finish Rank 3
Fastest Section Time (Section) 0:05.64 (Overall)
Top Speed [km/h] (Section) 70.3 (L1000)

Finished



Morphettville SA - Professional

Race 5: Cinderella Stakes - 1050m

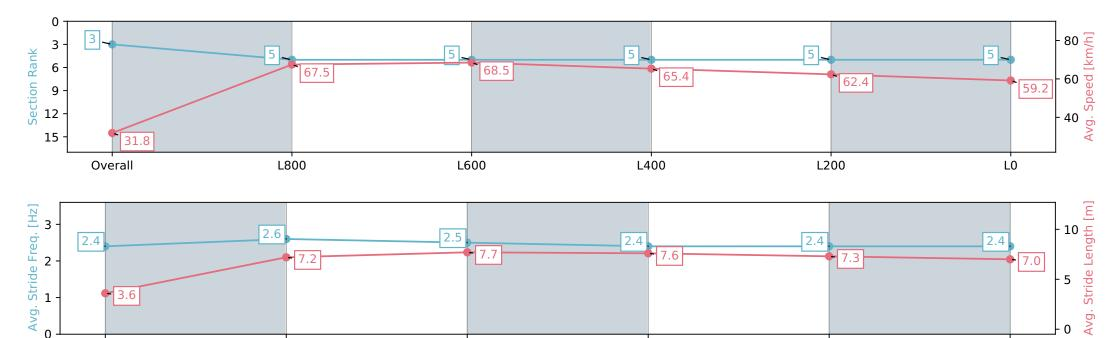
24 February 2024 - 2:48PM



L200



Section	Overall	L1000	L800	L600	L400	L200
Section Times	1:01.58 [3] (0:05.64)	0:55.94 [5] (0:10.68)	0:45.26 [5] (0:10.49)	0:34.77 [5] (0:11.03)	0:23.74 [5] (0:11.56)	0:12.17 [5] (0:12.17)
Average Speed [km/h]	31.8	67.5	68.5	65.4	62.4	59.2
Top Speed [km/h]	58.3	70.3	70.2	67.5	63.5	62.2
Avg. Dist. to Rail [m]	4.8	2.0	0.5	0.8	3.3	3.4
Avg. Stride Freq. [Hz]	2.4	2.6	2.5	2.4	2.4	2.4
Avg. Stride Length [m]	3.6	7.2	7.7	7.6	7.3	7.0



L400

L600

Report Created: Sat 24 February 2024 15:35:25 GMT+11 (Note: Timing is based on positional data)

L800

[] Ranking at each section and finish

:--.- No data available at this section

Overall

NA No data available

Race State



L0

Horse/Jockey Name **VILLE DE LUMIERE Finish Rank** 4 **Fastest Section Time (Section)** 0:05.56 (Overall) Top Speed [km/h] (Section) 70.4 (L800)

Finished



Morphettville SA - Professional

Race 5: Cinderella Stakes - 1050m

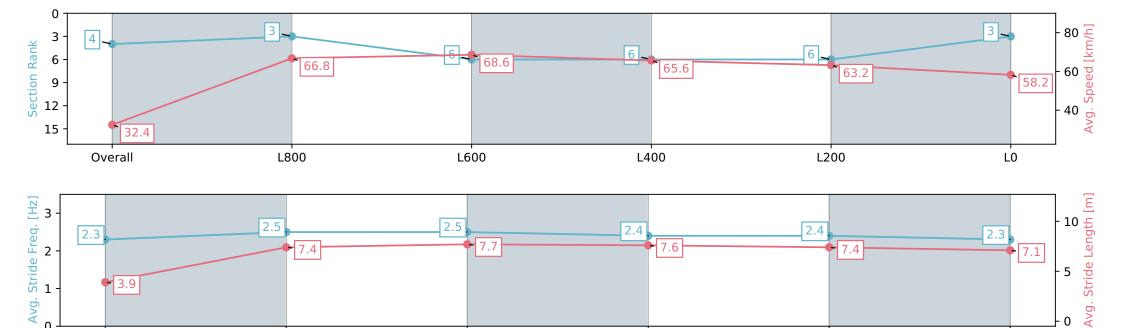
24 February 2024 - 2:48PM



Track Rating: Good 4, Weather: Fine, Rail Position: +8m 1200m-W/ Post; +5m Remainder. Sectional 610m

L200

Section	Overall	L1000	L800	L600	L400	L200
Section Times	1:01.74 [4] (0:05.56)	0:56.17 [3] (0:10.77)	0:45.40 [6] (0:10.56)	0:34.83 [6] (0:11.03)	0:23.80 [6] (0:11.44)	0:12.36 [3] (0:12.36)
Average Speed [km/h]	32.4	66.8	68.6	65.6	63.2	58.2
Top Speed [km/h]	56.6	70.1	70.4	68.5	65.3	60.4
Avg. Dist. to Rail [m]	5.5	3.6	1.7	1.4	3.6	5.4
Avg. Stride Freq. [Hz]	2.3	2.5	2.5	2.4	2.4	2.3
Avg. Stride Length [m]	3.9	7.4	7.7	7.6	7.4	7.1



L400

L600

Report Created: Sat 24 February 2024 15:35:27 GMT+11 (Note: Timing is based on positional data)

L800

Ranking at each section and finish

No data available at this section

Overall

NA No data available

0

Race State



L0

Horse/Jockey Name PURE AQUA

Finish Rank 5

Fastest Section Time (Section) 0:05.80 (Overall)

Top Speed [km/h] (Section) 70.9 (L1000)

Finished



Morphettville SA - Professional

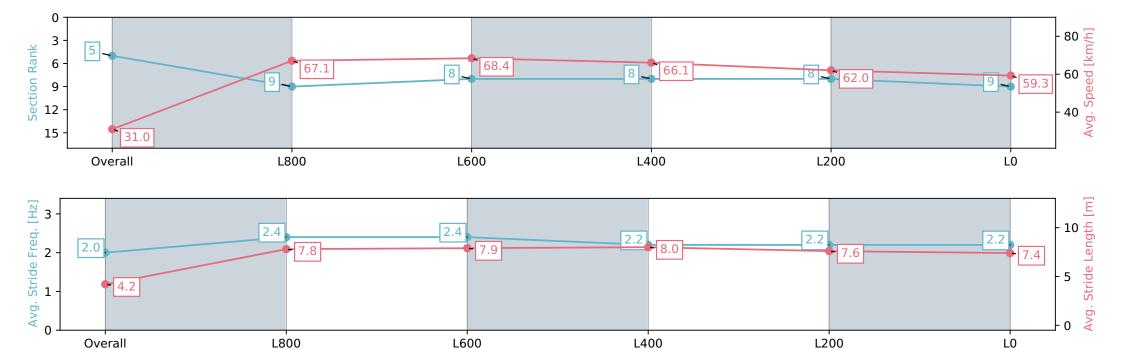
Race 5: Cinderella Stakes - 1050m

24 February 2024 - 2:48PM



Track Rating: Good 4, Weather: Fine, Rail Position: +8m 1200m-W/ Post; +5m Remainder. Sectional 610m

Section	Overall	L1000	L800	L600	L400	L200
Section Times	1:01.76 [5] (0:05.80)	0:55.96 [9] (0:10.74)	0:45.22 [8] (0:10.53)	0:34.69 [8] (0:10.92)	0:23.77 [8] (0:11.61)	0:12.16 [9] (0:12.16)
Average Speed [km/h]	31.0	67.1	68.4	66.1	62.0	59.3
Top Speed [km/h]	57.1	70.9	70.9	68.0	64.7	61.1
Avg. Dist. to Rail [m]	6.0	2.5	0.4	0.2	1.4	2.2
Avg. Stride Freq. [Hz]	2.0	2.4	2.4	2.2	2.2	2.2
Avg. Stride Length [m]	4.2	7.8	7.9	8.0	7.6	7.4



Report Created: Sat 24 February 2024 15:35:30 GMT+11 (Note: Timing is based on positional data)

[] Ranking at each section and finish

:--.- No data available at this section

NA No data available



Horse/Jockey Name

DUCHESS OF SUSSEX

Finish Rank

6

Fastest Section Time (Section)

70.3 (L800)

Finished



Morphettville SA - Professional

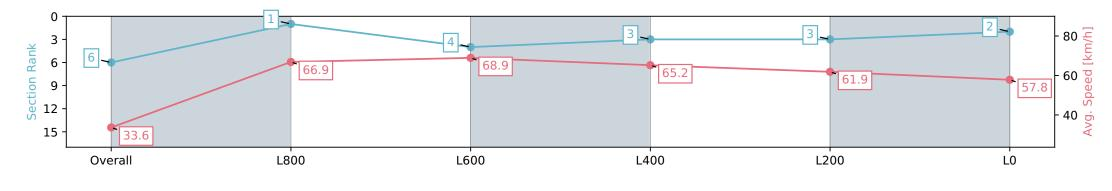
Race 5: Cinderella Stakes - 1050m

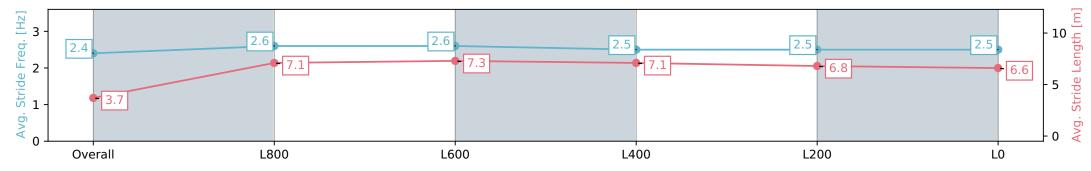
24 February 2024 - 2:48PM



Track Rating: Good 4, Weather: Fine, Rail Position: +8m 1200m-W/ Post; +5m Remainder. Sectional 610m

Section	Overall	L1000	L800	L600	L400	L200
Section Times	1:01.83 [6] (0:05.40)	0:56.43 [1] (0:10.77)	0:45.66 [4] (0:10.44)	0:35.22 [3] (0:11.13)	0:24.09 [3] (0:11.63)	0:12.46 [2] (0:12.46)
Average Speed [km/h]	33.6	66.9	68.9	65.2	61.9	57.8
Top Speed [km/h]	56.9	69.8	70.3	66.5	63.8	60.7
Avg. Dist. to Rail [m]	2.4	0.6	0.3	1.5	1.6	1.8
Avg. Stride Freq. [Hz]	2.4	2.6	2.6	2.5	2.5	2.5
Avg. Stride Length [m]	3.7	7.1	7.3	7.1	6.8	6.6





Report Created: Sat 24 February 2024 15:35:32 GMT+11 (Note: Timing is based on positional data)

[] Ranking at each section and finish

:--.- No data available at this section

NA No data available



Horse/Jockey Name
GOOD PAR

Finish Rank
7

Fastest Section Time (Section)
0:05.91 (Overall)

Top Speed [km/h] (Section)
70.6 (L800)

Race State
Finished



Morphettville SA - Professional

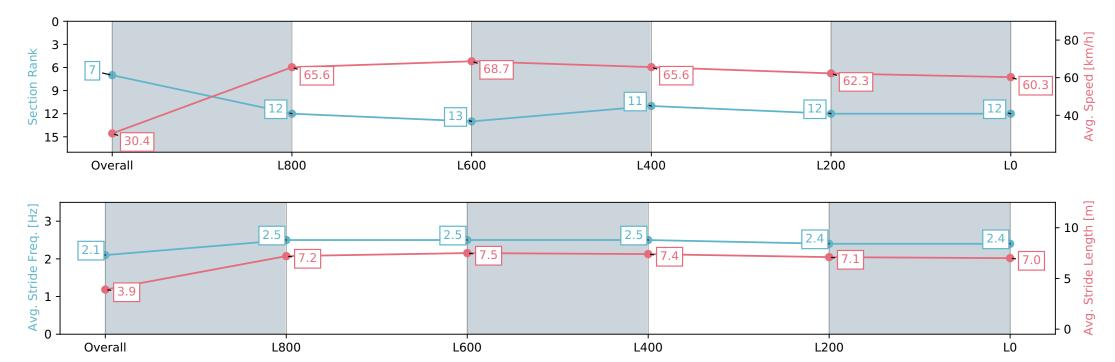
Race 5: Cinderella Stakes - 1050m

24 February 2024 - 2:48PM

Track Rating: Good 4, Weather: Fine, Rail Position: +8m 1200m-W/ Post; +5m Remainder. Sectional 610m



Section	Overall	L1000	L800	L600	L400	L200
Section Times	1:02.14 [7] (0:05.91)	0:56.23 [12] (0:11.00)	0:45.23 [13] (0:10.59)	0:34.64 [11] (0:11.09)	0:23.55 [12] (0:11.59)	0:11.96 [12] (0:11.96)
Average Speed [km/h]	30.4	65.6	68.7	65.6	62.3	60.3
Top Speed [km/h]	56.3	70.5	70.6	68.0	64.1	63.6
Avg. Dist. to Rail [m]	8.1	3.7	2.6	2.2	4.1	7.3
Avg. Stride Freq. [Hz]	2.1	2.5	2.5	2.5	2.4	2.4
Avg. Stride Length [m]	3.9	7.2	7.5	7.4	7.1	7.0



Report Created: Sat 24 February 2024 15:35:35 GMT+11 (Note: Timing is based on positional data)

[] Ranking at each section and finish

-:--.- No data available at this section

NA No data available



Horse/Jockey Name **SCANDALIST Finish Rank** 8 **Fastest Section Time (Section)** 0:06.01 (Overall) Top Speed [km/h] (Section) 70.2 (L800) Race State **Finished**



Morphettville SA - Professional

Race 5: Cinderella Stakes - 1050m

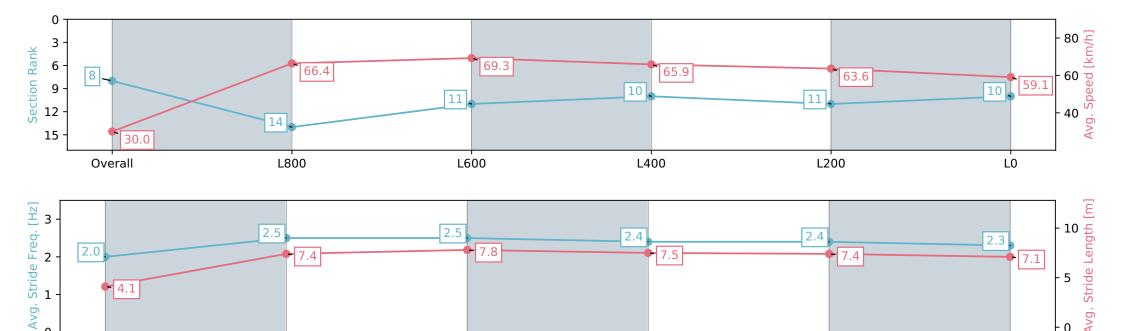
24 February 2024 - 2:48PM



Track Rating: Good 4, Weather: Fine, Rail Position: +8m 1200m-W/ Post; +5m Remainder. Sectional 610m

L200

Section	Overall	L1000	L800	L600	L400	L200
Section Times	1:02.15 [8] (0:06.01)	0:56.14 [14] (0:10.84)	0:45.30 [11] (0:10.51)	0:34.79 [10] (0:11.19)	0:23.60 [11] (0:11.39)	0:12.21 [10] (0:12.21)
Average Speed [km/h]	30.0	66.4	69.3	65.9	63.6	59.1
Top Speed [km/h]	55.1	69.1	70.2	68.0	64.5	61.7
Avg. Dist. to Rail [m]	6.9	1.8	2.4	4.8	6.6	8.2
Avg. Stride Freq. [Hz]	2.0	2.5	2.5	2.4	2.4	2.3
Avg. Stride Length [m]	4.1	7.4	7.8	7.5	7.4	7.1



L400

L600

Report Created: Sat 24 February 2024 15:35:37 GMT+11 (Note: Timing is based on positional data)

L800

Ranking at each section and finish

No data available at this section

Overall

NA No data available

0



L0

Avg.

Horse/Jockey Name TALISAY

Finish Rank 9

Fastest Section Time (Section) 0:05.83 (Overall)

Top Speed [km/h] (Section) 68.3 (L1000)

Race State Finished



Morphettville SA - Professional

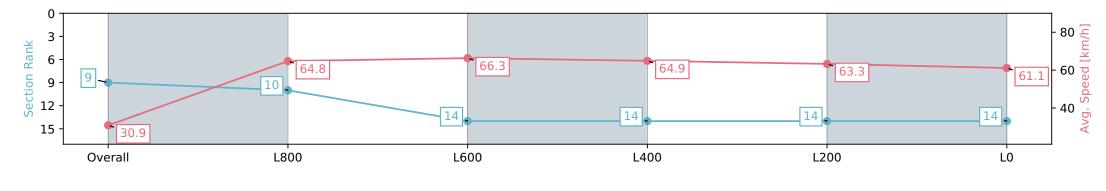
Race 5: Cinderella Stakes - 1050m

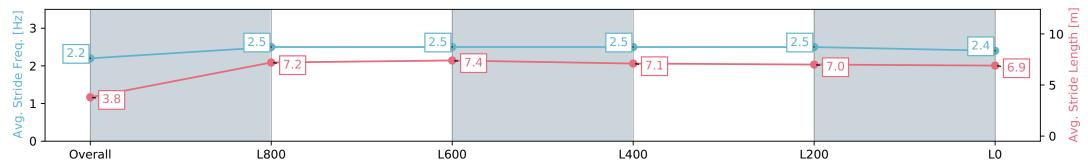
24 February 2024 - 2:48PM



Track Rating: Good 4, Weather: Fine, Rail Position: +8m 1200m-W/ Post; +5m Remainder. Sectional 610m

Section	Overall	L1000	L800	L600	L400	L200
Section Times	1:02.17 [9] (0:05.83)	0:56.34 [10] (0:11.12)	0:45.22 [14] (0:10.96)	0:34.26 [14] (0:11.10)	0:23.16 [14] (0:11.40)	0:11.76 [14] (0:11.76)
Average Speed [km/h]	30.9	64.8	66.3	64.9	63.3	61.1
Top Speed [km/h]	54.5	68.3	68.0	66.0	64.6	63.3
Avg. Dist. to Rail [m]	11.3	6.5	2.2	0.4	4.1	9.2
Avg. Stride Freq. [Hz]	2.2	2.5	2.5	2.5	2.5	2.4
Avg. Stride Length [m]	3.8	7.2	7.4	7.1	7.0	6.9





Report Created: Sat 24 February 2024 15:35:40 GMT+11 (Note: Timing is based on positional data)

[] Ranking at each section and finish

:--.- No data available at this section

NA No data available



Horse/Jockey Name **IN LOVE Finish Rank** 10 **Fastest Section Time (Section)** 0:05.78 (Overall) Top Speed [km/h] (Section) 72.4 (L1000)

Finished



Morphettville SA - Professional

Race 5: Cinderella Stakes - 1050m

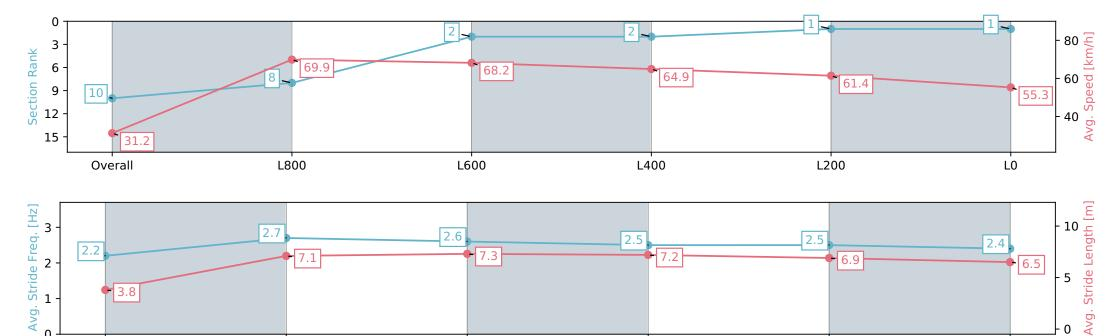
24 February 2024 - 2:48PM

L200





Section	Overall	L1000	L800	L600	L400	L200
Section Times	1:02.25 [10] (0:05.78)	0:56.47 [8] (0:10.30)	0:46.17 [2] (0:10.51)	0:35.66 [2] (0:10.98)	0:24.68 [1] (0:11.66)	0:13.02 [1] (0:13.02)
Average Speed [km/h]	31.2	69.9	68.2	64.9	61.4	55.3
Top Speed [km/h]	59.7	72.4	71.3	66.3	63.9	58.8
Avg. Dist. to Rail [m]	3.1	0.8	1.2	1.9	2.2	1.9
Avg. Stride Freq. [Hz]	2.2	2.7	2.6	2.5	2.5	2.4
Avg. Stride Length [m]	3.8	7.1	7.3	7.2	6.9	6.5



L400

L600

Report Created: Sat 24 February 2024 15:35:42 GMT+11 (Note: Timing is based on positional data)

L800

Ranking at each section and finish

No data available at this section

Overall

NA No data available

0

Race State



L0

Horse/Jockey Name MINATO

Finish Rank 11

Fastest Section Time (Section) 0:05.88 (Overall)

Top Speed [km/h] (Section) 69.0 (L1000)

Race State Finished



Morphettville SA - Professional

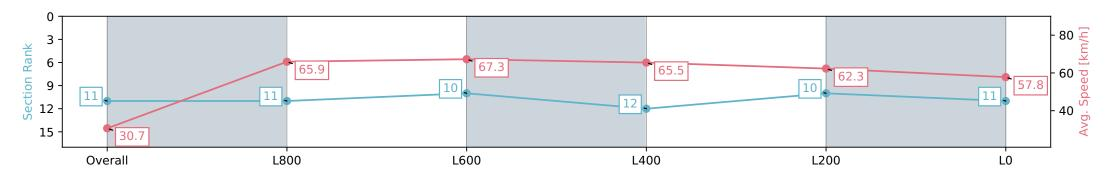
Race 5: Cinderella Stakes - 1050m

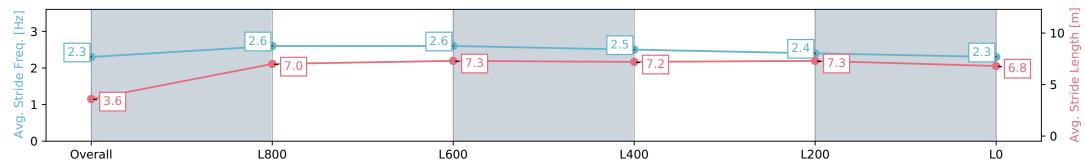
24 February 2024 - 2:48PM



Track Rating: Good 4, Weather: Fine, Rail Position: +8m 1200m-W/ Post; +5m Remainder. Sectional 610m

Section	Overall	L1000	L800	L600	L400	L200
Section Times	1:02.50 [11] (0:05.88)	0:56.62 [11] (0:10.93)	0:45.69 [10] (0:10.72)	0:34.97 [12] (0:10.96)	0:24.01 [10] (0:11.54)	0:12.47 [11] (0:12.47)
Average Speed [km/h]	30.7	65.9	67.3	65.5	62.3	57.8
Top Speed [km/h]	56.8	69.0	68.2	67.0	63.4	61.3
Avg. Dist. to Rail [m]	9.3	4.5	0.8	0.7	2.0	3.7
Avg. Stride Freq. [Hz]	2.3	2.6	2.6	2.5	2.4	2.3
Avg. Stride Length [m]	3.6	7.0	7.3	7.2	7.3	6.8





Report Created: Sat 24 February 2024 15:35:45 GMT+11 (Note: Timing is based on positional data)

[] Ranking at each section and finish

-:--- No data available at this section

NA No data available



Horse/Jockey Name CAMPARI TWIST

Finish Rank 12

Fastest Section Time (Section) 0:05.53 (Overall)

Top Speed [km/h] (Section) 72.1 (L800)

Finished



Morphettville SA - Professional

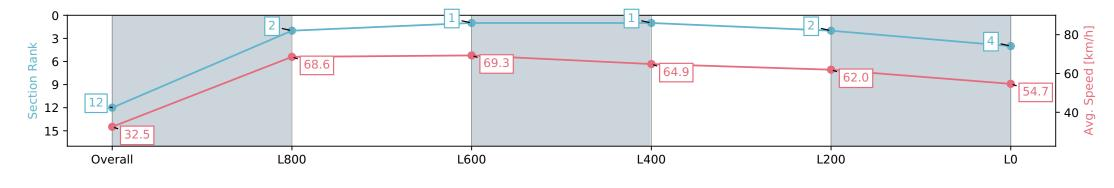
Race 5: Cinderella Stakes - 1050m

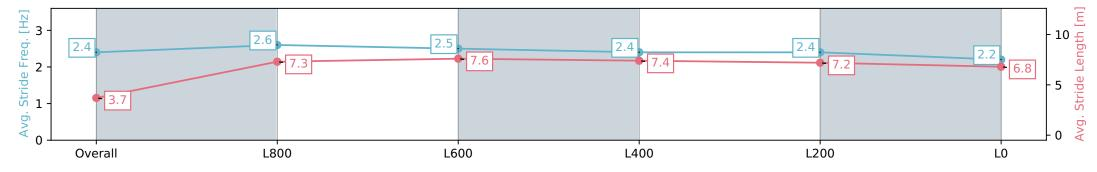
24 February 2024 - 2:48PM



Track Rating: Good 4, Weather: Fine, Rail Position: +8m 1200m-W/ Post; +5m Remainder. Sectional 610m

Section	Overall	L1000	L800	L600	L400	L200
Section Times	1:02.55 [12] (0:05.53)	0:57.02 [2] (0:10.50)	0:46.52 [1] (0:10.45)	0:36.07 [1] (0:11.24)	0:24.83 [2] (0:11.66)	0:13.17 [4] (0:13.17)
Average Speed [km/h]	32.5	68.6	69.3	64.9	62.0	54.7
Top Speed [km/h]	59.9	72.1	72.1	67.2	64.7	58.9
Avg. Dist. to Rail [m]	7.4	3.7	1.1	2.6	2.8	2.2
Avg. Stride Freq. [Hz]	2.4	2.6	2.5	2.4	2.4	2.2
Avg. Stride Length [m]	3.7	7.3	7.6	7.4	7.2	6.8





Report Created: Sat 24 February 2024 15:35:47 GMT+11 (Note: Timing is based on positional data)

[] Ranking at each section and finish

-:--- No data available at this section

NA No data available



Horse/Jockey Name PALM OF JUMEIRAH

Finish Rank 13

Fastest Section Time (Section) 0:05.64 (Overall)

Top Speed [km/h] (Section) 71.2 (L1000)

Finished



Morphettville SA - Professional

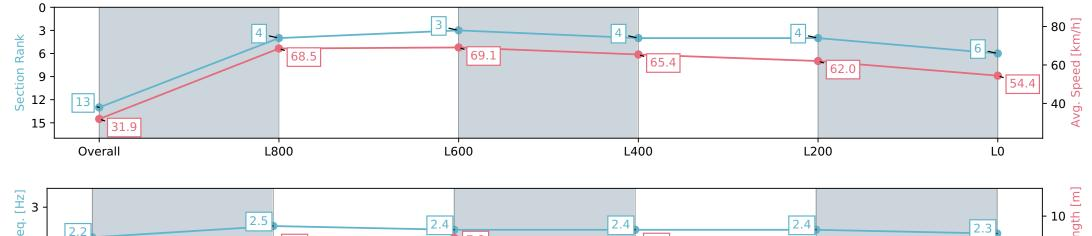
Race 5: Cinderella Stakes - 1050m

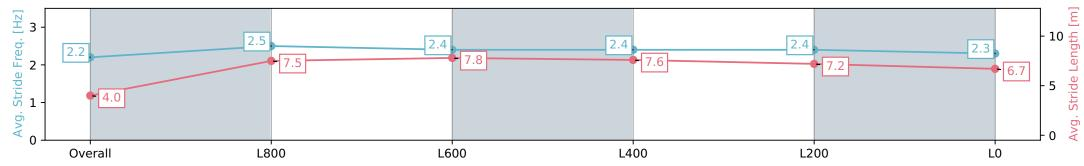
24 February 2024 - 2:48PM



Track Rating: Good 4, Weather: Fine, Rail Position: +8m 1200m-W/ Post; +5m Remainder. Sectional 610m

Section	Overall	L1000	L800	L600	L400	L200
Section Times	1:02.71 [13] (0:05.64)	0:57.07 [4] (0:10.52)	0:46.55 [3] (0:10.52)	0:36.03 [4] (0:11.12)	0:24.91 [4] (0:11.69)	0:13.22 [6] (0:13.22)
Average Speed [km/h]	31.9	68.5	69.1	65.4	62.0	54.4
Top Speed [km/h]	58.8	71.2	70.8	67.7	63.9	59.4
Avg. Dist. to Rail [m]	10.2	5.9	2.3	2.4	4.9	5.1
Avg. Stride Freq. [Hz]	2.2	2.5	2.4	2.4	2.4	2.3
Avg. Stride Length [m]	4.0	7.5	7.8	7.6	7.2	6.7





Report Created: Sat 24 February 2024 15:35:50 GMT+11 (Note: Timing is based on positional data)

[] Ranking at each section and finish

-:--- No data available at this section

NA No data available



Horse/Jockey Name SO GRAND

Finish Rank 14

Fastest Section Time (Section) 0:05.98 (Overall)

Top Speed [km/h] (Section) 69.1 (L1000)

Finished



Morphettville SA - Professional

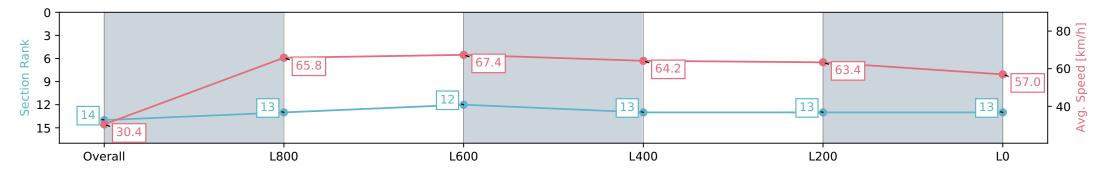
Race 5: Cinderella Stakes - 1050m

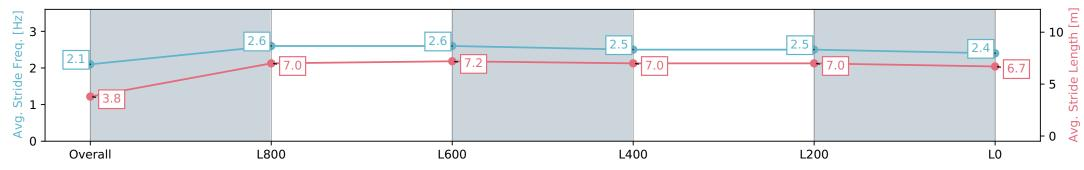
24 February 2024 - 2:48PM



Track Rating: Good 4, Weather: Fine, Rail Position: +8m 1200m-W/ Post; +5m Remainder. Sectional 610m

Section	Overall	L1000	L800	L600	L400	L200
Section Times	1:02.88 [14] (0:05.98)	0:56.90 [13] (0:10.93)	0:45.97 [12] (0:10.67)	0:35.30 [13] (0:11.28)	0:24.01 [13] (0:11.37)	0:12.64 [13] (0:12.64)
Average Speed [km/h]	30.4	65.8	67.4	64.2	63.4	57.0
Top Speed [km/h]	54.5	69.1	68.1	66.4	64.9	62.4
Avg. Dist. to Rail [m]	4.0	0.6	0.3	1.4	1.0	2.1
Avg. Stride Freq. [Hz]	2.1	2.6	2.6	2.5	2.5	2.4
Avg. Stride Length [m]	3.8	7.0	7.2	7.0	7.0	6.7





Report Created: Sat 24 February 2024 15:35:52 GMT+11 (Note: Timing is based on positional data)

[] Ranking at each section and finish

-:--- No data available at this section

NA No data available

