

## Morphettville SA Race 4: Quayclean Handicap - 1200m

## 24 February 2024 - 2:12PM



## Track Rating: Good 4, Weather: Fine, Rail Position: +8m 1200m-W/Post; +5m

**Remainder. Sectional 610m** 

Section Field Time	es						Overall 1:10.52 (0:13.89)	L1000 0:56.63 (0:10.86)	L800 0:45.77 (0:11.28)	L600 0:34.47 (0:11.38)	L400 0:23.10 (0:11.20)	L200 0:11.89 (0:11.89)		
Position	#	Horse/Jockey	Barrier	Top Speed [km/h]	Fastest Section	First 400m							Margin	Distance Travelled From Winner [m]
1	3	IN HER STRIDE	9	66.4	0:10.93	0:25.19	1:10.52	0:56.26 [6]	0:45.33 [5]	0:34.19 [4]	0:22.96 [4]	0:11.90 [1]	1:10.52	
		Sheridan Clarke		1000-800	1000-800		(0:14.26)	(0:10.93)	(0:11.14)	(0:11.23)	(0:11.06)	(0:11.90)		
2	1	MISS MUCINNI	2	66.4	0:11.09	0:25.14	1:10.79	0:56.74 [3]	0:45.65 [4]	0:34.37 [6]	0:23.11 [6]	0:11.86 [4]	1.7L	-2
		Margaret Collett		1000-800	1000-800		(0:14.05)	(0:11.09)	(0:11.28)	(0:11.26)	(0:11.25)	(0:11.86)		
3	5	OUTSIDER	7	67.7	0:10.87	0:24.95	1:10.85	0:56.77 [4]	0:45.90 [2]	0:34.71 [2]	0:23.41 [2]	0:12.00 [3]	2.1L	-3
		Ben Price		1000-800	1000-800		(0:14.08)	(0:10.87)	(0:11.19)	(0:11.30)	(0:11.41)	(0:12.00)		
4	4	SMILING FROM ABOVE	3	66.1	0:11.08	0:25.27	1:10.87	0:56.68 [5]	0:45.60 [7]	0:34.35 [7]	0:23.07 [7]	0:11.82 [6]	2.2L	-4
		Alana Livesey		1000-800	1000-800		(0:14.19)	(0:11.08)	(0:11.25)	(0:11.28)	(0:11.25)	(0:11.82)		
5	10	PRANCING COUNTESS	5	66.5	0:11.09	0:25.37	1:11.04	0:56.76 [7]	0:45.67 [8]	0:34.46 [9]	0:23.23 [9]	0:11.88 [8]	3.4L	-2
		Teagan Voorham		1000-800	1000-800		(0:14.28)	(0:11.09)	(0:11.21)	(0:11.23)	(0:11.35)	(0:11.88)		
6	8	PRANCE 'N' DANCE	10	67.7	0:10.84	0:25.24	1:11.15	0:56.75 [9]	0:45.91 [6]	0:34.77 [5]	0:23.69 [3]	0:12.41 [2]	4.1L	-7
		Harry Grace		1000-800	1000-800		(0:14.40)	(0:10.84)	(0:11.14)	(0:11.08)	(0:11.28)	(0:12.41)		
7	7	MISSILE STAR	8	66.1	0:11.04	0:25.42	1:11.25	0:56.87 [8]	0:45.83 [9]	0:34.71 [8]	0:23.45 [7]	0:12.15 [7]	4.7L	+1
		Paul Gatt		800-600	1000-800		(0:14.38)	(0:11.04)	(0:11.12)	(0:11.26)	(0:11.30)	(0:12.15)		
8	2	SHE'S GREYSFUL	1	68.2	0:11.07	0:24.98	1:11.33	0:57.42 [2]	0:46.35 [3]	0:35.04 [3]	0:23.70 [5]	0:12.14 [9]	5.2L	-4
		Jacob Opperman		1200-1000	1000-800		(0:13.91)	(0:11.07)	(0:11.31)	(0:11.34)	(0:11.56)	(0:12.14)		
9	9	LUCKY FORTUNA	6	67.8	0:10.87	0:24.75	1:11.35	0:57.47 [1]	0:46.60 [1]	0:35.31 [1]	0:23.93 [1]	0:12.32 [5]	5.4L	-4
		Sophie Logan		1000-800	1000-800		(0:13.88)	(0:10.87)	(0:11.28)	(0:11.38)	(0:11.61)	(0:12.32)		

## Scratched: Yeelanna (#6)

Report Created: Sat 24 February 2024 14:56:36 GMT+11 (Note: Timing is based on positional data)

[] Position in running at each section and finish #

-:--- No data available at this section

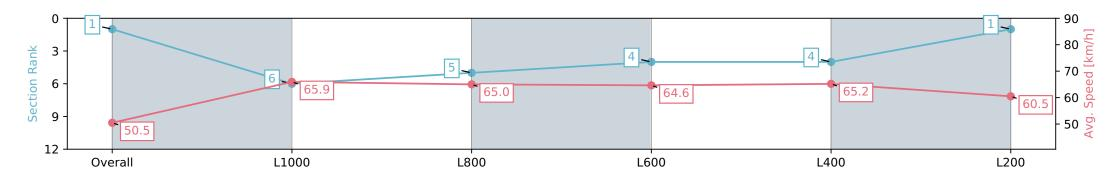
NA No data available

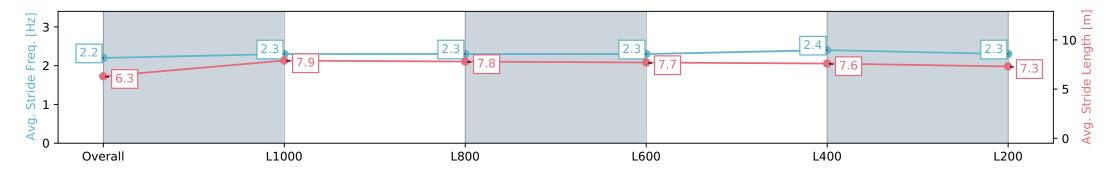


Saddle cloth number



Horse/Jockey Name	IN HEF	R STRIDE		Morphe	ttville SA - Professional		
Finish Rank	1			Race 4: Quayclean Handicap - 1200m			
Fastest Section Time (Section)	0:10.93	0:10.93 (L1000)		24 February 2024 - 2:12PM			
Top Speed [km/h] (Section)	66.4 (L	1000)	RACINGSA			Morphettville	
Race State	Finish	ed	Post; +5m Remainder. Sectional 610m				
Section	Overall	L1000	L800	L600	L400	L200	
Section Times	1:10.52 [1] (0:14.26)	0:56.26 [6] (0:10.93)	0:45.33 [5] (0:11.14)	0:34.19 [4] (0:11.23)	0:22.96 [4] (0:11.06)	0:11.90 [1] (0:11.90)	
Average Speed [km/h]	50.5	65.9	65.0	64.6	65.2	60.5	
Top Speed [km/h]	65.3	66.4	65.6	65.3	66.4	64.8	
Avg. Dist. to Rail [m]	5.7	2.7	1.6	1.5	2.2	1.4	
Avg. Stride Freq. [Hz]	2.2	2.3	2.3	2.3	2.4	2.3	
Avg. Stride Length [m]	6.3	7.9	7.8	7.7	7.6	7.3	





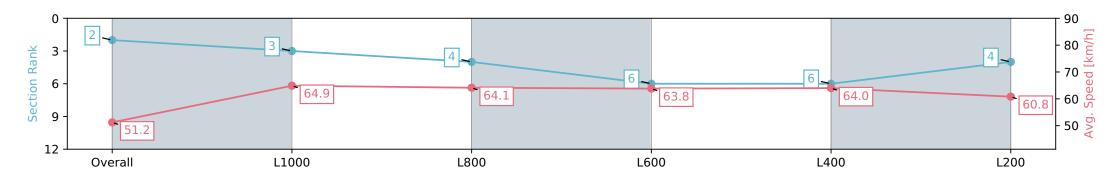
Report Created: Sat 24 February 2024 14:56:39 GMT+11 (Note: Timing is based on positional data)

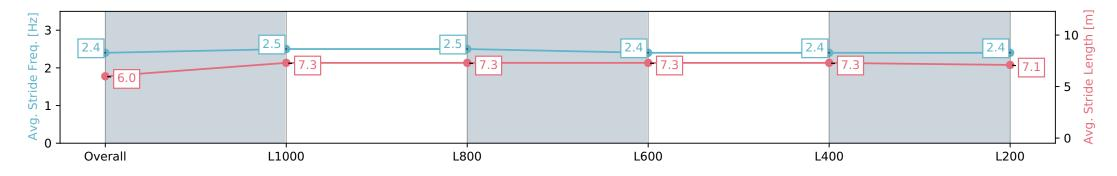
[] Ranking at each section and finish

-:--- No data available at this section



Horse/Jockey Name	MISS	MUCINNI		Morphe	ttville SA - Professional	
Finish Rank	2		Race 4: Quayclean Handicap - 1200m			
Fastest Section Time (Section)	0:11.09 (L1000) 24 February 2024 - 2:12PM					
Top Speed [km/h] (Section)	66.4 (L	_1000)	RACINGSA	Track Rating: Good 4, Weather: Fine, Rail Position: +8m 1200m-W		Morphettville
Race State	Finish	ed		Post; +5r	n Remainder. Sectional 610m	
Section	Overall	L1000	L800	L600	L400	L200
Section Times	1:10.79 [2] (0:14.05)	0:56.74 [3] (0:11.09)	0:45.65 [4] (0:11.28)	0:34.37 [6] (0:11.26)	0:23.11 [6] (0:11.25)	0:11.86 [4] (0:11.86)
Average Speed [km/h]	51.2	64.9	64.1	63.8	64.0	60.8
Top Speed [km/h]	64.7	66.4	64.9	64.6	64.9	64.9
Avg. Dist. to Rail [m]	3.2	2.7	1.3	0.5	2.5	3.1
Avg. Stride Freq. [Hz]	2.4	2.5	2.5	2.4	2.4	2.4
Avg. Stride Length [m]	6.0	7.3	7.3	7.3	7.3	7.1





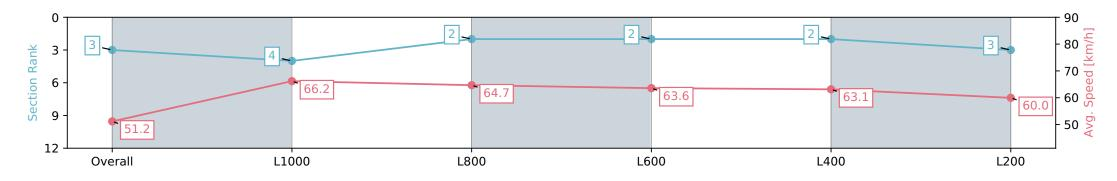
Report Created: Sat 24 February 2024 14:56:41 GMT+11 (Note: Timing is based on positional data)

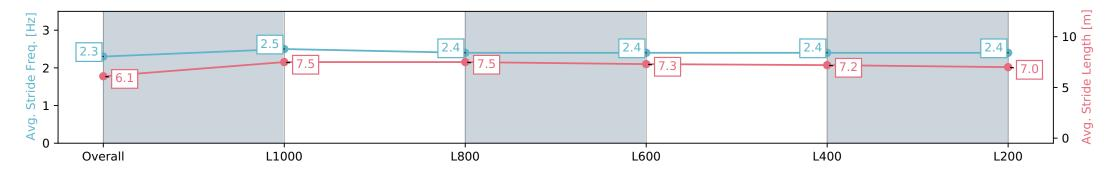
[] Ranking at each section and finish

-:--- No data available at this section



Horse/Jockey Name	OUTSI	DER		Morphe	ttville SA - Professional		
Finish Rank	3			Race 4: Quayclean Handicap - 1200m			
Fastest Section Time (Section)	Section Time (Section) 0:10.87 (L1000) 24 February 2024 - 2:12PM		February 2024 - 2:12PM				
Top Speed [km/h] (Section)	67.7 (L	67.7 (L1000) RACINGSA Track Rating: Good 4, Weather: Fine, Rail Position: +8m 1200m-W		•	Morphettville		
Race State	Finishe	ed			n Remainder. Sectional 610m		
Section	Overall	L1000	L800	L600	L400	L200	
Section Times	1:10.85 [3] (0:14.08)	0:56.77 [4] (0:10.87)	0:45.90 [2] (0:11.19)	0:34.71 [2] (0:11.30)	0:23.41 [2] (0:11.41)	0:12.00 [3] (0:12.00)	
Average Speed [km/h]	51.2	66.2	64.7	63.6	63.1	60.0	
Top Speed [km/h]	66.7	67.7	65.2	64.7	64.1	62.6	
Avg. Dist. to Rail [m]	5.7	3.0	1.1	0.3	0.4	0.5	
Avg. Stride Freq. [Hz]	2.3	2.5	2.4	2.4	2.4	2.4	
Avg. Stride Length [m]	6.1	7.5	7.5	7.3	7.2	7.0	





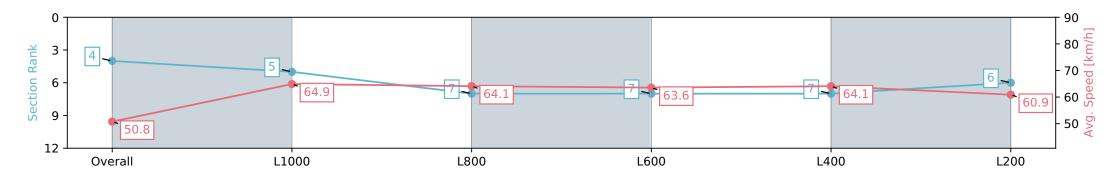
Report Created: Sat 24 February 2024 14:56:44 GMT+11 (Note: Timing is based on positional data)

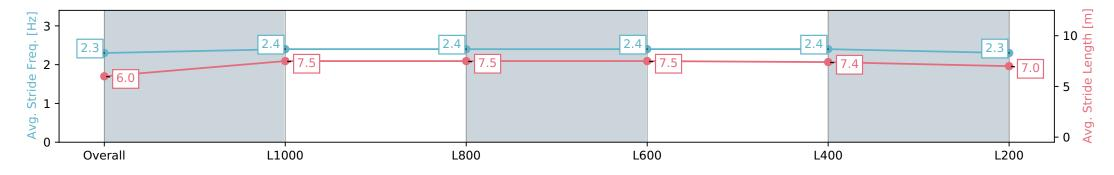
[] Ranking at each section and finish

-:--- No data available at this section



Horse/Jockey Name	SMILI	NG FROM ABOVE		Morphettville SA - Professional			
Finish Rank		4		Race 4: Q	uayclean Handicap - 1200m		
Fastest Section Time (Section)	0:11.08	8 (L1000)		24	February 2024 - 2:12PM	Morphettville	
Top Speed [km/h] (Section)	66.1 (L	.1000)	RACINGSA		Track Rating: Good 4, Weather: Fine, Rail Position: +8m 1200m-W/		
Race State	Finish	ed			n Remainder. Sectional 610m		
Section	Overall	L1000	L800	L600	L400	L200	
Section Times	1:10.87 [4] (0:14.19)	0:56.68 [5] (0:11.08)	0:45.60 [7] (0:11.25)	0:34.35 [7] (0:11.28)	0:23.07 [7] (0:11.25)	0:11.82 [6] (0:11.82)	
Average Speed [km/h]	50.8	64.9	64.1	63.6	64.1	60.9	
Top Speed [km/h]	65.4	66.1	65.0	64.8	65.2	64.1	
Avg. Dist. to Rail [m]	2.8	0.8	0.4	0.6	0.9	2.1	
Avg. Stride Freq. [Hz]	2.3	2.4	2.4	2.4	2.4	2.3	
Avg. Stride Length [m]	6.0	7.5	7.5	7.5	7.4	7.0	





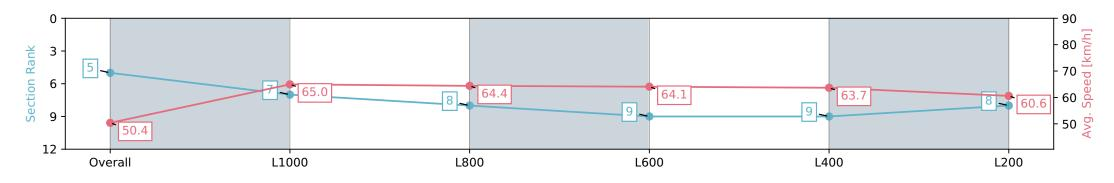
Report Created: Sat 24 February 2024 14:56:47 GMT+11 (Note: Timing is based on positional data)

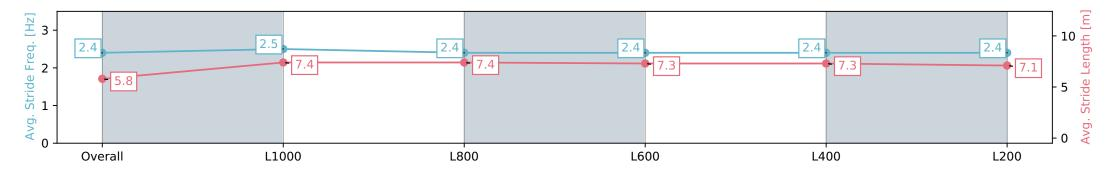
[] Ranking at each section and finish

-:--- No data available at this section



Horse/Jockey Name	PRAN	CING COUNTESS		Morphettville SA - Professional		
Finish Rank	5		Ser and the second s	Race 4: Quayclean Handicap - 1200m		
Fastest Section Time (Section)	0:11.09	9 (L1000)	The second se	24 F	24 February 2024 - 2:12PM	
Top Speed [km/h] (Section)	66.5 (L	.1000)	RACINGSA	A	Track Rating: Good 4, Weather: Fine, Rail Position: +8m 1200m-W/ Post; +5m Remainder. Sectional 610m	
Race State	Finish	ed		Post; +5n		
Section	Overall	L1000	L800	L600	L400	L200
Section Times	1:11.04 [5] (0:14.28)	0:56.76 [7] (0:11.09)	0:45.67 [8] (0:11.21)	0:34.46 [9] (0:11.23)	0:23.23 [9] (0:11.35)	0:11.88 [8] (0:11.88)
Average Speed [km/h]	50.4	65.0	64.4	64.1	63.7	60.6
Top Speed [km/h]	66.0	66.5	65.2	65.0	65.0	63.0
Avg. Dist. to Rail [m]	3.5	1.7	0.7	0.3	3.0	3.4
Avg. Stride Freq. [Hz]	2.4	2.5	2.4	2.4	2.4	2.4
Avg. Stride Length [m]	5.8	7.4	7.4	7.3	7.3	7.1





Report Created: Sat 24 February 2024 14:56:50 GMT+11 (Note: Timing is based on positional data)

[] Ranking at each section and finish

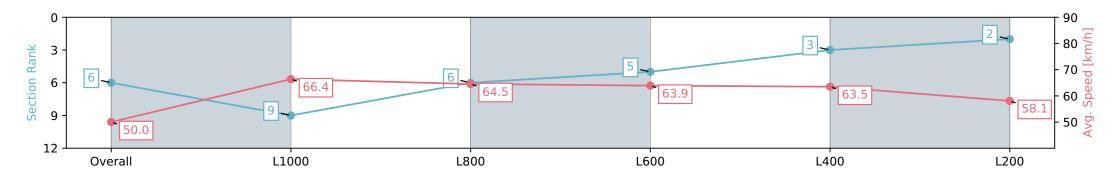
-:--- No data available at this section

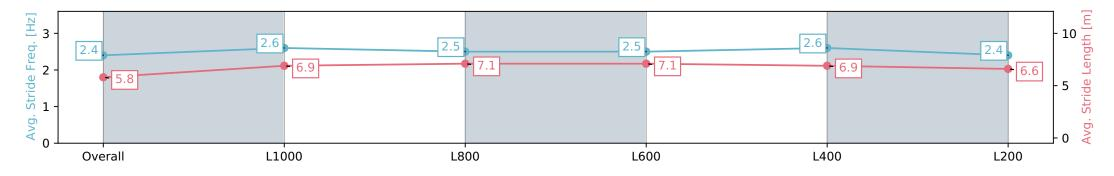
NA No data available



Page 6/10

Horse/Jockey Name	PRAN	CE 'N' DANCE		Morphettville SA - Professional			
Finish Rank	6		The second se	Race 4: Quayclean Handicap - 1200m			
Fastest Section Time (Section)	0:10.84	4 (L1000)		24	February 2024 - 2:12PM		
Top Speed [km/h] (Section)	67.7 (L	.1000)	RACINGSA		Track Rating: Good 4, Weather: Fine, Rail Position: +8m 1200m-W/ Post; +5m Remainder. Sectional 610m		
Race State	Finish	ed					
Section	Overall	L1000	L800	L600	L400	L200	
Section Times	1:11.15 [6] (0:14.40)	0:56.75 [9] (0:10.84)	0:45.91 [6] (0:11.14)	0:34.77 [5] (0:11.08)	0:23.69 [3] (0:11.28)	0:12.41 [2] (0:12.41)	
Average Speed [km/h]	50.0	66.4	64.5	63.9	63.5	58.1	
Top Speed [km/h]	64.6	67.7	67.2	64.7	64.5	61.8	
Avg. Dist. to Rail [m]	6.9	3.9	1.3	3.3	2.0	1.1	
Avg. Stride Freq. [Hz]	2.4	2.6	2.5	2.5	2.6	2.4	
Avg. Stride Length [m]	5.8	6.9	7.1	7.1	6.9	6.6	





Report Created: Sat 24 February 2024 14:56:53 GMT+11 (Note: Timing is based on positional data)

[] Ranking at each section and finish

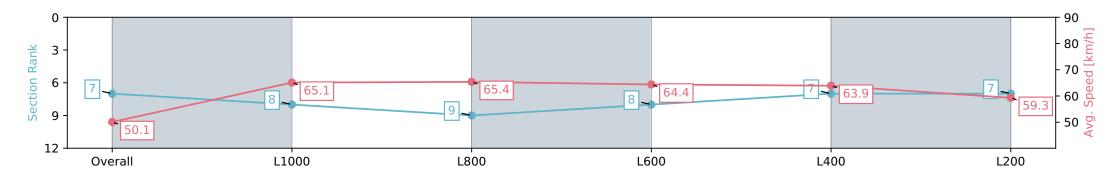
-:--- No data available at this section

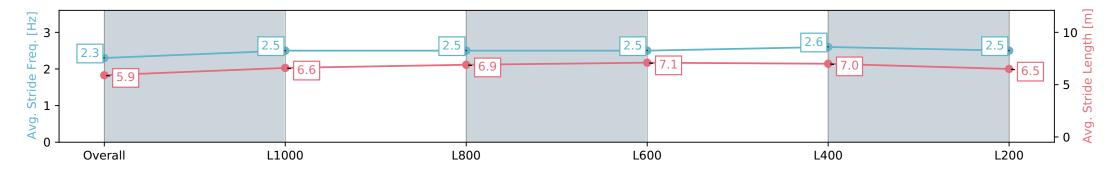
NA No data available



Page 7/10

Horse/Jockey Name	MISSIL	_E STAR		Morphe	ttville SA - Professional		
Finish Rank	7			Race 4: Quayclean Handicap - 1200m 24 February 2024 - 2:12PM		Morphettville	
Fastest Section Time (Section)	0:11.04	4 (L1000)	The second s				
Top Speed [km/h] (Section)	66.1 (L	.800)	RACINGSA		Track Rating: Good 4, Weather: Fine, Rail Position: +8m 1200m-W/		
Race State	Finish	ed			n Remainder. Sectional 610m		
Section	Overall	L1000	L800	L600	L400	L200	
Section Times	1:11.25 [7] (0:14.38)	0:56.87 [8] (0:11.04)	0:45.83 [9] (0:11.12)	0:34.71 [8] (0:11.26)	0:23.45 [7] (0:11.30)	0:12.15 [7] (0:12.15)	
Average Speed [km/h]	50.1	65.1	65.4	64.4	63.9	59.3	
Top Speed [km/h]	66.0	65.5	66.1	65.4	65.2	62.9	
Avg. Dist. to Rail [m]	4.3	1.1	1.9	1.6	3.7	4.9	
Avg. Stride Freq. [Hz]	2.3	2.5	2.5	2.5	2.6	2.5	
Avg. Stride Length [m]	5.9	6.6	6.9	7.1	7.0	6.5	





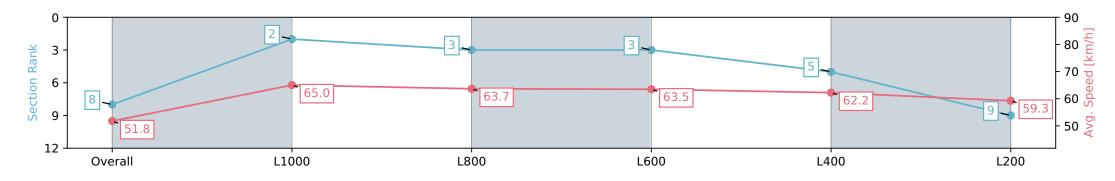
Report Created: Sat 24 February 2024 14:56:56 GMT+11 (Note: Timing is based on positional data)

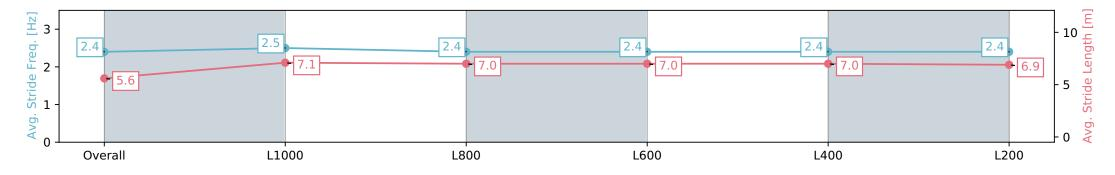
[] Ranking at each section and finish

-:--- No data available at this section



Horse/Jockey Name	SHE'S	GREYSFUL		Morphettville SA - Professional			
Finish Rank	8		The second se	Race 4: Quayclean Handicap - 1200m			
Fastest Section Time (Section)	0:11.07	7 (L1000)	The second se	24	24 February 2024 - 2:12PM		
Top Speed [km/h] (Section)	68.2 (C	Overall)	RACINGSA	Track Rating: Good 4, V	Track Rating: Good 4, Weather: Fine, Rail Position: +8m 1200m-W/		
Race State	Finish	ed		Post; +5r	n Remainder. Sectional 610m		
Section	Overall	L1000	L800	L600	L400	L200	
Section Times	1:11.33 [8] (0:13.91)	0:57.42 [2] (0:11.07)	0:46.35 [3] (0:11.31)	0:35.04 [3] (0:11.34)	0:23.70 [5] (0:11.56)	0:12.14 [9] (0:12.14)	
Average Speed [km/h]	51.8	65.0	63.7	63.5	62.2	59.3	
Top Speed [km/h]	68.2	66.0	64.8	64.4	63.1	60.6	
Avg. Dist. to Rail [m]	1.1	0.4	0.2	0.3	0.4	1.0	
Avg. Stride Freq. [Hz]	2.4	2.5	2.4	2.4	2.4	2.4	
Avg. Stride Length [m]	5.6	7.1	7.0	7.0	7.0	6.9	





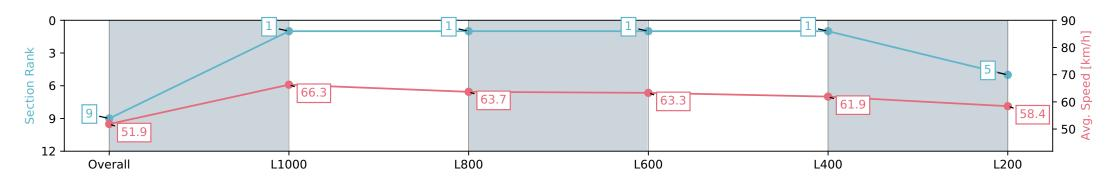
Report Created: Sat 24 February 2024 14:56:59 GMT+11 (Note: Timing is based on positional data)

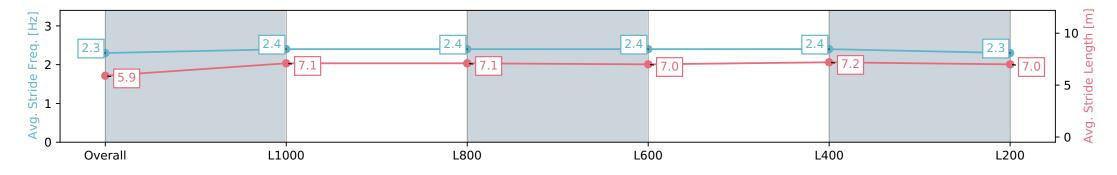
[] Ranking at each section and finish

-:--- No data available at this section



Horse/Jockey Name	LUCKY	Y FORTUNA		Morphettville SA - Professional			
Finish Rank	9			Race 4: Quayclean Handicap - 1200m			
Fastest Section Time (Section)	0:10.8	7 (L1000)	m the	24	Morphettville		
Top Speed [km/h] (Section)	67.8 (L	.1000)	RACINGSA		Track Rating: Good 4, Weather: Fine, Rail Position: +8m 1200m-W/		
Race State	Finish	ed			n Remainder. Sectional 610m		
Section	Overall	L1000	L800	L600	L400	L200	
Section Times	1:11.35 [9] (0:13.88)	0:57.47 [1] (0:10.87)	0:46.60 [1] (0:11.28)	0:35.31 [1] (0:11.38)	0:23.93 [1] (0:11.61)	0:12.32 [5] (0:12.32)	
Average Speed [km/h]	51.9	66.3	63.7	63.3	61.9	58.4	
Top Speed [km/h]	66.6	67.8	64.5	64.4	62.6	61.0	
Avg. Dist. to Rail [m]	4.7	1.7	0.2	0.2	0.4	0.3	
Avg. Stride Freq. [Hz]	2.3	2.4	2.4	2.4	2.4	2.3	
Avg. Stride Length [m]	5.9	7.1	7.1	7.0	7.2	7.0	





Report Created: Sat 24 February 2024 14:57:02 GMT+11 (Note: Timing is based on positional data)

[] Ranking at each section and finish

-:--- No data available at this section

