

Race 6: TAB Adelaide Cup Day - Monday March 11th Handicap - 1400m

17 February 2024 - 3:24PM



# Track Rating: Good 3, Weather: Fine, Rail Position: +3m 1000m-W/Post, True

Remainder, Sectional 604m

Section Field Time	es						Overall 1:24.98 (0:14.23)	L1200 1:10.74 (0:11.42)	L1000 0:59.33 (0:11.84)	L800 0:47.49 (0:11.78)	L600 0:35.71 (0:11.60)	L400 0:24.11 (0:11.82)	
Position	#	Horse/Jockey	Barrier	Top Speed [km/h]	Fastest Section	First 400m							Distance Travelled From Winner [m]
1	1	ALTRUIST	9	64.3	0:11.52	0:26.13	1:24.98	1:10.47 [5]	0:58.85 [7]	0:46.83 [7]	0:35.24 [6]	0:23.64 [6]	
		Todd Pannell		600-400	400-200		(0:14.51)	(0:11.62)	(0:12.02)	(0:11.59)	(0:11.60)	(0:11.52)	
2	9	DEVIL'S DEXTER	6	64.2	0:11.44	0:25.71	1:24.99	1:10.72 [2]	0:59.28 [2]	0:47.46 [2]	0:35.72 [1]	0:24.03 [2]	-6
		Alana Livesey		1200-1000	1200-1000		(0:14.27)	(0:11.44)	(0:11.82)	(0:11.74)	(0:11.69)	(0:11.72)	
3	3	HARLEY'N'ROSE	5	64.0	0:11.50	0:25.96	1:25.05	1:10.59 [4]	0:59.09 [5]	0:47.17 [5]	0:35.41 [5]	0:23.79 [5]	-4
		Dom Tourneur		1200-1000	1200-1000		(0:14.46)	(0:11.50)	(0:11.92)	(0:11.76)	(0:11.62)	(0:11.60)	
4	2	NEVER SURRENDER	1	64.6	0:11.42	0:25.65	1:25.05	1:10.82 [1]	0:59.40 [1]	0:47.57 [1]	0:35.75 [2]	0:24.19 [1]	-9
		Jason Holder		1200-1000	1200-1000		(0:14.23)	(0:11.42)	(0:11.83)	(0:11.82)	(0:11.56)	(0:11.83)	
5	7	GLOBAL TURN	10	65.5	0:11.39	0:26.60	1:25.14	1:10.16 [11]	0:58.54 [11]	0:46.69 [11]	0:34.87 [11]	0:23.45 [11]	-2
		Rochelle Milnes		600-400	400-200		(0:14.98)	(0:11.62)	(0:11.85)	(0:11.82)	(0:11.42)	(0:11.39)	
6	11	PAPPIANA	2	64.3	0:11.38	0:25.91	1:25.20	1:10.67 [6]	0:59.29 [4]	0:47.44 [4]	0:35.65 [4]	0:24.04 [4]	-10
		Kayla Crowther		1200-1000	1200-1000		(0:14.53)	(0:11.38)	(0:11.85)	(0:11.79)	(0:11.61)	(0:11.77)	
7	6	ENCIPHERING	8	64.5	0:11.46	0:26.28	1:25.25	1:10.66 [8]	0:58.96 [8]	0:46.96 [9]	0:35.21 [9]	0:23.69 [10]	-3
		Teagan Voorham		400-200	400-200		(0:14.59)	(0:11.70)	(0:12.00)	(0:11.75)	(0:11.52)	(0:11.46)	
8	10	ANGELIC APPEAL	4	64.8	0:11.46	0:26.40	1:25.26	1:10.45 [10]	0:58.86 [10]	0:46.91 [10]	0:35.16 [10]	0:23.70 [9]	-3
		Callan Murray		600-400	600-400		(0:14.81)	(0:11.59)	(0:11.95)	(0:11.75)	(0:11.46)	(0:11.56)	
9	4	APACHE DISCREET	7	63.6	0:11.47	0:25.77	1:25.35	1:11.05 [3]	0:59.58 [3]	0:47.70 [3]	0:35.91 [3]	0:24.26 [3]	+0
		Lachlan Neindorf		600-400	1200-1000		(0:14.30)	(0:11.47)	(0:11.88)	(0:11.79)	(0:11.65)	(0:11.80)	
10	5	SOLAR MIST	3	63.2	0:11.54	0:26.07	1:25.41	1:10.88 [6]	0:59.34 [6]	0:47.41 [6]	0:35.66 [7]	0:24.04 [7]	-8
		Jacob Opperman		600-400	1200-1000		(0:14.53)	(0:11.54)	(0:11.93)	(0:11.75)	(0:11.62)	(0:11.71)	

Report Created: Sat 17 February 2024 16:32:50 GMT+11 (Note: Timing is based on positional data)

[] Position in running at each section and finish #

-:--- No data available at this section

Background st

Saddle cloth number

NA No data available

Background shading for fastest section





## Race 6: TAB Adelaide Cup Day - Monday March 11th Handicap - 1400m

17 February 2024 - 3:24PM



## Track Rating: Good 3, Weather: Fine, Rail Position: +3m 1000m-W/Post, True

Remainder, Sectional 604m

Section Field Tim	ies						Overall 1:24.98 (0:14.23)	L1200 1:10.74 (0:11.42)	L1000 0:59.33 (0:11.84)	L800 0:47.49 (0:11.78)	L600 0:35.71 (0:11.60)	L400 0:24.11 (0:11.82)	
Position	#	Horse/Jockey	Barrier	Top Speed [km/h]	Fastest Section	First 400m							Distance Travelled From Winner [m]
11	8	LAPILLI	11	65.0	0:11.54	0:26.35	1:25.42	1:10.63 [9]	0:59.07 [9]	0:47.19 [8]	0:35.50 [8]	0:23.96 [8]	+2
		Jake Toeroek		600-400	600-400		(0:14.79)	(0:11.56)	(0:11.88)	(0:11.69)	(0:11.54)	(0:11.64)	

Report Created: Sat 17 February 2024 16:32:50 GMT+11 (Note: Timing is based on positional data)

- Position in running at each section and finish #
- -:--- No data available at this section

NA No data available

[]



Saddle cloth number





Race 6: TAB Adelaide Cup Day - Monday March 11th Handicap - 1400m

17 February 2024 - 3:24PM



## Track Rating: Good 3, Weather: Fine, Rail Position: +3m 1000m-W/Post, True **Remainder, Sectional 604m**

Section Field Time	es						L200 0:12.28 (0:12.28)				
Position	#	Horse/Jockey	Barrier	Top Speed [km/h]	Fastest Section	First 400m		Margin			Distance Travelled From Winner [m]
1	1	ALTRUIST	9	64.3	0:11.52	0:26.13	0:12.12 [3]	1:24.98			
		Todd Pannell		600-400	400-200		(0:12.12)				
2	9	DEVIL'S DEXTER	6	64.2	0:11.44	0:25.71	0:12.31 [1]	0.1L			-6
		Alana Livesey		1200-1000	1200-1000		(0:12.31)				
3	3	HARLEY'N'ROSE	5	64.0	0:11.50	0:25.96	0:12.19 [4]	0.5L			-4
		Dom Tourneur		1200-1000	1200-1000		(0:12.19)				
4	2	NEVER SURRENDER	1	64.6	0:11.42	0:25.65	0:12.36 [2]	0.5L			-9
		Jason Holder		1200-1000	1200-1000	-	(0:12.36)		-1		
5	7	GLOBAL TURN	10	65.5	0:11.39	0:26.60	0:12.06 [9]	1.1L			-2
		Rochelle Milnes		600-400	400-200		(0:12.06)				
6	11	PAPPIANA	2	64.3	0:11.38	0:25.91	0:12.27 [6]	1.5L			-10
		Kayla Crowther		1200-1000	1200-1000		(0:12.27)				
7	6	ENCIPHERING	8	64.5	0:11.46	0:26.28	0:12.23 [7]	1.7L			-3
		Teagan Voorham		400-200	400-200		(0:12.23)				
8	10	ANGELIC APPEAL	4	64.8	0:11.46	0:26.40	0:12.13 [11]	1.8L			-3
		Callan Murray		600-400	600-400		(0:12.13)		1		
9	4	APACHE DISCREET	7	63.6	0:11.47	0:25.77	0:12.46 [5]	2.4L			+0
		Lachlan Neindorf		600-400	1200-1000		(0:12.46)				
10	5	SOLAR MIST	3	63.2	0:11.54	0:26.07	0:12.33 [8]	2.8L			-8
		Jacob Opperman		600-400	1200-1000		(0:12.33)				

Report Created: Sat 17 February 2024 16:32:50 GMT+11 (Note: Timing is based on positional data)

#

Position in running at each section and finish []

No data available at this section -0----

Saddle cloth number

No data available NA

Background shading for fastest section

**RIPLESDATA** data processed by

Page 3/15



Race 6: TAB Adelaide Cup Day - Monday March 11th Handicap - 1400m

17 February 2024 - 3:24PM



## Track Rating: Good 3, Weather: Fine, Rail Position: +3m 1000m-W/Post, True Remainder, Sectional 604m

Section Field Tir							L200 0:12.28 (0:12.28)				
Position	า #	Horse/Jockey	Barrier	Top Speed [km/h]	Fastest Section	First 400m		Margin			Distance Travelled From Winner [m]
11	8	LAPILLI	11	65.0	0:11.54	0:26.35	0:12.32 [10]	2.9L			+2
		Jake Toeroek		600-400	600-400		(0:12.32)				

Report Created: Sat 17 February 2024 16:32:50 GMT+11 (Note: Timing is based on positional data)

- Position in running at each section and finish #
- -:--- No data available at this section

[]

Background shading for fastest section

Saddle cloth number



Page 4/15

Horse/Jockey Name	ALTRUIST	
Finish Rank	1	The second se
Fastest Section Time (Section)	0:11.52 (L400)	The
Top Speed [km/h] (Section)	64.3 (L600)	RACINGSA
Race State	Finished	

2.3

2.4

7.3

#### **Morphettville Parks SA - Professional**

Race 6: TAB Adelaide Cup Day - Monday March 11th Handicap - 1400m

17 February 2024 - 3:24PM

4.1

2.4

7.3

Track Rating: Good 3, Weather: Fine, Rail Position: +3m 1000m-W/ Post, True Remainder, Sectional 604m

3.6

2.4

7.4



L200

0:12.12 [3]

(0:12.12)

59.5

62.1

6.7

2.3

7.2

Page 5/15

Section Overall L1200 L1000 L800 L600 L400 0:23.64 [6] 1:24.98 [1] 1:10.47 [5] 0:58.85 [7] 0:46.83 [7] 0:35.24 [6] **Section Times** (0:11.62) (0:12.02)(0:11.60) (0:11.52)(0:14.51)(0:11.59) 49.7 63.3 62.9 Average Speed [km/h] 62.0 60.7 62.6 Top Speed [km/h] 61.9 62.6 61.6 64.2 64.3 64.0

3.0

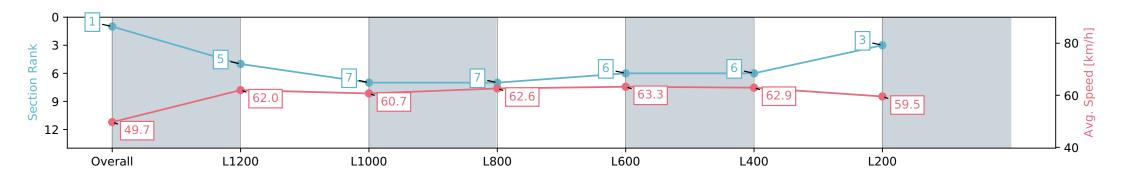
2.3

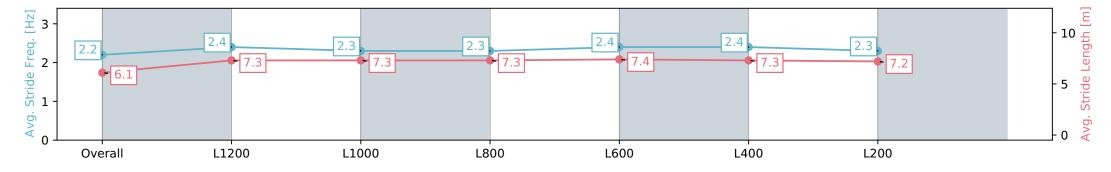
7.3

2.4

2.3

7.3





Report Created: Sat 17 February 2024 16:32:54 GMT+11 (Note: Timing is based on positional data)

8.2

2.2

6.1

[] Ranking at each section and finish

-:--- No data available at this section

NA No data available

Avg. Dist. to Rail [m]

Avg. Stride Freq. [Hz]

Avg. Stride Length [m]



Horse/Jockey Name	DEVIL'S DEXTER		
Finish Rank	2		R
Fastest Section Time (Section)	0:11.44 (L1200)	The second s	
Top Speed [km/h] (Section)	64.2 (L1200)	RACINGSA	
Race State	Finished		Trac

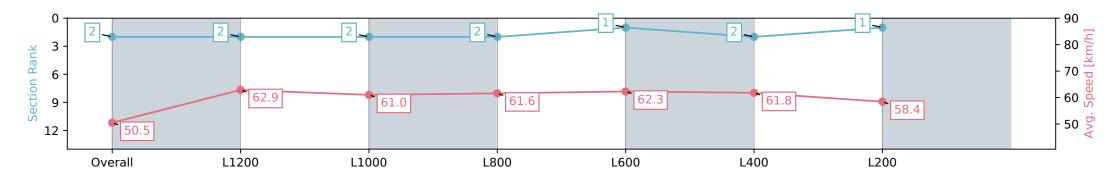
Race 6: TAB Adelaide Cup Day - Monday March 11th Handicap - 1400m

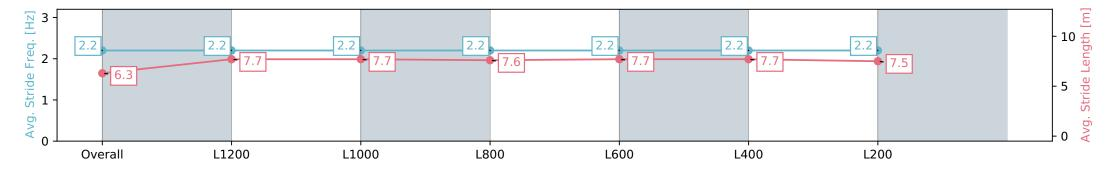
17 February 2024 - 3:24PM

Track Rating: Good 3, Weather: Fine, Rail Position: +3m 1000m-W/ Post, True Remainder, Sectional 604m



Section Overall L1200 L1000 L800 L600 L400 L200 0:47.46 [2] 0:35.72 [1] 0:24.03 [2] 1:24.99 [2] 1:10.72 [2] 0:59.28 [2] 0:12.31 [1] Section Times (0:11.44) (0:11.82)(0:11.74) (0:11.69) (0:11.72) (0:12.31) (0:14.27)62.3 Average Speed [km/h] 50.5 62.9 61.0 61.6 61.8 58.4 Top Speed [km/h] 63.8 64.2 62.3 61.9 63.3 62.7 61.3 Avg. Dist. to Rail [m] 4.5 1.0 0.7 1.6 2.1 2.1 3.5 Avg. Stride Freq. [Hz] 2.2 2.2 2.2 2.2 2.2 2.2 2.2 Avg. Stride Length [m] 6.3 7.7 7.7 7.6 7.7 7.7 7.5





Report Created: Sat 17 February 2024 16:32:57 GMT+11 (Note: Timing is based on positional data)

- [] Ranking at each section and finish
- -:--- No data available at this section

NA No data available



Page 6/15

Horse/Jockey Name	HARLEY'N'ROSE	Morph
Finish Rank	3	Race 6: TAE
Fastest Section Time (Section)	0:11.50 (L1200)	The second s
Top Speed [km/h] (Section)	64.0 (L1200)	RACINGSA
Race State	Finished	Track Rating: Go Po

Race 6: TAB Adelaide Cup Day - Monday March 11th Handicap - 1400m

17 February 2024 - 3:24PM

Track Rating: Good 3, Weather: Fine, Rail Position: +3m 1000m-W/ Post, True Remainder, Sectional 604m



L200

0:12.19 [4]

(0:12.19)

59.0

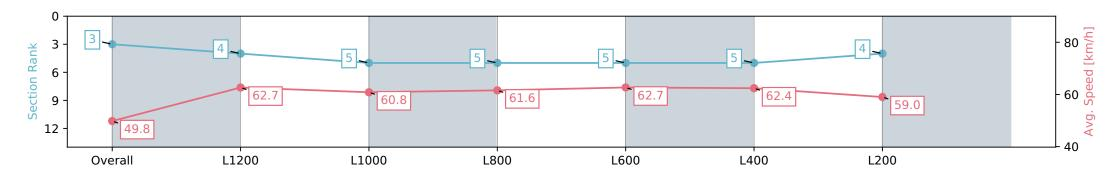
61.8

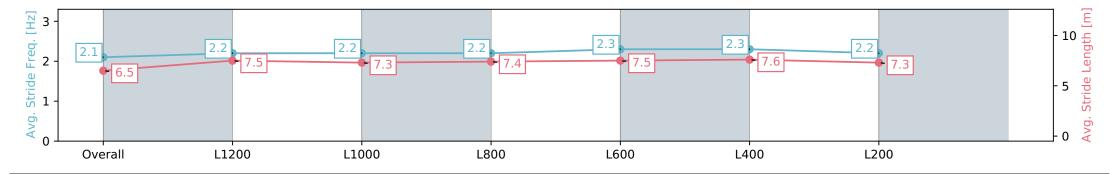
4.5

2.2

7.3

Section Overall L1200 L1000 L800 L600 L400 1:25.05 [3] 0:23.79 [5] 1:10.59 [4] 0:59.09 [5] 0:47.17 [5] 0:35.41 [5] Section Times (0:11.50) (0:11.92)(0:11.76) (0:11.62) (0:11.60) (0:14.46)62.7 Average Speed [km/h] 49.8 62.7 60.8 61.6 62.4 62.1 Top Speed [km/h] 62.0 64.0 61.7 63.4 63.3 Avg. Dist. to Rail [m] 1.3 2.0 2.2 2.4 4.0 1.6 Avg. Stride Freq. [Hz] 2.1 2.2 2.2 2.2 2.3 2.3 Avg. Stride Length [m] 6.5 7.5 7.3 7.4 7.5 7.6





Report Created: Sat 17 February 2024 16:33:00 GMT+11 (Note: Timing is based on positional data)

- [] Ranking at each section and finish
- -:--- No data available at this section

NA No data available



Morphettville P			NEVER SURRENDER	NE	Horse/Jockey Name
Race 6: TAB Adelaide			4	4	Finish Rank
Hand	The second		0:11.42 (L1200)	0::	Fastest Section Time (Section)
17 Febru	RACINGSA		64.6 (L1200)	64	Top Speed [km/h] (Section)
Track Rating: Good 3, Weath Post, True Ren			Finished	Fi	Race State
L600	L800	L1000	L1200	Overall	Section
0:35.75 [2]	0:47.57 [1]	0:59.40 [1]	1:10.82 [1]	1:25.05 [4]	Continue Timore

64.6

0.9

2.3

7.7

Parks SA - Professional

e Cup Day - Monday March 11th ndicap - 1400m

ruary 2024 - 3:24PM

L400

60.9

62.3

1.1

2.3

7.2

ther: Fine, Rail Position: +3m 1000m-W/ emainder, Sectional 604m

63.1

0.9

2.3

7.2



L200

0:12.36 [2]

(0:12.36)

58.3

60.6

1.6

2.3

7.2

1:10.82 [1] 0:59.40 [1] 0:47.57 [1] 0:35.75 [2] 0:24.19 [1] (0:11.42) (0:11.83) (0:11.82) (0:11.56) (0:11.83) 60.7 62.6 63.1 61.1

61.9

0.5

2.2

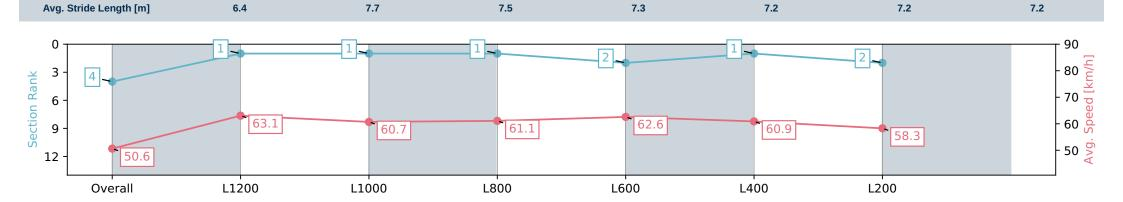
7.5

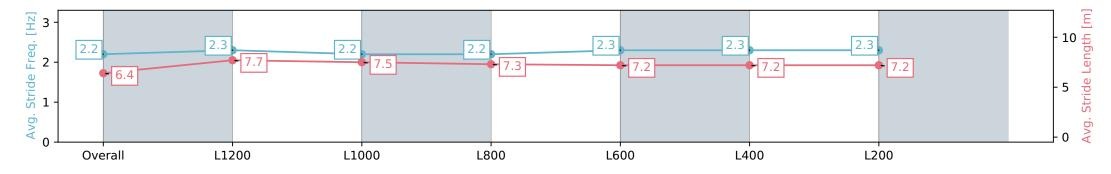
62.1

0.7

2.2

7.3





Report Created: Sat 17 February 2024 16:33:03 GMT+11 (Note: Timing is based on positional data)

(0:14.23)

50.6

64.2

1.4

2.2

6.4

- [] Ranking at each section and finish
- -0-----No data available at this section

NA No data available

Section Times

Average Speed [km/h]

Top Speed [km/h]

Avg. Dist. to Rail [m]

Avg. Stride Freq. [Hz]



Horse/Jockey Name	GLOBAL TURN	
Finish Rank	5	(Internet in the second
Fastest Section Time (Section)	0:11.39 (L400)	The second s
Top Speed [km/h] (Section)	65.5 (L600)	RACINGSA
Race State	Finished	

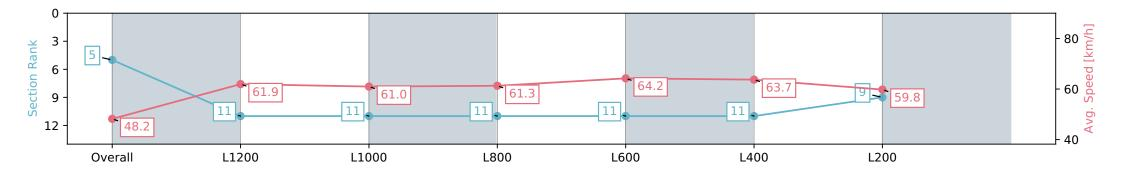
Race 6: TAB Adelaide Cup Day - Monday March 11th Handicap - 1400m

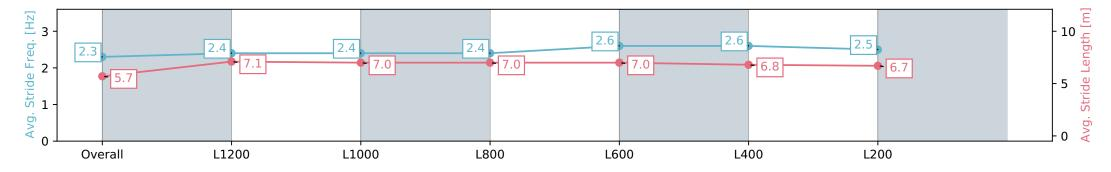
17 February 2024 - 3:24PM

Track Rating: Good 3, Weather: Fine, Rail Position: +3m 1000m-W/ Post, True Remainder, Sectional 604m



Section	Overall	L1200	L1000	L800	L600	L400	L200
Section Times	1:25.14 [5] (0:14.98)	1:10.16 [11] (0:11.62)	0:58.54 [11] (0:11.85)	0:46.69 [11] (0:11.82)	0:34.87 [11] (0:11.42)	0:23.45 [11] (0:11.39)	0:12.06 [9] (0:12.06)
Average Speed [km/h]	48.2	61.9	61.0	61.3	64.2	63.7	59.8
Top Speed [km/h]	61.7	62.9	63.2	63.3	65.5	64.5	63.5
Avg. Dist. to Rail [m]	5.5	0.8	1.2	2.2	3.2	5.3	9.3
Avg. Stride Freq. [Hz]	2.3	2.4	2.4	2.4	2.6	2.6	2.5
Avg. Stride Length [m]	5.7	7.1	7.0	7.0	7.0	6.8	6.7





Report Created: Sat 17 February 2024 16:33:06 GMT+11 (Note: Timing is based on positional data)

- Ranking at each section and finish []
- No data available at this section -0----
- NA No data available



Page 9/15

Horse/Jockey Name	PAPPIANA	
Finish Rank	6	(Internet in the second
Fastest Section Time (Section)	0:11.38 (L1200)	The second se
Top Speed [km/h] (Section)	64.3 (L1200)	RACINGSA
Race State	Finished	

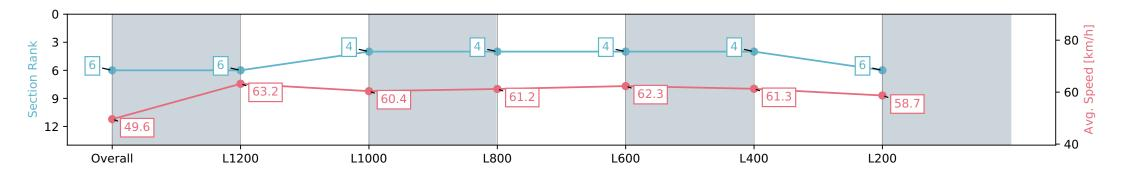
Race 6: TAB Adelaide Cup Day - Monday March 11th Handicap - 1400m

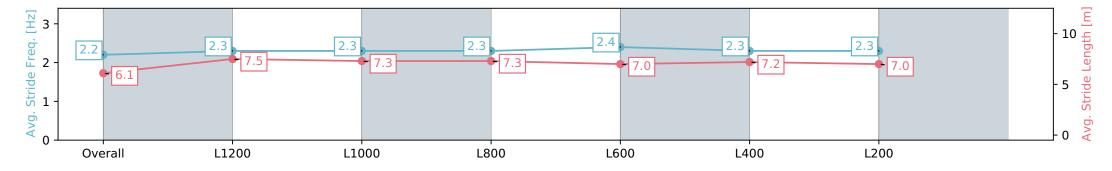
17 February 2024 - 3:24PM

Track Rating: Good 3, Weather: Fine, Rail Position: +3m 1000m-W/ Post, True Remainder, Sectional 604m



Section	Overall	L1200	L1000	L800	L600	L400	L200
Section Times	1:25.20 [6] (0:14.53)	1:10.67 [6] (0:11.38)	0:59.29 [4] (0:11.85)	0:47.44 [4] (0:11.79)	0:35.65 [4] (0:11.61)	0:24.04 [4] (0:11.77)	0:12.27 [6] (0:12.27)
Average Speed [km/h]	49.6	63.2	60.4	61.2	62.3	61.3	58.7
Top Speed [km/h]	64.0	64.3	62.1	62.1	63.2	62.7	60.6
Avg. Dist. to Rail [m]	1.4	1.2	1.0	0.5	1.0	0.9	2.2
Avg. Stride Freq. [Hz]	2.2	2.3	2.3	2.3	2.4	2.3	2.3
Avg. Stride Length [m]	6.1	7.5	7.3	7.3	7.0	7.2	7.0





Report Created: Sat 17 February 2024 16:33:10 GMT+11 (Note: Timing is based on positional data)

- Ranking at each section and finish []
- No data available at this section -0----

NA No data available



Page 10/15

Horse/Jockey Name	ENCIPHERING	
Finish Rank	7	
Fastest Section Time (Section)	0:11.46 (L400)	The second se
Top Speed [km/h] (Section)	64.5 (L400)	RACINGSA
Race State	Finished	

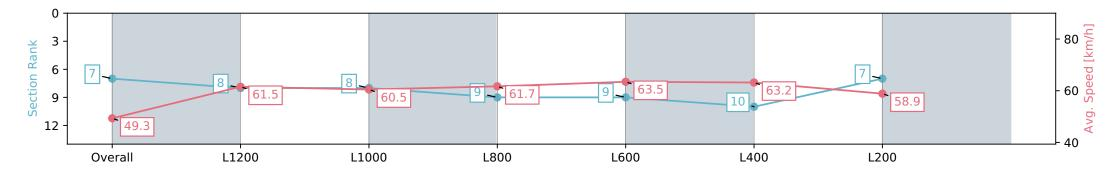
Race 6: TAB Adelaide Cup Day - Monday March 11th Handicap - 1400m

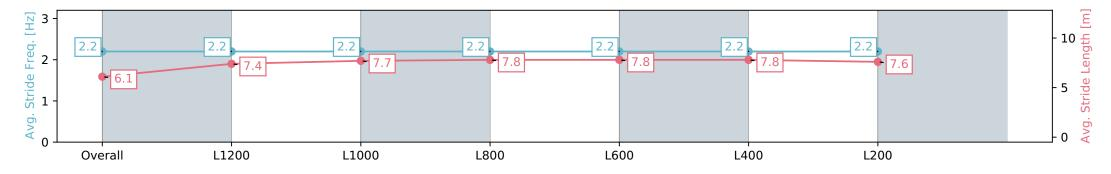
17 February 2024 - 3:24PM



Track Rating: Good 3, Weather: Fine, Rail Position: +3m 1000m-W/ Post, True Remainder, Sectional 604m

Section	Overall	L1200	L1000	L800	L600	L400	L200
Section Times	1:25.25 [7] (0:14.59)	1:10.66 [8] (0:11.70)	0:58.96 [8] (0:12.00)	0:46.96 [9] (0:11.75)	0:35.21 [9] (0:11.52)	0:23.69 [10] (0:11.46)	0:12.23 [7] (0:12.23)
Average Speed [km/h]	49.3	61.5	60.5	61.7	63.5	63.2	58.9
Top Speed [km/h]	61.0	62.2	61.5	63.5	64.4	64.5	62.3
Avg. Dist. to Rail [m]	6.7	1.5	1.8	2.2	2.6	3.6	7.0
Avg. Stride Freq. [Hz]	2.2	2.2	2.2	2.2	2.2	2.2	2.2
Avg. Stride Length [m]	6.1	7.4	7.7	7.8	7.8	7.8	7.6





Report Created: Sat 17 February 2024 16:33:13 GMT+11 (Note: Timing is based on positional data)

- [] Ranking at each section and finish
- -:--- No data available at this section

NA No data available



Page 11/15

Horse/Jockey Name	ANGELIC APPEAL	
Finish Rank	8	
Fastest Section Time (Section)	0:11.46 (L600)	The second
Top Speed [km/h] (Section)	64.8 (L600)	RACINGSA
Race State	Finished	

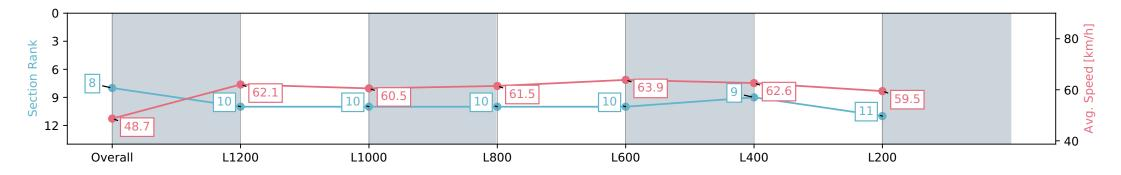
Race 6: TAB Adelaide Cup Day - Monday March 11th Handicap - 1400m

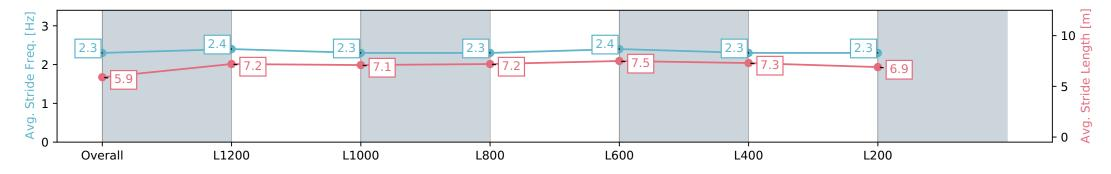
17 February 2024 - 3:24PM

Track Rating: Good 3, Weather: Fine, Rail Position: +3m 1000m-W/ Post, True Remainder, Sectional 604m



Section	Overall	L1200	L1000	L800	L600	L400	L200
Section Times	1:25.26 [8] (0:14.81)	1:10.45 [10] (0:11.59)	0:58.86 [10] (0:11.95)	0:46.91 [10] (0:11.75)	0:35.16 [10] (0:11.46)	0:23.70 [9] (0:11.56)	0:12.13 [11] (0:12.13)
Average Speed [km/h]	48.7	62.1	60.5	61.5	63.9	62.6	59.5
Top Speed [km/h]	60.9	63.7	62.6	63.4	64.8	64.2	62.1
Avg. Dist. to Rail [m]	3.1	1.3	1.2	2.0	2.9	4.5	8.1
Avg. Stride Freq. [Hz]	2.3	2.4	2.3	2.3	2.4	2.3	2.3
Avg. Stride Length [m]	5.9	7.2	7.1	7.2	7.5	7.3	6.9





Report Created: Sat 17 February 2024 16:33:16 GMT+11 (Note: Timing is based on positional data)

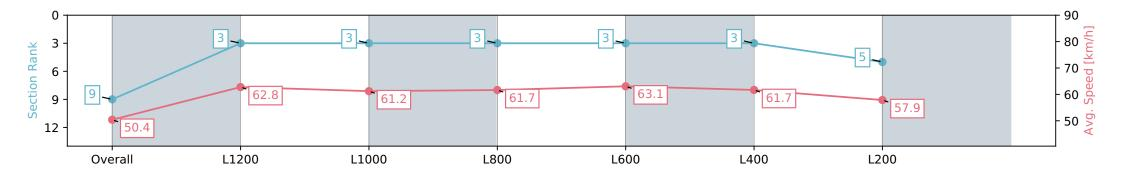
- Ranking at each section and finish []
- No data available at this section -0--.--

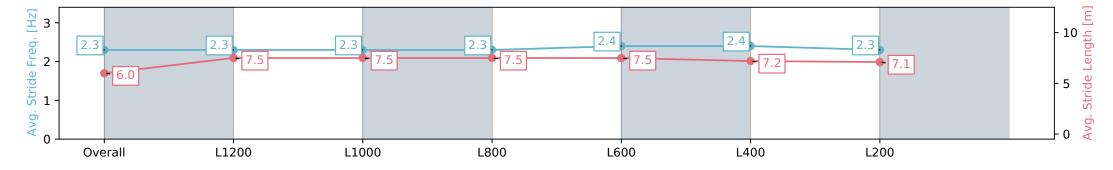
NA No data available



Page 12/15

Horse/Jockey Name		APACHE DISCREET			Morphettville Parks	s SA - Professional	
Finish Rank		9			Race 6: TAB Adelaide Cup		
Fastest Section Time (Section)		0:11.47 (L1200)		The second se	Handicap		
Top Speed [km/h] (Section)		63.6 (L600)		RACINGSA	55A 17 February 2024 - 3:24PM Track Rating: Good 3, Weather: Fine, Rail Position: +3m 1000m-W/ Post, True Remainder, Sectional 604m		Morphettville
Race State		Finished					-
Section	Overall	L1200	L1000	L800	L600	L400	L200
Section Times	1:25.35 [9] (0:14.30)	1:11.05 [3] (0:11.47)	0:59.58 [3] (0:11.88)	0:47.70 [3] (0:11.79)	0:35.91 [3] (0:11.65)	0:24.26 [3] (0:11.80)	0:12.46 [5] (0:12.46)
Average Speed [km/h]	50.4	62.8	61.2	61.7	63.1	61.7	57.9
Top Speed [km/h]	62.5	63.5	61.9	62.4	63.6	62.8	61.3
Avg. Dist. to Rail [m]	6.3	2.0	2.4	3.1	3.8	5.6	7.9
Avg. Stride Freq. [Hz]	2.3	2.3	2.3	2.3	2.4	2.4	2.3
Avg. Stride Length [m]	6.0	7.5	7.5	7.5	7.5	7.2	7.1





Report Created: Sat 17 February 2024 16:33:19 GMT+11 (Note: Timing is based on positional data)

[] Ranking at each section and finish

-:--- No data available at this section

NA No data available



Page 13/15

Horse/Jockey Name	SOLAR MIST	
Finish Rank	10	
Fastest Section Time (Section)	0:11.54 (L1200)	The second se
Top Speed [km/h] (Section)	63.2 (L600)	RACINGSA
Race State	Finished	

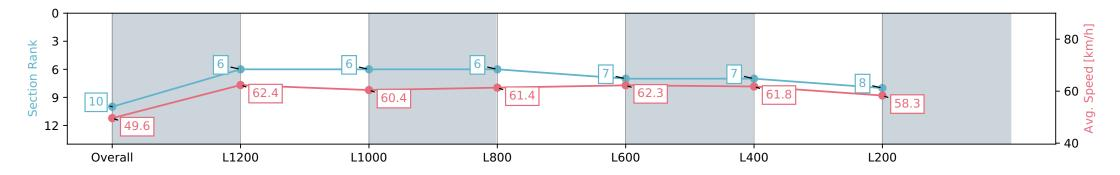
Race 6: TAB Adelaide Cup Day - Monday March 11th Handicap - 1400m

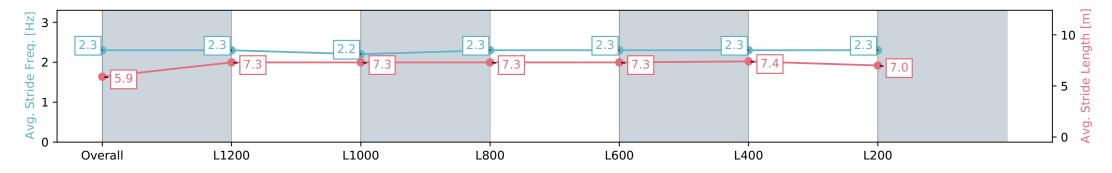
17 February 2024 - 3:24PM

Track Rating: Good 3, Weather: Fine, Rail Position: +3m 1000m-W/ Post, True Remainder, Sectional 604m



Section	Overall	L1200	L1000	L800	L600	L400	L200
Section Times	1:25.41 [10] (0:14.53)	1:10.88 [6] (0:11.54)	0:59.34 [6] (0:11.93)	0:47.41 [6] (0:11.75)	0:35.66 [7] (0:11.62)	0:24.04 [7] (0:11.71)	0:12.33 [8] (0:12.33)
Average Speed [km/h]	49.6	62.4	60.4	61.4	62.3	61.8	58.3
Top Speed [km/h]	61.9	63.0	61.8	62.2	63.2	62.6	60.8
Avg. Dist. to Rail [m]	2.8	1.1	0.7	0.9	1.0	2.1	5.0
Avg. Stride Freq. [Hz]	2.3	2.3	2.2	2.3	2.3	2.3	2.3
Avg. Stride Length [m]	5.9	7.3	7.3	7.3	7.3	7.4	7.0





Report Created: Sat 17 February 2024 16:33:22 GMT+11 (Note: Timing is based on positional data)

- Ranking at each section and finish []
- No data available at this section -0----
- NA No data available



Page 14/15

Horse/Jockey Name	LAPILLI	
Finish Rank	11	
Fastest Section Time (Section)	0:11.54 (L600)	The second
Top Speed [km/h] (Section)	65.0 (L600)	RACINGSA
Race State	Finished	

63.6

1.4

2.2

7.6

Overall

1:25.42 [11]

(0:14.79)

48.8

61.4

7.5

2.1

6.2

#### **Morphettville Parks SA - Professional**

Race 6: TAB Adelaide Cup Day - Monday March 11th Handicap - 1400m

17 February 2024 - 3:24PM

63.6

6.1

2.3

7.6

Track Rating: Good 3, Weather: Fine, Rail Position: +3m 1000m-W/ Post, True Remainder, Sectional 604m

65.0

4.6

2.3

7.8



L200

0:12.32 [10]

(0:12.32)

58.5 62.5

9.2

2.2

7.6

Page 15/15

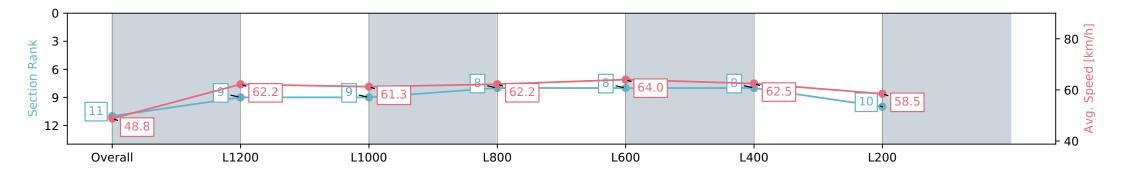
L1200 L1000 L800 L600 L400 0:23.96 [8] 1:10.63 [9] 0:59.07 [9] 0:47.19 [8] 0:35.50 [8] (0:11.88)(0:11.69) (0:11.54) (0:11.64) (0:11.56) 64.0 62.5 62.2 61.3 62.2

64.0

3.6

2.2

7.7

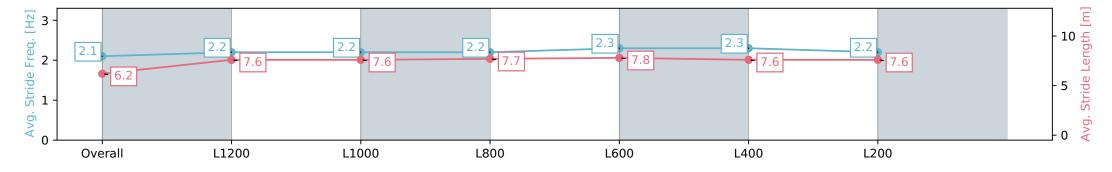


62.1

2.2

2.2

7.6



Report Created: Sat 17 February 2024 16:33:25 GMT+11 (Note: Timing is based on positional data)

[] Ranking at each section and finish

-:--- No data available at this section

NA No data available

Section

**Section Times** 

Average Speed [km/h]

Top Speed [km/h]

Avg. Dist. to Rail [m]

Avg. Stride Freq. [Hz]

Avg. Stride Length [m]

