

Morphettville Parks SA

Race 5: Croser Handicap - 1250m

03 February 2024 - 3:22PM

Track Rating: Good 3, Weather: Fine, Rail Position: True



Section Field Time	S						Overall 1:14.26 (0:16.53)	L1000 0:57.73 (0:11.45)	L800 0:46.28 (0:11.64)	L600 0:34.64 (0:11.51)	L400 0:23.13 (0:11.22)	L200 0:11.92 (0:11.92)		
Position	#	Horse/Jockey	Barrier	Top Speed [km/h]	Fastest Section	First 400m							Margin	From Winner [m]
1	7	THAILESS	1	66.0	0:11.22	0:25.07	1:14.26	0:57.74 [1]	0:46.28 [1]	0:34.64 [1]	0:23.14 [1]	0:11.92 [1]	1:14.26	
		Jacob Opperman		400-200	400-200		(0:16.52)	(0:11.46)	(0:11.64)	(0:11.50)	(0:11.22)	(0:11.92)		
2	1	NEVER SURRENDER	4	66.0	0:11.28	0:25.34	1:14.33	0:57.69 [2]	0:46.08 [2]	0:34.48 [2]	0:23.20 [2]	0:11.82 [2]	0.4L	+3
		Jason Holder		600-400	600-400		(0:16.64)	(0:11.61)	(0:11.60)	(0:11.28)	(0:11.38)	(0:11.82)		
3	2	HARLEY'N'ROSE	2	64.7	0:11.27	0:25.47	1:14.40	0:57.55 [3]	0:45.97 [3]	0:34.33 [3]	0:22.98 [3]	0:11.71 [3]	0.8L	+0
		Dom Tourneur		600-400	400-200		(0:16.85)	(0:11.57)	(0:11.64)	(0:11.35)	(0:11.27)	(0:11.71)		
4	4	MEG'S MAGIC	3	66.3	0:11.09	0:25.82	1:14.51	0:57.35 [5]	0:45.77 [6]	0:34.22 [6]	0:22.79 [7]	0:11.70 [4]	1.5L	-1
		Rochelle Milnes		400-200	400-200		(0:17.16)	(0:11.57)	(0:11.55)	(0:11.43)	(0:11.09)	(0:11.70)		
5	9	PAPPIANA	7	66.3	0:11.12	0:26.02	1:14.67	0:57.34 [8]	0:45.65 [8]	0:34.04 [8]	0:22.73 [8]	0:11.61 [8]	2.5L	+5
		Kayla Crowther		1000-800	400-200		(0:17.33)	(0:11.69)	(0:11.61)	(0:11.31)	(0:11.12)	(0:11.61)		
6	8	ANGELIC APPEAL	6	67.3	0:11.30	0:25.98	1:14.70	0:57.51 [7]	0:45.80 [7]	0:34.38 [7]	0:23.01 [6]	0:11.71 [7]	2.8L	+7
		Callan Murray		1200-1000	400-200		(0:17.19)	(0:11.71)	(0:11.42)	(0:11.37)	(0:11.30)	(0:11.71)		
7	5	LAPILLI	8	64.5	0:11.34	0:25.70	1:14.72	0:57.69 [4]	0:46.12 [4]	0:34.59 [5]	0:23.25 [4]	0:11.89 [5]	2.8L	+1
		Jake Toeroek		600-400	600-400		(0:17.03)	(0:11.56)	(0:11.53)	(0:11.34)	(0:11.36)	(0:11.89)		
8	3	ENCIPHERING	9	66.1	0:11.38	0:25.74	1:14.73	0:57.55 [6]	0:46.10 [5]	0:34.62 [4]	0:23.23 [5]	0:11.85 [6]	2.9L	+4
		Samuel Payne		1200-1000	400-200		(0:17.18)	(0:11.45)	(0:11.48)	(0:11.39)	(0:11.38)	(0:11.85)		

Scratched: Solesun (#6)

Report Created: Sat 03 February 2024 16:13:02 GMT+11 (Note: Timing is based on positional data)

Position in running at each section and finish No data available at this section

Saddle cloth number

Background shading for fastest section



Horse/Jockey Name	THAILESS
Finish Rank	1
Fastest Section Time (Section)	0:11.22 (L400)
Top Speed [km/h] (Section)	66.0 (L400)
Race State	Finished



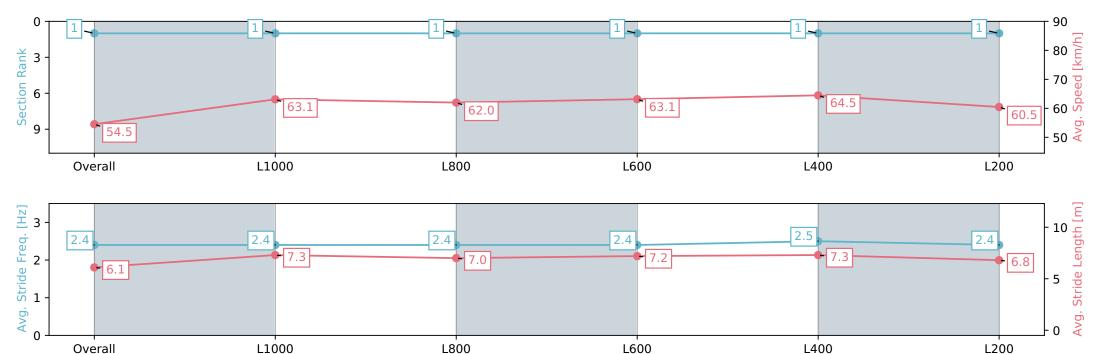
Race 5: Croser Handicap - 1250m

03 February 2024 - 3:22PM





Section	Overall	L1000	L800	L600	L400	L200
Section Times	1:14.26 [1] (0:16.52)	0:57.74 [1] (0:11.46)	0:46.28 [1] (0:11.64)	0:34.64 [1] (0:11.50)	0:23.14 [1] (0:11.22)	0:11.92 [1] (0:11.92)
Average Speed [km/h]	54.5	63.1	62.0	63.1	64.5	60.5
Top Speed [km/h]	65.2	64.0	62.4	63.9	66.0	63.5
Avg. Dist. to Rail [m]	1.5	0.8	0.9	1.5	1.1	0.9
Avg. Stride Freq. [Hz]	2.4	2.4	2.4	2.4	2.5	2.4
Avg. Stride Length [m]	6.1	7.3	7.0	7.2	7.3	6.8



Report Created: Sat 03 February 2024 16:13:04 GMT+11 (Note: Timing is based on positional data)

[] Ranking at each section and finish

-:--- No data available at this section



Horse/Jockey Name	NEVER SURRENDER
Finish Rank	2
Fastest Section Time (Section)	0:11.28 (L600)
Top Speed [km/h] (Section)	66.0 (L600)
Race State	Finished



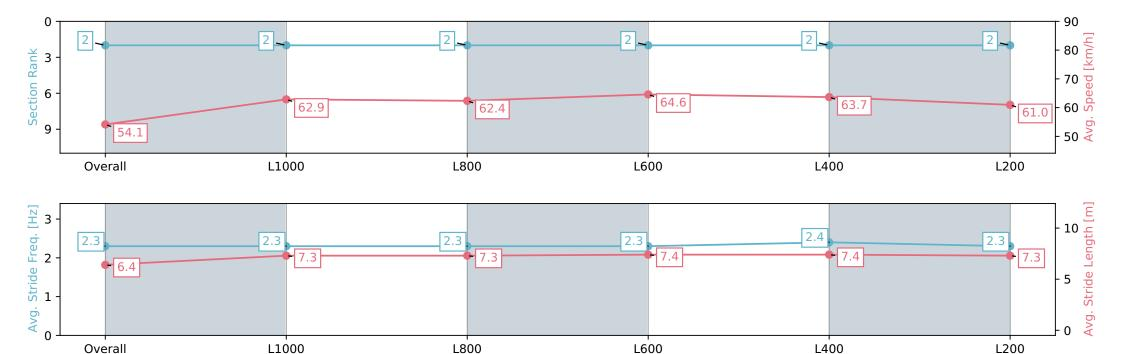
Race 5: Croser Handicap - 1250m

03 February 2024 - 3:22PM

Track Rating: Good 3, Weather: Fine, Rail Position: True



Section	Overall	L1000	L800	L600	L400	L200
Section Times	1:14.33 [2] (0:16.64)	0:57.69 [2] (0:11.61)	0:46.08 [2] (0:11.60)	0:34.48 [2] (0:11.28)	0:23.20 [2] (0:11.38)	0:11.82 [2] (0:11.82)
Average Speed [km/h]	54.1	62.9	62.4	64.6	63.7	61.0
Top Speed [km/h]	65.5	63.1	63.5	66.0	65.3	63.8
Avg. Dist. to Rail [m]	3.6	2.5	2.1	2.3	3.4	3.7
Avg. Stride Freq. [Hz]	2.3	2.3	2.3	2.3	2.4	2.3
Avg. Stride Length [m]	6.4	7.3	7.3	7.4	7.4	7.3



Report Created: Sat 03 February 2024 16:13:07 GMT+11 (Note: Timing is based on positional data)

[] Ranking at each section and finish

-:--- No data available at this section



Horse/Jockey Name	HARLEY'N'ROSE
Finish Rank	3
Fastest Section Time (Section)	0:11.27 (L400)
Top Speed [km/h] (Section)	64.7 (L600)
Race State	Finished



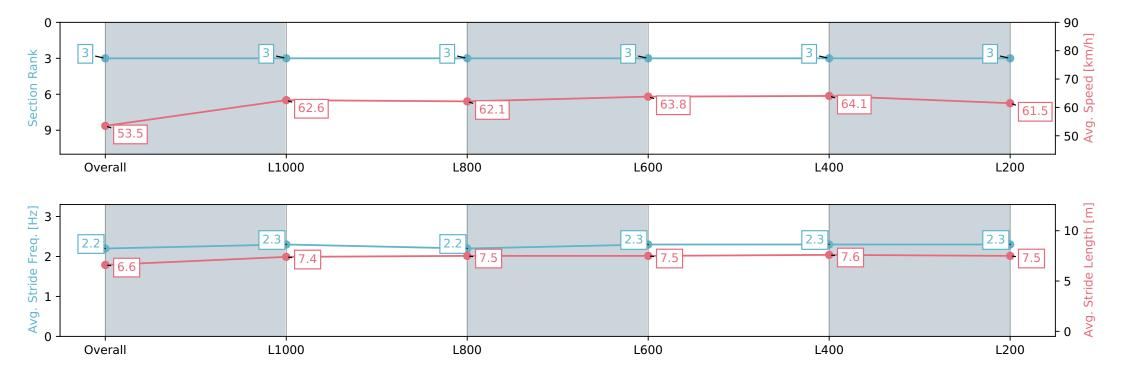
Race 5: Croser Handicap - 1250m

03 February 2024 - 3:22PM

Track Rating: Good 3, Weather: Fine, Rail Position: True



Section	Overall	L1000	L800	L600	L400	L200
Section Times	1:14.40 [3] (0:16.85)	0:57.55 [3] (0:11.57)	0:45.97 [3] (0:11.64)	0:34.33 [3] (0:11.35)	0:22.98 [3] (0:11.27)	0:11.71 [3] (0:11.71)
Average Speed [km/h]	53.5	62.6	62.1	63.8	64.1	61.5
Top Speed [km/h]	64.7	63.4	63.0	64.7	64.7	63.7
Avg. Dist. to Rail [m]	2.6	1.5	1.1	1.2	1.6	3.3
Avg. Stride Freq. [Hz]	2.2	2.3	2.2	2.3	2.3	2.3
Avg. Stride Length [m]	6.6	7.4	7.5	7.5	7.6	7.5



Report Created: Sat 03 February 2024 16:13:09 GMT+11 (Note: Timing is based on positional data)

[] Ranking at each section and finish

-:--.- No data available at this section



Horse/Jockey Name	MEG'S MAGIC
Finish Rank	4
Fastest Section Time (Section)	0:11.09 (L400)
Top Speed [km/h] (Section)	66.3 (L400)
Race State	Finished



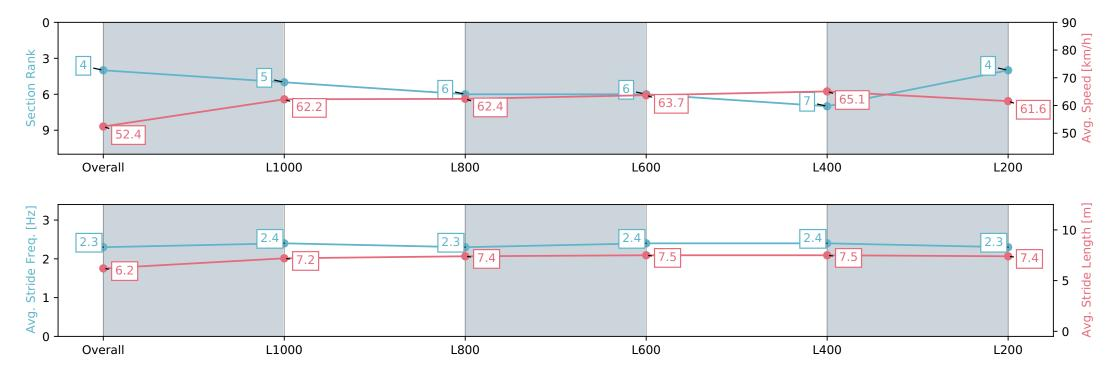
Race 5: Croser Handicap - 1250m

03 February 2024 - 3:22PM

Track Rating: Good 3, Weather: Fine, Rail Position: True



Section	Overall	L1000	L800	L600	L400	L200
Section Times	1:14.51 [4] (0:17.16)	0:57.35 [5] (0:11.57)	0:45.77 [6] (0:11.55)	0:34.22 [6] (0:11.43)	0:22.79 [7] (0:11.09)	0:11.70 [4] (0:11.70)
Average Speed [km/h]	52.4	62.2	62.4	63.7	65.1	61.6
Top Speed [km/h]	63.7	63.5	63.7	65.5	66.3	65.3
Avg. Dist. to Rail [m]	2.0	0.3	0.9	1.7	1.4	2.6
Avg. Stride Freq. [Hz]	2.3	2.4	2.3	2.4	2.4	2.3
Avg. Stride Length [m]	6.2	7.2	7.4	7.5	7.5	7.4



Report Created: Sat 03 February 2024 16:13:12 GMT+11 (Note: Timing is based on positional data)

[] Ranking at each section and finish

:--.- No data available at this section



Horse/Jockey Name	PAPPIANA	
Finish Rank	5	
Fastest Section Time (Section)	0:11.12 (L400)	
Top Speed [km/h] (Section)	66.3 (L1000)	
Race State	Finished	



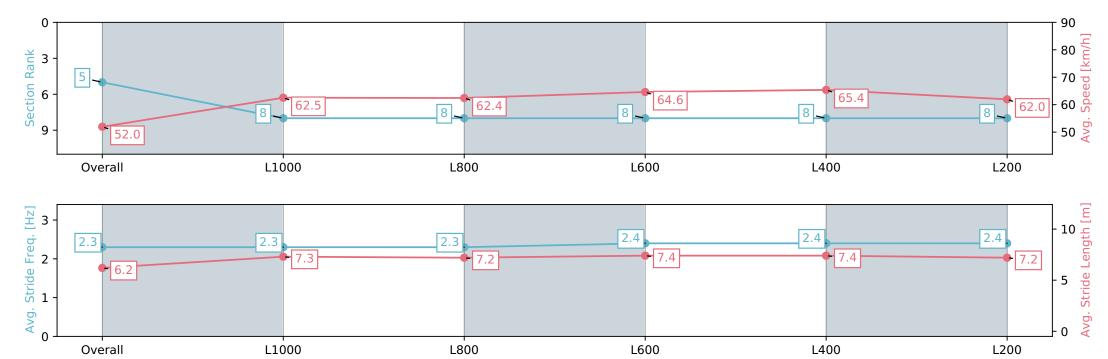
Race 5: Croser Handicap - 1250m

03 February 2024 - 3:22PM

Track Rating: Good 3, Weather: Fine, Rail Position: True



Section	Overall	L1000	L800	L600	L400	L200
Section Times	1:14.67 [5] (0:17.33)	0:57.34 [8] (0:11.69)	0:45.65 [8] (0:11.61)	0:34.04 [8] (0:11.31)	0:22.73 [8] (0:11.12)	0:11.61 [8] (0:11.61)
Average Speed [km/h]	52.0	62.5	62.4	64.6	65.4	62.0
Top Speed [km/h]	64.3	66.3	63.6	65.8	66.0	64.6
Avg. Dist. to Rail [m]	4.7	3.1	2.9	2.5	5.6	8.3
Avg. Stride Freq. [Hz]	2.3	2.3	2.3	2.4	2.4	2.4
Avg. Stride Length [m]	6.2	7.3	7.2	7.4	7.4	7.2



Report Created: Sat 03 February 2024 16:13:14 GMT+11 (Note: Timing is based on positional data)

[] Ranking at each section and finish

-:--.- No data available at this section



Horse/Jockey Name	ANGELIC APPEAL
Finish Rank	6
Fastest Section Time (Section)	0:11.30 (L400)
Top Speed [km/h] (Section)	67.3 (Overall)
Race State	Finished



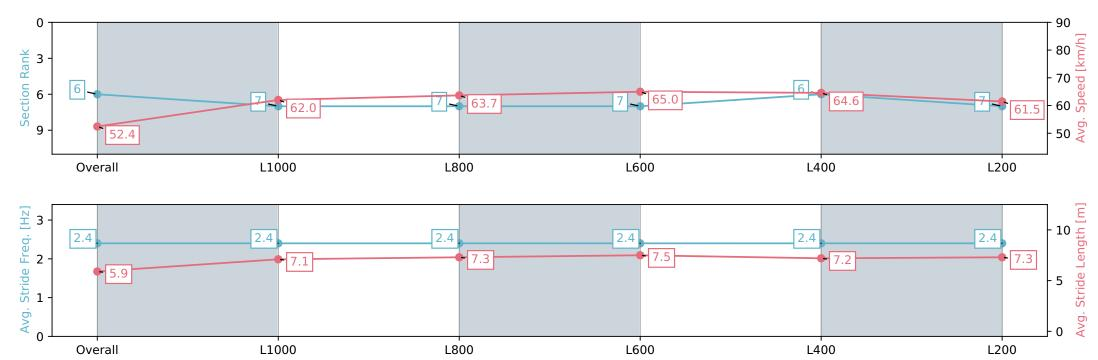
Race 5: Croser Handicap - 1250m

03 February 2024 - 3:22PM

Track Rating: Good 3, Weather: Fine, Rail Position: True



Section	Overall	L1000	L800	L600	L400	L200
Section Times	1:14.70 [6] (0:17.19)	0:57.51 [7] (0:11.71)	0:45.80 [7] (0:11.42)	0:34.38 [7] (0:11.37)	0:23.01 [6] (0:11.30)	0:11.71 [7] (0:11.71)
Average Speed [km/h]	52.4	62.0	63.7	65.0	64.6	61.5
Top Speed [km/h]	67.3	64.1	65.1	66.1	65.4	64.4
Avg. Dist. to Rail [m]	2.6	1.8	3.0	4.5	6.3	8.6
Avg. Stride Freq. [Hz]	2.4	2.4	2.4	2.4	2.4	2.4
Avg. Stride Length [m]	5.9	7.1	7.3	7.5	7.2	7.3



Report Created: Sat 03 February 2024 16:13:17 GMT+11 (Note: Timing is based on positional data)

[] Ranking at each section and finish

-:--- No data available at this section



Horse/Jockey Name	LAPILLI
Finish Rank	7
Fastest Section Time (Section)	0:11.34 (L600)
Top Speed [km/h] (Section)	64.5 (L600)
Race State	Finished



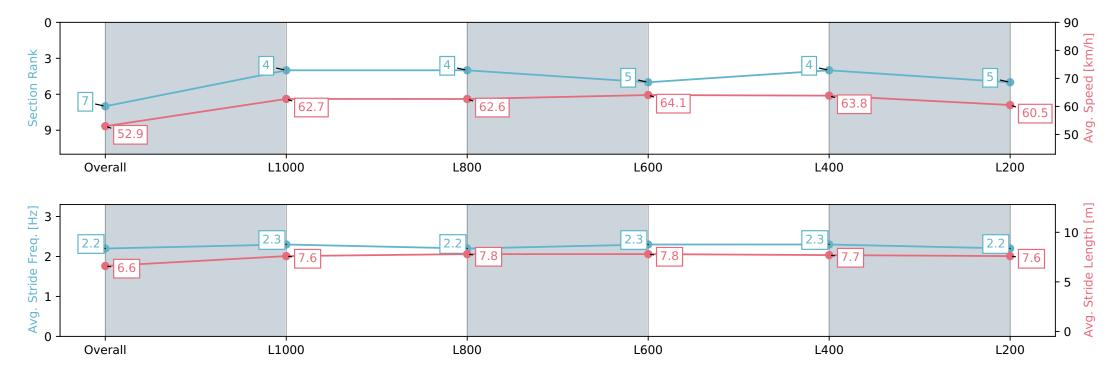
Race 5: Croser Handicap - 1250m

03 February 2024 - 3:22PM

Track Rating: Good 3, Weather: Fine, Rail Position: True



Section	Overall	L1000	L800	L600	L400	L200
Section Times	1:14.72 [7] (0:17.03)	0:57.69 [4] (0:11.56)	0:46.12 [4] (0:11.53)	0:34.59 [5] (0:11.34)	0:23.25 [4] (0:11.36)	0:11.89 [5] (0:11.89)
Average Speed [km/h]	52.9	62.7	62.6	64.1	63.8	60.5
Top Speed [km/h]	63.2	63.5	63.9	64.5	64.5	62.9
Avg. Dist. to Rail [m]	4.3	1.5	1.0	1.7	3.4	5.4
Avg. Stride Freq. [Hz]	2.2	2.3	2.2	2.3	2.3	2.2
Avg. Stride Length [m]	6.6	7.6	7.8	7.8	7.7	7.6



Report Created: Sat 03 February 2024 16:13:19 GMT+11 (Note: Timing is based on positional data)

[] Ranking at each section and finish

-:--.- No data available at this section



Horse/Jockey Name	ENCIPHERING
Finish Rank	8
Fastest Section Time (Section)	0:11.38 (L400)
Top Speed [km/h] (Section)	66.1 (Overall)
Race State	Finished



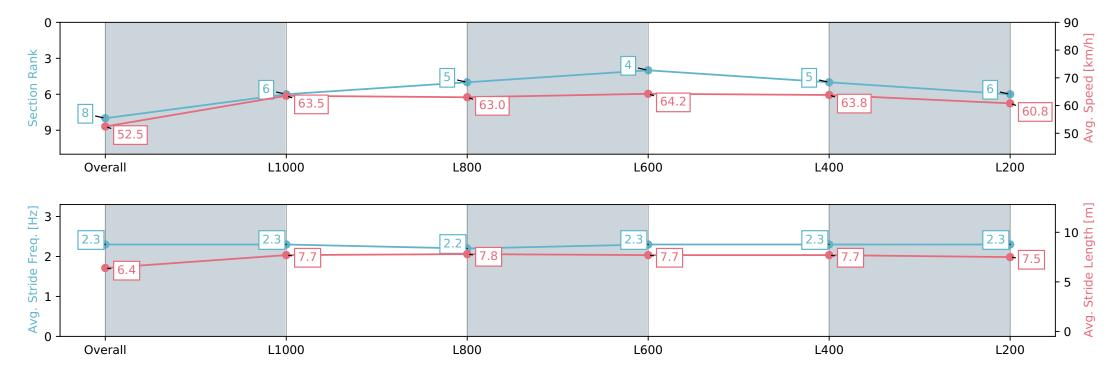
Race 5: Croser Handicap - 1250m

03 February 2024 - 3:22PM

Track Rating: Good 3, Weather: Fine, Rail Position: True



Section	Overall	L1000	L800	L600	L400	L200
Section Times	1:14.73 [8] (0:17.18)	0:57.55 [6] (0:11.45)	0:46.10 [5] (0:11.48)	0:34.62 [4] (0:11.39)	0:23.23 [5] (0:11.38)	0:11.85 [6] (0:11.85)
Average Speed [km/h]	52.5	63.5	63.0	64.2	63.8	60.8
Top Speed [km/h]	66.1	65.6	64.5	65.0	64.7	63.5
Avg. Dist. to Rail [m]	4.4	1.8	2.0	2.7	4.5	6.3
Avg. Stride Freq. [Hz]	2.3	2.3	2.2	2.3	2.3	2.3
Avg. Stride Length [m]	6.4	7.7	7.8	7.7	7.7	7.5



Report Created: Sat 03 February 2024 16:13:22 GMT+11 (Note: Timing is based on positional data)

[] Ranking at each section and finish

-:--- No data available at this section

