

Morphettville Parks SA

Race 4: Thomas Farms Handicap - 1250m

03 February 2024 - 2:47PM

Track Rating: Good 3, Weather: Fine, Rail Position: True



Section Field Time	es						Overall 1:13.47 (0:16.11)	L1000 0:57.36 (0:11.03)	L800 0:46.33 (0:11.18)	L600 0:35.15 (0:11.39)	L400 0:23.76 (0:11.50)	L200 0:12.25 (0:12.25)		
Position	#	Horse/Jockey	Barrier	Top Speed [km/h]	Fastest Section	First 400m							Margin	From Winner [m]
1	7	WILLYBEAFACTOR	2	67.4	0:11.13	0:24.82	1:13.47	0:56.95 [6]	0:45.82 [5]	0:34.52 [6]	0:23.33 [5]	0:12.00 [5]	1:13.47	
		Nichola Yuen		1200-1000	1000-800		(0:16.52)	(0:11.13)	(0:11.30)	(0:11.19)	(0:11.33)	(0:12.00)		
2	2	MIGHTY SAPPHIRE	7	68.1	0:11.02	0:25.13	1:13.51	0:56.67 [8]	0:45.52 [9]	0:34.22 [9]	0:23.20 [7]	0:12.04 [3]	0.3L	+5
		Jacob Opperman		1000-800	600-400		(0:16.84)	(0:11.15)	(0:11.30)	(0:11.02)	(0:11.16)	(0:12.04)		
3	6	COSTLESS	3	68.9	0:11.02	0:24.25	1:13.55	0:57.44 [1]	0:46.42 [1]	0:35.23 [1]	0:23.84 [1]	0:12.34 [1]	0.5L	-5
		Stacey Metcalfe		1200-1000	1000-800		(0:16.11)	(0:11.02)	(0:11.19)	(0:11.39)	(0:11.50)	(0:12.34)		
4	3	POMPEII EMPIRE	9	69.0	0:11.04	0:24.44	1:13.60	0:57.37 [2]	0:46.33 [2]	0:35.11 [2]	0:23.86 [2]	0:12.39 [2]	0.8L	-4
		Jake Toeroek		1200-1000	1000-800		(0:16.23)	(0:11.04)	(0:11.22)	(0:11.25)	(0:11.47)	(0:12.39)		
5	9	FOSTER STREET	4	68.0	0:10.99	0:25.07	1:13.77	0:56.90 [9]	0:45.91 [7]	0:34.84 [5]	0:23.60 [6]	0:12.30 [4]	1.9L	-5
		Jason Holder		1000-800	1000-800		(0:16.87)	(0:10.99)	(0:11.07)	(0:11.24)	(0:11.30)	(0:12.30)		
6	4	VERBOSITY	5	67.7	0:11.17	0:25.15	1:13.81	0:57.01 [7]	0:45.84 [8]	0:34.60 [8]	0:23.40 [9]	0:12.05 [7]	2.1L	-1
		Todd Pannell		1200-1000	1000-800		(0:16.80)	(0:11.17)	(0:11.24)	(0:11.20)	(0:11.35)	(0:12.05)		
7	1	IMPOSSIBLE ACTION	6	67.0	0:11.25	0:24.96	1:13.98	0:57.46 [5]	0:46.21 [6]	0:34.88 [7]	0:23.62 [8]	0:12.15 [9]	3.2L	+3
		Ben Price		1200-1000	1000-800		(0:16.52)	(0:11.25)	(0:11.33)	(0:11.26)	(0:11.47)	(0:12.15)		
8	5	CLASSY BANNER	1	67.6	0:11.02	0:24.63	1:13.99	0:57.52 [4]	0:46.50 [3]	0:35.28 [3]	0:23.93 [3]	0:12.44 [6]	3.3L	-6
		Kayla Crowther		1200-1000	1000-800		(0:16.47)	(0:11.02)	(0:11.22)	(0:11.35)	(0:11.49)	(0:12.44)		
9	8	YABADABADOO	8	66.6	0:11.16	0:24.71	1:14.25	0:57.82 [3]	0:46.66 [4]	0:35.48 [4]	0:24.16 [4]	0:12.44 [8]	4.9L	-2
		Callan Murray		1200-1000	1000-800		(0:16.43)	(0:11.16)	(0:11.18)	(0:11.32)	(0:11.72)	(0:12.44)		

Report Created: Sat 03 February 2024 15:56:53 GMT+11 (Note: Timing is based on positional data)

[] Position in running at each section and finish

No data available

No data available at this section

Saddle cloth number





Horse/Jockey Name	WILLYBEAFACTOR
Finish Rank	1
Fastest Section Time (Section)	0:11.13 (L1000)
Top Speed [km/h] (Section)	67.4 (Overall)
Race State	Finished



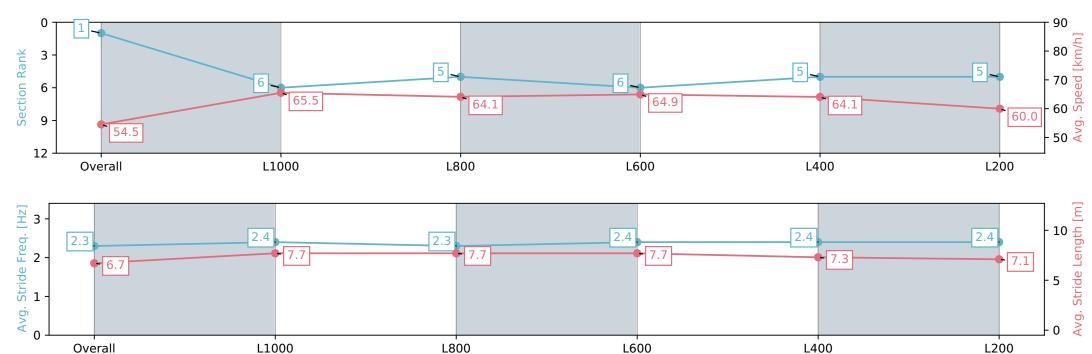
Race 4: Thomas Farms Handicap - 1250m

03 February 2024 - 2:47PM

Track Rating: Good 3, Weather: Fine, Rail Position: True



Section	Overall	L1000	L800	L600	L400	L200
Section Times	1:13.47 [1] (0:16.52)	0:56.95 [6] (0:11.13)	0:45.82 [5] (0:11.30)	0:34.52 [6] (0:11.19)	0:23.33 [5] (0:11.33)	0:12.00 [5] (0:12.00)
Average Speed [km/h]	54.5	65.5	64.1	64.9	64.1	60.0
Top Speed [km/h]	67.4	67.3	65.6	66.1	65.5	63.2
Avg. Dist. to Rail [m]	3.3	2.5	2.3	1.9	4.1	6.1
Avg. Stride Freq. [Hz]	2.3	2.4	2.3	2.4	2.4	2.4
Avg. Stride Length [m]	6.7	7.7	7.7	7.7	7.3	7.1



Report Created: Sat 03 February 2024 15:56:56 GMT+11 (Note: Timing is based on positional data)

[] Ranking at each section and finish

:--.- No data available at this section



Horse/Jockey Name	MIGHTY SAPPHIRE
Finish Rank	2
Fastest Section Time (Section)	0:11.02 (L600)
Top Speed [km/h] (Section)	68.1 (L1000)
Race State	Finished



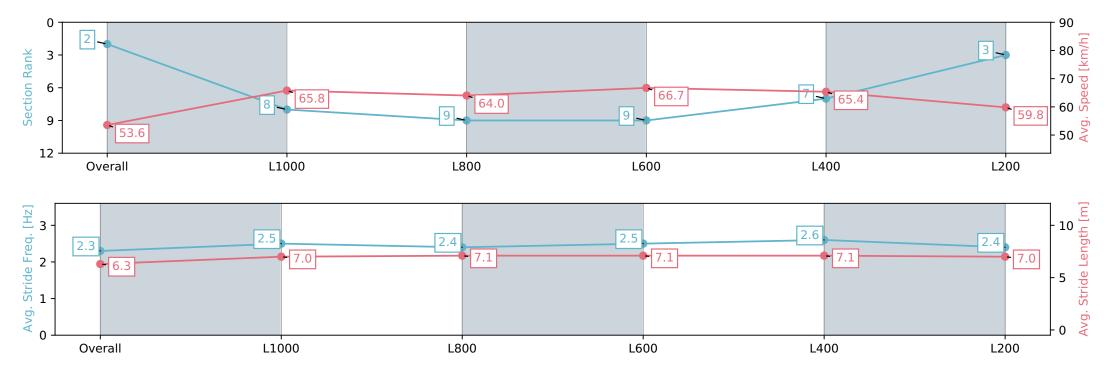
Race 4: Thomas Farms Handicap - 1250m

03 February 2024 - 2:47PM

Track Rating: Good 3, Weather: Fine, Rail Position: True



Section	Overall	L1000	L800	L600	L400	L200
Section Times	1:13.51 [2] (0:16.84)	0:56.67 [8] (0:11.15)	0:45.52 [9] (0:11.30)	0:34.22 [9] (0:11.02)	0:23.20 [7] (0:11.16)	0:12.04 [3] (0:12.04)
Average Speed [km/h]	53.6	65.8	64.0	66.7	65.4	59.8
Top Speed [km/h]	68.1	68.1	65.9	67.4	66.5	64.6
Avg. Dist. to Rail [m]	5.4	3.4	2.9	3.7	6.4	7.9
Avg. Stride Freq. [Hz]	2.3	2.5	2.4	2.5	2.6	2.4
Avg. Stride Length [m]	6.3	7.0	7.1	7.1	7.1	7.0



Report Created: Sat 03 February 2024 15:56:59 GMT+11 (Note: Timing is based on positional data)

[] Ranking at each section and finish

:--.- No data available at this section



Horse/Jockey Name	COSTLESS
Finish Rank	3
Fastest Section Time (Section)	0:11.02 (L1000)
Top Speed [km/h] (Section)	68.9 (Overall)
Race State	Finished



Race 4: Thomas Farms Handicap - 1250m

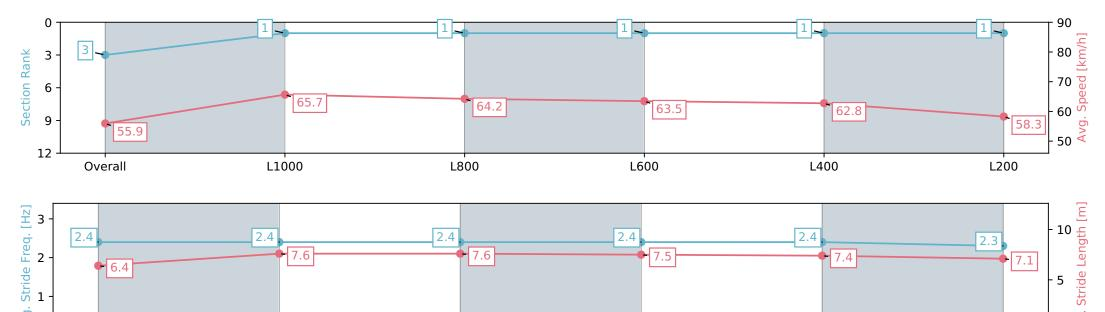
03 February 2024 - 2:47PM

Track Rating: Good 3, Weather: Fine, Rail Position: True

L400



Section	Overall	L1000	L800	L600	L400	L200
Section Times	1:13.55 [3] (0:16.11)	0:57.44 [1] (0:11.02)	0:46.42 [1] (0:11.19)	0:35.23 [1] (0:11.39)	0:23.84 [1] (0:11.50)	0:12.34 [1] (0:12.34)
Average Speed [km/h]	55.9	65.7	64.2	63.5	62.8	58.3
Top Speed [km/h]	68.9	68.7	65.2	64.1	63.8	61.3
Avg. Dist. to Rail [m]	3.5	0.8	0.3	0.6	1.8	4.6
Avg. Stride Freq. [Hz]	2.4	2.4	2.4	2.4	2.4	2.3
Avg. Stride Length [m]	6.4	7.6	7.6	7.5	7.4	7.1



L600

L800



L1000

[] Ranking at each section and finish

:--.- No data available at this section

Overall

NA No data available

Avg.



Avg.

L200

Horse/Jockey Name	POMPEII EMPIRE
Finish Rank	4
Fastest Section Time (Section)	0:11.04 (L1000)
Top Speed [km/h] (Section)	69.0 (Overall)
Race State	Finished



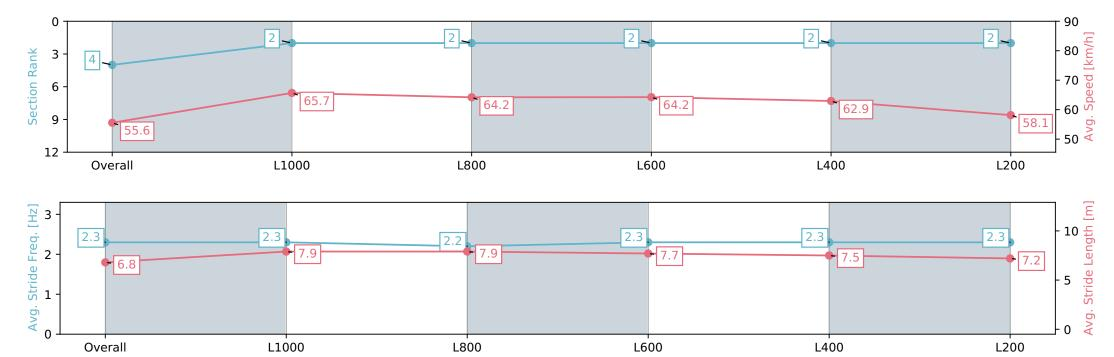
Race 4: Thomas Farms Handicap - 1250m

03 February 2024 - 2:47PM

Track Rating: Good 3, Weather: Fine, Rail Position: True



Section	Overall	L1000	L800	L600	L400	L200
Section Times	1:13.60 [4] (0:16.23)	0:57.37 [2] (0:11.04)	0:46.33 [2] (0:11.22)	0:35.11 [2] (0:11.25)	0:23.86 [2] (0:11.47)	0:12.39 [2] (0:12.39)
Average Speed [km/h]	55.6	65.7	64.2	64.2	62.9	58.1
Top Speed [km/h]	69.0	68.3	65.1	64.8	64.5	60.7
Avg. Dist. to Rail [m]	6.8	1.4	0.9	0.6	2.3	5.1
Avg. Stride Freq. [Hz]	2.3	2.3	2.2	2.3	2.3	2.3
Avg. Stride Length [m]	6.8	7.9	7.9	7.7	7.5	7.2



Report Created: Sat 03 February 2024 15:57:05 GMT+11 (Note: Timing is based on positional data)

[] Ranking at each section and finish

:--.- No data available at this section



Horse/Jockey Name	FOSTER STREET
Finish Rank	5
Fastest Section Time (Section)	0:10.99 (L1000)
Top Speed [km/h] (Section)	68.0 (L1000)
Race State	Finished



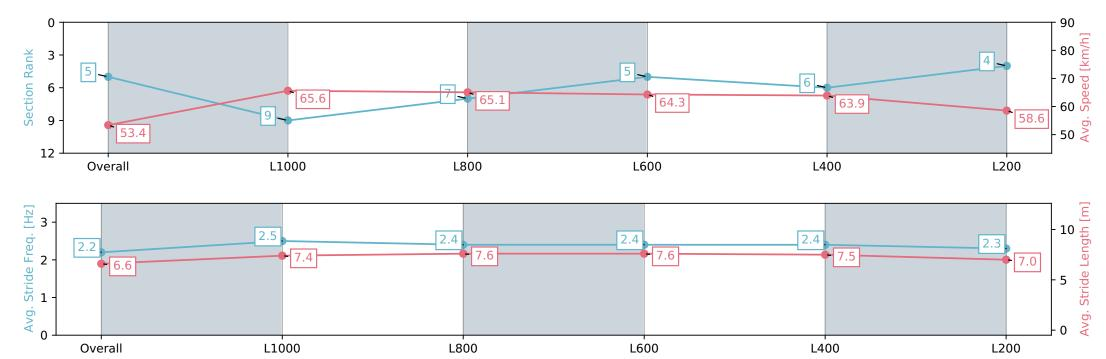
Race 4: Thomas Farms Handicap - 1250m

03 February 2024 - 2:47PM

Track Rating: Good 3, Weather: Fine, Rail Position: True



Section	Overall	L1000	L800	L600	L400	L200
Section Times	1:13.77 [5] (0:16.87)	0:56.90 [9] (0:10.99)	0:45.91 [7] (0:11.07)	0:34.84 [5] (0:11.24)	0:23.60 [6] (0:11.30)	0:12.30 [4] (0:12.30)
Average Speed [km/h]	53.4	65.6	65.1	64.3	63.9	58.6
Top Speed [km/h]	67.9	68.0	65.8	64.9	65.3	63.1
Avg. Dist. to Rail [m]	2.3	0.7	0.2	0.9	1.0	1.6
Avg. Stride Freq. [Hz]	2.2	2.5	2.4	2.4	2.4	2.3
Avg. Stride Length [m]	6.6	7.4	7.6	7.6	7.5	7.0



Report Created: Sat 03 February 2024 15:57:08 GMT+11 (Note: Timing is based on positional data)

[] Ranking at each section and finish

:--.- No data available at this section



Horse/Jockey Name	VERBOSITY
Finish Rank	6
Fastest Section Time (Section)	0:11.17 (L1000)
Top Speed [km/h] (Section)	67.7 (Overall)
Race State	Finished



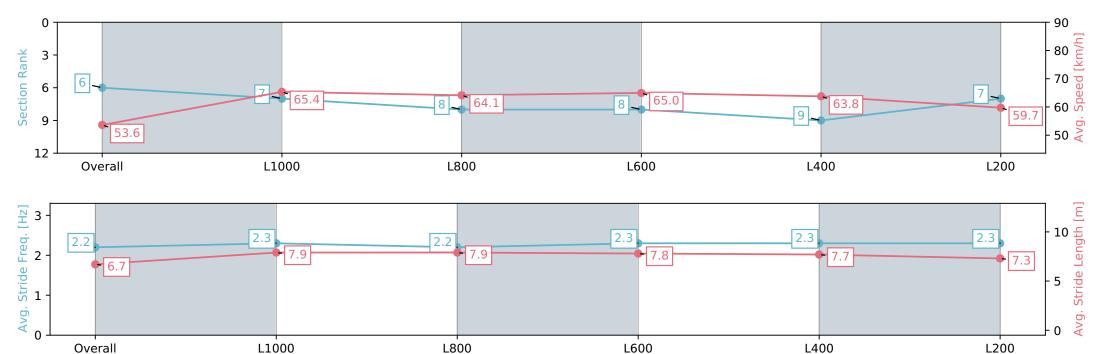
Race 4: Thomas Farms Handicap - 1250m

03 February 2024 - 2:47PM





Section	Overall	L1000	L800	L600	L400	L200
Section Times	1:13.81 [6] (0:16.80)	0:57.01 [7] (0:11.17)	0:45.84 [8] (0:11.24)	0:34.60 [8] (0:11.20)	0:23.40 [9] (0:11.35)	0:12.05 [7] (0:12.05)
Average Speed [km/h]	53.6	65.4	64.1	65.0	63.8	59.7
Top Speed [km/h]	67.7	67.6	65.0	65.5	65.0	62.7
Avg. Dist. to Rail [m]	4.3	2.4	1.1	1.6	4.0	7.9
Avg. Stride Freq. [Hz]	2.2	2.3	2.2	2.3	2.3	2.3
Avg. Stride Length [m]	6.7	7.9	7.9	7.8	7.7	7.3



Report Created: Sat 03 February 2024 15:57:11 GMT+11 (Note: Timing is based on positional data)

[] Ranking at each section and finish

-:--.- No data available at this section



Horse/Jockey Name	IMPOSSIBLE ACTION
Finish Rank	7
Fastest Section Time (Section)	0:11.25 (L1000)
Top Speed [km/h] (Section)	67.0 (Overall)
Race State	Finished



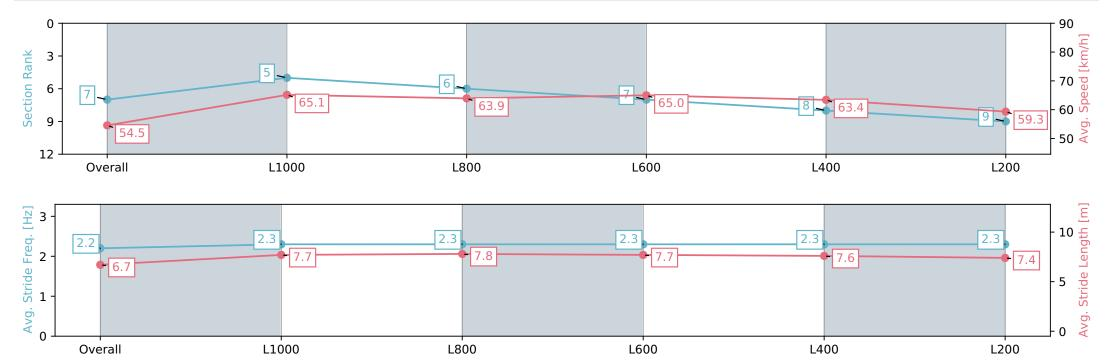
Race 4: Thomas Farms Handicap - 1250m

03 February 2024 - 2:47PM

Track Rating: Good 3, Weather: Fine, Rail Position: True



Section	Overall	L1000	L800	L600	L400	L200
Section Times	1:13.98 [7] (0:16.52)	0:57.46 [5] (0:11.25)	0:46.21 [6] (0:11.33)	0:34.88 [7] (0:11.26)	0:23.62 [8] (0:11.47)	0:12.15 [9] (0:12.15)
Average Speed [km/h]	54.5	65.1	63.9	65.0	63.4	59.3
Top Speed [km/h]	67.0	65.9	64.8	65.3	64.5	63.1
Avg. Dist. to Rail [m]	4.7	3.2	2.8	3.0	5.4	8.8
Avg. Stride Freq. [Hz]	2.2	2.3	2.3	2.3	2.3	2.3
Avg. Stride Length [m]	6.7	7.7	7.8	7.7	7.6	7.4



Report Created: Sat 03 February 2024 15:57:13 GMT+11 (Note: Timing is based on positional data)

[] Ranking at each section and finish

:--.- No data available at this section



Horse/Jockey Name	CLASSY BANNER
Finish Rank	8
Fastest Section Time (Section)	0:11.02 (L1000)
Top Speed [km/h] (Section)	67.6 (Overall)
Race State	Finished



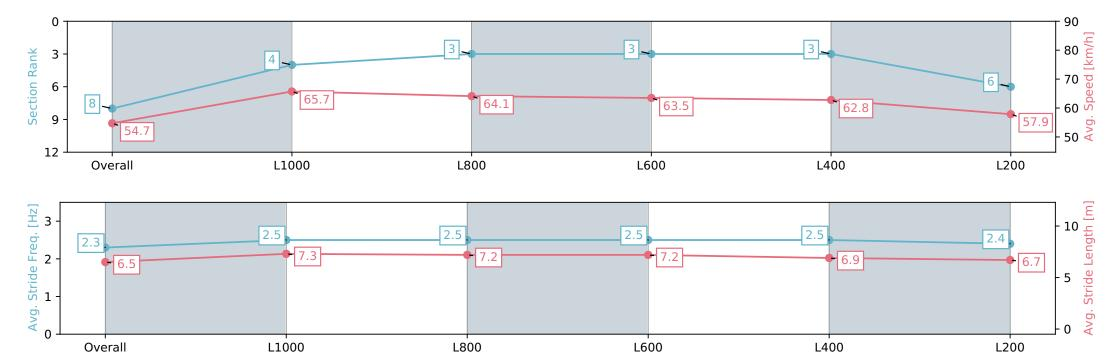
Race 4: Thomas Farms Handicap - 1250m

03 February 2024 - 2:47PM





Section	Overall	L1000	L800	L600	L400	L200
Section Times	1:13.99 [8] (0:16.47)	0:57.52 [4] (0:11.02)	0:46.50 [3] (0:11.22)	0:35.28 [3] (0:11.35)	0:23.93 [3] (0:11.49)	0:12.44 [6] (0:12.44)
Average Speed [km/h]	54.7	65.7	64.1	63.5	62.8	57.9
Top Speed [km/h]	67.6	67.3	64.6	64.1	64.8	61.1
Avg. Dist. to Rail [m]	2.1	1.1	0.3	0.4	2.4	4.7
Avg. Stride Freq. [Hz]	2.3	2.5	2.5	2.5	2.5	2.4
Avg. Stride Length [m]	6.5	7.3	7.2	7.2	6.9	6.7



Report Created: Sat 03 February 2024 15:57:16 GMT+11 (Note: Timing is based on positional data)

[] Ranking at each section and finish

-:--- No data available at this section



Horse/Jockey Name	YABADABADOO
Finish Rank	9
Fastest Section Time (Section)	0:11.16 (L1000)
Top Speed [km/h] (Section)	66.6 (Overall)
Race State	Finished



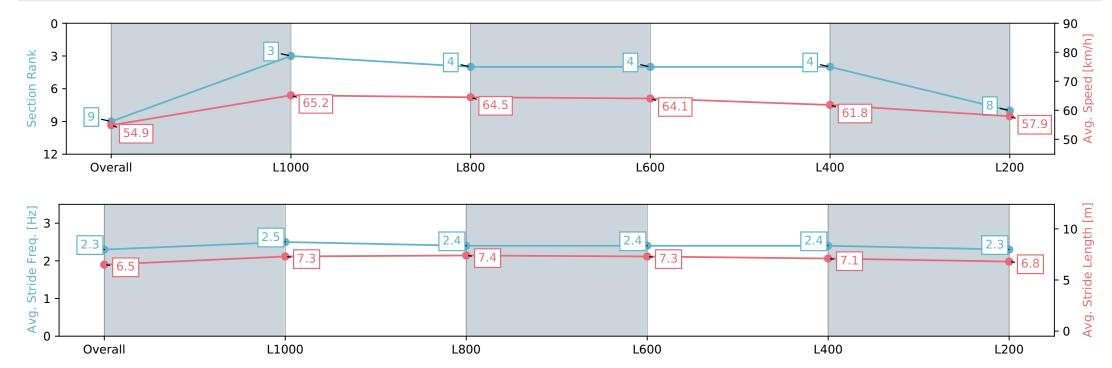
Race 4: Thomas Farms Handicap - 1250m

03 February 2024 - 2:47PM





Section	Overall	L1000	L800	L600	L400	L200
Section Times	1:14.25 [9] (0:16.43)	0:57.82 [3] (0:11.16)	0:46.66 [4] (0:11.18)	0:35.48 [4] (0:11.32)	0:24.16 [4] (0:11.72)	0:12.44 [8] (0:12.44)
Average Speed [km/h]	54.9	65.2	64.5	64.1	61.8	57.9
Top Speed [km/h]	66.6	66.4	65.8	64.9	63.6	61.6
Avg. Dist. to Rail [m]	6.1	2.0	0.8	1.3	4.5	6.9
Avg. Stride Freq. [Hz]	2.3	2.5	2.4	2.4	2.4	2.3
Avg. Stride Length [m]	6.5	7.3	7.4	7.3	7.1	6.8



Report Created: Sat 03 February 2024 15:57:19 GMT+11 (Note: Timing is based on positional data)

[] Ranking at each section and finish

:--.- No data available at this section

