

Morphettville SA Race 8: Quayclean Handicap - 1050m

27 January 2024 - 4:03PM

Track Rating: Good 4, Weather: Fine, Rail Position: True

Section Field Tim	es						Overall 1:01.77 (0:05.32)	L1000 0:56.45 (0:10.69)	L800 0:45.76 (0:10.31)	L600 0:35.45 (0:10.91)	L400 0:24.54 (0:11.67)	L200 0:12.86 (0:12.86)		
Position	#	Horse/Jockey	Barrier	Top Speed [km/h]	Fastest Section	First 400m							Margin	From Winner [m]
1	13	STORM VOYAGER	1	69.9	0:05.42	0:24.09	1:01.77	0:56.35 [3]	0:45.48 [7]	0:35.03 [5]	0:23.98 [5]	0:12.47 [3]	1:01.77	
		Alana Livesey		600-400	1000-800		(0:05.42)	(0:10.87)	(0:10.45)	(0:11.05)	(0:11.51)	(0:12.47)		
2	10	WILLASTON	10	70.0	0:05.56	0:24.40	1:01.79	0:56.23 [10]	0:45.26 [11]	0:34.67 [11]	0:23.69 [11]	0:12.28 [9]	0.1L	+5
		Jason Holder		600-400	1000-800		(0:05.56)	(0:10.97)	(0:10.59)	(0:10.98)	(0:11.41)	(0:12.28)		
3	2	THE MAGISTRATE	6	71.3	0:05.59	0:24.08	1:01.80	0:56.21 [11]	0:45.54 [6]	0:34.97 [7]	0:23.89 [7]	0:12.43 [7]	0.2L	+6
		Rochelle Milnes		800-600	1000-800		(0:05.59)	(0:10.67)	(0:10.56)	(0:11.08)	(0:11.46)	(0:12.43)		
4	9	WALLY WEST	2	69.8	0:05.46	0:24.27	1:01.97	0:56.51 [6]	0:45.54 [10]	0:34.90 [10]	0:23.90 [9]	0:12.49 [8]	1.3L	+3
	1	Dom Tourneur	1	800-600	1000-800		(0:05.46)	(0:10.97)	(0:10.64)	(0:11.00)	(0:11.41)	(0:12.49)		
5	1	LUNAR HERO	11	71.5	0:05.32	0:23.60	1:01.99	0:56.67 [1]	0:45.99 [1]	0:35.67 [1]	0:24.76 [1]	0:13.09 [1]	1.5L	-2
		Margaret Collett		600-400	1000-800		(0:05.32)	(0:10.68)	(0:10.32)	(0:10.91)	(0:11.67)	(0:13.09)		
6	8	LIMITED RISK	7	70.0	0:05.48	0:24.19	1:02.12	0:56.64 [8]	0:45.77 [9]	0:35.15 [9]	0:24.19 [8]	0:12.76 [6]	2.3L	+5
		Kayla Crowther		800-600	1000-800		(0:05.48)	(0:10.87)	(0:10.62)	(0:10.96)	(0:11.43)	(0:12.76)		
7	11	MISS SUBTLY	13	71.4	0:05.34	0:23.94	1:02.24	0:56.90 [2]	0:46.05 [4]	0:35.61 [3]	0:24.59 [3]	0:12.90 [4]	3.0L	+6
		Teagan Voorham		600-400	1000-800		(0:05.34)	(0:10.85)	(0:10.44)	(0:11.02)	(0:11.69)	(0:12.90)		
8	6	RUSHAWAY LAD	5	69.6	0:05.52	0:24.42	1:02.27	0:56.75 [9]	0:45.71 [12]	0:35.13 [12]	0:24.14 [12]	0:12.71 [10]	3.3L	+4
		Lachlan Neindorf		600-400	1000-800		(0:05.52)	(0:11.04)	(0:10.57)	(0:10.99)	(0:11.43)	(0:12.71)		
9	12	PRANCE 'N' DANCE	4	70.7	0:05.43	0:23.93	1:02.51	0:57.08 [4]	0:46.30 [5]	0:35.87 [4]	0:24.90 [2]	0:13.21 [2]	4.8L	+3
		Sophie Logan		600-400	1000-800		(0:05.43)	(0:10.78)	(0:10.43)	(0:10.97)	(0:11.69)	(0:13.21)		
10	3	FRANCINE	9	70.8	0:05.44	0:23.85	1:02.51	0:57.07 [5]	0:46.46 [2]	0:35.91 [2]	0:24.82 [4]	0:13.16 [5]	4.8L	+1
		Jacob Opperman		800-600	1000-800		(0:05.44)	(0:10.61)	(0:10.55)	(0:11.09)	(0:11.66)	(0:13.16)		

Scratched: Lope De Wolf (#7)

Report Created: Sat 27 January 2024 18:37:06 GMT+11 (Note: Timing is based on positional data)

[] Position in running at each section and finish #

-:--- No data available at this section

NA No data available

Background shading for fastest section

Saddle cloth number



Page 1/14



Morphettville SA Race 8: Quayclean Handicap - 1050m

27 January 2024 - 4:03PM

Track Rating: Good 4, Weather: Fine, Rail Position: True

Section Field Tir							Overall 1:01.77 (0:05.32)	L1000 0:56.45 (0:10.69)	L800 0:45.76 (0:10.31)	L600 0:35.45 (0:10.91)	L400 0:24.54 (0:11.67)	L200 0:12.86 (0:12.86)		
Positio	า #	Horse/Jockey	Barrier	Top Speed [km/h]	Fastest Section	First 400m							Margin	From Winner [m]
11	4	I'M A LEGEND	3	70.6	0:05.48	0:24.02	1:02.69	0:57.21 [7]	0:46.53 [3]	0:35.82 [8]	0:24.61 [10]	0:12.86 [12]	6.0L	+3
		Nichola Yuen		800-600	1000-800		(0:05.48)	(0:10.68)	(0:10.71)	(0:11.21)	(0:11.75)	(0:12.86)		
12	5	SABERMETRIC	12	71.8	0:05.65	0:24.02	1:02.97	0:57.32 [12]	0:46.63 [8]	0:36.18 [6]	0:25.16 [6]	0:13.34 [11]	7.9L	+2
		Jake Toeroek		600-400	1000-800		(0:05.65)	(0:10.69)	(0:10.45)	(0:11.02)	(0:11.82)	(0:13.34)		

Scratched: Lope De Wolf (#7)

Report Created: Sat 27 January 2024 18:37:06 GMT+11 (Note: Timing is based on positional data)

[] Position in running at each section and finish #

-:--- No data available at this section

NA No data available

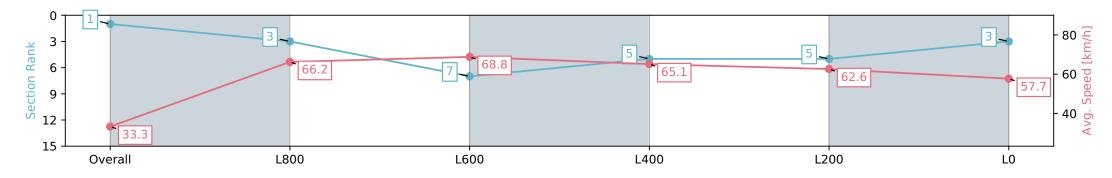
Background shading for fastest section

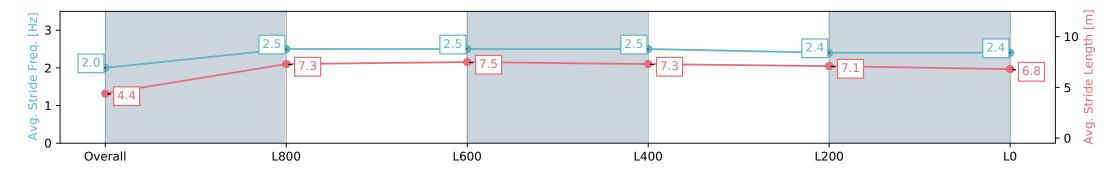
Saddle cloth number





Horse/Jockey Name	STOR	M VOYAGER		Morphe	ettville SA - Professional		
Finish Rank	1			-	uayclean Handicap - 1050m		
Fastest Section Time (Section)	0:05.42	0:05.42 (Overall)		-			
Top Speed [km/h] (Section)	69.9 (L	69.9 (L800)		27 January 2024 - 4:03PM		Morphettville	
Race State	Finish	ed		Track Rating: Good 4, Weather: Fine, Rail Position: True			
Section	Overall	L1000	L800	L600	L400	L200	
Section Times	1:01.77 [1] (0:05.42)	0:56.35 [3] (0:10.87)	0:45.48 [7] (0:10.45)	0:35.03 [5] (0:11.05)	0:23.98 [5] (0:11.51)	0:12.47 [3] (0:12.47)	
Average Speed [km/h]	33.3	66.2	68.8	65.1	62.6	57.7	
Top Speed [km/h]	56.6	69.8	69.9	67.3	64.9	62.5	
Avg. Dist. to Rail [m]	1.9	1.3	0.3	0.4	2.2	2.8	
Avg. Stride Freq. [Hz]	2.0	2.5	2.5	2.5	2.4	2.4	
Avg. Stride Length [m]	4.4	7.3	7.5	7.3	7.1	6.8	





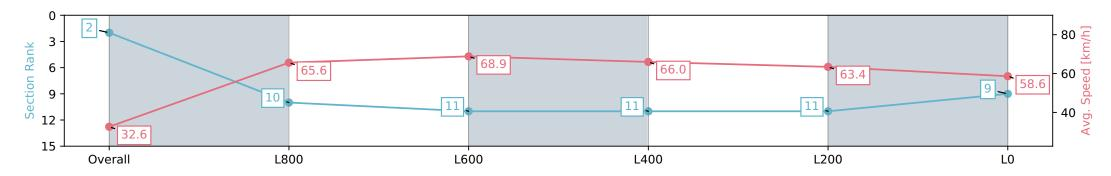
Report Created: Sat 27 January 2024 18:37:09 GMT+11 (Note: Timing is based on positional data)

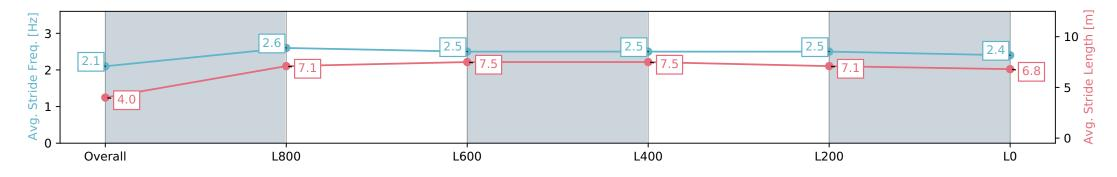
[] Ranking at each section and finish

-:--- No data available at this section



Horse/Jockey Name	WILLA	STON		Morphe	ettville SA - Professional		
Finish Rank	2			-) Duayclean Handicap - 1050m		
Fastest Section Time (Section)	0:05.5	6 (Overall)	The second s				
Top Speed [km/h] (Section)	70.0 (L	_800)	RACINGSA		27 January 2024 - 4:03PM		
Race State	Finish	ed		Track Rating: Good 4, Weather: Fine, Rail Position: True			
Section	Overall	L1000	L800	L600	L400	L200	
Section Times	1:01.79 [2] (0:05.56)	0:56.23 [10] (0:10.97)	0:45.26 [11] (0:10.59)	0:34.67 [11] (0:10.98)	0:23.69 [11] (0:11.41)	0:12.28 [9] (0:12.28)	
Average Speed [km/h]	32.6	65.6	68.9	66.0	63.4	58.6	
Top Speed [km/h]	56.0	69.7	70.0	68.6	64.8	61.0	
Avg. Dist. to Rail [m]	8.7	6.0	3.1	1.5	4.9	7.8	
Avg. Stride Freq. [Hz]	2.1	2.6	2.5	2.5	2.5	2.4	
Avg. Stride Length [m]	4.0	7.1	7.5	7.5	7.1	6.8	





Report Created: Sat 27 January 2024 18:37:12 GMT+11 (Note: Timing is based on positional data)

[] Ranking at each section and finish

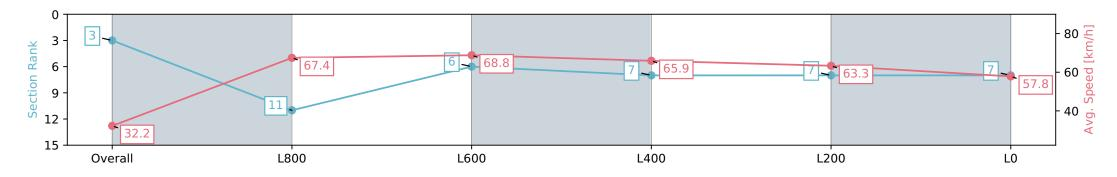
-:--- No data available at this section

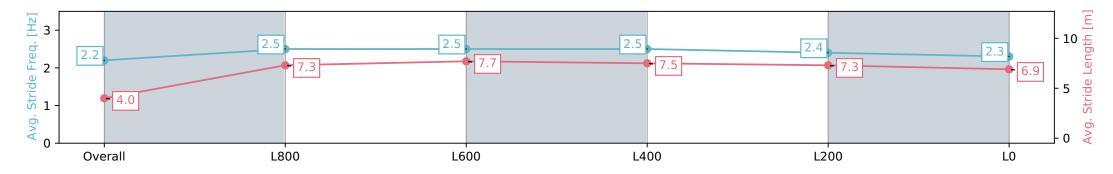
NA No data available



Page 4/14

· · · · · · · · · · · · · · · · · · ·		IAGISTRATE		Morphe			
Finish Rank	3			-	uayclean Handicap - 1050m		
Fastest Section Time (Section)	0:05.5	0:05.59 (Overall)		-			
Top Speed [km/h] (Section)	71.3 (L	.1000)	RACINGSA	27 January 2024 - 4:03PM Track Rating: Good 4, Weather: Fine, Rail Position: True		Morphettville	
Race State	Finish	ed					
Section	Overall	L1000	L800	L600	L400	L200	
Section Times	1:01.80 [3] (0:05.59)	0:56.21 [11] (0:10.67)	0:45.54 [6] (0:10.56)	0:34.97 [7] (0:11.08)	0:23.89 [7] (0:11.46)	0:12.43 [7] (0:12.43)	
Average Speed [km/h]	32.2	67.4	68.8	65.9	63.3	57.8	
Top Speed [km/h]	56.9	71.3	71.0	67.9	64.4	62.5	
Avg. Dist. to Rail [m]	6.5	4.3	2.7	2.9	5.2	6.8	
Avg. Stride Freq. [Hz]	2.2	2.5	2.5	2.5	2.4	2.3	
Avg. Stride Length [m]	4.0	7.3	7.7	7.5	7.3	6.9	





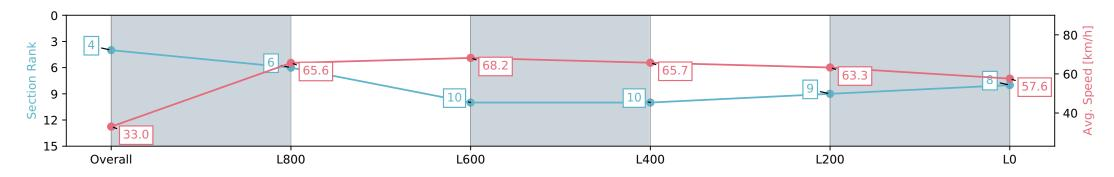
Report Created: Sat 27 January 2024 18:37:14 GMT+11 (Note: Timing is based on positional data)

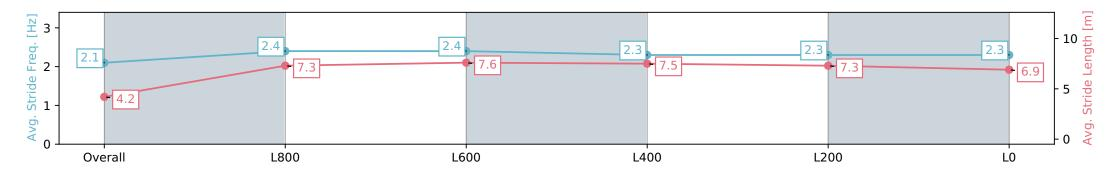
[] Ranking at each section and finish

-:--- No data available at this section



Horse/Jockey Name	-			Morphe	ettville SA - Professional		
Finish Rank	4			-) Duayclean Handicap - 1050m		
Fastest Section Time (Section)	0:05.4	6 (Overall)	The second s			Morphettville	
Top Speed [km/h] (Section)	69.8 (L	.1000)	RACINGSA		27 January 2024 - 4:03PM		
Race State	Finish	Finished		Track Rating: Good 4, Weather: Fine, Rail Position: True		-	
Section	Overall	L1000	L800	L600	L400	L200	
Section Times	1:01.97 [4] (0:05.46)	0:56.51 [6] (0:10.97)	0:45.54 [10] (0:10.64)	0:34.90 [10] (0:11.00)	0:23.90 [9] (0:11.41)	0:12.49 [8] (0:12.49)	
Average Speed [km/h]	33.0	65.6	68.2	65.7	63.3	57.6	
Top Speed [km/h]	55.3	69.8	69.7	67.7	64.2	61.4	
Avg. Dist. to Rail [m]	3.3	3.0	1.9	1.0	1.4	4.1	
Avg. Stride Freq. [Hz]	2.1	2.4	2.4	2.3	2.3	2.3	
Avg. Stride Length [m]	4.2	7.3	7.6	7.5	7.3	6.9	





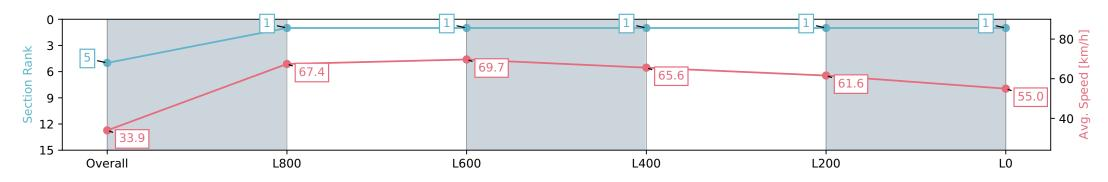
Report Created: Sat 27 January 2024 18:37:17 GMT+11 (Note: Timing is based on positional data)

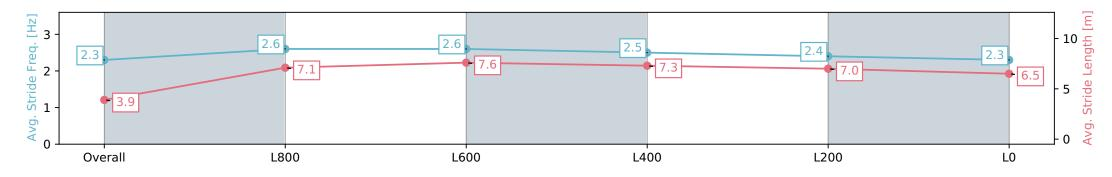
[] Ranking at each section and finish

-:--- No data available at this section



Horse/Jockey Name	LUNA	RHERO		Morph	ettville SA - Professional	
Finish Rank	5			Race 8: (Quayclean Handicap - 1050m	
Fastest Section Time (Section)	0:05.32	0:05.32 (Overall)				
Top Speed [km/h] (Section)	71.5 (L	.800)	RACINGSA	27 January 2024 - 4:03PM		Morphettville
Race State	Finish	ed		Track Rating: Go		
Section	Overall	L1000	L800	L600	L400	L200
Section Times	1:01.99 [5] (0:05.32)	0:56.67 [1] (0:10.68)	0:45.99 [1] (0:10.32)	0:35.67 [1] (0:10.91)	0:24.76 [1] (0:11.67)	0:13.09 [1] (0:13.09)
Average Speed [km/h]	33.9	67.4	69.7	65.6	61.6	55.0
Top Speed [km/h]	58.2	71.5	71.5	67.9	63.4	59.0
Avg. Dist. to Rail [m]	9.3	6.4	1.0	1.3	0.2	0.4
Avg. Stride Freq. [Hz]	2.3	2.6	2.6	2.5	2.4	2.3
Avg. Stride Length [m]	3.9	7.1	7.6	7.3	7.0	6.5





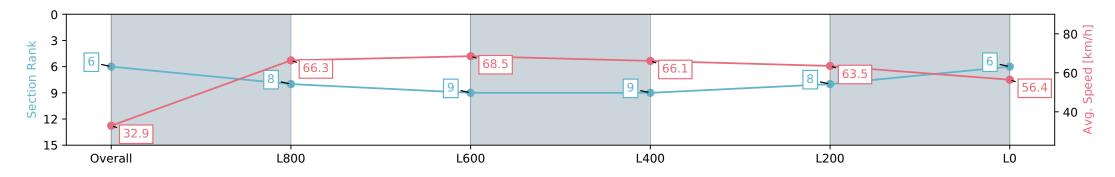
Report Created: Sat 27 January 2024 18:37:19 GMT+11 (Note: Timing is based on positional data)

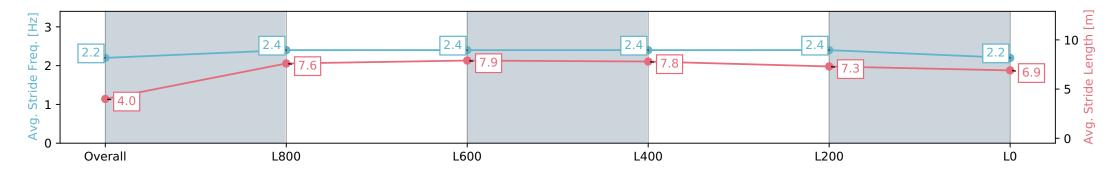
[] Ranking at each section and finish

-:--- No data available at this section



Horse/Jockey Name	LIMITE	ED RISK		Morphe	ettville SA - Professional	
Finish Rank	6			-	Quayclean Handicap - 1050m	
Fastest Section Time (Section)	0:05.4	8 (Overall)	m to			
Top Speed [km/h] (Section)	70.0 (L	.1000)	RACINGSA	27 January 2024 - 4:03PM Track Rating: Good 4, Weather: Fine, Rail Position: True		Morphettville
Race State	Finish	ed		Track Rating: Go		
Section	Overall	L1000	L800	L600	L400	L200
Section Times	1:02.12 [6] (0:05.48)	0:56.64 [8] (0:10.87)	0:45.77 [9] (0:10.62)	0:35.15 [9] (0:10.96)	0:24.19 [8] (0:11.43)	0:12.76 [6] (0:12.76)
Average Speed [km/h]	32.9	66.3	68.5	66.1	63.5	56.4
Top Speed [km/h]	59.3	70.0	69.5	68.4	64.6	61.1
Avg. Dist. to Rail [m]	8.1	5.7	2.9	1.7	5.3	7.4
Avg. Stride Freq. [Hz]	2.2	2.4	2.4	2.4	2.4	2.2
Avg. Stride Length [m]	4.0	7.6	7.9	7.8	7.3	6.9





Report Created: Sat 27 January 2024 18:37:22 GMT+11 (Note: Timing is based on positional data)

[] Ranking at each section and finish

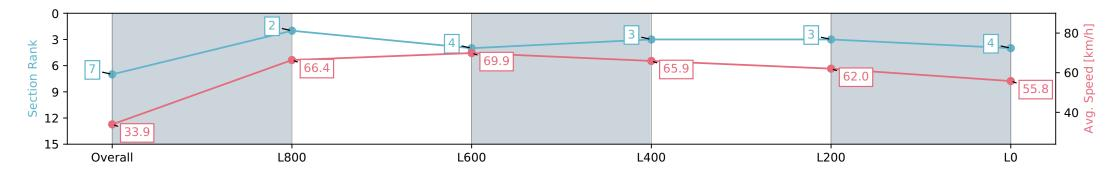
-:--- No data available at this section

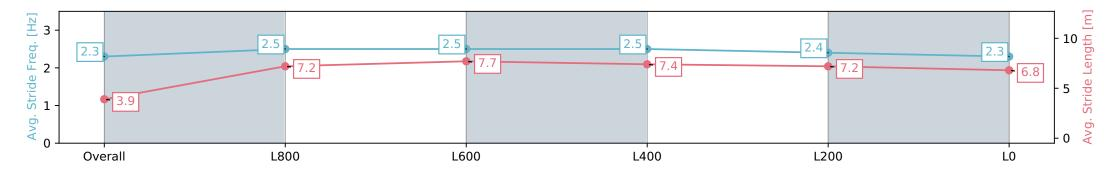
NA No data available



Page 8/14

Horse/Jockey Name	MISS	SUBTLY		Morph	ettville SA - Professional		
Finish Rank	7			-	Quayclean Handicap - 1050m		
Fastest Section Time (Section)	0:05.3	4 (Overall)	The second second				
Top Speed [km/h] (Section)	71.4 (L	.800)	RACINGSA		7 January 2024 - 4:03PM	Morphettville	
Race State	Finish	ed		Track Rating: Good 4, Weather: Fine, Rail Position: True		-	
Section	Overall	L1000	L800	L600	L400	L200	
Section Times	1:02.24 [7] (0:05.34)	0:56.90 [2] (0:10.85)	0:46.05 [4] (0:10.44)	0:35.61 [3] (0:11.02)	0:24.59 [3] (0:11.69)	0:12.90 [4] (0:12.90)	
Average Speed [km/h]	33.9	66.4	69.9	65.9	62.0	55.8	
Top Speed [km/h]	57.3	71.1	71.4	68.2	64.0	59.5	
Avg. Dist. to Rail [m]	12.6	9.2	3.9	2.2	3.8	5.0	
Avg. Stride Freq. [Hz]	2.3	2.5	2.5	2.5	2.4	2.3	
Avg. Stride Length [m]	3.9	7.2	7.7	7.4	7.2	6.8	





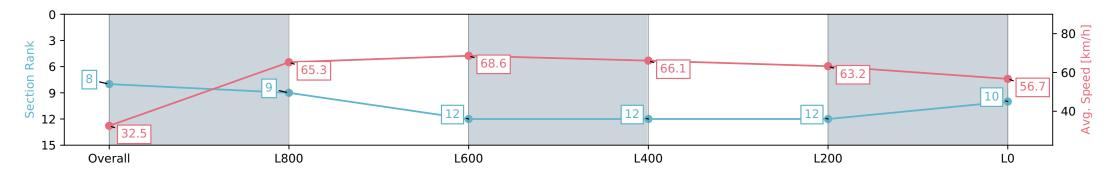
Report Created: Sat 27 January 2024 18:37:25 GMT+11 (Note: Timing is based on positional data)

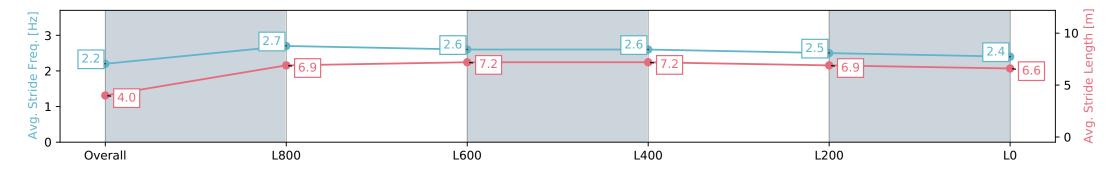
[] Ranking at each section and finish

-:--- No data available at this section



Horse/Jockey Name	RUSH	AWAY LAD		Morphe	ettville SA - Professional	
Finish Rank	8			-	Quayclean Handicap - 1050m	
Fastest Section Time (Section)	0:05.5	2 (Overall)	and the second se	-		
Top Speed [km/h] (Section)	69.6 (I	_800)	RACINGSA		27 January 2024 - 4:03PM	
Race State	Finish	ed		Track Rating: Goo		
Section	Overall	L1000	L800	L600	L400	L200
Section Times	1:02.27 [8] (0:05.52)	0:56.75 [9] (0:11.04)	0:45.71 [12] (0:10.57)	0:35.13 [12] (0:10.99)	0:24.14 [12] (0:11.43)	0:12.71 [10] (0:12.71)
Average Speed [km/h]	32.5	65.3	68.6	66.1	63.2	56.7
Top Speed [km/h]	55.7	68.8	69.6	69.4	64.5	60.3
Avg. Dist. to Rail [m]	6.2	4.2	2.5	1.5	4.6	6.1
Avg. Stride Freq. [Hz]	2.2	2.7	2.6	2.6	2.5	2.4
Avg. Stride Length [m]	4.0	6.9	7.2	7.2	6.9	6.6





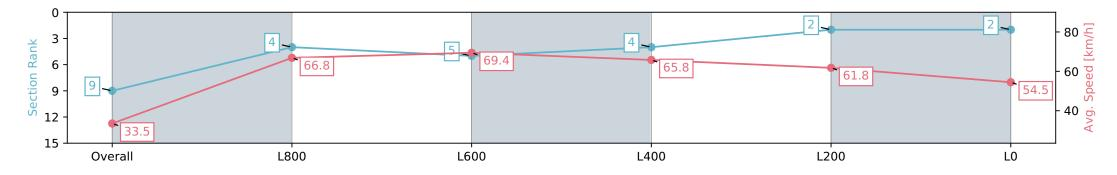
Report Created: Sat 27 January 2024 18:37:27 GMT+11 (Note: Timing is based on positional data)

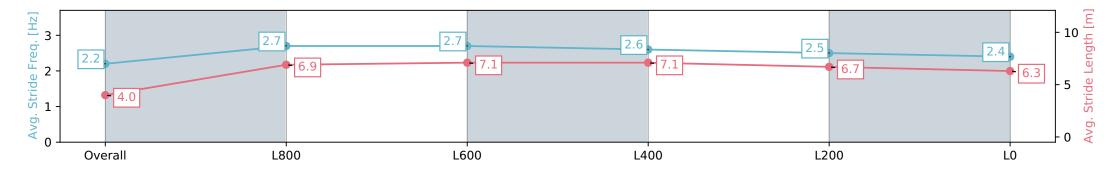
[] Ranking at each section and finish

-:--- No data available at this section



Horse/Jockey Name	PRAN	CE 'N' DANCE		Morphe			
Finish Rank	9			-) Duayclean Handicap - 1050m		
Fastest Section Time (Section)	0:05.43	3 (Overall)	The second se	-			
Top Speed [km/h] (Section)	70.7 (L	70.7 (L800)		27 January 2024 - 4:03PM		Morphettville	
Race State	Finish	ed		Track Rating: Good 4, Weather: Fine, Rail Position: True			
Section	Overall	L1000	L800	L600	L400	L200	
Section Times	1:02.51 [9] (0:05.43)	0:57.08 [4] (0:10.78)	0:46.30 [5] (0:10.43)	0:35.87 [4] (0:10.97)	0:24.90 [2] (0:11.69)	0:13.21 [2] (0:13.21)	
Average Speed [km/h]	33.5	66.8	69.4	65.8	61.8	54.5	
Top Speed [km/h]	58.3	70.3	70.7	67.6	64.6	58.5	
Avg. Dist. to Rail [m]	5.6	4.2	2.1	0.7	1.4	2.2	
Avg. Stride Freq. [Hz]	2.2	2.7	2.7	2.6	2.5	2.4	
Avg. Stride Length [m]	4.0	6.9	7.1	7.1	6.7	6.3	





Report Created: Sat 27 January 2024 18:37:30 GMT+11 (Note: Timing is based on positional data)

[] Ranking at each section and finish

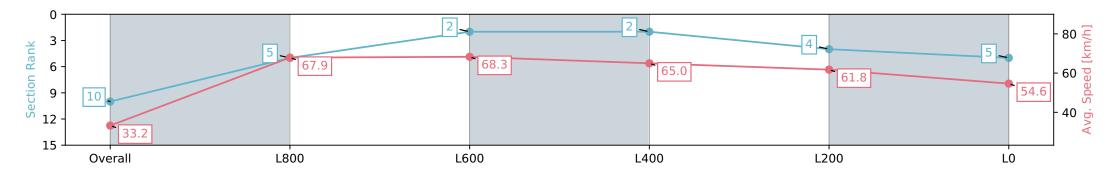
-:--- No data available at this section

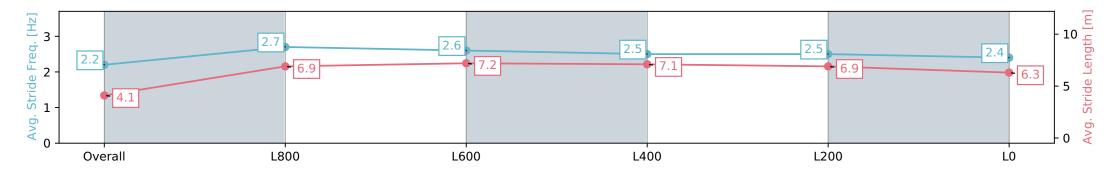
NA No data available



Page 11/14

Horse/Jockey Name	FRANC	CINE		Morphe	ettville SA - Professional	
Finish Rank	10			-	Quayclean Handicap - 1050m	
Fastest Section Time (Section)	0:05.44	4 (Overall)				
Top Speed [km/h] (Section)	70.8 (L	.1000)	RACINGSA	27 January 2024 - 4:03PM		Morphettville
Race State	Finish	Finished		Track Rating: Go		
Section	Overall	L1000	L800	L600	L400	L200
Section Times	1:02.51 [10] (0:05.44)	0:57.07 [5] (0:10.61)	0:46.46 [2] (0:10.55)	0:35.91 [2] (0:11.09)	0:24.82 [4] (0:11.66)	0:13.16 [5] (0:13.16)
Average Speed [km/h]	33.2	67.9	68.3	65.0	61.8	54.6
Top Speed [km/h]	59.5	70.8	69.8	66.6	63.6	59.2
Avg. Dist. to Rail [m]	8.8	5.3	0.4	0.3	0.5	0.6
Avg. Stride Freq. [Hz]	2.2	2.7	2.6	2.5	2.5	2.4
Avg. Stride Length [m]	4.1	6.9	7.2	7.1	6.9	6.3





Report Created: Sat 27 January 2024 18:37:32 GMT+11 (Note: Timing is based on positional data)

[] Ranking at each section and finish

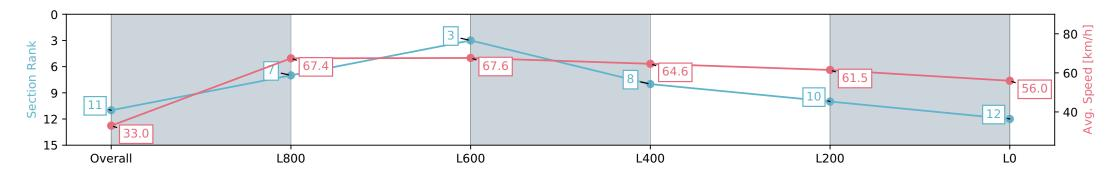
-:--- No data available at this section

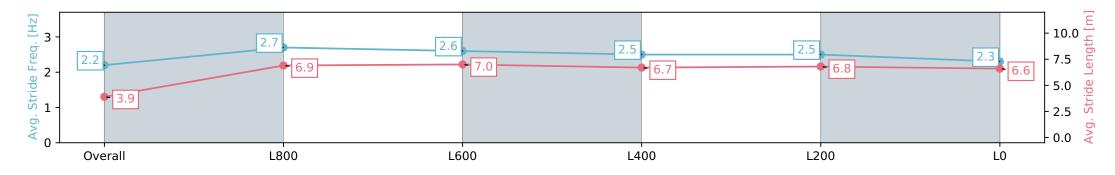
NA No data available



Page 12/14

Horse/Jockey Name	ne I'M A LEGEND			Morphettville SA - Professional				
Finish Rank	11			Race 8: Quayclean Handicap - 1050m				
Fastest Section Time (Section)	0:05.48	3 (Overall)	The second s					
Top Speed [km/h] (Section)	n/h] (Section) 70.6 (L1000)			27	Morphettville			
Race State	Finish	ed		Track Rating: Good 4, Weather: Fine, Rail Position: True				
Section	Overall	L1000	L800	L600	L400	L200		
Section Times	1:02.69 [11] (0:05.48)	0:57.21 [7] (0:10.68)	0:46.53 [3] (0:10.71)	0:35.82 [8] (0:11.21)	0:24.61 [10] (0:11.75)	0:12.86 [12] (0:12.86)		
Average Speed [km/h]	33.0	67.4	67.6	64.6	61.5	56.0		
Top Speed [km/h]	57.7	70.6	69.2	66.9	63.0	59.4		
Avg. Dist. to Rail [m]	4.4	3.0	1.7	1.4	2.3	4.4		
Avg. Stride Freq. [Hz]	2.2	2.7	2.6	2.5	2.5	2.3		
Avg. Stride Length [m]	3.9	6.9	7.0	6.7	6.8	6.6		





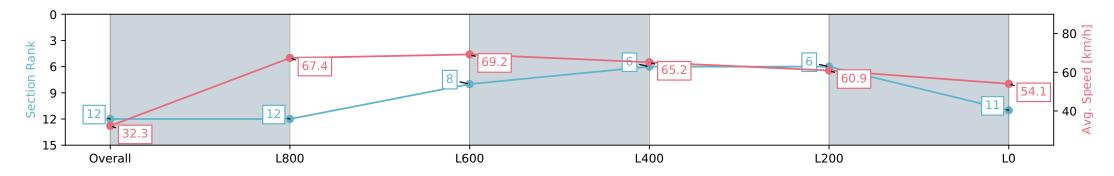
Report Created: Sat 27 January 2024 18:37:35 GMT+11 (Note: Timing is based on positional data)

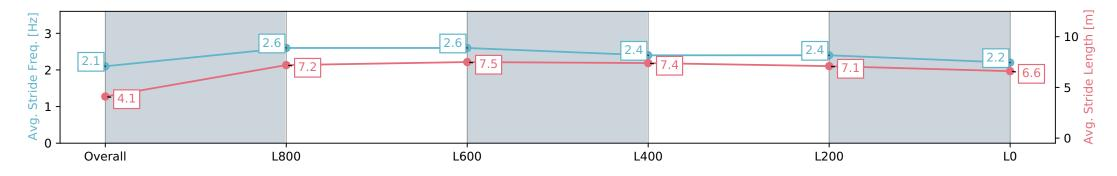
[] Ranking at each section and finish

-:--- No data available at this section



Horse/Jockey Name	me SABERMETRIC			Morphettville SA - Professional				
Finish Rank	12			Race 8: Quayclean Handicap - 1050m				
Fastest Section Time (Section)	0:05.6	5 (Overall)	The second se					
Top Speed [km/h] (Section)	71.8 (L	.800)	RACINGSA	2	Morphettville			
Race State	Finished			Track Rating: Good 4, Weather: Fine, Rail Position: True				
Section	Overall	L1000	L800	L600	L400	L200		
Section Times	1:02.97 [12] (0:05.65)	0:57.32 [12] (0:10.69)	0:46.63 [8] (0:10.45)	0:36.18 [6] (0:11.02)	0:25.16 [6] (0:11.82)	0:13.34 [11] (0:13.34)		
Average Speed [km/h]	32.3	67.4	69.2	65.2	60.9	54.1		
Top Speed [km/h]	59.0	71.1	71.8	68.1	62.5	59.1		
Avg. Dist. to Rail [m]	11.3	7.2	1.5	0.5	2.3	5.8		
Avg. Stride Freq. [Hz]	2.1	2.6	2.6	2.4	2.4	2.2		
Avg. Stride Length [m]	4.1	7.2	7.5	7.4	7.1	6.6		





Report Created: Sat 27 January 2024 18:37:38 GMT+11 (Note: Timing is based on positional data)

[] Ranking at each section and finish

-:--- No data available at this section

NA No data available



Page 14/14