

Morphettville SA Race 7: Grand Syndicates Handicap - 1050m

27 January 2024 - 3:23PM

Track Rating: Good 4, Weather: Fine, Rail Position: True

Section Field Tim	es						Overall 1:01.48 (0:05.39)	L1000 0:56.09 (0:10.87)	L800 0:45.23 (0:10.61)	L600 0:34.62 (0:11.06)	L400 0:23.56 (0:11.50)	L200 0:12.06 (0:12.06)		
Position	#	Horse/Jockey	Barrier	Top Speed [km/h]	Fastest Section	First 400m							Margin	From Winner [m]
1	7	BALLON D'OR	5	68.1	0:05.68	0:24.96	1:01.48	0:55.80 [7]	0:44.62 [10]	0:33.82 [10]	0:22.74 [10]	0:11.76 [5]	1:01.48	
		Todd Pannell		800-600	1000-800		(0:05.68)	(0:11.18)	(0:10.80)	(0:11.08)	(0:10.98)	(0:11.76)		
2	8	ROXY BLUE	3	70.0	0:05.46	0:24.16	1:01.64	0:56.18 [3]	0:45.39 [1]	0:34.79 [1]	0:23.73 [1]	0:12.22 [1]	1.0L	+0
		Nichola Yuen		800-600	1000-800		(0:05.46)	(0:10.79)	(0:10.60)	(0:11.06)	(0:11.51)	(0:12.22)		
3	6	DUNMAGHLAS	1	69.2	0:05.41	0:24.37	1:01.65	0:56.24 [2]	0:45.39 [3]	0:34.78 [2]	0:23.68 [2]	0:12.23 [2]	1.1L	+2
		Alice Lindsay		600-400	1000-800		(0:05.41)	(0:10.85)	(0:10.61)	(0:11.10)	(0:11.45)	(0:12.23)		
4	1	EL SALTO	7	68.6	0:05.85	0:25.02	1:01.71	0:55.86 [11]	0:44.78 [11]	0:34.10 [8]	0:22.88 [11]	0:11.78 [10]	1.5L	+4
		Samuel Payne		600-400	1000-800		(0:05.85)	(0:11.08)	(0:10.68)	(0:11.22)	(0:11.10)	(0:11.78)		
5	4	WINNING REVOLUTION	10	69.2	0:05.77	0:25.24	1:01.76	0:55.99 [10]	0:44.66 [12]	0:33.71 [12]	0:22.76 [12]	0:11.75 [11]	1.8L	+6
		Britney Wong		600-400	1000-800		(0:05.77)	(0:11.33)	(0:10.95)	(0:10.95)	(0:11.01)	(0:11.75)		
6	2	QEYAADY	4	68.9	0:05.86	0:24.66	1:01.82	0:55.96 [12]	0:45.11 [6]	0:34.46 [4]	0:23.41 [4]	0:12.14 [4]	2.2L	+0
		Jessica Eaton		800-600	1000-800		(0:05.86)	(0:10.85)	(0:10.65)	(0:11.05)	(0:11.27)	(0:12.14)		
7	10	MISLUDI	2	68.9	0:05.56	0:24.80	1:01.87	0:56.30 [4]	0:45.12 [8]	0:34.43 [6]	0:23.33 [6]	0:12.06 [6]	2.5L	+1
		Emily Finnegan		600-400	1000-800		(0:05.56)	(0:11.18)	(0:10.69)	(0:11.10)	(0:11.27)	(0:12.06)		
8	9	REAL VALENTIA	6	68.4	0:05.70	0:24.75	1:02.04	0:56.34 [8]	0:45.34 [5]	0:34.56 [7]	0:23.38 [7]	0:12.16 [7]	3.6L	+3
		Callan Murray		800-600	1000-800		(0:05.70)	(0:11.00)	(0:10.78)	(0:11.18)	(0:11.22)	(0:12.16)		
9	11	ZUFASTA	9	68.2	0:05.64	0:25.03	1:02.08	0:56.44 [5]	0:45.23 [9]	0:34.33 [11]	0:23.35 [8]	0:12.18 [8]	3.9L	+7
		Lachlan Neindorf		600-400	1000-800		(0:05.64)	(0:11.21)	(0:10.90)	(0:10.98)	(0:11.17)	(0:12.18)		
10	12	MAY'S WEST	12	68.8	0:05.76	0:24.68	1:02.11	0:56.35 [9]	0:45.52 [4]	0:34.72 [5]	0:23.62 [5]	0:12.19 [9]	4.1L	+3
		Stacey Metcalfe		800-600	1000-800		(0:05.76)	(0:10.83)	(0:10.80)	(0:11.10)	(0:11.43)	(0:12.19)		

Report Created: Sat 27 January 2024 16:06:38 GMT+11 (Note: Timing is based on positional data)

#

- [] Position in running at each section and finish
- -:--- No data available at this section
- NA No data available

Background shading for fastest section

Saddle cloth number



Page 1/14



Morphettville SA Race 7: Grand Syndicates Handicap - 1050m

27 January 2024 - 3:23PM

Track Rating: Good 4, Weather: Fine, Rail Position: True

	ection eld Time	S						Overall 1:01.48 (0:05.39)	L1000 0:56.09 (0:10.87)	L800 0:45.23 (0:10.61)	L600 0:34.62 (0:11.06)	L400 0:23.56 (0:11.50)	L200 0:12.06 (0:12.06)		
Ρ	osition	#	Horse/Jockey	Barrier	Top Speed [km/h]	Fastest Section	First 400m							Margin	From Winner [m]
	11	3	SEVEN SECRETS	8	67.9	0:05.65	0:24.89	1:02.37	0:56.72 [6]	0:45.63 [7]	0:34.75 [9]	0:23.64 [9]	0:12.23 [12]	5.7L	+4
			Jason Holder		600-400	1000-800		(0:05.65)	(0:11.09)	(0:10.88)	(0:11.11)	(0:11.41)	(0:12.23)		
	12	5	LARKHAM	11	68.9	0:05.38	0:24.28	1:02.54	0:57.16 [1]	0:46.28 [2]	0:35.56 [3]	0:24.40 [3]	0:12.91 [3]	6.8L	+4
			Alana Livesey		800-600	1000-800		(0:05.38)	(0:10.87)	(0:10.73)	(0:11.16)	(0:11.49)	(0:12.91)		

Report Created: Sat 27 January 2024 16:06:38 GMT+11 (Note: Timing is based on positional data)

[] Position in running at each section and finish #

-:--- No data available at this section

NA No data available

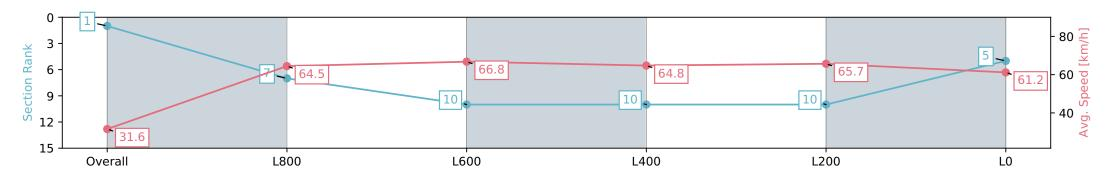


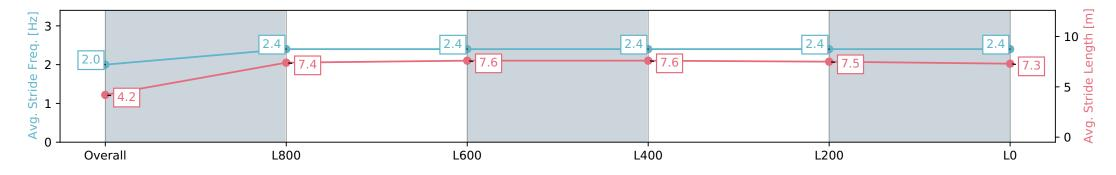
Saddle cloth number





Horse/Jockey Name	BALLO	ON D'OR		Morphe		
Finish Rank	1			-	d Syndicates Handicap - 1050m	
Fastest Section Time (Section)	0:05.6	8 (Overall)	The second s			
Top Speed [km/h] (Section)	68.1 (L	68.1 (L1000)			27 January 2024 - 3:23PM Track Rating: Good 4, Weather: Fine, Rail Position: True	
Race State	Finish	Finished		Track Rating: Goo	-	
Section	Overall	L1000	L800	L600	L400	L200
Section Times	1:01.48 [1] (0:05.68)	0:55.80 [7] (0:11.18)	0:44.62 [10] (0:10.80)	0:33.82 [10] (0:11.08)	0:22.74 [10] (0:10.98)	0:11.76 [5] (0:11.76)
Average Speed [km/h]	31.6	64.5	66.8	64.8	65.7	61.2
Top Speed [km/h]	54.5	68.1	67.8	66.5	67.1	63.0
Avg. Dist. to Rail [m]	5.8	2.8	0.2	0.2	1.1	3.6
Avg. Stride Freq. [Hz]	2.0	2.4	2.4	2.4	2.4	2.4
Avg. Stride Length [m]	4.2	7.4	7.6	7.6	7.5	7.3





Report Created: Sat 27 January 2024 16:06:41 GMT+11 (Note: Timing is based on positional data)

[] Ranking at each section and finish

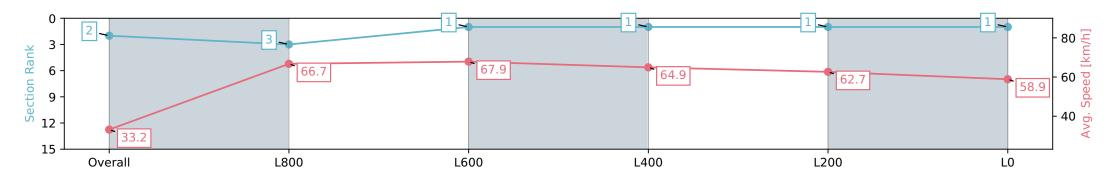
-:--- No data available at this section

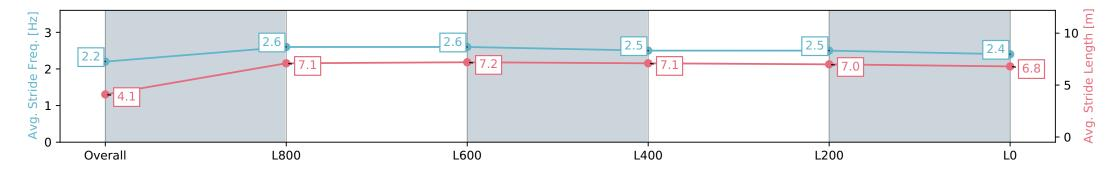
NA No data available



Page 3/14

Horse/Jockey Name	ROXY	BLUE		Morphe		
Finish Rank	2			-	nd Syndicates Handicap - 1050m	
Fastest Section Time (Section)	0:05.40	0:05.46 (Overall)		27 January 2024 - 3:23PM Track Rating: Good 4, Weather: Fine, Rail Position: True		
Top Speed [km/h] (Section)	70.0 (L	70.0 (L1000)				Morphettville
Race State	Finish	ed		Track Rating: Go		
Section	Overall	L1000	L800	L600	L400	L200
Section Times	1:01.64 [2] (0:05.46)	0:56.18 [3] (0:10.79)	0:45.39 [1] (0:10.60)	0:34.79 [1] (0:11.06)	0:23.73 [1] (0:11.51)	0:12.22 [1] (0:12.22)
Average Speed [km/h]	33.2	66.7	67.9	64.9	62.7	58.9
Top Speed [km/h]	58.8	70.0	69.6	66.1	63.3	62.3
Avg. Dist. to Rail [m]	4.0	3.0	0.7	0.4	0.3	0.4
Avg. Stride Freq. [Hz]	2.2	2.6	2.6	2.5	2.5	2.4
Avg. Stride Length [m]	4.1	7.1	7.2	7.1	7.0	6.8





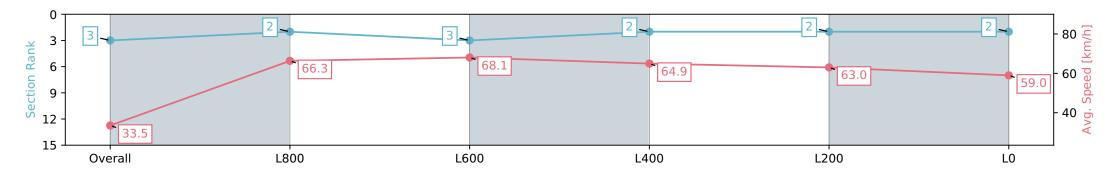
Report Created: Sat 27 January 2024 16:06:44 GMT+11 (Note: Timing is based on positional data)

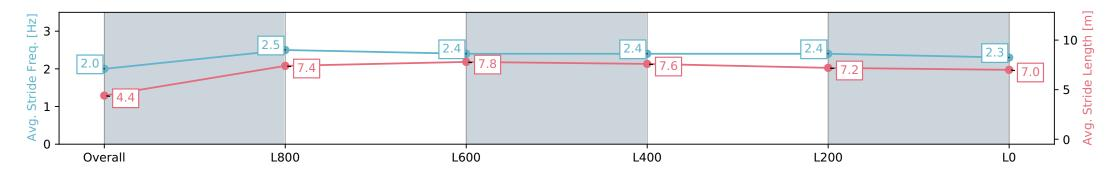
[] Ranking at each section and finish

-:--- No data available at this section



Horse/Jockey Name	DUNM	AGHLAS		Morphe			
Finish Rank	3			-	nd Syndicates Handicap - 1050m		
Fastest Section Time (Section)	0:05.4	1 (Overall)	The second se				
Top Speed [km/h] (Section)	69.2 (L	.800)	RACINGSA		7 January 2024 - 3:23PM	Morphettville	
Race State	Finish	Finished		Track Rating: Good 4, Weather: Fine, Rail Position: True		-	
Section	Overall	L1000	L800	L600	L400	L200	
Section Times	1:01.65 [3] (0:05.41)	0:56.24 [2] (0:10.85)	0:45.39 [3] (0:10.61)	0:34.78 [2] (0:11.10)	0:23.68 [2] (0:11.45)	0:12.23 [2] (0:12.23)	
Average Speed [km/h]	33.5	66.3	68.1	64.9	63.0	59.0	
Top Speed [km/h]	57.6	69.2	69.2	66.2	64.7	62.1	
Avg. Dist. to Rail [m]	2.0	1.0	1.0	0.4	2.3	3.0	
Avg. Stride Freq. [Hz]	2.0	2.5	2.4	2.4	2.4	2.3	
Avg. Stride Length [m]	4.4	7.4	7.8	7.6	7.2	7.0	





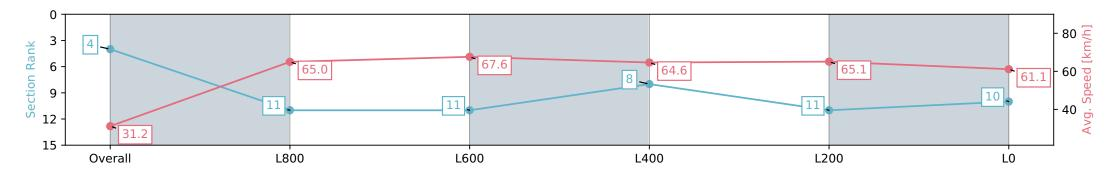
Report Created: Sat 27 January 2024 16:06:47 GMT+11 (Note: Timing is based on positional data)

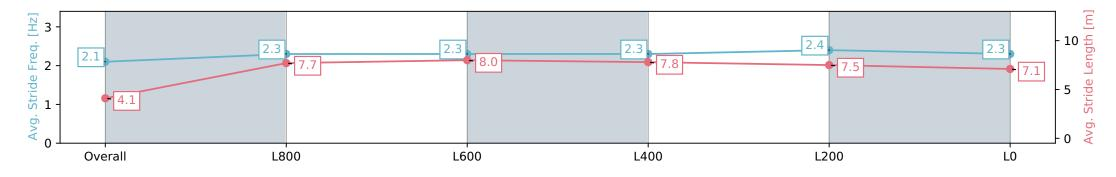
[] Ranking at each section and finish

-:--- No data available at this section



Horse/Jockey Name	EL SA	LTO		Morphe		
Finish Rank	4			-	d Syndicates Handicap - 1050m	
Fastest Section Time (Section)	0:05.8	5 (Overall)				
Top Speed [km/h] (Section)	68.6 (L	68.6 (L800)			January 2024 - 3:23PM od 4, Weather: Fine, Rail Position: True	Morphettville
Race State	Finish	Finished		Track Rating: Goo		
Section	Overall	L1000	L800	L600	L400	L200
Section Times	1:01.71 [4] (0:05.85)	0:55.86 [11] (0:11.08)	0:44.78 [11] (0:10.68)	0:34.10 [8] (0:11.22)	0:22.88 [11] (0:11.10)	0:11.78 [10] (0:11.78)
Average Speed [km/h]	31.2	65.0	67.6	64.6	65.1	61.1
Top Speed [km/h]	55.2	68.1	68.6	66.8	66.8	64.6
Avg. Dist. to Rail [m]	7.8	4.4	1.1	1.6	4.0	7.5
Avg. Stride Freq. [Hz]	2.1	2.3	2.3	2.3	2.4	2.3
Avg. Stride Length [m]	4.1	7.7	8.0	7.8	7.5	7.1





Report Created: Sat 27 January 2024 16:06:49 GMT+11 (Note: Timing is based on positional data)

[] Ranking at each section and finish

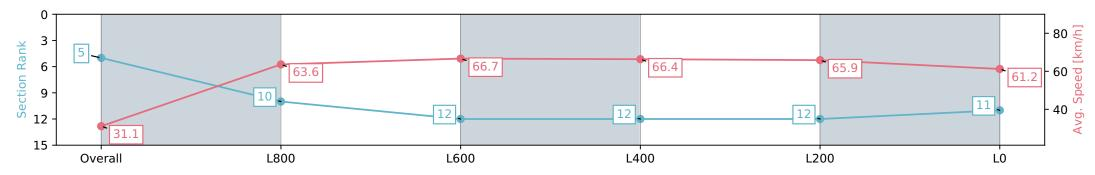
-:--- No data available at this section

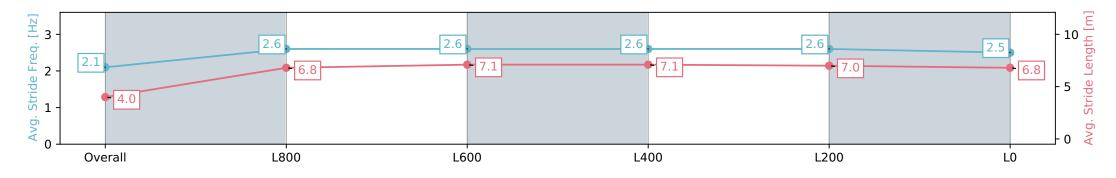
NA No data available



Page 6/14

Horse/Jockey Name	WIN	NING REVOLUTION		Morphe		
Finish Rank	5			-	d Syndicates Handicap - 1050m	
Fastest Section Time (Section)	0:05.	77 (Overall)	The second s			
Top Speed [km/h] (Section)	69.2	(L800)	RACINGSA	27 January 2024 - 3:23PM Track Rating: Good 4, Weather: Fine, Rail Position: True		Morphettville
Race State		hed		Track Rating: Goo	-	
Section	Overall	L1000	L800	L600	L400	L200
Section Times	1:01.76 [5] (0:05.77)	0:55.99 [10] (0:11.33)	0:44.66 [12] (0:10.95)	0:33.71 [12] (0:10.95)	0:22.76 [12] (0:11.01)	0:11.75 [11] (0:11.75)
Average Speed [km/h]	31.1	63.6	66.7	66.4	65.9	61.2
Top Speed [km/h]	53.9	68.3	69.2	67.4	67.5	64.0
Avg. Dist. to Rail [m]	10.3	6.7	3.8	1.7	7.0	9.7
Avg. Stride Freq. [Hz]	2.1	2.6	2.6	2.6	2.6	2.5
Avg. Stride Length [m]	4.0	6.8	7.1	7.1	7.0	6.8





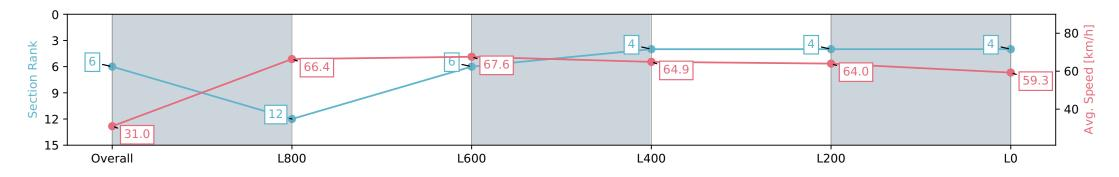
Report Created: Sat 27 January 2024 16:06:52 GMT+11 (Note: Timing is based on positional data)

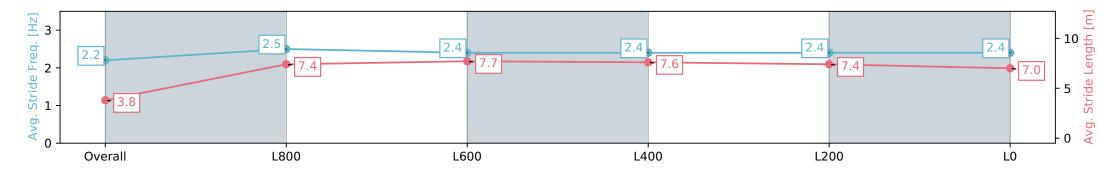
[] Ranking at each section and finish

-:--- No data available at this section



Horse/Jockey Name	QEYA	ADY		Morphe			
Finish Rank	6			-	d Syndicates Handicap - 1050m		
Fastest Section Time (Section)	0:05.8	0:05.86 (Overall)			27 January 2024 - 3:23PM Track Rating: Good 4, Weather: Fine, Rail Position: True		
Top Speed [km/h] (Section)	68.9 (L	68.9 (L1000)					
Race State	Finish	ed		Track Rating: Go	-		
Section	Overall	L1000	L800	L600	L400	L200	
Section Times	1:01.82 [6] (0:05.86)	0:55.96 [12] (0:10.85)	0:45.11 [6] (0:10.65)	0:34.46 [4] (0:11.05)	0:23.41 [4] (0:11.27)	0:12.14 [4] (0:12.14)	
Average Speed [km/h]	31.0	66.4	67.6	64.9	64.0	59.3	
Top Speed [km/h]	60.2	68.9	68.3	67.6	65.5	61.9	
Avg. Dist. to Rail [m]	5.8	4.3	1.2	0.8	2.6	4.3	
Avg. Stride Freq. [Hz]	2.2	2.5	2.4	2.4	2.4	2.4	
Avg. Stride Length [m]	3.8	7.4	7.7	7.6	7.4	7.0	





Report Created: Sat 27 January 2024 16:06:55 GMT+11 (Note: Timing is based on positional data)

[] Ranking at each section and finish

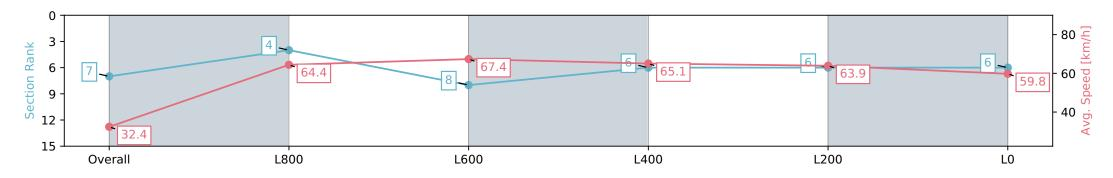
-:--- No data available at this section

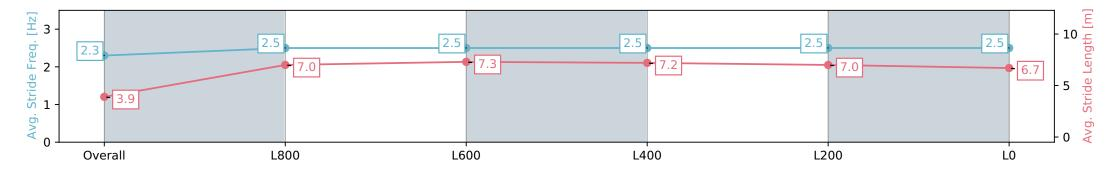
NA No data available



Page 8/14

Horse/Jockey Name	MISLU	IDI		Morphe			
Finish Rank	7			-	nd Syndicates Handicap - 1050m		
Fastest Section Time (Section)	0:05.5	0:05.56 (Overall)			27 January 2024 - 3:23PM Track Rating: Good 4, Weather: Fine, Rail Position: True		
Top Speed [km/h] (Section)	68.9 (L	68.9 (L800)					
Race State	Finish	ed		Track Rating: Go			
Section	Overall	L1000	L800	L600	L400	L200	
Section Times	1:01.87 [7] (0:05.56)	0:56.30 [4] (0:11.18)	0:45.12 [8] (0:10.69)	0:34.43 [6] (0:11.10)	0:23.33 [6] (0:11.27)	0:12.06 [6] (0:12.06)	
Average Speed [km/h]	32.4	64.4	67.4	65.1	63.9	59.8	
Top Speed [km/h]	56.7	66.8	68.9	66.2	66.1	62.5	
Avg. Dist. to Rail [m]	2.9	2.3	0.8	0.6	3.0	4.5	
Avg. Stride Freq. [Hz]	2.3	2.5	2.5	2.5	2.5	2.5	
Avg. Stride Length [m]	3.9	7.0	7.3	7.2	7.0	6.7	





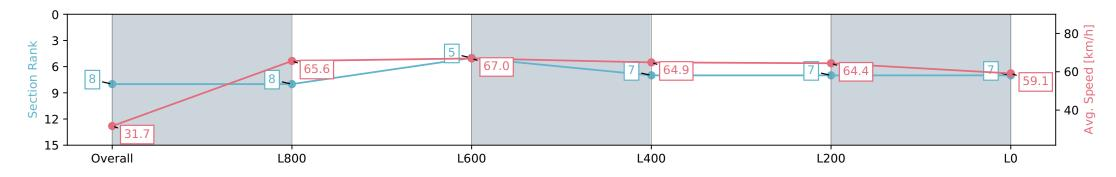
Report Created: Sat 27 January 2024 16:06:57 GMT+11 (Note: Timing is based on positional data)

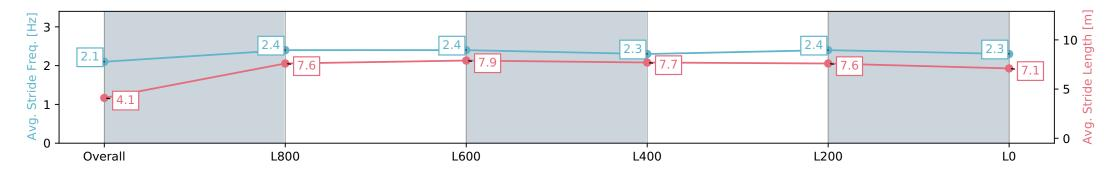
[] Ranking at each section and finish

-:--- No data available at this section



Horse/Jockey Name	REAL	VALENTIA		Morphe			
Finish Rank	8			-	d Syndicates Handicap - 1050m		
Fastest Section Time (Section)	0:05.70) (Overall)	The second s				
Top Speed [km/h] (Section)	68.4 (L	68.4 (L1000)		27 January 2024 - 3:23PM Track Rating: Good 4, Weather: Fine, Rail Position: True		Morphettville	
Race State	Finish	ed		Track Rating: Go			
Section	Overall	L1000	L800	L600	L400	L200	
Section Times	1:02.04 [8] (0:05.70)	0:56.34 [8] (0:11.00)	0:45.34 [5] (0:10.78)	0:34.56 [7] (0:11.18)	0:23.38 [7] (0:11.22)	0:12.16 [7] (0:12.16)	
Average Speed [km/h]	31.7	65.6	67.0	64.9	64.4	59.1	
Top Speed [km/h]	56.1	68.4	68.4	67.2	65.6	62.4	
Avg. Dist. to Rail [m]	6.6	4.4	1.5	1.4	4.2	7.6	
Avg. Stride Freq. [Hz]	2.1	2.4	2.4	2.3	2.4	2.3	
Avg. Stride Length [m]	4.1	7.6	7.9	7.7	7.6	7.1	





Report Created: Sat 27 January 2024 16:07:00 GMT+11 (Note: Timing is based on positional data)

[] Ranking at each section and finish

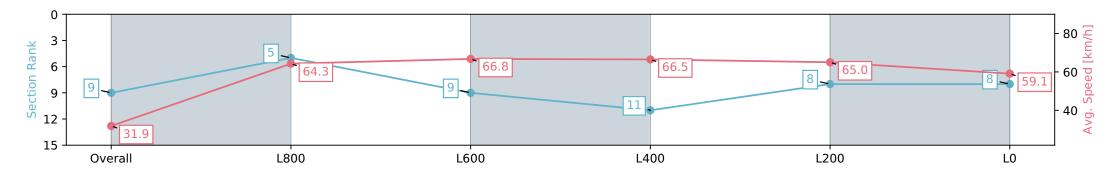
-:--- No data available at this section

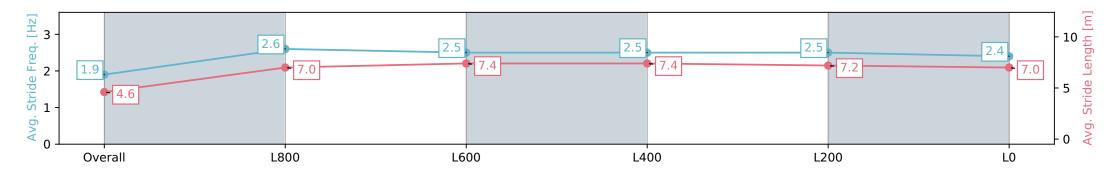
NA No data available



Page 10/14

Horse/Jockey Name	ZUFAS	STA		Morphe			
Finish Rank	9			-	d Syndicates Handicap - 1050m	Morphettville	
Fastest Section Time (Section)	0:05.6	4 (Overall)	The second s				
Top Speed [km/h] (Section)	68.2 (L	68.2 (L800)			27 January 2024 - 3:23PM Track Rating: Good 4, Weather: Fine, Rail Position: True		
Race State	Finish	ed		Track Rating: Go			
Section	Overall	L1000	L800	L600	L400	L200	
Section Times	1:02.08 [9] (0:05.64)	0:56.44 [5] (0:11.21)	0:45.23 [9] (0:10.90)	0:34.33 [11] (0:10.98)	0:23.35 [8] (0:11.17)	0:12.18 [8] (0:12.18)	
Average Speed [km/h]	31.9	64.3	66.8	66.5	65.0	59.1	
Top Speed [km/h]	54.4	67.9	68.2	68.1	66.0	62.8	
Avg. Dist. to Rail [m]	9.1	5.8	2.7	3.1	6.6	9.0	
Avg. Stride Freq. [Hz]	1.9	2.6	2.5	2.5	2.5	2.4	
Avg. Stride Length [m]	4.6	7.0	7.4	7.4	7.2	7.0	





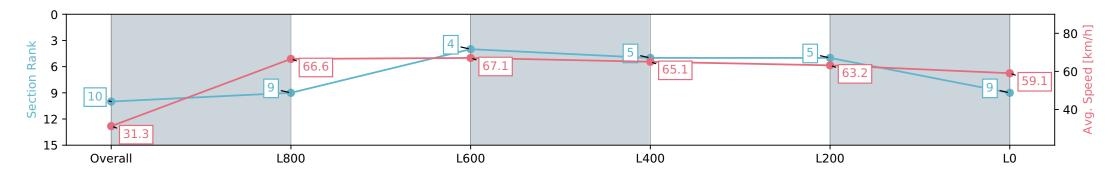
Report Created: Sat 27 January 2024 16:07:02 GMT+11 (Note: Timing is based on positional data)

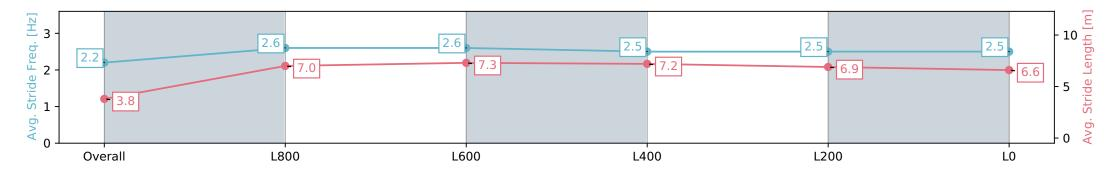
[] Ranking at each section and finish

-:--- No data available at this section



Horse/Jockey Name	MAY'S	WEST		Morphe		
Finish Rank	10			-	nd Syndicates Handicap - 1050m	
Fastest Section Time (Section)	0:05.76	0:05.76 (Overall)		27 January 2024 - 3:23PM Track Rating: Good 4, Weather: Fine, Rail Position: True		
Top Speed [km/h] (Section)	68.8 (L	68.8 (L1000)				Morphettville
Race State	Finish	Finished				
Section	Overall	L1000	L800	L600	L400	L200
Section Times	1:02.11 [10] (0:05.76)	0:56.35 [9] (0:10.83)	0:45.52 [4] (0:10.80)	0:34.72 [5] (0:11.10)	0:23.62 [5] (0:11.43)	0:12.19 [9] (0:12.19)
Average Speed [km/h]	31.3	66.6	67.1	65.1	63.2	59.1
Top Speed [km/h]	59.7	68.8	68.0	67.5	64.2	62.3
Avg. Dist. to Rail [m]	11.9	6.8	2.1	0.5	4.3	8.0
Avg. Stride Freq. [Hz]	2.2	2.6	2.6	2.5	2.5	2.5
Avg. Stride Length [m]	3.8	7.0	7.3	7.2	6.9	6.6





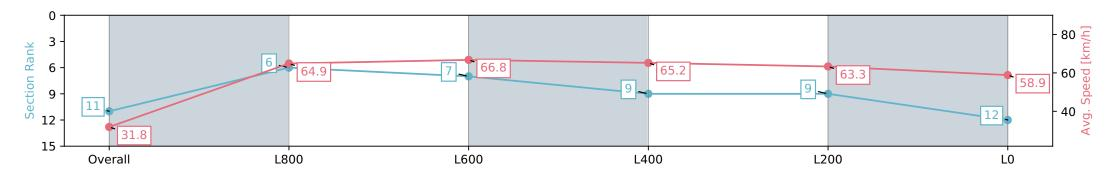
Report Created: Sat 27 January 2024 16:07:05 GMT+11 (Note: Timing is based on positional data)

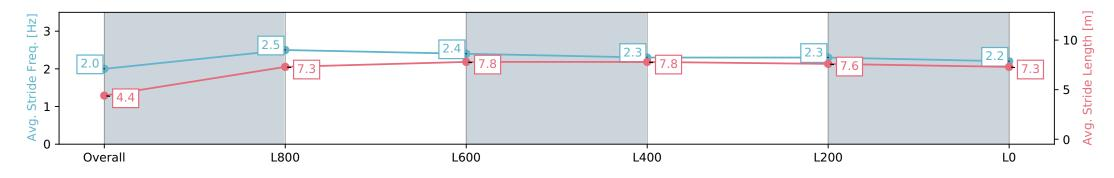
[] Ranking at each section and finish

-:--- No data available at this section



Horse/Jockey Name SEVEN SECRETS				Morphettville SA - Professional				
Finish Rank	11			Race 7: Grand Syndicates Handicap - 1050m				
Fastest Section Time (Section)	0:05.65 (Overall)		The second s					
Top Speed [km/h] (Section)	67.9 (L800)		RACINGSA	27 January 2024 - 3:23PM Track Rating: Good 4, Weather: Fine, Rail Position: True		Morphettville		
Race State	Finished							
Section	Overall	L1000	L800	L600	L400	L200		
Section Times	1:02.37 [11] (0:05.65)	0:56.72 [6] (0:11.09)	0:45.63 [7] (0:10.88)	0:34.75 [9] (0:11.11)	0:23.64 [9] (0:11.41)	0:12.23 [12] (0:12.23)		
Average Speed [km/h]	31.8	64.9	66.8	65.2	63.3	58.9		
Top Speed [km/h]	57.1	67.3	67.9	67.5	64.5	62.0		
Avg. Dist. to Rail [m]	7.8	4.8	2.6	1.2	4.8	9.2		
Avg. Stride Freq. [Hz]	2.0	2.5	2.4	2.3	2.3	2.2		
Avg. Stride Length [m]	4.4	7.3	7.8	7.8	7.6	7.3		





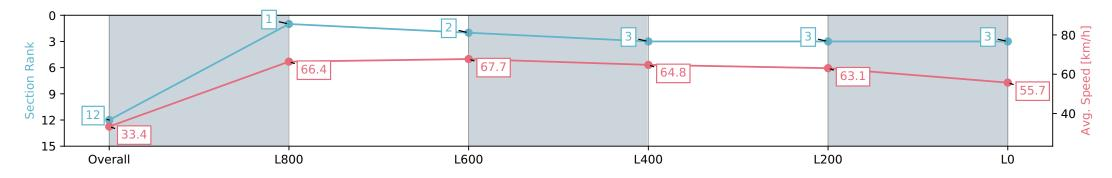
Report Created: Sat 27 January 2024 16:07:08 GMT+11 (Note: Timing is based on positional data)

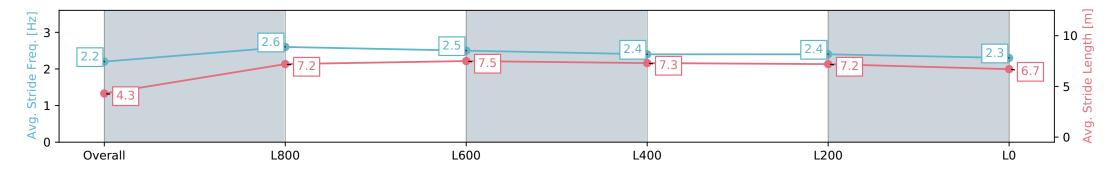
[] Ranking at each section and finish

-:--- No data available at this section



Horse/Jockey Name	LARKI	HAM		Morphettville SA - Professional				
Finish Rank	12			Race 7: Grand Syndicates Handicap - 1050m		Morphettville		
Fastest Section Time (Section)	0:05.38	3 (Overall)	The second s					
Top Speed [km/h] (Section)	68.9 (L	.1000)	RACINGSA	27				
Race State	Finish	ed		Track Rating: Good 4, Weather: Fine, Rail Position: True				
Section	Overall	L1000	L800	L600	L400	L200		
Section Times	1:02.54 [12] (0:05.38)	0:57.16 [1] (0:10.87)	0:46.28 [2] (0:10.73)	0:35.56 [3] (0:11.16)	0:24.40 [3] (0:11.49)	0:12.91 [3] (0:12.91)		
Average Speed [km/h]	33.4	66.4	67.7	64.8	63.1	55.7		
Top Speed [km/h]	57.8	68.9	68.6	68.0	64.4	59.8		
Avg. Dist. to Rail [m]	11.6	6.8	2.7	1.4	3.1	2.5		
Avg. Stride Freq. [Hz]	2.2	2.6	2.5	2.4	2.4	2.3		
Avg. Stride Length [m]	4.3	7.2	7.5	7.3	7.2	6.7		





Report Created: Sat 27 January 2024 16:07:11 GMT+11 (Note: Timing is based on positional data)

[] Ranking at each section and finish

-:--- No data available at this section

