

Morphettville SA

Race 6: Triple M Handicap - 1200m

27 January 2024 - 2:48PM

Track Rating: Good 4, Weather: Fine, Rail Position: True



Position #						1:10.96 (0:13.74)	0:57.22 (0:10.82)	0:46.40 (0:11.13)	0:35.27 (0:11.28)	0:23.98 (0:11.60)	0:12.38 (0:12.38)		
	Horse/Jockey	Barrier	Top Speed [km/h]	Fastest Section	First 400m							Margin	From Winner [m]
1 8	COSTLESS	10	67.8	0:10.81	0:24.55	1:10.96	0:57.22 [1]	0:46.41 [1]	0:35.28 [1]	0:23.98 [1]	0:12.39 [1]	1:10.96	
	Stacey Metcalfe		1000-800	1000-800		(0:13.74)	(0:10.81)	(0:11.13)	(0:11.30)	(0:11.59)	(0:12.39)		
2 6	WILLYBEAFACTOR	9	67.8	0:10.87	0:24.85	1:11.06	0:57.08 [4]	0:46.21 [3]	0:35.15 [3]	0:23.84 [4]	0:12.31 [2]	0.6L	+6
	Jason Holder		1000-800	1000-800		(0:13.98)	(0:10.87)	(0:11.06)	(0:11.31)	(0:11.53)	(0:12.31)		
3 5	MIDNIGHT RUSH	8	68.1	0:10.87	0:25.22	1:11.34	0:56.99 [9]	0:46.12 [9]	0:35.07 [8]	0:23.84 [7]	0:12.31 [6]	2.3L	+9
	Jake Toeroek		1000-800	1000-800		(0:14.35)	(0:10.87)	(0:11.05)	(0:11.23)	(0:11.53)	(0:12.31)		
4 10	SOLAR MIST	6	68.1	0:10.87	0:25.19	1:11.52	0:57.20 [8]	0:46.33 [8]	0:35.21 [9]	0:23.89 [9]	0:12.42 [7]	3.5L	+5
	Jacob Opperman		1000-800	1000-800		(0:14.32)	(0:10.87)	(0:11.12)	(0:11.32)	(0:11.47)	(0:12.42)		
5 9	SHOOTING FOR STARS	5	67.9	0:10.88	0:25.06	1:11.64	0:57.49 [6]	0:46.57 [7]	0:35.70 [4]	0:24.62 [2]	0:12.81 [3]	4.2L	+6
	Margaret Collett		800-600	800-600		(0:14.15)	(0:10.91)	(0:10.88)	(0:11.08)	(0:11.81)	(0:12.81)		
6 3	SMOOTH SAILING	4	67.7	0:10.97	0:24.90	1:11.80	0:57.87 [3]	0:46.90 [4]	0:35.73 [5]	0:24.48 [5]	0:12.81 [5]	5.2L	+10
	Lachlan Neindorf		600-400	1000-800		(0:13.93)	(0:10.97)	(0:11.17)	(0:11.25)	(0:11.67)	(0:12.81)		
7 2	CLASSY BANNER	7	66.9	0:10.87	0:24.76	1:11.88	0:57.99 [2]	0:47.12 [2]	0:36.06 [2]	0:24.78 [3]	0:12.90 [4]	5.8L	+2
	Kayla Crowther		1000-800	1000-800		(0:13.89)	(0:10.87)	(0:11.06)	(0:11.28)	(0:11.88)	(0:12.90)		
8 4	HALLSTATT	1	67.8	0:10.76	0:25.02	1:11.95	0:57.69 [7]	0:46.93 [6]	0:35.88 [6]	0:24.56 [6]	0:12.70 [8]	6.1L	+3
	Dom Tourneur		600-400	1000-800		(0:14.26)	(0:10.76)	(0:11.05)	(0:11.32)	(0:11.86)	(0:12.70)		
9 7	BROADWAY LANE	3	67.0	0:10.84	0:24.93	1:12.56	0:58.47 [5]	0:47.63 [5]	0:36.41 [7]	0:24.94 [8]	0:13.22 [9]	10.0L	+4
	Rochelle Milnes		1000-800	1000-800		(0:14.09)	(0:10.84)	(0:11.22)	(0:11.47)	(0:11.72)	(0:13.22)		

Scratched: Longtimedreaming (#1), Valhalla Fella (#11)

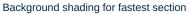
Report Created: Sat 27 January 2024 15:57:50 GMT+11 (Note: Timing is based on positional data)

[] Position in running at each section and finish

-- No data available at this section

No data available

Saddle cloth number

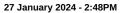




Horse/Jockey Name	COSTLESS
Finish Rank	1
Fastest Section Time (Section)	0:10.81 (L1000)
Top Speed [km/h] (Section)	67.8 (L1000)
Race State	Finished



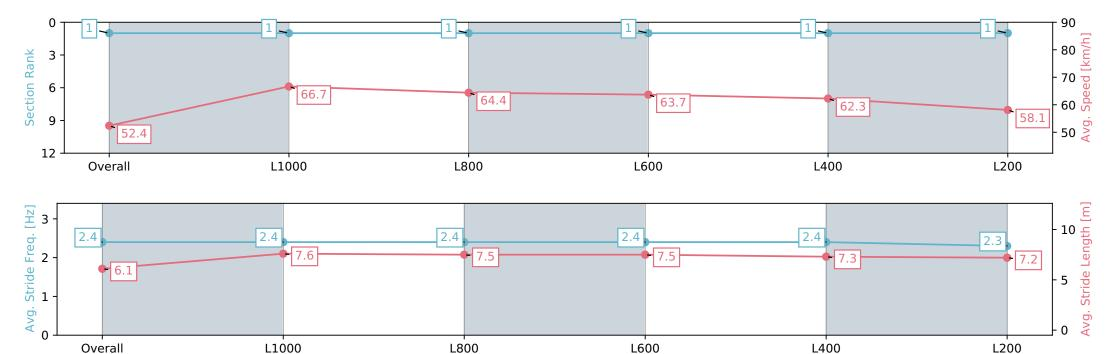
Race 6: Triple M Handicap - 1200m







Section	Overall	L1000	L800	L600	L400	L200
Section Times	1:10.96 [1] (0:13.74)	0:57.22 [1] (0:10.81)	0:46.41 [1] (0:11.13)	0:35.28 [1] (0:11.30)	0:23.98 [1] (0:11.59)	0:12.39 [1] (0:12.39)
Average Speed [km/h]	52.4	66.7	64.4	63.7	62.3	58.1
Top Speed [km/h]	67.3	67.8	65.9	64.9	64.2	60.7
Avg. Dist. to Rail [m]	8.3	3.2	0.6	0.5	3.5	7.9
Avg. Stride Freq. [Hz]	2.4	2.4	2.4	2.4	2.4	2.3
Avg. Stride Length [m]	6.1	7.6	7.5	7.5	7.3	7.2



Report Created: Sat 27 January 2024 15:57:55 GMT+11 (Note: Timing is based on positional data)

[] Ranking at each section and finish

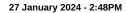
-:--- No data available at this section



Horse/Jockey Name	WILLYBEAFACTOR
Finish Rank	2
Fastest Section Time (Section)	0:10.87 (L1000)
Top Speed [km/h] (Section)	67.8 (L1000)
Race State	Finished



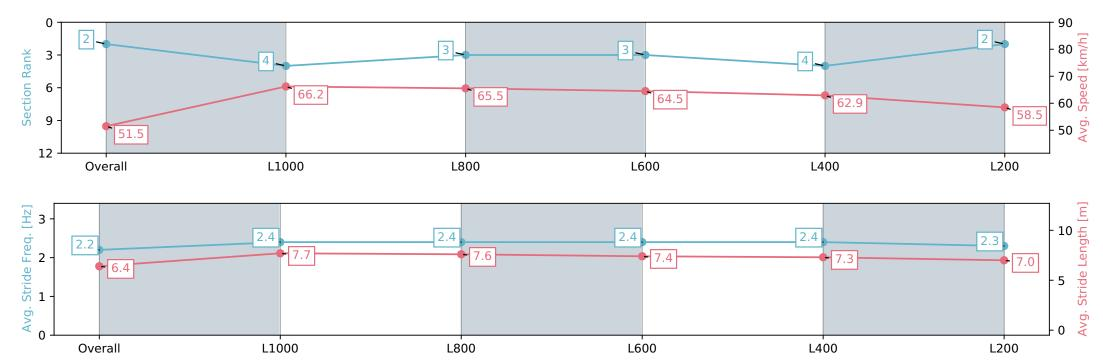
Race 6: Triple M Handicap - 1200m



Track Rating: Good 4, Weather: Fine, Rail Position: True



Section	Overall	L1000	L800	L600	L400	L200
Section Times	1:11.06 [2] (0:13.98)	0:57.08 [4] (0:10.87)	0:46.21 [3] (0:11.06)	0:35.15 [3] (0:11.31)	0:23.84 [4] (0:11.53)	0:12.31 [2] (0:12.31)
Average Speed [km/h]	51.5	66.2	65.5	64.5	62.9	58.5
Top Speed [km/h]	66.0	67.8	66.5	65.3	65.1	60.9
Avg. Dist. to Rail [m]	6.9	3.2	1.5	2.8	5.9	10.0
Avg. Stride Freq. [Hz]	2.2	2.4	2.4	2.4	2.4	2.3
Avg. Stride Length [m]	6.4	7.7	7.6	7.4	7.3	7.0



Report Created: Sat 27 January 2024 15:57:59 GMT+11 (Note: Timing is based on positional data)

[] Ranking at each section and finish


-:--- No data available at this section



Horse/Jockey Name	MIDNIGHT RUSH
Finish Rank	3
Fastest Section Time (Section)	0:10.87 (L1000)
Top Speed [km/h] (Section)	68.1 (L1000)
Race State	Finished



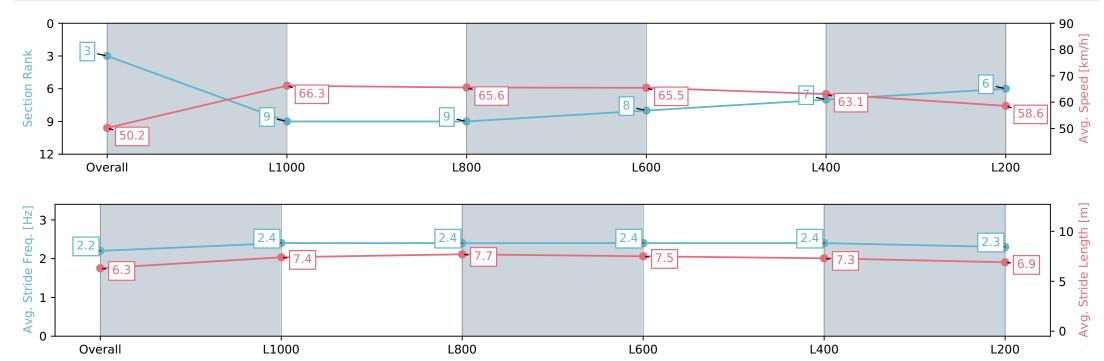
Race 6: Triple M Handicap - 1200m







Section	Overall	L1000	L800	L600	L400	L200
Section Times	1:11.34 [3] (0:14.35)	0:56.99 [9] (0:10.87)	0:46.12 [9] (0:11.05)	0:35.07 [8] (0:11.23)	0:23.84 [7] (0:11.53)	0:12.31 [6] (0:12.31)
Average Speed [km/h]	50.2	66.3	65.6	65.5	63.1	58.6
Top Speed [km/h]	67.7	68.1	66.5	66.9	64.9	61.4
Avg. Dist. to Rail [m]	5.5	3.3	2.3	3.9	9.5	13.7
Avg. Stride Freq. [Hz]	2.2	2.4	2.4	2.4	2.4	2.3
Avg. Stride Length [m]	6.3	7.4	7.7	7.5	7.3	6.9



Report Created: Sat 27 January 2024 15:58:02 GMT+11 (Note: Timing is based on positional data)

[] Ranking at each section and finish

-:--- No data available at this section



Horse/Jockey Name	SOLAR MIST
Finish Rank	4
Fastest Section Time (Section)	0:10.87 (L1000)
Top Speed [km/h] (Section)	68.1 (L1000)
Race State	Finished



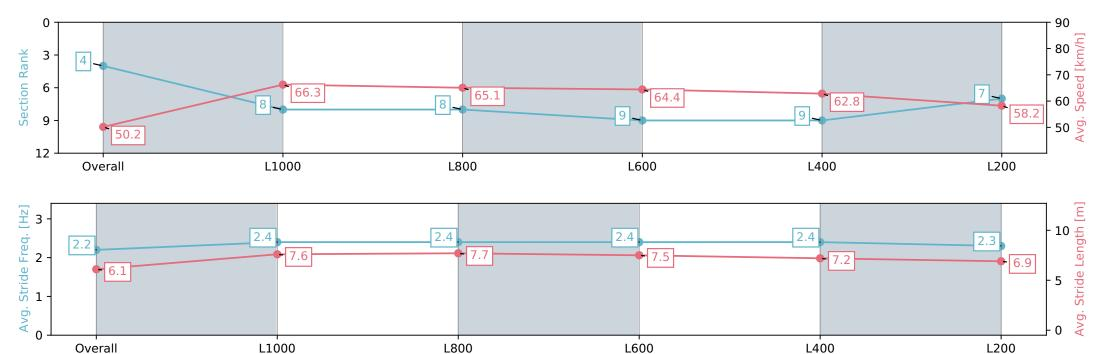
Race 6: Triple M Handicap - 1200m

27 January 2024 - 2:48PM

Track Rating: Good 4, Weather: Fine, Rail Position: True



Section	Overall	L1000	L800	L600	L400	L200
Section Times	1:11.52 [4] (0:14.32)	0:57.20 [8] (0:10.87)	0:46.33 [8] (0:11.12)	0:35.21 [9] (0:11.32)	0:23.89 [9] (0:11.47)	0:12.42 [7] (0:12.42)
Average Speed [km/h]	50.2	66.3	65.1	64.4	62.8	58.2
Top Speed [km/h]	66.7	68.1	67.0	65.7	65.2	61.6
Avg. Dist. to Rail [m]	4.6	2.3	1.4	2.7	4.6	7.7
Avg. Stride Freq. [Hz]	2.2	2.4	2.4	2.4	2.4	2.3
Avg. Stride Length [m]	6.1	7.6	7.7	7.5	7.2	6.9



Report Created: Sat 27 January 2024 15:58:07 GMT+11 (Note: Timing is based on positional data)

[] Ranking at each section and finish


:--.- No data available at this section



Horse/Jockey Name	SHOOTING FOR STARS
Finish Rank	5
Fastest Section Time (Section)	0:10.88 (L800)
Top Speed [km/h] (Section)	67.9 (L800)
Race State	Finished



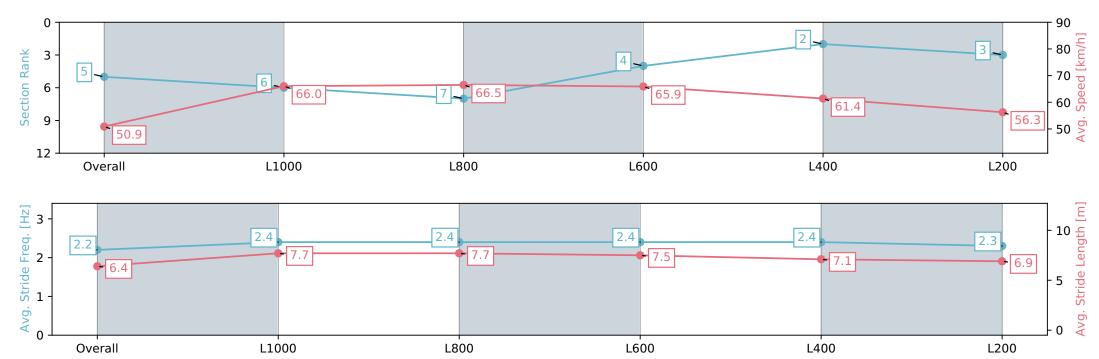
Race 6: Triple M Handicap - 1200m







Section	Overall	L1000	L800	L600	L400	L200
Section Times	1:11.64 [5] (0:14.15)	0:57.49 [6] (0:10.91)	0:46.57 [7] (0:10.88)	0:35.70 [4] (0:11.08)	0:24.62 [2] (0:11.81)	0:12.81 [3] (0:12.81)
Average Speed [km/h]	50.9	66.0	66.5	65.9	61.4	56.3
Top Speed [km/h]	65.8	67.0	67.9	66.7	64.4	59.3
Avg. Dist. to Rail [m]	4.3	2.9	1.7	2.6	6.9	11.6
Avg. Stride Freq. [Hz]	2.2	2.4	2.4	2.4	2.4	2.3
Avg. Stride Length [m]	6.4	7.7	7.7	7.5	7.1	6.9



Report Created: Sat 27 January 2024 15:58:10 GMT+11 (Note: Timing is based on positional data)

[] Ranking at each section and finish

-:--- No data available at this section



Horse/Jockey Name	SMOOTH SAILING
Finish Rank	6
Fastest Section Time (Section)	0:10.97 (L1000)
Top Speed [km/h] (Section)	67.7 (L600)
Race State	Finished



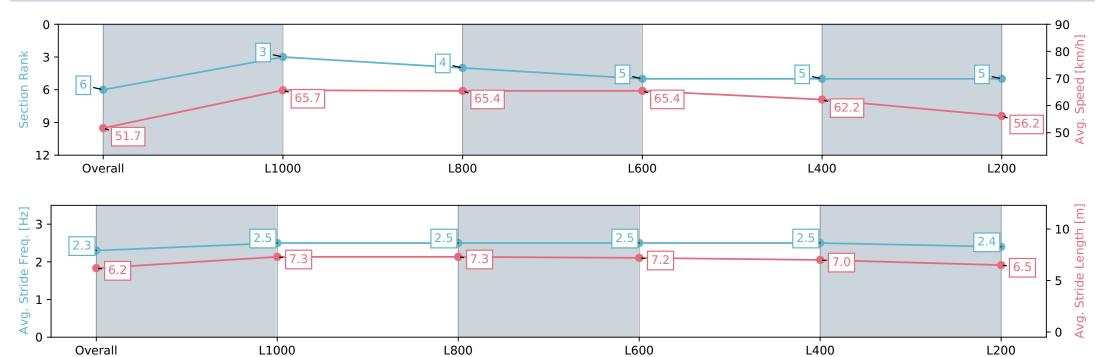
Race 6: Triple M Handicap - 1200m

27 January 2024 - 2:48PM

Track Rating: Good 4, Weather: Fine, Rail Position: True



Section	Overall	L1000	L800	L600	L400	L200
Section Times	1:11.80 [6] (0:13.93)	0:57.87 [3] (0:10.97)	0:46.90 [4] (0:11.17)	0:35.73 [5] (0:11.25)	0:24.48 [5] (0:11.67)	0:12.81 [5] (0:12.81)
Average Speed [km/h]	51.7	65.7	65.4	65.4	62.2	56.2
Top Speed [km/h]	66.1	66.5	66.4	67.7	66.4	59.5
Avg. Dist. to Rail [m]	3.5	3.3	3.1	4.7	7.4	10.3
Avg. Stride Freq. [Hz]	2.3	2.5	2.5	2.5	2.5	2.4
Avg. Stride Length [m]	6.2	7.3	7.3	7.2	7.0	6.5



Report Created: Sat 27 January 2024 15:58:13 GMT+11 (Note: Timing is based on positional data)

[] Ranking at each section and finish

-:--- No data available at this section



Horse/Jockey Name	CLASSY BANNER
Finish Rank	7
Fastest Section Time (Section)	0:10.87 (L1000)
Top Speed [km/h] (Section)	66.9 (L1000)
Race State	Finished



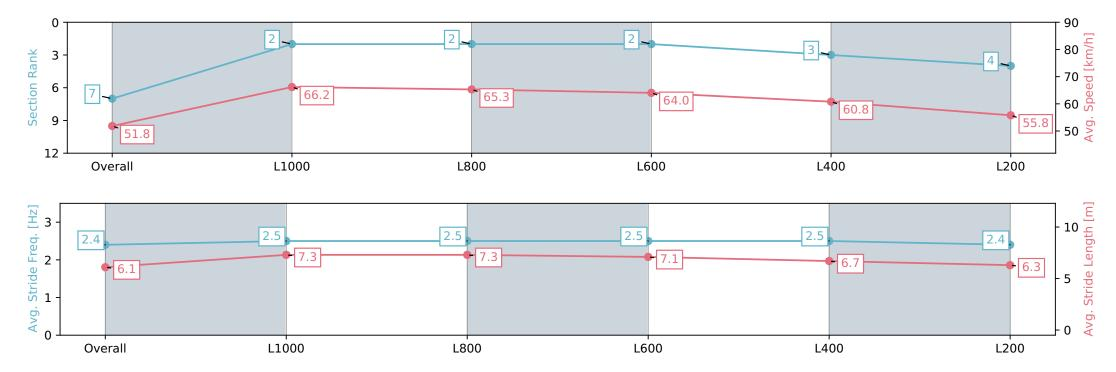
Race 6: Triple M Handicap - 1200m

27 January 2024 - 2:48PM

Track Rating: Good 4, Weather: Fine, Rail Position: True



Section	Overall	L1000	L800	L600	L400	L200
Section Times	1:11.88 [7] (0:13.89)	0:57.99 [2] (0:10.87)	0:47.12 [2] (0:11.06)	0:36.06 [2] (0:11.28)	0:24.78 [3] (0:11.88)	0:12.90 [4] (0:12.90)
Average Speed [km/h]	51.8	66.2	65.3	64.0	60.8	55.8
Top Speed [km/h]	66.6	66.9	65.8	64.7	63.1	59.3
Avg. Dist. to Rail [m]	5.9	3.4	0.7	0.7	3.2	5.6
Avg. Stride Freq. [Hz]	2.4	2.5	2.5	2.5	2.5	2.4
Avg. Stride Length [m]	6.1	7.3	7.3	7.1	6.7	6.3



Report Created: Sat 27 January 2024 15:58:16 GMT+11 (Note: Timing is based on positional data)

[] Ranking at each section and finish

:--.- No data available at this section



Horse/Jockey Name	HALLSTATT
Finish Rank	8
Fastest Section Time (Section)	0:10.76 (L1000)
Top Speed [km/h] (Section)	67.8 (L600)
Race State	Finished



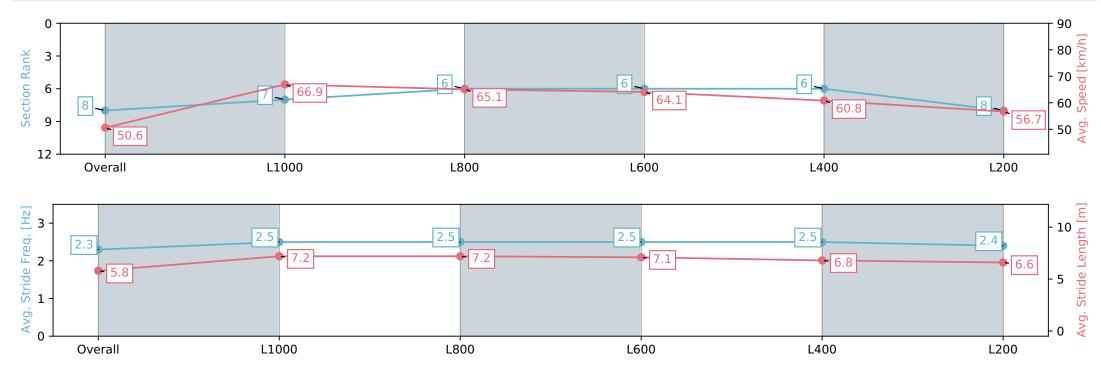
Race 6: Triple M Handicap - 1200m

27 January 2024 - 2:48PM





Section	Overall	L1000	L800	L600	L400	L200
Section Times	1:11.95 [8] (0:14.26)	0:57.69 [7] (0:10.76)	0:46.93 [6] (0:11.05)	0:35.88 [6] (0:11.32)	0:24.56 [6] (0:11.86)	0:12.70 [8] (0:12.70)
Average Speed [km/h]	50.6	66.9	65.1	64.1	60.8	56.7
Top Speed [km/h]	66.4	67.7	66.3	67.8	62.0	60.2
Avg. Dist. to Rail [m]	1.8	0.9	0.2	1.3	0.9	1.5
Avg. Stride Freq. [Hz]	2.3	2.5	2.5	2.5	2.5	2.4
Avg. Stride Length [m]	5.8	7.2	7.2	7.1	6.8	6.6



Report Created: Sat 27 January 2024 15:58:20 GMT+11 (Note: Timing is based on positional data)

[] Ranking at each section and finish

-:--- No data available at this section



Horse/Jockey Name	BROADWAY LANE
Finish Rank	9
Fastest Section Time (Section)	0:10.84 (L1000)
Top Speed [km/h] (Section)	67.0 (L1000)
Race State	Finished



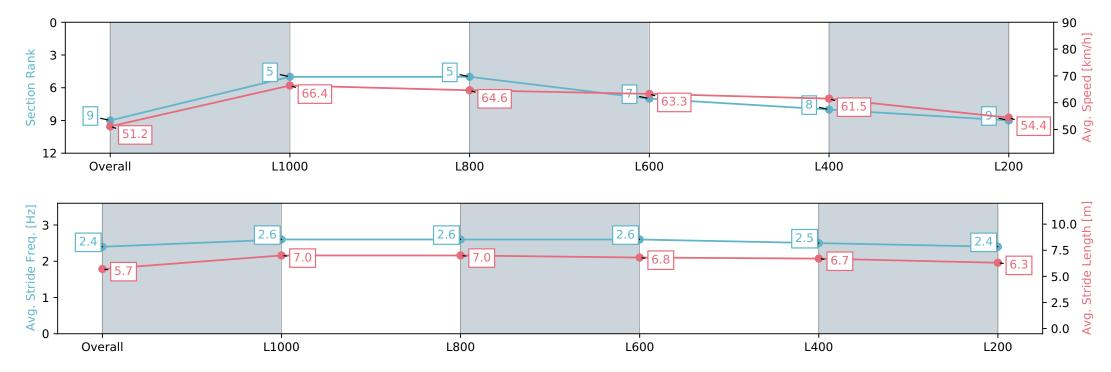
Race 6: Triple M Handicap - 1200m

27 January 2024 - 2:48PM

Track Rating: Good 4, Weather: Fine, Rail Position: True



Section	Overall	L1000	L800	L600	L400	L200
Section Times	1:12.56 [9] (0:14.09)	0:58.47 [5] (0:10.84)	0:47.63 [5] (0:11.22)	0:36.41 [7] (0:11.47)	0:24.94 [8] (0:11.72)	0:13.22 [9] (0:13.22)
Average Speed [km/h]	51.2	66.4	64.6	63.3	61.5	54.4
Top Speed [km/h]	66.6	67.0	65.7	64.6	62.8	59.1
Avg. Dist. to Rail [m]	2.3	1.5	1.8	1.9	1.0	4.1
Avg. Stride Freq. [Hz]	2.4	2.6	2.6	2.6	2.5	2.4
Avg. Stride Length [m]	5.7	7.0	7.0	6.8	6.7	6.3



Report Created: Sat 27 January 2024 15:58:23 GMT+11 (Note: Timing is based on positional data)

[] Ranking at each section and finish

-:--- No data available at this section

