

Morphettville SA Race 2: Fleurieu Milk Company Handicap - 1600m

27 January 2024 - 12:27PM

Track Rating: Soft 5, Weather: Fine, Rail Position: True

Section Field Tin	ies						Overall 1:37.26 (0:14.11)	L1400 1:23.15 (0:11.45)	L1200 1:11.70 (0:11.59)	L1000 1:00.12 (0:11.53)	L800 0:48.57 (0:11.56)	L600 0:37.02 (0:11.61)	
Position	#	Horse/Jockey	Barrier	Top Speed [km/h]	Fastest Section	First 400m							From Winner [m]
1	1	MAGNETIC EDGE	5	64.1	0:11.46	0:25.96	1:37.26	1:22.76 [4]	1:11.30 [4]	0:59.74 [4]	0:48.18 [4]	0:36.67 [4]	
		Jacob Opperman		1200-1000	1400-1200		(0:14.50)	(0:11.46)	(0:11.56)	(0:11.56)	(0:11.51)	(0:11.72)	
2	5	FRANKEL STAR	6	63.5	0:11.52	0:25.63	1:37.29	1:23.18 [2]	1:11.66 [2]	0:59.96 [2]	0:48.40 [2]	0:36.84 [2]	+0
		Kelsey Hannan		1400-1200	1400-1200		(0:14.11)	(0:11.52)	(0:11.70)	(0:11.56)	(0:11.56)	(0:11.69)	
3	6	FRANCE'S BOY	2	63.6	0:11.45	0:25.55	1:37.38	1:23.28 [1]	1:11.83 [1]	1:00.24 [1]	0:48.71 [1]	0:37.14 [1]	-4
		Margaret Collett		1400-1200	1400-1200		(0:14.10)	(0:11.45)	(0:11.59)	(0:11.53)	(0:11.56)	(0:11.61)	
4	2	AITCH D'AMICO	4	64.5	0:11.47	0:26.46	1:37.54	1:22.57 [5]	1:11.08 [5]	0:59.54 [6]	0:48.00 [6]	0:36.52 [5]	-2
		Ben Price		1200-1000	600-400		(0:14.96)	(0:11.50)	(0:11.54)	(0:11.54)	(0:11.48)	(0:11.47)	
5	7	CHARM SLINGA	1	64.2	0:11.42	0:26.51	1:37.61	1:22.52 [6]	1:11.10 [6]	0:59.63 [5]	0:48.09 [5]	0:36.56 [6]	-2
		Alana Livesey		600-400	1400-1200		(0:15.09)	(0:11.42)	(0:11.47)	(0:11.54)	(0:11.52)	(0:11.46)	
6	4	EUREKA'S VICTORY	3	63.7	0:11.48	0:25.85	1:37.75	1:23.38 [3]	1:11.90 [3]	1:00.28 [3]	0:48.75 [3]	0:37.18 [3]	-2
		Callan Murray		1400-1200	1400-1200		(0:14.37)	(0:11.48)	(0:11.61)	(0:11.54)	(0:11.56)	(0:11.73)	

Scratched: Second To Nun (#3)

Report Created: Sat 27 January 2024 13:16:41 GMT+11 (Note: Timing is based on positional data)

#

[] Position in running at each section and finish

-:--- No data available at this section

NA No data available



Saddle cloth number





Page 1/8



Morphettville SA Race 2: Fleurieu Milk Company Handicap - 1600m

27 January 2024 - 12:27PM



Track Rating: Soft 5, Weather: Fine, Rail Position: True

Section Field Time	es						L400 0:25.41 (0:12.21)	L200 0:13.19 (0:13.19)				
Position	#	Horse/Jockey	Barrier	Top Speed [km/h]	Fastest Section	First 400m			Margin			From Winner [m]
1	1	MAGNETIC EDGE	5	64.1	0:11.46	0:25.96	0:24.95 [4]	0:12.90 [3]	1:37.26			
		Jacob Opperman		1200-1000	1400-1200		(0:12.05)	(0:12.90)				
2	5	FRANKEL STAR	6	63.5	0:11.52	0:25.63	0:25.15 [2]	0:12.94 [2]	0.2L			+0
		Kelsey Hannan		1400-1200	1400-1200		(0:12.21)	(0:12.94)				
3	6	FRANCE'S BOY	2	63.6	0:11.45	0:25.55	0:25.53 [1]	0:13.32 [1]	0.7L			-4
		Margaret Collett		1400-1200	1400-1200		(0:12.21)	(0:13.32)				
4	2	AITCH D'AMICO	4	64.5	0:11.47	0:26.46	0:25.05 [5]	0:12.94 [6]	1.7L			-2
		Ben Price		1200-1000	600-400		(0:12.11)	(0:12.94)				
5	7	CHARM SLINGA	1	64.2	0:11.42	0:26.51	0:25.11 [6]	0:13.01 [5]	2.1L			-2
		Alana Livesey		600-400	1400-1200		(0:12.10)	(0:13.01)				
6	4	EUREKA'S VICTORY	3	63.7	0:11.48	0:25.85	0:25.45 [3]	0:13.26 [4]	2.9L			-2
		Callan Murray		1400-1200	1400-1200		(0:12.19)	(0:13.26)				

Scratched: Second To Nun (#3)

Report Created: Sat 27 January 2024 13:16:41 GMT+11 (Note: Timing is based on positional data)

[] Position in running at each section and finish #

-:--- No data available at this section

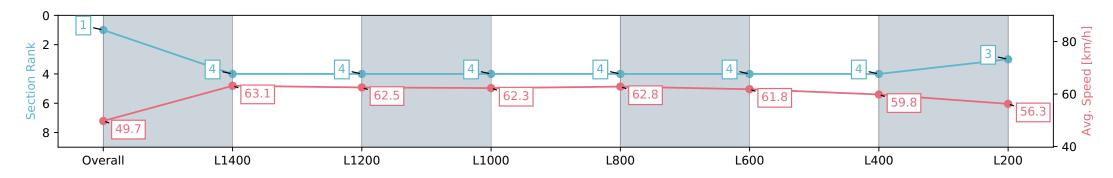
NA No data available

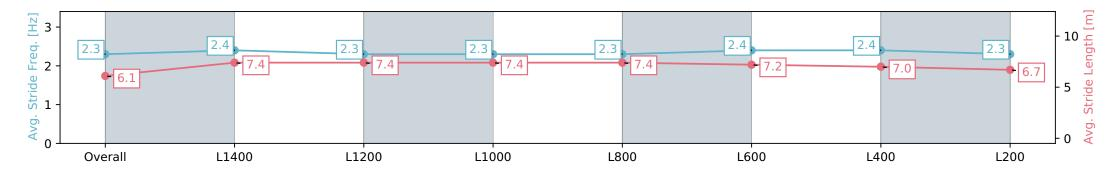
Background shading for fastest section

Saddle cloth number



Horse/Jockey Name		MAGNETIC EDGE			Morphettville SA - Professional			
Finish Rank		1			Race 2	Handican - 1600m		
Fastest Section Time (Section)	1	0:11.46 (L1400)		- The second	Race 2: Fleurieu Milk Company Handicap - 1600m			
Top Speed [km/h] (Section)		64.1 (L1200)		RACINGSA		27 January 2024 - 12:27PM MO Track Rating: Soft 5, Weather: Fine, Rail Position: True		
Race State		Finished			Irack Ra			
Section	Overall	L1400	L1200	L1000	L800	L600	L400	L200
Section Times	1:37.26 [1] (0:14.50)	1:22.76 [4] (0:11.46)	1:11.30 [4] (0:11.56)	0:59.74 [4] (0:11.56)	0:48.18 [4] (0:11.51)	0:36.67 [4] (0:11.72)	0:24.95 [4] (0:12.05)	0:12.90 [3] (0:12.90)
Average Speed [km/h]	49.7	63.1	62.5	62.3	62.8	61.8	59.8	56.3
Top Speed [km/h]	62.8	63.9	64.1	62.8	63.4	63.3	61.3	58.7
Avg. Dist. to Rail [m]	4.5	1.6	1.1	1.8	1.5	1.2	2.5	3.7
Avg. Stride Freq. [Hz]	2.3	2.4	2.3	2.3	2.3	2.4	2.4	2.3
Avg. Stride Length [m]	6.1	7.4	7.4	7.4	7.4	7.2	7.0	6.7





Report Created: Sat 27 January 2024 13:16:45 GMT+11 (Note: Timing is based on positional data)

[] Ranking at each section and finish

-:--- No data available at this section

NA No data available



Horse/Jockey Name Finish Rank Fastest Section Time (Section) Top Speed [km/h] (Section) Race State	2 0 6	FRANKEL STAR 2 0:11.52 (L1400) 63.5 (L1400) Finished			Morphettville SA - Professional Race 2: Fleurieu Milk Company Handicap - 1600m 27 January 2024 - 12:27PM Track Rating: Soft 5, Weather: Fine, Rail Position: True			Morphettville
Section	Overall	L1400	L1200	L1000	L800	L600	L400	L200
Section Times	1:37.28 [2] (0:14.11)	1:23.18 [2] (0:11.52)	1:11.66 [2] (0:11.70)	0:59.96 [2] (0:11.56)	0:48.40 [2] (0:11.56)	0:36.84 [2] (0:11.69)	0:25.15 [2] (0:12.21)	0:12.94 [2] (0:12.94)
Average Speed [km/h]	50.9	63.1	62.0	62.3	62.6	61.8	59.0	56.0
Top Speed [km/h]	62.9	63.5	63.0	63.1	63.2	62.7	60.2	58.3
Avg. Dist. to Rail [m]	6.5	2.4	2.0	2.4	1.9	0.7	1.5	2.4
Avg. Stride Freq. [Hz]	2.2	2.2	2.2	2.2	2.2	2.3	2.2	2.2
Avg. Stride Length [m]	6.4	7.6	7.6	7.9	7.8	7.6	7.4	7.2
0 2 - 2 4 - 6 - 8 - 50.9	2	2	2	2	6	61.8	59.0	90 - 80 [4/w] - 70 paad - 60 g - 50 Å
Overall	L1400	L1200	L1000	L800	L6	00	L400	L200
400. Stride Freq. [12]	2.2	2.2	2.2	2.2	2.3	7.6	7.4	2.2 7.2 - 10 [m] - 10 J - 5 J - 5 J - 5 J - 0 V
0	L1400	L1200	L1000	L800	L6	00	L400	L200

Report Created: Sat 27 January 2024 13:16:48 GMT+11 (Note: Timing is based on positional data)

[] Ranking at each section and finish

-:--- No data available at this section

NA No data available



Horse/Jockey Name Finish Rank Fastest Section Time (Section) Top Speed [km/h] (Section) Race State		FRANCE'S BOY 3 0:11.45 (L1400) 63.6 (L1400) Finished	RACINGSA	Morphettville SA - Professional Race 2: Fleurieu Milk Company Handicap - 1600m 27 January 2024 - 12:27PM Track Rating: Soft 5, Weather: Fine, Rail Position: True			Morphettville	
Section	Overall	L1400	L1200	L1000	L800	L600	L400	L200
Section Times	1:37.38 [3] (0:14.10)	1:23.28 [1] (0:11.45)	1:11.83 [1] (0:11.59)	1:00.24 [1] (0:11.53)	0:48.71 [1] (0:11.56)	0:37.14 [1] (0:11.61)	0:25.53 [1] (0:12.21)	0:13.32 [1] (0:13.32)
Average Speed [km/h]	51.1	63.1	62.3	62.4	62.4	62.0	59.0	54.3
Top Speed [km/h]	63.6	63.6	62.7	62.9	63.4	63.1	60.8	57.1
Avg. Dist. to Rail [m]	3.3	1.0	0.8	1.1	0.6	0.4	0.5	0.5
Avg. Stride Freq. [Hz]	2.2	2.3	2.3	2.3	2.3	2.3	2.3	2.2
Avg. Stride Length [m]	6.3	7.5	7.3	7.6	7.4	7.3	7.2	6.8
0 2 2 4 - 8 - 51.1	163.1	62.3	1	162.4	1	62.0	59.0	90 - 80 [4] - 70 paad - 60 g - 54.3 - 50 paad - 50 paad
Overall	L1400	L1200	L1000	L800	LG	00	L400	L200
Avg. Stride Freq. [Hz]	2.3	2.3	2.3	2.3	2.3	7.3	7.2	2.2 6.8 - 10 - 10 - 10 - 5 - 5 - 5 - 5 - 5 - 5 - 5 - 5 - 5 - 5
0	L1400	L1200	L1000	L800	L60	00	L400	L200

Report Created: Sat 27 January 2024 13:16:52 GMT+11 (Note: Timing is based on positional data)

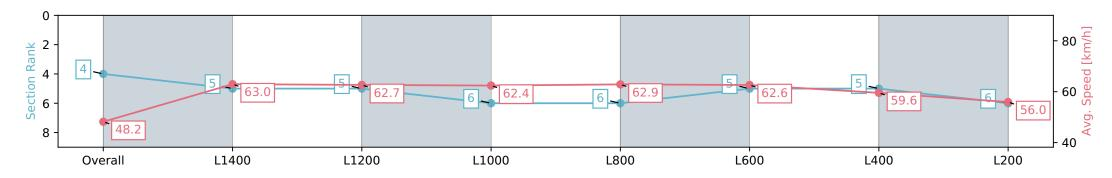
Ranking at each section and finish []

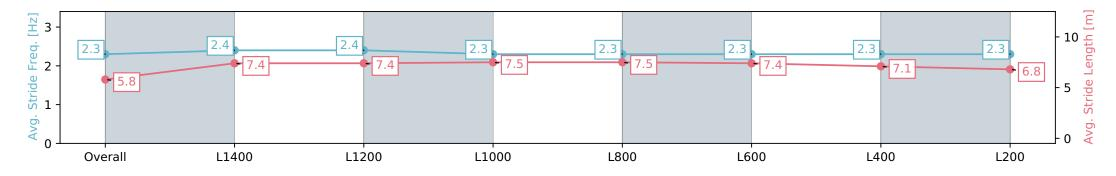
No data available at this section -----

No data available NA



Horse/Jockey Name		AITCH D'AMICO			Morphettville SA - Professional			
Finish Rank		4		The second se				
Fastest Section Time (Section)		0:11.47 (L600)		m S	Race 2: Fleurieu Milk Company Handicap - 1600m			
Top Speed [km/h] (Section)		64.5 (L1200)		RACINGSA		27 January 2024 - 12:27PM Track Rating: Soft 5, Weather: Fine, Rail Position: True		
Race State		Finished			Irack Ra			
Section	Overall	L1400	L1200	L1000	L800	L600	L400	L200
Section Times	1:37.54 [4] (0:14.96)	1:22.57 [5] (0:11.50)	1:11.08 [5] (0:11.54)	0:59.54 [6] (0:11.54)	0:48.00 [6] (0:11.48)	0:36.52 [5] (0:11.47)	0:25.05 [5] (0:12.11)	0:12.94 [6] (0:12.94)
Average Speed [km/h]	48.2	63.0	62.7	62.4	62.9	62.6	59.6	56.0
Top Speed [km/h]	63.5	64.2	64.5	63.4	64.0	63.7	62.3	57.4
Avg. Dist. to Rail [m]	4.0	1.6	1.3	1.9	1.2	0.3	2.1	4.3
Avg. Stride Freq. [Hz]	2.3	2.4	2.4	2.3	2.3	2.3	2.3	2.3
Avg. Stride Length [m]	5.8	7.4	7.4	7.5	7.5	7.4	7.1	6.8





Report Created: Sat 27 January 2024 13:16:55 GMT+11 (Note: Timing is based on positional data)

[] Ranking at each section and finish

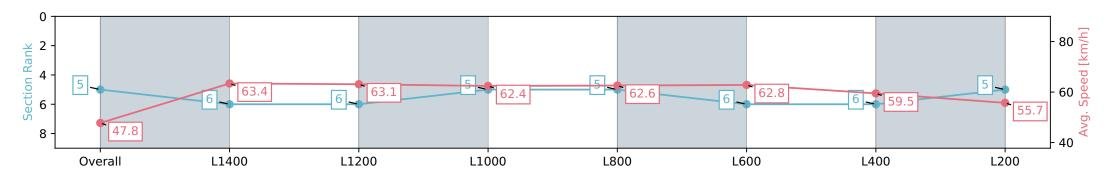
-:--- No data available at this section

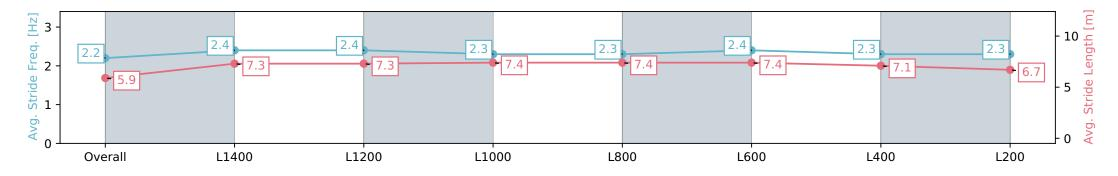
NA No data available



Page 6/8

Horse/Jockey Name		CHARM SLINGA			r			
Finish Rank		5		See and the second seco	Race 2			
Fastest Section Time (Section)		0:11.42 (L1400)		m S	Race 2: Fleurieu Milk Company Handicap - 1600m			Morphettville
Top Speed [km/h] (Section)		64.2 (L600)		RACINGSA		27 January 2024 - 12:27PM Track Rating: Soft 5, Weather: Fine, Rail Position: True		
Race State		Finished			Irack Ra			
Section	Overall	L1400	L1200	L1000	L800	L600	L400	L200
Section Times	1:37.61 [5] (0:15.09)	1:22.52 [6] (0:11.42)	1:11.10 [6] (0:11.47)	0:59.63 [5] (0:11.54)	0:48.09 [5] (0:11.52)	0:36.56 [6] (0:11.46)	0:25.11 [6] (0:12.10)	0:13.01 [5] (0:13.01)
Average Speed [km/h]	47.8	63.4	63.1	62.4	62.6	62.8	59.5	55.7
Top Speed [km/h]	64.0	63.9	63.6	63.0	63.3	64.2	62.2	58.3
Avg. Dist. to Rail [m]	3.9	1.9	1.2	1.4	0.9	0.3	2.0	3.8
Avg. Stride Freq. [Hz]	2.2	2.4	2.4	2.3	2.3	2.4	2.3	2.3
Avg. Stride Length [m]	5.9	7.3	7.3	7.4	7.4	7.4	7.1	6.7





Report Created: Sat 27 January 2024 13:16:58 GMT+11 (Note: Timing is based on positional data)

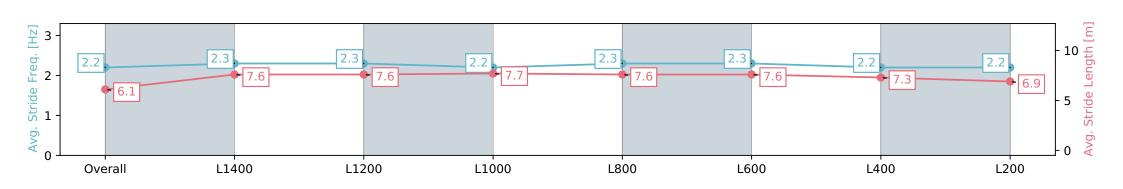
[] Ranking at each section and finish

-:--- No data available at this section

NA No data available



Horse/Jockey Name Finish Rank Fastest Section Time (Section Top Speed [km/h] (Section) Race State	ו)	EUREKA'S VICTORY 6 0:11.48 (L1400) 63.7 (L1400) Finished	RACINGSA	Race 2: Track Ra	Morphettville			
Section	Overall	L1400	L1200	L1000	L800	L600	L400	L200
Section Times	1:37.75 [6] (0:14.37)	1:23.38 [3] (0:11.48)	1:11.90 [3] (0:11.61)	1:00.28 [3] (0:11.54)	0:48.75 [3] (0:11.56)	0:37.18 [3] (0:11.73)	0:25.45 [3] (0:12.19)	0:13.26 [4] (0:13.26)
Average Speed [km/h]	50.2	63.0	62.2	62.4	62.3	61.7	59.0	54.7
Top Speed [km/h]	63.4	63.7	63.3	62.8	63.0	62.2	60.6	56.9
Avg. Dist. to Rail [m]	3.8	1.4	0.8	1.1	0.7	0.8	0.6	0.9
Avg. Stride Freq. [Hz]	2.2	2.3	2.3	2.2	2.3	2.3	2.2	2.2
Avg. Stride Length [m]	6.1	7.6	7.6	7.7	7.6	7.6	7.3	6.9
0 2 2 4 6 6 50.2	3	362.2	3 62.4	3.	3	61.7	59.0	90 [4 - 80 [4] - 70 peed - 60 S - 50 V



L800

L600

L1000

L1200

Report Created: Sat 27 January 2024 13:17:02 GMT+11 (Note: Timing is based on positional data)

L1400

Ranking at each section and finish []

No data available at this section -:--.--

No data available NA

Overall



L400

L200